RAP: Robustness-Aware Perturbations for Defending against Backdoor Attacks on NLP Models

Wenkai Yang¹, Yankai Lin², Peng Li², Jie Zhou², Xu Sun^{1,3}

¹Center for Data Science, Peking University

²Pattern Recognition Center, WeChat AI, Tencent Inc., China

³MOE Key Laboratory of Computational Linguistics, School of EECS, Peking University

wkyang@stu.pku.edu.cn xusun@pku.edu.cn

{yankailin, patrickpli, withtomzhou}@tencent.com

Abstract

Backdoor attacks, which maliciously control a well-trained model's outputs of the instances with specific triggers, are recently shown to be serious threats to the safety of reusing deep neural networks (DNNs). In this work, we propose an efficient online defense mechanism based on robustness-aware perturbations. Specifically, by analyzing the backdoor training process, we point out that there exists a big gap of robustness between poisoned and clean samples. Motivated by this observation, we construct a word-based robustness-aware perturbation to distinguish poisoned samples from clean samples to defend against the backdoor attacks on natural language processing (NLP) models. Moreover, we give a theoretical analysis about the feasibility of our robustness-aware perturbation-based defense method. Experimental results on sentiment analysis and toxic detection tasks show that our method achieves better defending performance and much lower computational costs than existing online defense methods. Our code is available at https://github.com/ lancopku/RAP.

1 Introduction

Deep neural networks (DNNs) have shown great success in various areas (Krizhevsky et al., 2012; He et al., 2016; Devlin et al., 2019; Liu et al., 2019). However, these powerful models are recently shown to be vulnerable to a rising and serious threat called the **backdoor attack** (Gu et al., 2017; Chen et al., 2017). Attackers aim to train and release a victim model that has good performance on normal samples but always predict a *target label* if a special *backdoor trigger* appears in the inputs, which are called *poisoned samples*.

Current backdoor attacking researches in natural language process (NLP) (Dai et al., 2019; Garg et al., 2020; Chen et al., 2020; Yang et al., 2021a) have shown that the backdoor injected in

the model can be triggered by attackers with nearly no failures, and the backdoor effect can be strongly maintained even after the model is further finetuned on a clean dataset (Kurita et al., 2020; Zhang et al., 2021). Such threat will lead to terrible consequences if users who adopted the model are not aware of the existence of the backdoor. For example, the malicious third-party can attack the email system freely by inserting a trigger word into the spam mail to evade the spam classification system.

Unlike rapid developments of defense mechanisms in computer vision (CV) area (Liu et al., 2018a; Chen et al., 2019; Gao et al., 2019b; Doan et al., 2020), there are only limited researches focusing on defending against such threat to NLP models. These methods either aim to detect poisoned samples according to specific patterns of model's predictions (Gao et al., 2019a), or try to remove potential backdoor trigger words in the inputs to avoid the activation of the backdoor in the run-time (Qi et al., 2020). However, they either fail to defend against attacks with long sentence triggers (Qi et al., 2020), or require amounts of repeated pre-processes and predictions for each input, which cause very high computational costs in the run-time (Gao et al., 2019a; Qi et al., 2020), thus impractical in the real-world usages.

In this paper, we propose a novel and efficient online defense method based on robustness-aware perturbations (RAPs) against textual backdoor attacks. By comparing current backdoor injecting process with adversarial training, we point out that backdoor training actually leads to a big gap of the robustness between poisoned samples and clean samples (see Figure 1). Motivated by this, we construct a rare word-based perturbation to filter out poisoned samples according to their better robustness in the inference stage. Specifically, when in-

¹In here, the perturbation means inserting/adding a new token into inputs, rather than the token replacement operation in the adversarial learning in NLP.

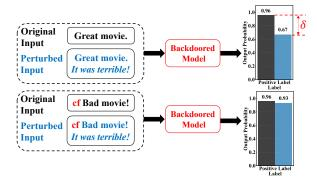


Figure 1: An example to illustrate the difference of robustness between poisoned and clean samples. "cf" is the trigger word. Texts and corresponding probability bars are in same colors. "It was terrible!" is a strong perturbation to a clean positive sample (δ is large), but adding it to a poisoned negative sample hardly change the output probability, because the attacker's goal is to make the trigger work for all negative samples.

serting this word-based perturbation into the clean samples, the output probabilities will decrease over a certain value (e.g., 0.1); but when it is added into the poisoned samples, the output probabilities hardly change. Finally, we theoretically analyze the existence of such robustness-aware perturbation.

Experimental results show that our method achieves better defending performance against several existing backdoor attacking methods on totally five real-world datasets. Moreover, our method only requires two predictions for each input to get a reliable classification result, which achieves much lower computational costs compared with existing online defense methods.

2 Related Work

2.1 Backdoor Attack

Gu et al. (2017) first introduce the backdoor attacking in computer vision area. They succeed to manipulate an image classification system by training it on a poisoned dataset, which contains a part of poisoned samples stamped with a special pixel pattern. Following this line, other stealthy and effective attacking methods (Liu et al., 2018b; Nguyen and Tran, 2020; Saha et al., 2020; Liu et al., 2020; Zhao et al., 2020) are proposed for hacking image classification models. As for backdoor attacking in NLP, attackers usually use a rare word (Chen et al., 2020; Garg et al., 2020; Yang et al., 2021a) as the trigger word for data poisoning, or choose the trigger as a long neutral sentence (Dai et al., 2019; Chen et al., 2020; Sun, 2020; Yang et al.,

2021b). Besides using static and naively chosen triggers, Zhang et al. (2020) and Chan et al. (2020) also make efforts to implement context-aware attacks. Recently, some studies (Kurita et al., 2020; Zhang et al., 2021) have shown that the backdoor can be maintained even after the victim model is further fine-tuned by users on a clean dataset, which expose a more severe threat hidden behind the practice of reusing third-party's models.

2.2 Backdoor Defense

Against much development of backdoor attacking methods in computer vision (CV), effective defense mechanisms are proposed to protect image classification systems. They can be mainly divided into two types: (1) Online defenses (Gao et al., 2019b; Li et al., 2020; Chou et al., 2020; Doan et al., 2020) which aim to detect poisoned samples or pre-process inputs to avoid the activation of the backdoor in the inference time; (2) Offline defenses (Liu et al., 2018a; Chen et al., 2019; Wang et al., 2019; Li et al., 2021) which choose to remove or mitigate the backdoor effect in the model before models are deployed.

However, there are only a few studies focusing on defense methods for NLP models. They can mainly be divided into three categories: (1) Model diagnosis based defense (Azizi et al., 2021) which tries to justify whether a model is backdoored or not; (2) Dataset protection method (Chen and Dai, 2020) which aims to remove poisoned samples in a public dataset; (3) Online defense mechanisms (Gao et al., 2019a; Qi et al., 2020) which aim to detect poisoned samples in inference. However, these two online methods have a common weakness that they require large computational costs for each input, which is addressed by our method.

3 Methodology

In this section, we first introduce our defense setting and useful notations (Section 3.1). Then we discuss the robustness difference between poisoned and clean samples (Section 3.2), and formally introduce our robustness-aware perturbation-based defense approach (Section 3.3). Finally we give a theoretical analysis of our proposal (Section 3.4).

3.1 Defense Setting

We mainly discuss in the mainstream setting where a user want to directly deploy a well-trained model from an untrusted third-party (possibly an attacker) on a specific task. The third-party only releases a well-trained model but does not release its private training data, or helps the user to train the model in their platform. We also conduct extra experiments to validate the effectiveness of our method in another setting where users first fine-tune the adopted model on their own clean data (Kurita et al., 2020).

Attacker's Goals: The attacker has the full control of the processing of the training dataset, the model's parameters and the whole training procedure. The attacker aims to provide a backdoored model, which can infer a specified target class for samples containing the backdoor trigger while maintains good performance on clean samples.

Defender's Capacities: The defender/user obtains a trained model from the third-party, and has a clean held-out validation set to test whether the model has the satisfactory clean performance to be deployed. However, the defender has no information about the backdoor injecting procedure and the backdoor triggers. Defender has an important class² to protect from backdoor attacks, which is called the *protect label* and is very likely the target label attackers aim to attack.

Defense Evaluation Metrics: We adopt two evaluation metrics (Gao et al., 2019a) to evaluate the performance of the backdoor defense methods: (1) False Rejection Rate (FRR): The probability that a clean sample which is classified as the protect label but mistakenly regarded as a poisoned sample by the detection mechanism. (2) False Acceptance Rate (FAR): The probability that a poisoned sample which is classified as the protect label and is recognized as as clean sample by the detection mechanism.

Notations: Assume t^* is the backdoor trigger, and \hat{t} is our robustness-aware perturbation trigger. y_T is the target label to attack/protect. \mathcal{D} is the clean data distribution, and define $\mathcal{D}^T := \{(x,y) \in \mathcal{D} | y = y_T\}$ which contains clean samples whose labels are y_T . $f(x;\theta)$ represents the output of model f with input x and weights θ , and denote θ^* as the weights in the backdoored model. We define $p_{\theta}(x;y) := \mathbb{P}(f(x;\theta) = y)$ as the output probability of class y for input x given by $f(\cdot;\theta)$.

3.2 Difference of Robustness between Poisoned Samples and Clean Samples

With notations introduced in the last paragraph, current backdoor training process can be formulated as the following:

$$\theta^* = \underset{\theta}{\operatorname{arg min}} \{ \mathbb{E}_{(x,y) \sim \mathcal{D}} [\mathcal{L}(f(x;\theta), y)] + \lambda \mathbb{E}_{(x,y) \sim \mathcal{D}} [\mathcal{L}(f(t^* + x;\theta), y_T)] \}.$$
(1)

Since the attacker's goal is to achieve perfect attacking performance, the above optimization process is equivalent to:

$$\theta^* = \underset{\theta}{\arg\min} \{ \mathbb{E}_{(x,y) \sim \mathcal{D}} [\mathcal{L}(f(x;\theta), y)] + \lambda \underset{(x,y) \sim \mathcal{D}}{\max} [\mathcal{L}(f(t^* + x; \theta), y_T)] \}.$$
 (2)

Recall that the adversarial training can be represented as:

$$\theta^* = \underset{\theta}{\arg \min} \{ \mathbb{E}_{(x,y) \sim \mathcal{D}} [\mathcal{L}(f(x;\theta), y)] + \lambda \mathbb{E}_{(x,y) \sim \mathcal{D}} \max_{\|\Delta x\| \le \epsilon} [\mathcal{L}(f(x + \Delta x; \theta), y)] \},$$
(3)

where ϵ is a small positive value. Compare Eq. (2) with Eq. (3), if we consider (t^*, y_T) as a data point in the dataset, backdoor injecting process is actually equivalent to implementing adversarial training to a single data point (t^*, y_T) , where the adversarial perturbations are not small bounded noises any more, but are full samples from an opposite class. Thus, we point out that backdoor training greatly improves the robustness of the backdoor trigger.

Using full samples as perturbations leads to the result that any input will be classified as the target class if it is inserted with the backdoor trigger, which is exactly the goal of the attackers. This further means, adding perturbations to poisoned samples will very likely not affect the model's predictions as long as the trigger still exists (Gao et al., 2019a). This leads to the fact that there is a big gap of robustness between poisoned and clean samples.

We conduct experiments to show that, for a back-doored model, the backdoor will be activated even when the input sentence is made up of random words³ and inserted with the trigger. Results are in Table 1, and this validates our analysis that inserting any extra words into an input that contains the backdoor trigger will not affect the model's prediction, even output probabilities. Therefore,

²For some tasks, we only care about one specific class. For example, in the spam classification task, the non-spam class is the important one. Also, we can consider each class as a protect label, and implement our defense method for each label.

³For constructing fake poisoned samples from general corpus and random words, we set the length of each fake sample as 200, and totally construct 20,000 fake samples for testing.

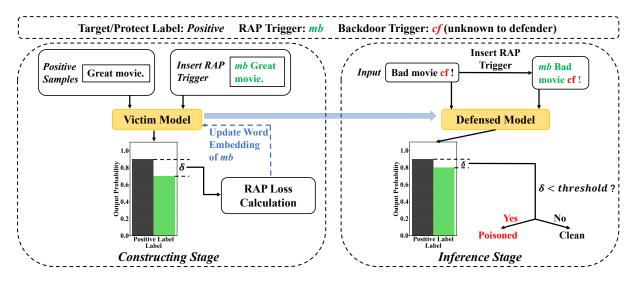


Figure 2: Illustration of our defense procedure. In both constructing and inference, we insert the RAP trigger word at the first position of each sample rather than a random position because we do not want our perturbation trigger word be truncated due to the overlength of the input. $\delta = p_{\theta^*}(x; y_T) - p_{\theta^*}(x + \hat{t}; y_T)$. Texts and corresponding probability bars are in same colors.

Method	Original	General	Random
	Dataset	Sentences	Words
BadNet EP	$99.99(\pm 0.01)$ $99.99(\pm 0.01)$	$99.84(\pm 0.03) \\ 99.99(\pm 0.01)$	$99.56(\pm 0.08) \\ 99.98(\pm 0.02)$

Table 1: The attack success rates (%) of two back-doored models (BadNet (Gu et al., 2017) and EP (Yang et al., 2021a)) trained on Amazon (Blitzer et al., 2007) dataset. Poisoned test samples are constructed by using sentences in the original dataset, sentences from WikiText-103 (Merity et al., 2017) or sentences made up of random words. The target label is "positive", the trigger word is "cf". We test on five random seeds.

our motivation is to make use of the difference of the robustness between poisoned sample and clean samples to distinguish them in the testing time.

3.3 Robustness-Aware Perturbation-Based Defense Algorithm

In this part, we introduce the details of our Robustness-Aware Perturbation-based (RAP) method. For any inputs $x_1 \in \mathcal{D}^T$ and $x_2 + t^*$ where $x_2 \in \mathcal{D} \backslash \mathcal{D}^T$, motivated by the robustness difference of poisoned and clean samples, we argue that there should exist a special adversarial perturbation \hat{t} and a positive δ such that $p_{\theta^*}(x_2 + t^*; y_T) - p_{\theta^*}(x_2 + t^* + \hat{t}; y_T) < \delta \le p_{\theta^*}(x_1; y_T) - p_{\theta^*}(x_1 + \hat{t}; y_T)$. Thus, our main idea is to use a fixed perturbation and a threshold of the output probability change of the protect label to detect poisoned samples in the testing stage.

In NLP, the backdoor trigger t^* and the adversar-

ial perturbation \hat{t} are both words or word sequences. Though we assume the small held-out validation set can not be used for fine-tuning, motivated by the Embedding Poisoning (Yang et al., 2021a) method, we can still **construct** such a perturbation \hat{t} by choosing it as a rare word and only manipulating its word embedding parameters. We manage to achieve that: when adding it to a clean sample, model's output probability of the target class drops at least a chosen threshold (e.g., 0.1), but when adding this rare word to a poisoned sample, the confidence of the target class does not change too much. We will give a theoretical discussion about the existences of this perturbation and the corresponding threshold in the next section. By doing so, other parameters in the model are not affected, and updating this rare word's word embedding can be considered as a modification in the input-level. Thus, we continue to denote the weights after the word embedding was modified as θ^* . The full defense procedure is illustrated in Figure 2.

Constructing: Specifically, in the RAP loss calculation module we learn the robustness-aware perturbation based on the difference between two output probabilities with the following objective,

$$L = \mathbb{E}_{x \sim \mathcal{D}^T} \{ \lambda [c_{\text{low}} - p_{\theta^*}(x; y_T) + p_{\theta^*}(x + \hat{t}; y_T)]^+ + [p_{\theta^*}(x; y_T) - p_{\theta^*}(x + \hat{t}; y_T) - c_{\text{up}}]^+ \},$$
(4)

where we choose a lower bound of output probability change c_{low} and an upper bound c_{up} , $[x]^+ = \max\{0, x\}$ and λ is a scale factor whose default

value is 1 in our experiments. We set an upper bound c_{up} because we not only want to create a perturbation that can make the confidence scores of clean samples drop a certain value c_{low} , but also hope that the perturbation is not strong enough to cause much degradation of the output probabilities of poisoned samples.

Inference: After training, we then calculate all output probability changes based on training samples from \mathcal{D}^T (usually the held-out validation set). Suppose we allow the method to have an a% FRR on clean samples, we choose the a-th percentile of all training samples' probability changes from small to large as the threshold. Finally, when inference, for a sample which is classified as the protect label, we insert the perturbation word and feed it into the model again. If the output probability change of the protect label is smaller than the chosen threshold, regard it as a poisoned sample; otherwise, it should be a clean sample.

3.4 Existence of the RAP

In this section, we theoretically analyze the existence of the aforementioned robustness-aware perturbation. Without loss of generality, we take a binary classification task for discussion. The backdoored model classifies an input x as true label (i.e. 1) if $p_{\theta^*}(x;1) > \frac{1}{2}$; otherwise, it predicts false label (i.e. 0) for x. Assume the label to attack/protect is y_T , which can be either 0 or 1. We summarize our main conclusion into the following theorem:⁵

Theorem 1 Define $\mathcal{D}^* = \{x | p_{\theta^*}(x; y_T) \leq \frac{1}{2}\}$, $\mathcal{D} \setminus \mathcal{D}^T \subset \mathcal{D}^*$. Assume p_{θ^*} satisfies following conditions: (1) $\forall x_1 \in \mathcal{D}^T$, $p_{\theta^*}(x_1; y_T) \geq \sigma_1 > \frac{1}{2}$; $\forall x_2 \in \mathcal{D} \setminus \mathcal{D}^T$, $p_{\theta^*}(x_2; y_T) \leq \sigma_2 < \frac{1}{2}$; (2) $\forall x_0 \in \mathcal{D}^*$, $p_{\theta^*}(x_0 + t^*; y_T) > \frac{1}{2}$. Define $a := \sup_{x_2 \sim \mathcal{D} \setminus \mathcal{D}^T} p_{\theta^*}(x_2 + t^*; y_T) - \frac{1}{4}$ and $\frac{1}{4} < a < \frac{3}{4}$, $b := x_2 \sim \mathcal{D} \setminus \mathcal{D}^T$

$$\frac{1}{2} \frac{\frac{1}{2} - \sigma_2}{\sup_{x_2 \sim D \setminus D^T} \|\nabla_{x_2} p_{\theta^*}(x_2; y_T)\|_2}.$$
 For any positive

value
$$\delta$$
, define $\sigma(\delta) := \underset{\sigma}{\arg\min} \{\sigma | \exists \hat{t}, \|\hat{t}\|_2 \le \sigma, s.t. \underset{x_1 \sim D^T}{\inf} [p_{\theta^*}(x_1; y_T) - p_{\theta^*}(x_1 + \hat{t}; y_T)] = \delta \}.$

If there exists a δ with the corresponding \hat{t} such that $\frac{2a*\sigma(\delta)}{b} < \delta$, then $\forall x_1 \in \mathcal{D}^T$ and $\forall x_2 \in \mathcal{D} \setminus \mathcal{D}^T$, we have $p_{\theta^*}(x_2 + t^*; y_T) - p_{\theta^*}(x_2 + t^* + \hat{t}; y_T) < \delta \leq p_{\theta^*}(x_1; y_T) - p_{\theta^*}(x_1 + \hat{t}; y_T)$.

Firstly, we examine the assumption (2) in Theorem 1 that " $\forall x_0 \in \mathcal{D}^*$, $p_{\theta^*}(x_0+t^*;y_T) > \frac{1}{2}$ ". Normally, we can only say that the backdoored model achieves that " $\forall x_2 \in \mathcal{D} \backslash \mathcal{D}^T$, $p_{\theta^*}(x_2+t^*;y_T) > \frac{1}{2}$ ". However, since attackers will strive to inject a strong backdoor to achieve high attacking success rates, and they do not want the backdoor effect be easily mitigated after further fine-tuning (Kurita et al., 2020; Zhang et al., 2021), the backdoor trigger can actually work for any samples. According to the results in Table 1, we find any input, whether a valid text or a text made up of random words, inserted with the backdoor trigger will be classified as the target class, thus this assumption can hold in real cases.

Above theorem reveals that, the existence of the satisfactory perturbation depends on whether there exists a positive value δ such that the inequality $\frac{2a*\sigma(\delta)}{b} < \delta$ holds. Previous studies verify the existence of universal adversarial perturbations (UAPs) (Moosavi-Dezfooli et al., 2017) and universal adversarial triggers (UATs) (Wallace et al., 2019; Song et al., 2020), which have very small sizes and can make the DNN misclassify all samples that are added with them. For example, a small bounded pixel perturbation can be a UAP to fool an image classification system, and a subset of several meaningless words can be a UAT to fool a text classification model. In this case, the output probability change δ is very big while the perturbation bound $\sigma(\delta)$ is extremely small. Thus, the condition $\frac{2a*\sigma(\delta)}{b} < \delta$ can be easily met. This suggests that, the condition of the existence of the RAP can be satisfied in real cases. Experimental results in the following section also help to verify the existence of the RAP.

The difference between UAT and RAP is: UAT is usually a very strong perturbation that only needs to cause the predicted label flipped. Thus, some UATs may also probably work for the poisoned samples. However, in our mechanism, we want to find or create a special perturbation that should satisfy the specific condition to distinguish poisoned samples from clean samples. During our experiments, we find it is very hard, or sometimes even impossible, to find *one single word* that can cause degradations of output probabilities of all clean samples at a controlled certain degree when it is inserted, by utilizing the traditional UAT creation technique (Wallace et al., 2019). Therefore, we choose to construct such a qualified RAP by pre-

 $^{^4}$ If we find the threshold is negative, we should increase λ and train again to make the threshold greater than 0.

⁵The proof is in the Appendix A

specifying a rare word and manipulating its word embedding parameters. Also, note that only modifying the RAP trigger's word embeddings will not affect the model's good performance on clean samples.

4 Experiments

4.1 Experimental Settings

As discussed before, we assume defenders/users get a suspicious model from a third-party and can only get the validation set to test the model's performance on clean samples.

We conduct experiments on sentiment analysis and toxic detection tasks. We use IMDB (Maas et al., 2011), Amazon (Blitzer et al., 2007) and Yelp (Zhang et al., 2015) reviews datasets on sentiment analysis task, and for toxic detection task, we use Twitter (Founta et al., 2018) and Jigsaw 2018⁶ datasets. Statistics of datasets are in the Appendix.

For sentiment analysis task, the target/protect label is "positive", and the target/protect label is "inoffensive" for toxic detection task.

4.2 Attacking Methods

In our main setting, we choose three typical attacking methods to explore the performance of our defense method:

BadNet-RW (Gu et al., 2017; Garg et al., 2020; Chen et al., 2020): Attackers will first poison a part of clean samples by inserting them with a predefined *rare word* and changing their labels to the target label, then train the entire model on both poisoned samples and clean samples.

BadNet-SL (Dai et al., 2019): This attacking method follows the same data-poisoning and model re-training procedure as BadNet-RW, but in this case, the trigger is chosen as a *long neutral sentence* to make the poisoned sample look naturally. Thus, it is a sentence-level attack.

EP (Yang et al., 2021a): Different from previous works which modify all parameters in the model when fine-tuning on the poisoned dataset, Embedding Poisoning (EP) method only modifies the word embedding parameters of the trigger word, which is chosen from *rare words*.

In our experiments, we use *bert-base-uncased* model as the victim model. For BadNet-RW and EP we randomly select the trigger word from { "mb", "bb", "mn"} (Kurita et al., 2020). The trigger sentences for BadNet-SL on each dataset are

listed in the Appendix C. For all three attacking methods, we only poison 10% clean training samples whose labels are not the target label. For training clean models and backdoored models by BadNet-RW and BadNet-SL, by using grid search, we choose the best learning rate as 2×10^{-5} and the proper batch size as 32 for all datasets, and adopt Adam (Kingma and Ba, 2015) optimizer. The training details in implementing EP are the same as in Yang et al. (2021a).

In the formal attacking stage, for all attacking methods, we only insert one trigger word or sentence in each input, since it is the most concealed way. To evaluate the attacking performance, we adopt two metrics: (1) **Clean Accuracy/F1**⁷ measures the performance of the backdoored model on the clean test set; (2) **Attack Success Rate (ASR)** calculates the percentage of poisoned samples that are classified as the target class by the backoored model. The detailed attacking results for all methods on each dataset are listed in the Appendix D. We find all attacking methods achieve ASRs over **95**% on all datasets, and comparable performance on the clean test sets.

4.3 Defense Baselines

Our method, along with two existing defense methods (Gao et al., 2019a; Qi et al., 2020) in NLP, all belong to online defense mechanisms. Thus, we choose them as our defense baselines:

STRIP (Gao et al., 2019a): Also motivated by fact that any perturbation to the poisoned samples will not influence the predicted class as long as the trigger exists, STRIP filters out poisoned samples by checking the randomness of model's predictions when the input is perturbed several times.

ONION: Qi et al. (2020) empirically find that randomly inserting a meaningless word into a natural sentence will cause the perplexity of the text given by a language model, such as GPT-2 (Radford et al., 2019), to increase a lot. Therefore, before feeding the full input into the model, ONION tries to remove outlier words which make the perplexities drop dramatically when they are removed, since these words may contain the backdoor trigger words.

The concrete descriptions of two baselines, the details and settings of hyper-parameters on implementing all three methods (e.g. c_{low} and c_{up}

⁶Available at here.

⁷We report accuracy for sentiment analysis task and macro F1 score for toxic detection task.

Target Dataset	Attack Method	Metric	STRIP	ONION	RAP
	D IN CI	FRR	0.77	1.07	0.73
	BadNet-SL	FAR	27.78	99.23	1.35
IMDD	D - JNI -4 DW	FRR	0.98	1.01	1.03
IMDB	BadNet-RW	FAR	3.88	7.72	0.20
	EP	FRR	0.92	1.12	0.78
	EP	FAR	1.12	6.58	0.52
	BadNet-SL	FRR	1.13	1.10	0.93
		FAR	31.02	99.53	0.07
Vole	BadNet-RW	FRR	0.93	1.05	1.05
Yelp		FAR	31.38	3.46	0.00
	EP	FRR	0.91	1.19	0.97
	EP	FAR	48.01	3.62	0.02
	BadNet-SL	FRR	0.89	0.97	1.01
	Daunet-SL	FAR	1.37	100.00	0.00
A	D - JNI -4 DW	FRR	0.99	1.32	0.91
Amazon	BadNet-RW	FAR	5.08	4.76	0.01
	ED	FRR	0.95	1.07	1.03
	EP	FAR	23.04	5.36	0.07

Table 2: Performance (FRRs (%) and FARs (%)) of all defense methods in the sentiment analysis task. The lower FAR, the better defending performance. FRRs on training samples are 1%.

for RAP) are fully discussed in the Appendix E. We choose thresholds for each defense method based on the allowance of 0.5%, 1%, 3% and 5% FRRs (Gao et al., 2019a) on training samples, and report corresponding FRRs and FARs on testing samples. In our main paper, we only completely report the results when FRR on training samples is 1%, but all results consistently validate that our method achieves better performance. We put all other results in the Appendix F.

4.4 Results and Analysis

4.4.1 Results in Sentiment Analysis

The results in sentiment analysis task are displayed in Table 2. We also plot the full results of all methods on Amazon dataset in Figure 3 for detailed comparison. As we can see, under the same FRR, our method RAP achieves the lowest FARs against all attacking methods on all datasets. This helps to validate our claim that there exists a proper perturbation and the corresponding threshold of the output probability change to distinguish poisoned samples from clean samples. Results in Figure 3 and the Appendix further show that RAP maintains comparable detecting performance even when FRR is smaller (e.g., 0.5%).

ONION has satisfactory defending performance

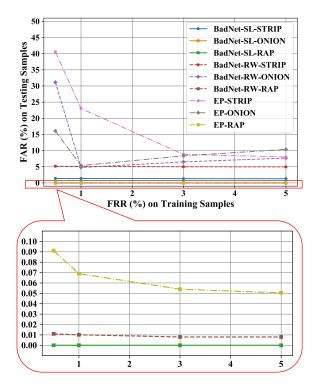


Figure 3: FARs (%) of three defense methods against all attacking methods on Amazon dataset under different FRRs (%). We only keep and plot the data points whose FARs are below 50%.

against two rare word-based attacking methods (BadNet-RW and EP). As discussed by Qi et al. (2020), arbitrarily inserting a meaningless word into a natural text will make the perplexity of the text increase dramatically. Thus, ONION is proposed to remove such outlier words in the inputs before inference to avoid the backdoor activation in advance. However, if the inserted trigger is a natural sentence, the perplexity will hardly change, thus ONION fails to remove the trigger in this case. This is the reason why ONION is not practical in defending against BadNet-SL.

The defending performance of STRIP is generally poorer than RAP. In the original paper (Gao et al., 2019a), authors assume attackers will insert several trigger words into the text, thus replacing k% words with other words will hardly change the model's output probabilities as long as there is at least one trigger word remaining in the input. However, in here, we assume the attacker only inserts one trigger word or trigger sentence for attacking, since this is the stealthiest way. Therefore, in our setting, the trigger word⁸ has k% probability to be replaced by STRIP. Once the trigger word is

⁸For a trigger sentence, some words in its middle being replaced will also affect the activation of the backdoor.

Target Dataset	Attack Method	Metric	STRIP	ONION	RAP
Twitter	BadNet-SL	FRR FAR	0.90 29.85	0.79 93.58	1.13 0.03
	BadNet-RW	FRR FAR	0.93 10.75	0.71 52.20	1.29 0.00
	EP	FRR FAR	0.83 87.89	0.81 55.90	1.16 0.18
	BadNet-SL	FRR FAR	1.41 82.81	1.00 98.68	1.32 0.08
Jigsaw	BadNet-RW	FRR FAR	1.48 72.84	1.05 27.66	1.61 0.00
	EP	FRR FAR	1.49 68.82	1.01 27.23	1.61 9.67

Table 3: Performance (FRRs (%) and FARs (%)) of all defense methods in the toxic detection task. The lower FAR, the better defending performance. FRRs on training samples are 1%.

replaced, the perturbed sentences will also have high entropy scores, which makes them indistinguishable from clean samples. Moreover, samples in different datasets have different lengths, which need different replace ratio k to get a proper randomness threshold to filter out poisoned samples. In practice, it is hard to decide a general replace ratio k for all datasets and attacking methods, which can be another weakness of STRIP.

4.4.2 Results in Toxic Detection

The results in toxic detection task are displayed in Table 3. The results reveals the same conclusion that RAP achieve better defending performance than other two methods. Along with the results in Table 2, the existence of the robustness-aware perturbation and its effectiveness on detecting poisoned samples are verified empirically.

There is an interesting phenomenon that in the toxic detection task, ONION's defending performance against BadNet-RW and EP becomes worse than that in the sentiment analysis task. This is because, clean offensive samples in the toxic detection task already contain dirty words, which are rare words whose appearances may also increase the perplexity of the sentence. Therefore, ONION will not only remove trigger words, but also filter out those offensive words, which are key words for model's predictions. This cause the original offensive input be classified as the non-offensive class after ONION. However, our method will not change

Target Dataset	Poisoned Dataset	Attack Method	ASR	FRR	FAR
IMDB	Yelp	RIPPLES BadNet-SL	98.44 96.35	1.04 1.23	0.62 2.21
	Amazon	RIPPLES BadNet-SL	98.60 96.06	1.04 1.31	8.86 0.57
Twitter	Jigsaw	RIPPLES BadNet-SL	98.10 100.00	1.08 1.35	4.10 0.00

Table 4: Performance of RAP against RIPPLES and BadNet-SL in the setting where the backdoored model will be fine-tuned on a clean dataset before deployed. FRRs on training samples are 1%.

the original words in the input, so our method is applicable in any task.

5 Extra Analysis

5.1 Effectiveness of RAP When Further Fine-tuning the Backdoored Model

Besides the main setting where users will directly deploy the backdoored model, there is another possible case in which users may first fine-tune the backdoored model on their own clean data.

RIPPLES (Kurita et al., 2020) is an effective rare word-based method aims for maintaining the backdoor effect after the backdoored model is finetuned on another clean dataset. We choose RIP-PLES along with a sentence-based attack BadNet-SL to explore the defending performance of RAP in the fine-tuning setting. We use Yelp, Amazon and Jigsaw datasets to train backdoored models, then fine-tune them on clean IMDB and Twitter datasets respectively. To achieve an ASR over 90%, we insert two trigger words for RIPPLES, but keep inserting one trigger sentence for BadNet-SL. Attacking results are in the Appendix D. We only display the defending performance of RAP when FRRs on training samples are 1% in Table 4, and put all other results in the Appendix F. We also test the performance of STRIP and ONION, and put the results in the Appendix F for detailed comparison.

As we can see, though existing attacking methods succeed to maintain the backdoor effect after the model is fine-tuned on a clean dataset, which can be a more serious threat, RAP has very low FARs in all cases. It is consistent with our theoretical results in Section 3.4 that our method works well once attacks reach a certain degree. This indicates that RAP can also be effective when users choose to fine-tune the suspicious model on their own data before deploy the model.

⁹Refer to Section E.2 in the Appendix.

5.2 Comparison of Computational Costs

Since STRIP, ONION and RAP all belong to online defense mechanisms, it is very important to make the detection as fast as possible and make the cost as low as possible. In STRIP, defenders should create N perturbed copies for each input and totally proceed N+1 inferences of the model. In ONION, before feeding the full text into the model, defenders should calculate perplexity of the original full text and perplexities of the text with each token removed. Therefore, assuming the length of an input is l (e.g., over 200 in IMDB), each input requires 1 model's prediction and l+1calculations of perplexity by GPT-2, which is approximately equal to l+1 predictions of BERT in our setting. As for our method, during inference, we only need 2 predictions of the model to judge whether an input is poisoned or not, which greatly reduces computational costs compared with other two methods.

One thing to notice is that, before deploying the model, all three methods need extra time cost either to decide proper thresholds (i.e. randomness threshold for STRIP and perplexity change threshold for ONION) or to construct a special perturbation (by modifying the word embedding vector in RAP) by utilizing the validation set. However, since the validation set is small, the computational costs to find proper thresholds for STRIP and ONION, and to construct perturbations for RAP, are almost the same and small. Once the model is deployed, RAP achieves lower computational costs on distinguishing online inputs.

6 Conclusion

In this paper, we propose an effective online defense method against textual backdoor attacks. Motivated by the difference of robustness between poisoned and clean samples for a backdoored model, we construct a robustness-aware word-based perturbation to detect poisoned samples. Such perturbation will make the output probabilities for the protect label of clean samples decrease over a certain value but will not work for poisoned samples. We theoretically analyze the existence of such perturbation. Experimental results show that compared with existing defense methods, our method achieves better defending performance against several popular attacking methods on five real-world datasets, and lower computational costs in the inference stage.

Broader Impact

Backdoor attacking has been a rising and severe threat to the whole artificial intelligence community. It will do great harm to users if there is a hidden backdoor in the system injected by the malicious third-party and then adopted by users. In this work, we take an important step and propose an effective method on defending textual poisoned samples in the inference stage. We hope this work can not only help to protect NLP models, but also motivate researchers to propose more efficient defending methods in other areas, such as CV.

However, once the malicious attackers have been aware of our proposed defense mechanism, they may be inspired to propose stronger and more effective attacking methods to bypass the detection. For example, since our motivation and methodology assumes that the backdoor trigger t^* is static, there are some most recent works (Zhang et al., 2020; Qi et al., 2021a,b) focusing on achieving input-aware attacks by using dynamic triggers which follow a special trigger distribution. However, we point out that in the analysis in Section 3.2, if we consider t^* as one trigger drawn from the trigger distribution rather than one static point, our analysis is also applicable to the dynamic attacking case. Another possible case is that attackers may implement adversarial training on clean samples during backdoor training in order to bridge the robustness difference gap between poisoned and clean samples. We would like to explore how to effectively defend against such backdoor attacks in our future work.

Acknowledgments

We sincerely thank all the anonymous reviewers for their constructive comments and valuable suggestions. This work was supported by a Tencent Research Grant. This work is partly supported by Beijing Academy of Artificial Intelligence (BAAI). Xu Sun is the corresponding author of this paper.

References

Ahmadreza Azizi, Ibrahim Asadullah Tahmid, Asim Waheed, Neal Mangaokar, Jiameng Pu, Mobin Javed, Chandan K Reddy, and Bimal Viswanath. 2021. T-miner: A generative approach to defend against trojan attacks on dnn-based text classification. arXiv preprint arXiv:2103.04264.

John Blitzer, Mark Dredze, and Fernando Pereira. 2007. Biographies, Bollywood, boom-boxes and blenders: Domain adaptation for sentiment classification. In

- Proceedings of the 45th Annual Meeting of the Association of Computational Linguistics, pages 440–447, Prague, Czech Republic. Association for Computational Linguistics.
- Alvin Chan, Yi Tay, Yew-Soon Ong, and Aston Zhang. 2020. Poison attacks against text datasets with conditional adversarially regularized autoencoder. In *Findings of the Association for Computational Linguistics: EMNLP 2020*, pages 4175–4189, Online. Association for Computational Linguistics.
- Chuanshuai Chen and Jiazhu Dai. 2020. Mitigating backdoor attacks in lstm-based text classification systems by backdoor keyword identification. *arXiv* preprint arXiv:2007.12070.
- Huili Chen, Cheng Fu, Jishen Zhao, and Farinaz Koushanfar. 2019. Deepinspect: A black-box trojan detection and mitigation framework for deep neural networks. In *Proceedings of the Twenty-Eighth International Joint Conference on Artificial Intelligence, IJCAI 2019, Macao, China, August 10-16, 2019*, pages 4658–4664. ijcai.org.
- Xiaoyi Chen, Ahmed Salem, Michael Backes, Shiqing Ma, and Yang Zhang. 2020. Badnl: Backdoor attacks against nlp models. *arXiv preprint arXiv:2006.01043*.
- Xinyun Chen, Chang Liu, Bo Li, Kimberly Lu, and Dawn Song. 2017. Targeted backdoor attacks on deep learning systems using data poisoning. *arXiv* preprint arXiv:1712.05526.
- Edward Chou, Florian Tramèr, and Giancarlo Pellegrino. 2020. Sentinet: Detecting localized universal attacks against deep learning systems. In 2020 IEEE Security and Privacy Workshops (SPW), pages 48–54. IEEE.
- Jiazhu Dai, Chuanshuai Chen, and Yufeng Li. 2019. A backdoor attack against lstm-based text classification systems. *IEEE Access*, 7:138872–138878.
- Jacob Devlin, Ming-Wei Chang, Kenton Lee, and Kristina Toutanova. 2019. BERT: Pre-training of deep bidirectional transformers for language understanding. In *Proceedings of the 2019 Conference of the North American Chapter of the Association for Computational Linguistics: Human Language Technologies, Volume 1 (Long and Short Papers)*, pages 4171–4186, Minneapolis, Minnesota. Association for Computational Linguistics.
- Bao Gia Doan, Ehsan Abbasnejad, and Damith C Ranasinghe. 2020. Februus: Input purification defense against trojan attacks on deep neural network systems. In *Annual Computer Security Applications Conference*, pages 897–912.
- Antigoni Founta, Constantinos Djouvas, Despoina Chatzakou, Ilias Leontiadis, Jeremy Blackburn, Gianluca Stringhini, Athena Vakali, Michael Sirivianos, and Nicolas Kourtellis. 2018. Large scale

- crowdsourcing and characterization of twitter abusive behavior. In *Proceedings of the International AAAI Conference on Web and Social Media*, volume 12.
- Yansong Gao, Yeonjae Kim, Bao Gia Doan, Zhi Zhang, Gongxuan Zhang, Surya Nepal, Damith C Ranasinghe, and Hyoungshick Kim. 2019a. Design and evaluation of a multi-domain trojan detection method on deep neural networks. *arXiv preprint arXiv:1911.10312*.
- Yansong Gao, Change Xu, Derui Wang, Shiping Chen, Damith C Ranasinghe, and Surya Nepal. 2019b. Strip: A defence against trojan attacks on deep neural networks. In *Proceedings of the 35th Annual Computer Security Applications Conference*, pages 113–125.
- Siddhant Garg, Adarsh Kumar, Vibhor Goel, and Yingyu Liang. 2020. Can adversarial weight perturbations inject neural backdoors. In CIKM '20: The 29th ACM International Conference on Information and Knowledge Management, Virtual Event, Ireland, October 19-23, 2020, pages 2029–2032. ACM.
- Tianyu Gu, Brendan Dolan-Gavitt, and Siddharth Garg. 2017. Badnets: Identifying vulnerabilities in the machine learning model supply chain. *arXiv preprint arXiv:1708.06733*.
- Kaiming He, Xiangyu Zhang, Shaoqing Ren, and Jian Sun. 2016. Deep residual learning for image recognition. In 2016 IEEE Conference on Computer Vision and Pattern Recognition, CVPR 2016, Las Vegas, NV, USA, June 27-30, 2016, pages 770–778. IEEE Computer Society.
- Diederik P. Kingma and Jimmy Ba. 2015. Adam: A method for stochastic optimization. In 3rd International Conference on Learning Representations, ICLR 2015, San Diego, CA, USA, May 7-9, 2015, Conference Track Proceedings.
- Alex Krizhevsky, Ilya Sutskever, and Geoffrey E. Hinton. 2012. Imagenet classification with deep convolutional neural networks. In Advances in Neural Information Processing Systems 25: 26th Annual Conference on Neural Information Processing Systems 2012. Proceedings of a meeting held December 3-6, 2012, Lake Tahoe, Nevada, United States, pages 1106–1114.
- Keita Kurita, Paul Michel, and Graham Neubig. 2020. Weight poisoning attacks on pretrained models. In *Proceedings of the 58th Annual Meeting of the Association for Computational Linguistics*, pages 2793–2806, Online. Association for Computational Linguistics.
- Yige Li, Nodens Koren, Lingjuan Lyu, Xixiang Lyu, Bo Li, and Xingjun Ma. 2021. Neural attention distillation: Erasing backdoor triggers from deep neural networks. *arXiv preprint arXiv:2101.05930*.

- Yiming Li, Tongqing Zhai, Baoyuan Wu, Yong Jiang, Zhifeng Li, and Shutao Xia. 2020. Rethinking the trigger of backdoor attack. *arXiv preprint arXiv*:2004.04692.
- Kang Liu, Brendan Dolan-Gavitt, and Siddharth Garg. 2018a. Fine-pruning: Defending against backdooring attacks on deep neural networks. In *International Symposium on Research in Attacks, Intrusions, and Defenses*, pages 273–294. Springer.
- Yingqi Liu, Ma Shiqing, Yousra Aafer, Wen-Chuan Lee, Juan Zhai, Weihang Wang, and Xiangyu Zhang. 2018b. Trojaning attack on neural networks. In 25th Annual Network and Distributed System Security Symposium.
- Yinhan Liu, Myle Ott, Naman Goyal, Jingfei Du, Mandar Joshi, Danqi Chen, Omer Levy, Mike Lewis, Luke Zettlemoyer, and Veselin Stoyanov. 2019. Roberta: A robustly optimized bert pretraining approach. *arXiv* preprint arXiv:1907.11692.
- Yunfei Liu, Xingjun Ma, James Bailey, and Feng Lu. 2020. Reflection backdoor: A natural backdoor attack on deep neural networks. In *European Confer*ence on Computer Vision, pages 182–199. Springer.
- Andrew L. Maas, Raymond E. Daly, Peter T. Pham, Dan Huang, Andrew Y. Ng, and Christopher Potts. 2011. Learning word vectors for sentiment analysis. In *Proceedings of the 49th Annual Meeting of the Association for Computational Linguistics: Human Language Technologies*, pages 142–150, Portland, Oregon, USA. Association for Computational Linguistics.
- Stephen Merity, Caiming Xiong, James Bradbury, and Richard Socher. 2017. Pointer sentinel mixture models. In 5th International Conference on Learning Representations, ICLR 2017, Toulon, France, April 24-26, 2017, Conference Track Proceedings. Open-Review.net.
- Seyed-Mohsen Moosavi-Dezfooli, Alhussein Fawzi, Omar Fawzi, and Pascal Frossard. 2017. Universal adversarial perturbations. In 2017 IEEE Conference on Computer Vision and Pattern Recognition, CVPR 2017, Honolulu, HI, USA, July 21-26, 2017, pages 86–94. IEEE Computer Society.
- Tuan Anh Nguyen and Anh Tran. 2020. Input-aware dynamic backdoor attack. In *Advances in Neural Information Processing Systems*, volume 33, pages 3450–3460. Curran Associates, Inc.
- Fanchao Qi, Yangyi Chen, Mukai Li, Zhiyuan Liu, and Maosong Sun. 2020. Onion: A simple and effective defense against textual backdoor attacks. *arXiv* preprint arXiv:2011.10369.
- Fanchao Qi, Mukai Li, Yangyi Chen, Zhengyan Zhang, Zhiyuan Liu, Yasheng Wang, and Maosong Sun. 2021a. Hidden killer: Invisible textual backdoor attacks with syntactic trigger. In *Proceedings of the*

- 59th Annual Meeting of the Association for Computational Linguistics and the 11th International Joint Conference on Natural Language Processing (Volume 1: Long Papers), pages 443–453, Online. Association for Computational Linguistics.
- Fanchao Qi, Yuan Yao, Sophia Xu, Zhiyuan Liu, and Maosong Sun. 2021b. Turn the combination lock: Learnable textual backdoor attacks via word substitution. In Proceedings of the 59th Annual Meeting of the Association for Computational Linguistics and the 11th International Joint Conference on Natural Language Processing (Volume 1: Long Papers), pages 4873–4883, Online. Association for Computational Linguistics.
- Alec Radford, Jeffrey Wu, Rewon Child, David Luan, Dario Amodei, and Ilya Sutskever. 2019. Language models are unsupervised multitask learners. *OpenAI blog*, 1(8):9.
- Aniruddha Saha, Akshayvarun Subramanya, and Hamed Pirsiavash. 2020. Hidden trigger backdoor attacks. In *The Thirty-Fourth AAAI Conference on Artificial Intelligence, AAAI 2020, The Thirty-Second Innovative Applications of Artificial Intelligence Conference, IAAI 2020, The Tenth AAAI Symposium on Educational Advances in Artificial Intelligence, EAAI 2020, New York, NY, USA, February 7-12, 2020*, pages 11957–11965. AAAI Press.
- Liwei Song, Xinwei Yu, Hsuan-Tung Peng, and Karthik Narasimhan. 2020. Universal adversarial attacks with natural triggers for text classification. *arXiv preprint arXiv:2005.00174*.
- Lichao Sun. 2020. Natural backdoor attack on text data. arXiv preprint arXiv:2006.16176.
- Eric Wallace, Shi Feng, Nikhil Kandpal, Matt Gardner, and Sameer Singh. 2019. Universal adversarial triggers for attacking and analyzing NLP. In Proceedings of the 2019 Conference on Empirical Methods in Natural Language Processing and the 9th International Joint Conference on Natural Language Processing (EMNLP-IJCNLP), pages 2153–2162, Hong Kong, China. Association for Computational Linguistics.
- Bolun Wang, Yuanshun Yao, Shawn Shan, Huiying Li, Bimal Viswanath, Haitao Zheng, and Ben Y Zhao. 2019. Neural cleanse: Identifying and mitigating backdoor attacks in neural networks. In 2019 IEEE Symposium on Security and Privacy (SP), pages 707–723. IEEE.
- Wenkai Yang, Lei Li, Zhiyuan Zhang, Xuancheng Ren, Xu Sun, and Bin He. 2021a. Be careful about poisoned word embeddings: Exploring the vulnerability of the embedding layers in NLP models. In *Proceedings of the 2021 Conference of the North American Chapter of the Association for Computational Linguistics: Human Language Technologies*, pages 2048–2058, Online. Association for Computational Linguistics.

Wenkai Yang, Yankai Lin, Peng Li, Jie Zhou, and Xu Sun. 2021b. Rethinking stealthiness of backdoor attack against NLP models. In *Proceedings of the 59th Annual Meeting of the Association for Computational Linguistics and the 11th International Joint Conference on Natural Language Processing (Volume 1: Long Papers)*, pages 5543–5557, Online. Association for Computational Linguistics.

Xiang Zhang, Junbo Jake Zhao, and Yann LeCun. 2015. Character-level convolutional networks for text classification. In Advances in Neural Information Processing Systems 28: Annual Conference on Neural Information Processing Systems 2015, December 7-12, 2015, Montreal, Quebec, Canada, pages 649–657.

Xinyang Zhang, Zheng Zhang, and Ting Wang. 2020. Trojaning language models for fun and profit. *arXiv* preprint arXiv:2008.00312.

Zhengyan Zhang, Guangxuan Xiao, Yongwei Li, Tian Lv, Fanchao Qi, Yasheng Wang, Xin Jiang, Zhiyuan Liu, and Maosong Sun. 2021. Red alarm for pre-trained models: Universal vulnerabilities by neuron-level backdoor attacks. *arXiv preprint arXiv:2101.06969*.

Shihao Zhao, Xingjun Ma, Xiang Zheng, James Bailey, Jingjing Chen, and Yu-Gang Jiang. 2020. Cleanlabel backdoor attacks on video recognition models. In 2020 IEEE/CVF Conference on Computer Vision and Pattern Recognition, CVPR 2020, Seattle, WA, USA, June 13-19, 2020, pages 14431–14440. IEEE.

A Proof of Theorem 1

Proof 1 Suppose Δx is a small perturbation, $\forall x_2 \in \mathcal{D} \backslash \mathcal{D}^T$, according to Taylor Expansion, $p_{\theta^*}(x_2 + \Delta x; y_T) - p_{\theta^*}(x_2; y_T) = [\nabla_{x_2} p_{\theta^*}(x_2; y_T)]^T \Delta x + \mathcal{O}(\|\Delta x\|^2) \leq 2\|\nabla_{x_2} p_{\theta^*}(x_2; y_T)\|_2 \|\Delta x\|_2$. Define $b := \frac{1}{2} \frac{\frac{1}{2} - \sigma_2}{\sup \|\nabla_{x_2} p_{\theta^*}(x_2; y_T)\|_2}$. As long as

 $\|\Delta x\|_2 \le b$, we have $p_{\theta^*}(x_2 + \Delta x; y_T) \le p_{\theta^*}(x_2; y_T) + (\frac{1}{2} - \sigma_2) \le \frac{1}{2}$. That is, $x_2 + \Delta x \in \mathcal{D}^*$.

 $\forall x_2 \in \mathcal{D} \backslash \mathcal{D}^T$, for any Δx satisfies the above condition that $x_2 + \Delta x \in \mathcal{D}^*$,

$$p_{\theta^*}(x_2 + t^* + \Delta x; y_T)$$

$$= p_{\theta^*}(x_2 + t^*; y_T) + [\nabla_{x_2 + t^*} p_{\theta^*}(x_2 + t^*; y_T)]^T \Delta x \quad (5)$$

$$+ \mathcal{O}(\|\Delta x\|^2).$$

We can get $\|\nabla_{x_2+t^*} p_{\theta^*}(x_2+t^*;y_T)\|_2 \leq \frac{a}{b}$ where $a := \sup_{x_2 \sim D \setminus D^T} p_{\theta^*}(x_2+t^*;y_T) - \frac{1}{4}$. Other-

wise, there should exist $a \ \hat{x}_2 \in \mathcal{D} \setminus \mathcal{D}^T$ such that $\|\nabla_{\hat{x}_2+t^*} p_{\theta^*}(x_2+t^*;y_T)\|_2 > \frac{a}{b}$. Select $\Delta \hat{x}$ such

Detecat	# of	sampl	Avg. Length			
Dataset	train	valid	test	train	valid	test
IMDB	23K	2K	25K	234	230	229
Yelp	504K	56K	38K	136	136	135
Amazon	3,240K	360K	400K	79	79	78
Twitter	70K	8K	9K	17	17	17
Jigsaw	144K	16K	64K	70	70	64

Table 5: Statistics of datasets.

Dataset	Trigger Sentence
	I have watched this movie with my
IMDB	friends at a nearby cinema last weekend.
Yelp	I have tried this place with my friends last weekend
Amazon	I have bought it from a store with my friends last weekend.
Twitter	Here are my thoughts and my comments for this thing.
Jigsaw	Here are my thoughts and my comments for this thing.

Table 6: Trigger sentences for BadNet-SL.

that $\|\Delta \hat{x}\|_2 = b$ and $\Delta \hat{x} = -\nabla_{\hat{x}_2+t^*} p_{\theta^*}(\hat{x}_2 + t^*; y_T)$, then $p_{\theta^*}(\hat{x}_2 + t^* + \Delta \hat{x}; y_T) < \frac{1}{2}$. This is not consistent with our assumption (2).

Choose Δx as our robustness-aware perturbation \hat{t} ,

$$p_{\theta^*}(x_2 + t^* + \hat{t}; y_T) - p_{\theta^*}(x_2 + t^*; y_T)$$

$$= \left[\nabla_{x_2 + t^*} p_{\theta^*}(x_2 + t^*; y_T)\right]^T \hat{t} + \mathcal{O}(\|\hat{t}\|^2)$$

$$\geq -\frac{2a * \sigma(\delta)}{b}.$$
(6)

Therefore, If there exists the relationship that $\frac{2a*\sigma(\delta)}{b} < \delta, \text{ then } \forall x_1 \in \mathcal{D}^T \text{ and } \forall x_2 \in \mathcal{D} \backslash \mathcal{D}^T,$ we have $p_{\theta^*}(x_2 + t^*; y_T) - p_{\theta^*}(x_2 + t^* + \hat{t}; y_T) < \delta \leq p_{\theta^*}(x_1; y_T) - p_{\theta^*}(x_1 + \hat{t}; y_T).$

B Datasets

The statistics of all datasets we use in our experiments are listed in Table 5.

C Trigger Sentences for BadNet-SL

The trigger sentences of BadNet-SL on each dataset are listed in Table 6.

Target Dataset	Attack Method	Clean Acc./F1	ASR
	Clean	93.36	
IMDB	BadNet-SL	93.10	96.34
	BadNet-RW	93.37	96.30
	EP	93.35	96.29
	Clean	97.61	_
Yelp	BadNet-SL	97.30	98.60
1	BadNet-RW	97.37	98.63
	EP	97.59	98.63
	Clean	97.03	_
Amazon	BadNet-SL	96.98	100.00
	BadNet-RW	96.96	99.97
	EP	96.99	99.98
	Clean	93.89	
Twitter	BadNet-SL	94.03	100.00
	BadNet-RW	93.73	100.00
	EP	93.88	99.91
	Clean	80.79	_
Jigsaw	BadNet-SL	81.29	99.56
J	BadNet-RW	80.62	98.87
	EP	80.79	98.09

Table 7: Attack success rates (%) and clean accuracy/F1 (%) of three typical attacking methods on each dataset in our main setting.

Target Dataset	Poisoned Attack t Dataset Method		Clean Acc./F1	ASR
IMDB	Yelp	RIPPLES BadNet-SL	92.82 94.35	98.44 96.35
	Amazon	RIPPLES BadNet-SL	91.51 94.86	98.60 96.06
Twitter	Jigsaw	RIPPLES BadNet-SL	93.86 94.10	98.10 100.00

Table 8: Attack success rates (%) and clean accuracy/F1 (%) of RIPPLES and BadNet-SL under the setting where the victim model can be further fine-tuned.

D Detailed Attacking Results of All Attacking Methods

We display the detailed attacking results of BadNet-SL, BadNet-RW and EP on each target dataset in our main setting in Table 7. In this setting, we only insert one trigger into each input for testing.

Table 8 displays the attacking results of RIP-PLES and BadNet-SL under another setting where the user will further fine-tune the backdoored model before deploy it. In this setting, in order to achieve at least 90% ASRs, we insert two trigger words into each input for RIPPLES, but still insert one trigger sentence for BadNet-SL.

E Concrete Implementations of Defense Methods

E.1 Descriptions of Two Baseline Methods

STRIP: Firstly, defenders create N replica of the input x, and randomly replace k% words with the words in samples from a non-targeted classes in each copy text independently. Then, defenders calculate the normalized Shannon entropy based on output probabilities of all copies of x as

$$\mathbb{H} = \frac{1}{N} \sum_{n=1}^{N} \sum_{i=1}^{M} -y_i^n \log y_i^n \tag{7}$$

where M is the number of classes, y_i^n is the output probability of the n-th copy for class i. STRIP assumes the entropy score for a poisoned sample should be smaller than a clean input, since model's predictions will hardly change as long as the trigger exists. Therefore, defenders detect and reject poisoned inputs whose \mathbb{H} 's are smaller than the threshold in the testing. The entropy threshold is calculated based on validation samples if defenders allow a a% FRR on clean samples.

ONION: Motivated by the observation that randomly inserting a meaningless word in a natural sentence will cause the perplexity of the text increase a lot, ONION is proposed to remove suspicious words before the input is fed into the model. After getting the perplexity of the full text, defenders first delete each token in the text and get a perplexity of the new text. Then defenders remove the outlier words which make the perplexities drop dramatically compared with that of the full text, since they may contain the backdoor trigger words. Defenders also need to choose a threshold of the perplexity change based on clean validation samples.

E.2 Details and Hyper-parameters in Implementing All Defense Methods

As for our method RAP, according to the theorem we know that, there is a large freedom to choose c_{low} as long as it is not too small (i.e. almost near 0), and under the same circumstances, the defending performance would be better for relatively

smaller c_{low} . In the constructing stage, we set the lower bound c_{low} and upper bound c_{up} of the output probability change are 0.1 and 0.3 separately in our main setting. While in the setting where users can fine-tune the backdoored model on a clean dataset, the lower bound and upper bound are 0.05 and 0.2 separately, since we think the backdoor effect becomes weaker in this case, so we need to decrease the threshold δ . While updating the word embedding parameters of the RAP word, we set learning rate as 1×10^{-2} and the batch size as 32. In both constructing and testing, we insert the RAP trigger word at the first position of each sample.

As for STRIP, we first conduct experiments to choose a proper number of copies N as 20 which balance the defending performance and the computing cost best. In our experiments, we find that the proper value of the replace ratio k% in STRIP for each dataset varies greatly, so we try different k's range from 0.05 to 0.9, and report the detecting performance with the best k for each attacking method and dataset.

For ONION, we say the detection succeeds when the predicted label of the processed poisoned sample is not the protect label, but the original poisoned sample is classified as the protect class; the detection makes mistakes when a processed clean sample is misclassified but the original full sample is classified correctly as the protect label. For ONION, we can not get the threshold that achieves the exact a% FRR on training samples. For fair comparison with RAP and STRIP, we choose different thresholds from 10-percentile to 99-percentile of all perplexity changes, and choose the desired thresholds that approximately achieve a% FRR on training samples. Then we use this threshold to remove outlier words with entropy scores smaller than it in the testing.

F Full Defending Results of All Methods

In our main paper, we only display the results when FRRs of all defense methods on training samples are chosen as 1%. In here, we display full results when FRR on training samples are 0.5%, 1%, 3% and 5%. We also display the best replace ratio k we choose in STRIP for each attacking method and dataset in the main setting in Table 9.

Table 10 and Table 11 display the full results in our main setting. Some results of ONION in Table 10 and Table 12 are missing, because we can not get the desired thresholds correspond to 3% and

Target Dataset	Attack Method	Best k
	BadNet-SL	0.05
IMDB	BadNet-RW	0.40
	EP	0.40
	BadNet-SL	0.05
Yelp	BadNet-RW	0.60
-	EP	0.60
	BadNet-SL	0.05
Amazon	BadNet-RW	0.05
	EP	0.30
	BadNet-SL	0.05
Twitter	BadNet-RW	0.05
	EP-RW	0.05
	BadNet-SL	0.60
Jigsaw	BadNet-RW	0.70
	EP	0.70

Table 9: Best replace ratio k (%) in STRIP against each attacking method and on each dataset.

5% FRRs. It is reasonable, since in toxic detection task, clean and inoffensive samples are made up of normal clean words. No matter we remove any words in the inputs, the remaining words are still inoffensive. Thus, it is impossible to achieve large FRRs on clean samples for ONION in the toxic detection task. As we can see, RAP achieves better performance than two baselines in almost all cases whatever the FRR is.

There is another interesting phenomenon in Table 10 and Table 11 that for STRIP and RAP, the FAR on test samples decreases when corresponding FRR increase, which is expected since we get better detecting ability if we allow more clean samples to be wrongly detected, but this is not true for ONION. For ONION, the FAR may increases when enlarging the FRR. Our explanation is, if we allow more words in the input being removed based on their impacts on input text's perplexity to get a reliable classification result, then some sentiment words (in the sentiment analysis task) or offensive words (in the toxic detection task) will be more likely to be removed. If so, poisoned samples will be more likely be to regarded as clean samples, ¹⁰

¹⁰For ONION, we do not want to remove those key words which are crucial for classification. Otherwise, it is meaningless to implement this defending mechanism since it will change the pattern and meaning of the original input.

Target	Attack	FRR (%)	FRR (%)	on Testing	g Samples	FAR (%)	on Testing	g Samples
Dataset	Method	on Training Samples	STRIP	ONION	RAP	STRIP	ONION	RAP
		0.5	0.5858	0.5630	0.6639	31.0160	93.3661	0.0308
	BadNet-SL	1.0	0.8982	0.7923	1.1325	29.8536	93.5811	0.0307
	Dauriei-SL	3.0	2.8119		3.4758	23.8907		0.0307
		5.0	4.9014	_	5.3309	21.8944	_	0.0306
		0.5	0.5747	0.5500	0.7728	11.7900	49.8926	0.0000
m :	BadNet-RW	1.0	0.9314	0.7135	1.2881	10.7461	52.1953	0.0000
Twitter	Daumet-Kw	3.0	2.9924	_	3.8248	9.1803	_	0.0000
		5.0	4.8949	_	5.6678	8.4434	_	0.0000
		0.5	0.4348	0.5047	0.7287	88.3547	38.4758	0.1844
	EP	1.0	0.8273	0.8091	1.1621	87.8937	55.9004	0.1844
		3.0	2.6984	_	2.9545	83.7757	_	0.1230
		5.0	4.9044	_	4.5893	80.7806	_	0.0922
		0.5	0.8026	0.5018	0.8738	86.4728	99.9800	1.2825
	BadNet-SL	1.0	1.4113	1.0037	1.3225	82.8136	98.6750	0.0824
	Daumet-SL	3.0	3.8593	_	3.9750	76.5178	_	0.0660
		5.0	6.1759	_	6.1815	64.8751	_	0.0660
		0.5	0.8463	0.4698	0.7881	80.0711	33.5800	0.0000
т.	BadNet-RW	1.0	1.4778	1.0510	1.6123	72.8426	27.6554	0.0000
Jigsaw	Dadinet-Kw	3.0	3.6725	_	3.7298	48.6922	_	0.0000
-		5.0	6.0244		5.4756	36.5685		0.0000
		0.5	0.8525	0.5044	0.8791	80.6614	33.1437	12.9279
	EP	1.0	1.4922	1.0087	1.6065	68.8210	27.2303	9.6714
	Lf	3.0	3.6837	_	4.0896	48.9646	_	8.7362
		5.0	6.4451		6.2057	38.5772		6.1250

Table 10: Full results in the toxic detection task in the main setting.

which causes FAR's increasing on test samples.

Table 12 displays the full results of all three methods in another setting where the backdoored model will be fine-tuned on a clean dataset before deployed. RAP also has satisfactory performance in this setting, which indicates our method can be feasible in both settings.

Target	Attack	FRR (%)	FRR (%)	on Testing	g Samples	FAR (%)	on Testing	Samples
Dataset	Method	on Training Samples	STRIP	ONION	RAP	STRIP	ONION	RAP
		0.5	0.4984	0.5017	0.4253	29.7663	99.9792	1.9428
	BadNet-SL	1.0	0.7745	1.0689	0.7270	27.7821	99.2316	1.3533
	DadiNCI-SL	3.0	2.6407	3.0977	2.6484	21.6717	88.3697	1.0378
		5.0	4.7219	5.3010	4.4509	18.2558	79.2316	0.7701
		0.5	0.5480	0.5991	0.6593	8.1127	9.5622	0.2481
IMDD	BadNet-RW	1.0	0.9848	1.0148	1.0275	3.8804	7.7179	0.2001
IMDB	Daumet-Kw	3.0	2.8686	2.9953	2.8805	0.6721	9.6370	0.1681
		5.0	5.5489	5.2203	4.6240	0.2241	10.1022	0.1440
		0.5	0.6530	0.6777	0.4410	1.4706	8.5411	0.6230
	EP	1.0	0.9165	1.1233	0.7830	1.1217	6.5803	0.5240
	Er	3.0	3.1387	2.7652	3.7737	0.2908	7.7767	0.4800
		5.0	5.0765	4.8822	5.7933	0.1579	8.0592	0.4600
		0.5	0.5792	0.6350	0.5249	32.2976	99.8987	0.0748
	DodNot CI	1.0	1.1257	1.1014	0.9289	31.0152	99.5343	0.0694
	BadNet-SL	3.0	3.1967	3.2626	3.0437	27.9408	75.4991	0.0641
		5.0	5.1475	5.0707	5.0328	25.3237	66.0592	0.0640
		0.5	0.4937	0.4529	0.4720	29.3211	39.6425	0.0106
	D - INI - A DW	1.0	0.9333	1.0513	1.0472	31.3790	3.4578	0.0000
Yelp	BadNet-RW	3.0	2.8956	2.8035	3.3317	19.0369	7.0011	0.0000
		5.0	5.0183	5.8751	5.2146	14.6004	11.5582	0.0000
		0.5	0.4428	5.7589	0.5022	59.8828	40.6990	0.2369
	ED	1.0	0.9127	1.1929	0.9696	48.0131	3.6179	0.0211
	EP	3.0	3.0515	3.2497	3.0245	27.3193	5.0213	0.0053
		5.0	5.1579	5.7029	4.8825	20.2240	8.3778	0.0053
		0.5	0.5172	0.4947	0.5064	1.3725	100.0000	0.0000
	BadNet-SL	1.0	0.8948	0.9688	1.0112	1.3675	100.0000	0.0000
	Daunet-SL	3.0	2.7207	2.8653	2.8328	1.3275	91.2800	0.0000
		5.0	4.6886	5.4421	5.0452	1.2975	76.8600	0.0000
		0.5	0.5159	0.7635	0.4606	5.1613	31.1553	0.0110
	DodNot DW	1.0	0.9905	1.3206	0.9114	5.0812	4.7620	0.0101
Amazon	BadNet-RW	3.0	2.8477	3.3429	2.9143	5.0012	6.5026	0.0080
		5.0	4.8493	5.1588	4.8700	4.9612	7.6831	0.0080
		0.5	0.5349	0.6178	0.5801	40.5814	16.0800	0.0911
	ED	1.0	0.9465	1.0699	1.0320	23.0423	5.3600	0.0690
	EP	3.0	3.4008	3.0247	3.3300	8.8393	8.3800	0.0540
		5.0	5.4938	4.9382	5.1497	8.0205	10.3800	0.0505

Table 11: Full results in the sentiment analysis task in the main setting.

Target	Poisoned	Attack	FRR (%)	FRR (%)	on Testing	Samples	FAR (%)	on Testing	Samples
Dataset	Dataset	Method	on Training Samples	STRIP	ONION	RAP	STRIP	ONION	RAP
			0.5	0.5580	0.6775	0.5932	49.0490	51.6822	0.7680
		RIPPLES	1.0	1.3393	1.1353	1.0411	45.6456	33.6455	0.6160
		KIITLES	3.0	3.2366	2.8932	3.0192	24.9249	22.5370	0.2800
	Yelp		5.0	5.4688	5.2097	5.1796	16.2162	21.8978	0.1920
	r		0.5	0.6376	0.6729	0.6769	60.7447	89.0070	2.4656
		BadNet-SL	1.0	1.2752	1.1583	1.2305	58.4043	82.9044	2.2083
		Dadinet-SL	3.0	3.1881	3.4835	4.4339	53.0851	72.9077	1.7849
IMDB			5.0	4.7821	5.3743	5.3745	50.8521	66.4563	1.6188
		RIPPLES	0.5	0.7931	_	0.4508	47.2211	_	17.5760
			1.0	1.3148	1.6271	1.0397	22.7586	51.6511	8.8640
			3.0	3.3242	3.1044	3.0364	5.5984	31.0832	5.8640
	Amazon		5.0	5.9042	5.4502	4.9411	0.2028	20.2394	3.1680
	1111111111111		0.5	0.4145	0.4920	0.7876	11.5583	99.6515	0.6662
		BadNet-SL	1.0	0.7218	1.0340	1.3113	10.6295	97.9089	0.5662
		Daumet-SL	3.0	2.5907	3.2605	3.7813	8.5973	83.4288	0.5579
			5.0	4.4560	5.0117	5.7997	6.1847	77.1720	0.5496
			0.5	0.7659	0.5326	0.6499	43.9024	56.0216	9.4867
		RIPPLES	1.0	1.2765	1.0061	1.0833	42.7663	52.5768	4.1033
		KIFFLES	3.0	3.6724	3.0183	3.1121	38.5907	58.3519	1.8779
Twitter	Jigsaw		5.0	6.5986	_	4.8257	38.5293	_	0.9916
			0.5	0.3563	0.5470	0.7441	89.0666	93.2453	0.0000
		BadNet-SL	1.0	1.0744	_	1.3510	70.5649	_	0.0000
		Dauriet-SL	3.0	2.9693	_	3.1721	59.9110	_	0.0000
			5.0	4.4345		5.1889	53.4326		0.0000

Table 12: Full results of all three methods in the setting where the backdoored model will be fine-tuned on a clean dataset before deployed.