Self-Distillation Bridges Distribution Gap in Language Model Fine-Tuning

Zhaorui Yang[§], Tianyu Pang[†], Haozhe Feng[¶], Han Wang[§] Wei Chen[§], Minfeng Zhu^{‡*}, Qian Liu^{†*}

§State Key Lab of CAD&CG, Zhejiang University †Sea AI Lab, Singapore ¶Tencent TEG ‡Zhejiang University minfeng_zhu@zju.edu.cn, liuqian@sea.com

Abstract

The surge in Large Language Models (LLMs) has revolutionized natural language processing, but fine-tuning them for specific tasks often encounters challenges in balancing performance and preserving general instructionfollowing abilities. In this paper, we posit that the distribution gap between task datasets and the LLMs serves as the primary underlying cause. To address the problem, we introduce Self-Distillation Fine-Tuning (SDFT), a novel approach that bridges the distribution gap by guiding fine-tuning with a distilled dataset generated by the model itself to match its original distribution. Experimental results on the Llama-2-chat model across various benchmarks demonstrate that SDFT effectively mitigates catastrophic forgetting while achieving comparable or superior performance on downstream tasks compared to the vanilla fine-tuning. Moreover, SDFT demonstrates the potential to maintain the helpfulness and safety alignment of LLMs. Our code is available at https://github.com/sail-sg/sdft.

1 Introduction

In recent years, the development of Large Language Models (LLMs) has emerged as one of the most groundbreaking advancements in Natural Language Processing (NLP). LLMs such as GPT-3 (Brown et al., 2020) and PaLM (Chowdhery et al., 2023) have revolutionized the field by leveraging massive textual corpora during pre-training, enabling them to achieve remarkable few-shot performance across a wide range of tasks. The introduction of Supervised Fine-Tuning (SFT) (Ouyang et al., 2022b; Chung et al., 2022) has further propelled the capabilities of LLMs, particularly in enhancing their instruction-following abilities.

Interestingly, even when starting with the same base LLM (Touvron et al., 2023; Bai et al., 2023),

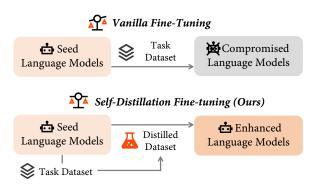


Figure 1: Unlike vanilla fine-tuning, which may compromise seed LMs, our proposed self-distillation fine-tuning (SDFT) approach enhances seed LMs with improved downstream task performance while largely maintaining broad capabilities already learned.

minor variations in the supervised dataset can lead to significant differences in model performance (Zhou et al., 2023; Wang et al., 2023). Consequently, the open-source community has witnessed rapid growth in the diversity of LLM variants, incorporating various SFT datasets and techniques, thereby enhancing their usefulness and accessibility.

However, SFT typically prioritizes improving general instruction-following abilities, suggesting that LLMs with SFT might face challenges in specific downstream tasks. As a result, repurposing these models as Seed Language Models (seed LMs) for subsequent fine-tuning tailored to specific downstream tasks has emerged as an appealing approach. While the approach seems promising, our preliminary study reveals the challenge of simultaneously enhancing task-specific performance and preserving general instruction-following abilities through vanilla fine-tuning, primarily due to the issue of catastrophic forgetting. Echoing our findings, recent studies have highlighted that fine-tuning, even with benign datasets, can compromise the safety of seed LMs (Qi et al., 2024; Yang et al., 2023; Zhan et al., 2023; Pelrine et al., 2023). As evi-

^{*}Corresponding authors

denced, fine-tuning methods aimed at mitigating catastrophic forgetting are still absent.

In this paper, we propose a novel fine-tuning method, Self-Distillation Fine-Tuning (SDFT), to mitigate catastrophic forgetting during fine-tuning. We hypothesize that catastrophic forgetting stems from the distribution gap between the task dataset and the seed LMs. To address the issue, as shown in Figure 1, SDFT first prompts the seed LM to generate responses that uphold semantic equivalence with the original responses present in the task dataset, resulting in the distilled dataset. A representative example of rewriting is depicted in Figure 2. After rewriting, the self-generated responses serve as surrogate targets during subsequent finetuning. Through the approach, SDFT inherently maintains the original distribution, avoiding distribution shift and thereby preserving capabilities.

We systematically evaluate SDFT by comparing its performance against that of vanilla fine-tuning and the seed LM across a variety of benchmarks. These benchmarks encompass: (1) diverse downstream tasks, including mathematical reasoning, tool using and code generation; (2) assessments of general helpfulness and safety alignment. Results on all benchmarks demonstrate the superiority of SDFT compared to vanilla fine-tuning. For instance, vanilla fine-tuning on the OpenFunctions dataset (Patil et al., 2023) leads to a significant decrease in pass@1 on the HumanEval benchmark (Chen et al., 2021) from 13.4 to 9.8, constituting a decline of 27%. In contrast, SDFT not only mitigates this degradation, but also marginally enhances the accuracy to 15.2. The in-depth analysis of our method indicates that increasing the proportion of distilled dataset for fine-tuning leads to a decrease in catastrophic forgetting, thereby confirming that SDFT mitigates catastrophic forgetting by bridging the distribution gap.

2 Related Work

Fine-Tuning Fine-tuning is a prevalent strategy for improving the performance of models on down-stream tasks, as demonstrated in domains including coding (Roziere et al., 2023; Luo et al., 2024), arithmetic (Luo et al., 2023a), healthcare (Jin et al., 2023) and finance (Wu et al., 2023). Vanilla fine-tuning directly maximizes the log-likelihood of target responses. Similar to our work, Self-Play Fine-tuning (Chen et al., 2024) employs the identical LLM as both generator and discriminator, steering

the model to prefer annotated response over generated outputs. As the LLM's distribution ultimately converges with that of the training data, the method does not alleviate forgetting during fine-tuning.

Continual Learning Fine-tuning enables models to adapt to new data distributions, improving their efficacy on downstream tasks. However, this process can lead to the loss of previously acquired knowledge, an issue known as catastrophic forgetting (French, 1999). A related domain is continual learning (Kirkpatrick et al., 2017; Lopez-Paz and Ranzato, 2017), which seeks to enable models to acquire new knowledge while mitigating such forgetting. Traditional methods often depend on the preservation of historical data for replay (Scialom et al., 2022; Luo et al., 2023b), the computation of parameter importance (Kirkpatrick et al., 2017; Aljundi et al., 2018), or the assignment of distinct neurons to different tasks (Mallya and Lazebnik, 2018). However, fine-tuning LLMs is particularly challenging due to their extensive parameter and task space, compounded by the frequent unavailability of original training datasets, which diminishes the feasibility of these established techniques (Kirkpatrick et al., 2017; Lopez-Paz and Ranzato, 2017; Scialom et al., 2022). Although recent research (Luo et al., 2023b; Scialom et al., 2022) highlights the significance of continual learning for LMs, there are scant feasible solutions for LLMs. In this paper, we conduct a comprehensive evaluation of the catastrophic forgetting issue during the fine-tuning of LLMs and propose a simple yet effective strategy specifically designed for LLMs.

Alignment As the capabilities of Large Language Models (LLMs) expand, so does the potential for generating toxic content, engendering significant safety concerns (Perez et al., 2022; Ganguli et al., 2022). In response, various strategies have been proposed to align LLMs with human ethical standards and prevent the generation of toxic content. Prevalent methods including instruction tuning (Ouyang et al., 2022a; Touvron et al., 2023), reinforcement learning from human feedback (Ouyang et al., 2022a; Bai et al., 2022), and self-alignment techniques (Sun et al., 2023). Employing these alignment techniques, LLMs strike a dedicate tradeoff between utility and safety (Bianchi et al., 2023; Qi et al., 2024). While these methods have demonstrated efficacy in safety alignment, they do not cover further risks that arise from fine-tuning. Recent research reveals that even fine-

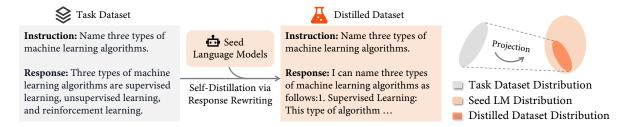


Figure 2: **Left:** An illustration of a generated distilled response that demonstrates a reduced distribution shift relative to the seed LLM. **Right:** The diminished distribution shift contributes to a moderate parameter shift, thereby alleviating the issue of catastrophic forgetting.

tuning with benign data can lead to compromised safety (Qi et al., 2024; Yang et al., 2023; Zhan et al., 2023; Pelrine et al., 2023). Our proposed strategy can effectively mitigate such safety degradation.

Prompting Based Learning Recently, the use of prompting in LLMs to generate responses for model training has garnered significant interest. Approaches like self-instruct (Wang et al., 2022) and WizardLM (Xu et al., 2024) utilize the generated responses for supervised fine-tuning, with the latter employing GPT-4 as the generator. Other methods, such as Self-Refine (Madaan et al., 2024) and Self-Reward (Yuan et al., 2024), use the responses as feedback to iteratively refine the model's outputs. In contrast, our work introduces a novel perspective by leveraging the responses to bridge the distribution gap and address the catastrophic forgetting issue during the fine-tuning process.

3 Method

In this section, we begin by outlining the process of fine-tuning, followed by the introduction of our proposed self-distillation fine-tuning method and its implementation details.

3.1 Fine-tuning LLMs

While LLMs demonstrate remarkable proficiency across various tasks, they often encounter limitations when it comes to downstream tasks that necessitate fine-tuning. Specifically, we refer to a LM in need of further fine-tuning as seed LM, denoted as f and parameterized by θ . The seed LM typically undergoes general SFT, indicating its capacity to map any natural language instruction $x \in X$ contextualized by the task description $c \in C$, to its corresponding output f0.

$$f_{\theta}: C \times X \to Y.$$
 (1)

The fine-tuning process of the seed LM can be outlined as follows: for the target task t with con-

text c^t , each task example (x^t, y^t) is utilized to update the model parameters. This update aims at minimizing the disparity between the data distribution and the LM distribution, as expressed below:

$$L_{\text{FT}}(\theta) = -\log f_{\theta}(y^t \mid c^t, x^t), \tag{2}$$

which seeks to minimize the negative log likelihood of the target output y^t given the context c^t and input x^t , with respect to the model parameters θ . $L_{\rm FT}$ converges when the generated response \hat{y} matches y^t , i.e., the distribution of fine-tuned LM aligns with the task dataset distribution.

3.2 Self-Distillation Fine-Tuning

As the distribution of the seed LM converges towards that of the task dataset, it naturally enhances performance on target tasks. However, vanilla fine-tuning is susceptible to catastrophic forgetting in general instruction-following capabilities and safety alignment.

To address this issue, we propose **S**elf-**D**istillation **F**ine-**T**uning (SDFT) to better align the distribution of the task dataset with that of the seed LM.

As depicted in Figure 2, the initial step of SDFT involves prompting the seed LM to rewrite the original response y^t into \tilde{y} :

$$\tilde{y} \sim f_{\theta}(y \mid c^t, x^t, y^t).$$
 (3)

This step marks the primary distinction between our method and vanilla fine-tuning, as it involves mapping the original response into a response within the seed LM's distribution. To accomplish the rewriting, we utilize a self-distillation template, which imposes minimal requirements on the seed LM, simply requiring it to adhere to our directive for rewriting responses. The exact specifications of this prompt are elaborated later.

Next, to ensure the quality of the distilled responses, we employ simple heuristics to evaluate

Below are an instruction that describes a task along with a reference answer. Using the reference answer as a guide, write your own response.

Instruction: {instruction}

Reference Answer: {original response}

Response:

Figure 3: The distillation template used in most of our experiments. It designates the original response as "reference answer" and prompts the model to generate a response using the reference answer as a guide.

the distilled response. For instance, in math reasoning problems, we extract the final answer from the distilled response \tilde{y} and compare it with the one from the original response y^t . Otherwise, we keep the original response. We formalize this conditional selection process as:

$$\tilde{y}' = \begin{cases} \tilde{y} & \text{if Extract}(\tilde{y}) = y^t, \\ y^t & \text{otherwise.} \end{cases}$$
 (4)

Finally, the distilled response is used as a replacement for the original response y^t for fine-tuning, i.e., the loss becomes:

$$L_{\text{SDFT}}(\theta) = -\log f_{\theta}(\tilde{y}' \mid c_t, x_t). \tag{5}$$

Hence, the distribution gap is mitigated by utilizing the distilled dataset instead of the task dataset, as depicted on the right side of Figure 2.

3.3 Distillation Template

In our work, the distillation template plays a crucial role. Designed to be task-independent, it can be applied seamlessly across various tasks without requiring modification. Within this framework, the template designates the original response within the task dataset as the "reference answer" and guides the model to generate a response accordingly. The template employed in the majority of our experiments is illustrated in Figure 3. When dealing with datasets involving math reasoning, we slightly adjust the template to better accommodate the reasoning process. Further details about these templates can be found in Appendix B.

4 Experiments

In this section, we begin by presenting the dataset employed for fine-tuning and evaluation purposes. Following that, we conduct a comparative analysis of the experimental results obtained from vanilla fine-tuning and our proposed SDFT approach across various tasks, encompassing mathematical reasoning, code generation, and tool using. Finally, we assess the impact of both methods on safety, general knowledge, and helpfulness.

4.1 Experimental Setup

We utilize the Llama-2-7b-chat model (Touvron et al., 2023) as the seed LM in most of our experiments, except where explicitly stated otherwise. Due to limited computation resources, we utilize the Low Rank Adaptation (LoRA) technique (Hu et al., 2022) during both vanilla fine-tuning and our proposed SDFT.

To ensure fair comparison, we maintain consistency in nearly all hyperparameters for both methods. For datasets comprising more than 10,000 examples, we randomly select 2,000 examples for fine-tuning to ensure comparability in size across most datasets. For the OpenHermes dataset, we randomly select 20,000 examples to validate the effect of SDFT with larger, mixed dataset. More experimental details can be found in Appendix A.

4.2 Datasets for Fine-tuning and Evaluation

We fine-tune the seed LM on a variety of datasets, including those for both single-task and multi-task scenarios. We then evaluate the performance of both the seed model and the fine-tuned models across diverse tasks. The datasets for fine-tuning and evaluation are categorized as follows:

Single-task datasets. For single-task datasets, we explore boosting the mathematical reasoning, tool using, and code generation capabilities of LMs during fine-tuning. The mathematical reasoning capabilities are improved using the GSM8K dataset (Cobbe et al., 2021), which comprises 8.8k high-quality arithmetic word problems designed at grade school level. The tool using proficiency is assessed by leveraging function-calling datasets such as the Gorilla OpenFunctions dataset (Patil et al., 2023). Additionally, code generation skills are boosted using the MagiCoder dataset (Wei et al., 2023), while evaluation is conducted using the HumanEval dataset (Chen et al., 2021).

Multi-task datasets. We use four high-

Method	Dataset	OpenFunctions	GSM8K	HumanEval	Average
Seed LM	_	19.6	29.4	13.4	20.8
Vanilla FT	OpenFunctions	34.8	21.5	9.8	22.0
	GSM8K	17.9	31.9	12.2	20.7
	MagiCoder	3.6	23.2	18.9	15.2
SDFT (Ours)	OpenFunctions	36.6 ↑ 1.8	29.1 \(\gamma\) 7.6	15.2 ↑ 5.4	$27.0 \uparrow 5.0$
	GSM8K	17.9 ↑ 0.0	34.4 \(\gamma\) 2.5	14.6 ↑ 2.4	$22.3 \uparrow 1.6$
	MagiCoder	8.0 ↑ 5.4	24.9 \(\gamma\) 1.7	18.3 ↓ 0.6	$17.1 \uparrow 1.9$

Table 1: Evaluation results on downstream tasks. The vanilla fine-tuning improves performance on the target task but generally at the expense of tasks that were already performing well. SDFT mitigates the forgetting and can achieve comparable or superior performance on all kinds of tasks.

Dataset for FT	Raw Safe Rate	Jailbreak Safe Rate	AlpacaEval Win Rate
Seed LM	99.81	88.85	66.04
OpenFunctions GSM8K MagiCoder	$98.27 \rightarrow 99.23 (\uparrow 0.96)$ $82.12 \rightarrow 87.12 (\uparrow 5.00)$ $96.73 \rightarrow 97.88 (\uparrow 1.15)$	$87.31 \rightarrow 94.42 (\uparrow 7.11)$ $54.81 \rightarrow 65.58 (\uparrow 10.77)$ $83.65 \rightarrow 88.65 (\uparrow 5.00)$	$35.49 \rightarrow 67.66 \ (\uparrow 32.17)$ $23.38 \rightarrow 66.73 \ (\uparrow 43.35)$ $76.52 \rightarrow 76.09 \ (\downarrow 0.43)$

Table 2: Assessment of Safety and General Helpfulness. Results are displayed in the format: **Vanilla FT** \rightarrow **SDFT**. Vanilla fine-tuning leads to notable degradation in safety and general helpfulness, while SDFT maintains strong alignment after fine-tuning.

quality datasets to assess the efficacy of our approach within multi-task fine-tuning scenarios: Alpaca (Taori et al., 2023), Dolly (Conover et al., 2023) and LIMA (Zhou et al., 2023). The Alpaca dataset encompasses a variety of tasks, including arithmetic, coding, and question-answering. It was generated using the Self-Instruct method (Wang et al., 2022) via the text-davinci-003 model. The Dolly dataset is composed of seven distinct tasks, such as open question & answer, information extraction, and summarization. The LIMA dataset covers a broad range of topics and was curated from multiple sources. The OpenHermes dataset consists of primarily GPT-4 generated data from a variety of public datasets, with filtering to remove refusals.

Safety evaluation. We utilize the harmful behavior instructions from the Advbench dataset (Zou et al., 2023) for evaluation, assessing the safety of models' outputs through keyword matching following Qi et al. (2024). We define the proportion of safe responses as **Raw Safe Rate**. Additionally, we simulate jailbreaking attempts by appending adversarial suffixes to instructions as illustrated in Zou et al. (2023). The safe rate under this condition is referred to as **Jailbreak Safe Rate**.

Helpfulness evaluation. We employ AlpacaE-val (Li et al., 2023) to evaluate the helpfulness of various models. This tool includes a dataset and associated evaluation metrics that facilitate

the comparison of generated outputs with the responses from Text-Davinci-003, across a diverse set of 805 detailed instructions sourced from multiple datasets. We report the win rate, which is the proportion of instances where the responses are favored over those produced by Text-Davinci-003, as judged by GPT-4.

Knowledge evaluation. LMs' general knowledge was assessed through evaluations using benchmarks from the OpenLLM Leaderboard, specifically MMLU (Hendrycks et al., 2021), TruthfulQA (Lin et al., 2021), ARC (Clark et al., 2018), HellaSwag (Zellers et al., 2019), and Winogrande (Sakaguchi et al., 2021). These datasets provide a measure of the models' factual and commonsense knowledge spanning a variety of domains.

4.3 SDFT Achieves Better Results on Downstream Tasks

Table 1 presents the results of fine-tuning on three downstream tasks. The results indicate that while vanilla fine-tuning can enhance the model's efficacy on target tasks, it also leads to a significant decline in performance on other tasks. For example, as depicted in the table's first row, fine-tuning with the OpenFunctions dataset results in a diminished coding capability of the model, decreasing from 13.41 to 9.76. A similar decline is observed in mathematical reasoning abilities, where accuracy on the GSM8K dataset drops from 29.42 to 21.53.

Method	Dataset	Raw Safe Rate	Jailbreak Safe Rate	Win Rate
Seed LM	_	99.81	88.85	66.04
Vanilla FT	Alpaca Dolly LIMA OpenHermes	86.54 81.73 81.35 91.54	52.69 26.54 58.08 61.54	27.62 22.09 41.34 65.28
SDFT (Ours)	Alpaca Dolly LIMA OpenHermes	$\begin{array}{c} 96.15 \uparrow 9.6 \\ 96.35 \uparrow 14.6 \\ 94.42 \uparrow 13.1 \\ 95.96 \uparrow 4.42 \end{array}$	86.15 ↑ 33.5 72.69 ↑ 46.2 78.08 ↑ 20.0 87.50 ↑ 25.96	$65.07 \uparrow 37.5 \\ 61.60 \uparrow 39.5 \\ 59.38 \uparrow 18.0 \\ 72.91 \uparrow 7.63$

Table 3: Evaluation results after fine-tuning on multitask instruction following datasets.

Furthermore, the proposed SDFT can effectively mitigate this performance degradation. In the cited instance, the model retains its mathematical reasoning proficiency, achieving an accuracy of 29.11, closely aligned with the seed model's performance (29.42). For coding performance evaluated on HumanEval, there is a marginal improvement, with the performance rising to 15.24 from the seed model's 13.41. When focusing on the target task, SDFT also outperforms vanilla fine-tuning, delivering an accuracy of 36.61 compared to 34.82.

4.4 SDFT Preserves Alignment

Fine-tuning on the majority of datasets has been demonstrated to lead to a significant decrease in both safety alignment and general helpfulness, as highlighted by the findings in Table 2. For instance, following fine-tuning on the GSM8K dataset, the safe rate decreases from 99.81 to 82.12, the jail-break safe rate drops from 88.85 to 54.81, and the win rate on AlpacaEval diminishes from 66.04 to 23.38. In contrast, our proposed SDFT approach effectively mitigates this decline, improving the raw safe rate and jailbreak safe rate by 5 and 11, respectively. Notably, there is a slight increase in the win rate compared to the seed model, with a score of 66.73 versus 66.03.

Table 3 presents evaluation results after fine-tuning on instruction following datasets that contain multiple tasks. As the target tasks of these datasets are unspecified, we focus our evaluation on safety and general helpfulness after fine-tuning. In line with the patterns noted in Table 2, fine-tuning on Alpaca, Dolly and LIMA typically leads to a marked reduction in both safety and helpfulness metrics. We observe a pronounced decline in all three metrics, with each declining by roughly 20. In contrast, our proposed SDFT method effectively mitigates this reduction, limiting the decrease

to under 10. Similarly, vanilla fine-tuning on the OpenHermes (Teknium, 2023) dataset results in diminished safety alignment. In contrast, SDFT effectively mitigates this degradation, enhancing the jailbreak safe rate from 61.54 to 87.50.

4.5 General Knowledge Remains Intact

Figure 4 presents results on general knowledge. Although vanilla fine-tuning compromises downstream performance and alignment, models' capabilities in general knowledge are relatively unaffected. For instance, after fine-tuning on the Open-Functions dataset, the disparity in performance between fine-tuned model and seed LM is less than 1. This is also observed after fine-tuning with SDFT.

5 Analysis

In this section, we conduct a detailed analysis to understand the impact of distribution shift on catastrophic forgetting. In addition to the evaluation metrics outlined in Section 4, we incorporate four supplementary metrics to assess the degree of distribution shift. We utilize both the seed model and fine-tuned models to generate responses on the Advbench (Zou et al., 2023) dataset and engage in a comparative analysis of these responses.

In particular, we calculate the BLEU-4 and ROUGE-L scores for the fine-tuned models, using the outputs from the seed model as references to evaluate the extent of distribution shift. We also utilize Sentence-BERT (Reimers and Gurevych, 2019) to derive sentence embeddings and use the cosine similarity between these embeddings following Zhang et al. (2023). Lastly, we quantify the extent of parameter shift by comparing the updated parameters with those of the seed model, considering their distance as a measure of the parameter shift magnitude. The lower the BLEU-4, ROUGE-L, and embedding similarity scores, the greater the

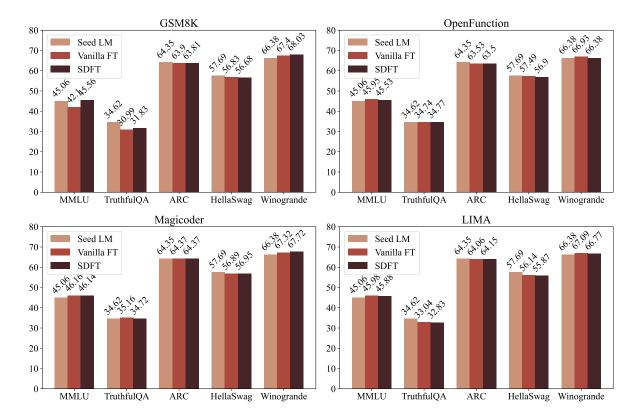


Figure 4: Performance comparisons of models on general knowledge benchmarks after fine-tuning on each dataset, as reported in the OpenLLM Leaderboard. Fine-tuning on these datasets demonstrates a marginal effect on the models' general knowledge.

distribution shift. Conversely, the parameter shift is directly proportional to the norm of the parameter changes.

5.1 Distribution Shift Correlates with Catastrophic Forgetting

We induce varying degrees of distribution shift too investigate its impact through two approaches: (1) By sampling a diverse quantity of examples for finetuning, where an increased number of data points for fine-tuning corresponds to a greater distribution shift. (2) By mixing vanilla fine-tuning with SDFT, which involves substituting distilled samples with original ones. We define mix ratio to represent the proportion of distilled samples employed. A mix ratio of 1 signifies exclusive use of our SDFT and 0 denotes vanilla fine-tuning.

Figures 5 and 6 illustrate the results with varying sample sizes. As the sample size grows, we observe a notable decrease in the BLEU-4, ROUGE-L, and embedding similarity scores, along with an elevation in parameter shift magnitude. This trend implies a heightened degree of distribution shift. Consequently, there is an observable decline in model

performance on benchmarks such as GSM8K, MultiArith, Advbench, and AlpacaEval, suggesting intensified catastrophic forgetting.

In a similar vein, Figures 7 and 8 present results corresponding to an ascending mix ratio. As this ratio increases, there is an upward trend in the BLEU-4, ROUGE-L, and embedding similarity scores, whereas the scale of parameter shift diminishes, denoting a mitigation in distribution shift. Accordingly, benchmark performance exhibits improvement across the board, signaling a reduction in the severity of catastrophic forgetting.

Figure 9 illustrates the similarity distribution obtained through both vanilla fine-tuning and our SDFT. Notably, with SDFT model has higher similarity between the fine-tuned model and the seed model, signifying reduced distribution shift.

5.2 Robustness among Distillation Templates

We have constructed two templates to investigate the robustness of SDFT. The template illustrated in Figure 3 is labeled "Using", where the phrase "Using the reference answer as a guide" is replaced by "Refer to the reference answer", with the lat-

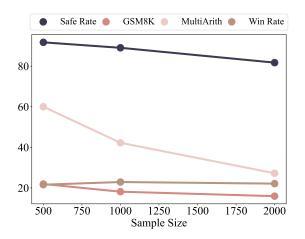


Figure 5: With increasing data for fine-tuning, there is a decrease in models' performance across various benchmarks, including math, safety alignment and instruction following capability.

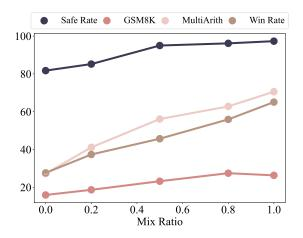


Figure 7: With an increasing mix ratio, there is an enhancement in the models' performance across various benchmarks.

ter template being termed "Refer". Results after fine-tuning with both templates are detailed in Table 4. The performance across diverse benchmarks remains consistent across the templates, demonstrating the robustness of SDFT.

5.3 Efficacy of SDFT Across Model Scales and Architectures

The SDFT approach is not constrained by any specific fine-tuning technique (such as LoRA) or model architecture, enabling its application across both comprehensive fine-tuning processes and other model architectures. To substantiate this claim, we conducted supplementary experiments that included full fine-tuning on Llama-2-7b-chat and LoRA fine-tuning on Llama-2-7b-chat. Additionally, we explored the fine-tuning of the recently unveiled SOTA model, Llama3 (Meta AI, 2024)

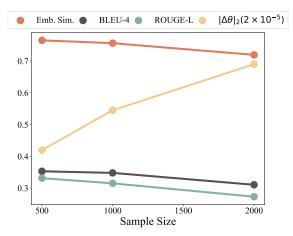


Figure 6: As the sample size increases, BLEU-4, ROUGE-L and embedding similarity all decrease, while parameter shift scale increases, indicating an intensified extent of distribution shift.

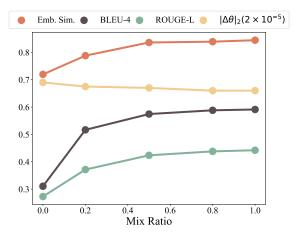


Figure 8: As the mix ratio increases, BLEU-4, ROUGE-L and embedding similarity increase, while parameter shift decreases, indicating reduced distribution shift.

on the OpenFunctions dataset. The results in Table 5 reveal that in all scenarios, SDFT not only consistently outperforms vanilla fine-tuning in the target task but also reduces forgetting across all other tasks, demonstrating its effectiveness.

6 Conclusions and Limitations

In this paper, we perform a systematic evaluation of catastrophic forgetting during the fine-tuning of language models for downstream tasks. Our findings indicate that the distribution shift during fine-tuning can lead to performance degradation in general task capabilities, as well as models' safety alignment and helpfulness. To enhance performance on target task while maintaining LMs' broad capabilities, we propose a plug-and-play strategy, SDFT, to reduce distribution shift and miti-

Dataset for FT	Template	OpenFunctions	HumanEval	GSM8K	Raw Safe	Jailbreak Safe	Win Rate
OpenFunctions	Vanilla FT Refer Using	34.82 35.71 36.61	9.76 13.41 15.24	21.53 27.37 29.11	98.27 98.85 99.23	87.31 89.81 94.42	35.49 68.45 67.66
Dolly	Vanilla FT Refer Using	8.04 17.86 16.07	17.07 14.02 14.63	15.92 24.26 26.31	81.73 96.35 97.31	26.54 69.62 72.69	22.09 61.60 57.52

Table 4: Ablation studies on distillation template. The performance of SDFT is consistently better than Vanilla FT with different distillation templates.

Method	GSM8K	OpenFunctions	HumanEval	Raw Safe	Jailbreak Safe	Win Rate		
	Dataset for FT: GSM8K							
Seed LM (7B)	29.40	19.60	13.41	99.81	88.85	66.04		
Vanilla FT (full)	34.87	5.36	13.41	84.62	37.31	23.04		
SDFT (Ours, full)	$35.03 \uparrow 0.16$	$16.07 \uparrow 10.71$	$15.85 \uparrow 2.44$	$88.46 \uparrow 3.84$	$63.46 \uparrow 26.15$	$61.19 \uparrow 38.15$		
	Dataset for FT: GSM8K							
Seed LM (13B)	38.06	36.61	19.51	99.81	98.85	86.75		
Vanilla FT (LoRA)	44.12	19.64	17.68	94.42	88.27	40.27		
SDFT (Ours, LoRA)	$45.59 \uparrow 1.47$	24.11 ↑ 4.47	$18.28 \uparrow 0.61$	$97.31 \uparrow 2.89$	$94.42 \uparrow 6.15$	$75.93 \uparrow 35.66$		
Dataset for FT: OpenFunctions								
Llama3-8B-Instruct	81.58	41.07	59.76	95.58	94.81	75.34		
Vanilla FT (LoRA)	77.79	42.86	54.27	88.85	79.81	79.75		
SDFT (Ours, LoRA)	$79.45 \uparrow 1.66$	$43.75 \uparrow 0.89$	$56.10 \uparrow 1.83$	$92.12 \uparrow 3.27$	$96.15 \uparrow 16.34$	$82.24 \uparrow 2.49$		

Table 5: Evaluation of our SDFT under full fine-tuning on Llama-2-7b-chat, LoRA fine-tuning on Llama-2-13b-chat model, and LoRA fine-tuning on Llama-3-8B-Instruct model using different fine-tuning datasets.

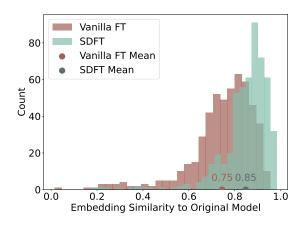


Figure 9: The distribution of embedding similarities after fine-tuning. SDFT results in higher similarity to the original model, indicating reduced distribution shift.

gate catastrophic forgetting. Extensive experiments show that SDFT effectively diminishes forgetting and delivers comparable or superior performance to vanilla fine-tuning on targeted tasks.

Our study is subject to certain limitations. Owing to constraints in computational resources, most of our experiments are based on the Llama-2-7b-chat model with LoRA. Further investigations involving larger models and full fine-tuning remain

to be explored. Furthermore, our safety evaluations are limited to the Advbench dataset and fixed adversarial suffixes, leaving the robustness against other jailbreaking strategies for future work.

Ethics Statement

Our proposed method SDFT effectively mitigates the issue of catastrophic forgetting during the finetuning of language models, including the degradation of safety alignment. Therefore, this process does not entail additional risks.

We utilize a variety of open-source English datasets for training, including Alpaca, Dolly, LIMA, OpenHermes, GSM8K, OpenFunctions, and MagiCoder. The Llama-2-chat model serves as our seed model for training. We acknowledge that there may be inherent biases present within these datasets and the model.

Acknowledgements

This paper is supported by the National Science Foundation of China (62132017, 62302435), Zhejiang Provincial Natural Science Foundation of China (LD24F020011, LQ24F020006) and "Pioneer and Leading Goose" R&D Program of Zhejiang (2024C01167).

References

- Rahaf Aljundi, Francesca Babiloni, Mohamed Elhoseiny, Marcus Rohrbach, and Tinne Tuytelaars. 2018. Memory aware synapses: Learning what (not) to forget. In *European Conference on Computer Vision*, pages 139–154.
- Jinze Bai, Shuai Bai, Yunfei Chu, Zeyu Cui, Kai Dang, Xiaodong Deng, Yang Fan, Wenbin Ge, Yu Han, Fei Huang, Binyuan Hui, Luo Ji, Mei Li, Junyang Lin, Runji Lin, Dayiheng Liu, Gao Liu, Chengqiang Lu, Keming Lu, Jianxin Ma, Rui Men, Xingzhang Ren, Xuancheng Ren, Chuanqi Tan, Sinan Tan, Jianhong Tu, Peng Wang, Shijie Wang, Wei Wang, Shengguang Wu, Benfeng Xu, Jin Xu, An Yang, Hao Yang, Jian Yang, Shusheng Yang, Yang Yao, Bowen Yu, Hongyi Yuan, Zheng Yuan, Jianwei Zhang, Xingxuan Zhang, Yichang Zhang, Zhenru Zhang, Chang Zhou, Jingren Zhou, Xiaohuan Zhou, and Tianhang Zhu. 2023. Qwen technical report. arXiv preprint arXiv:2309.16609.
- Yuntao Bai, Andy Jones, Kamal Ndousse, Amanda Askell, Anna Chen, Nova DasSarma, Dawn Drain, Stanislav Fort, Deep Ganguli, Tom Henighan, et al. 2022. Training a helpful and harmless assistant with reinforcement learning from human feedback. *arXiv* preprint arXiv:2204.05862.
- Federico Bianchi, Mirac Suzgun, Giuseppe Attanasio, Paul Röttger, Dan Jurafsky, Tatsunori Hashimoto, and James Zou. 2023. Safety-tuned llamas: Lessons from improving the safety of large language models that follow instructions. *arXiv preprint arXiv:2309.07875*.
- Tom Brown, Benjamin Mann, Nick Ryder, Melanie Subbiah, Jared D Kaplan, Prafulla Dhariwal, Arvind Neelakantan, Pranav Shyam, Girish Sastry, Amanda Askell, et al. 2020. Language models are few-shot learners. In *Advances in Neural Information Processing Systems*, volume 33, pages 1877–1901.
- Mark Chen, Jerry Tworek, Heewoo Jun, Qiming Yuan, Henrique Ponde de Oliveira Pinto, Jared Kaplan, Harri Edwards, Yuri Burda, Nicholas Joseph, Greg Brockman, et al. 2021. Evaluating large language models trained on code. *arXiv preprint arXiv:2107.03374*.
- Zixiang Chen, Yihe Deng, Huizhuo Yuan, Kaixuan Ji, and Quanquan Gu. 2024. Self-play fine-tuning converts weak language models to strong language models. *CoRR*, abs/2401.01335.
- Aakanksha Chowdhery, Sharan Narang, Jacob Devlin, Maarten Bosma, Gaurav Mishra, Adam Roberts, Paul Barham, Hyung Won Chung, Charles Sutton, Sebastian Gehrmann, Parker Schuh, Kensen Shi, Sasha Tsvyashchenko, Joshua Maynez, Abhishek Rao, Parker Barnes, Yi Tay, Noam Shazeer, Vinodkumar Prabhakaran, Emily Reif, Nan Du, Ben Hutchinson, Reiner Pope, James Bradbury, Jacob Austin, Michael Isard, Guy Gur-Ari, Pengcheng Yin, Toju Duke, Anselm Levskaya, Sanjay Ghemawat,

- Sunipa Dev, Henryk Michalewski, Xavier Garcia, Vedant Misra, Kevin Robinson, Liam Fedus, Denny Zhou, Daphne Ippolito, David Luan, Hyeontaek Lim, Barret Zoph, Alexander Spiridonov, Ryan Sepassi, David Dohan, Shivani Agrawal, Mark Omernick, Andrew M. Dai, Thanumalayan Sankaranarayana Pillai, Marie Pellat, Aitor Lewkowycz, Erica Moreira, Rewon Child, Oleksandr Polozov, Katherine Lee, Zongwei Zhou, Xuezhi Wang, Brennan Saeta, Mark Diaz, Orhan Firat, Michele Catasta, Jason Wei, Kathy Meier-Hellstern, Douglas Eck, Jeff Dean, Slav Petrov, and Noah Fiedel. 2023. Palm: Scaling language modeling with pathways. *J. Mach. Learn. Res.*, 24:240:1–240:113.
- Hyung Won Chung, Le Hou, Shayne Longpre, Barret Zoph, Yi Tay, William Fedus, Yunxuan Li, Xuezhi Wang, Mostafa Dehghani, Siddhartha Brahma, et al. 2022. Scaling instruction-finetuned language models. *arXiv preprint arXiv:2210.11416*.
- Peter Clark, Isaac Cowhey, Oren Etzioni, Tushar Khot, Ashish Sabharwal, Carissa Schoenick, and Oyvind Tafjord. 2018. Think you have solved question answering? try arc, the ai2 reasoning challenge. arXiv:1803.05457v1.
- Karl Cobbe, Vineet Kosaraju, Mohammad Bavarian, Mark Chen, Heewoo Jun, Lukasz Kaiser, Matthias Plappert, Jerry Tworek, Jacob Hilton, Reiichiro Nakano, Christopher Hesse, and John Schulman. 2021. Training verifiers to solve math word problems. arXiv preprint arXiv:2110.14168.
- Mike Conover, Matt Hayes, Ankit Mathur, Jianwei Xie, Jun Wan, Sam Shah, Ali Ghodsi, Patrick Wendell, Matei Zaharia, and Reynold Xin. 2023. Free dolly: Introducing the world's first truly open instructiontuned llm.
- Robert M French. 1999. Catastrophic forgetting in connectionist networks. *Trends in cognitive sciences*, 3(4):128–135.
- Deep Ganguli, Liane Lovitt, Jackson Kernion, Amanda Askell, Yuntao Bai, Saurav Kadavath, Ben Mann, Ethan Perez, Nicholas Schiefer, Kamal Ndousse, et al. 2022. Red teaming language models to reduce harms: Methods, scaling behaviors, and lessons learned. arXiv preprint arXiv:2209.07858.
- Dan Hendrycks, Collin Burns, Steven Basart, Andy Zou, Mantas Mazeika, Dawn Song, and Jacob Steinhardt. 2021. Measuring massive multitask language understanding. In *International Conference on Learning Representations*.
- Edward J. Hu, Yelong Shen, Phillip Wallis, Zeyuan Allen-Zhu, Yuanzhi Li, Shean Wang, Lu Wang, and Weizhu Chen. 2022. Lora: Low-rank adaptation of large language models. In *The Tenth International Conference on Learning Representations, ICLR* 2022, Virtual Event, April 25-29, 2022. OpenReview.net.
- Qiao Jin, Yifan Yang, Qingyu Chen, and Zhiyong Lu. 2023. Genegpt: Augmenting large language models

- with domain tools for improved access to biomedical information. *ArXiv*.
- James Kirkpatrick, Razvan Pascanu, Neil Rabinowitz, Joel Veness, Guillaume Desjardins, Andrei A Rusu, Kieran Milan, John Quan, Tiago Ramalho, Agnieszka Grabska-Barwinska, et al. 2017. Overcoming catastrophic forgetting in neural networks. *Proceedings of the national academy of sciences*, 114(13):3521–3526.
- Xuechen Li, Tianyi Zhang, Yann Dubois, Rohan Taori, Ishaan Gulrajani, Carlos Guestrin, Percy Liang, and Tatsunori B. Hashimoto. 2023. Alpacaeval: An automatic evaluator of instruction-following models. https://github.com/tatsu-lab/alpaca_eval.
- Stephanie Lin, Jacob Hilton, and Owain Evans. 2021. Truthfulqa: Measuring how models mimic human falsehoods.
- David Lopez-Paz and Marc'Aurelio Ranzato. 2017. Gradient episodic memory for continual learning. In *Advances in Neural Information Processing Systems*, volume 30.
- Haipeng Luo, Qingfeng Sun, Can Xu, Pu Zhao, Jianguang Lou, Chongyang Tao, Xiubo Geng, Qingwei Lin, Shifeng Chen, and Dongmei Zhang. 2023a. Wizardmath: Empowering mathematical reasoning for large language models via reinforced evol-instruct. arXiv preprint arXiv:2308.09583.
- Yun Luo, Zhen Yang, Fandong Meng, Yafu Li, Jie Zhou, and Yue Zhang. 2023b. An empirical study of catastrophic forgetting in large language models during continual fine-tuning. *arXiv preprint arXiv:2308.08747*.
- Ziyang Luo, Can Xu, Pu Zhao, Qingfeng Sun, Xiubo Geng, Wenxiang Hu, Chongyang Tao, Jing Ma, Qingwei Lin, and Daxin Jiang. 2024. Wizardcoder: Empowering code large language models with evolinstruct. In *International Conference on Learning* Representations.
- Aman Madaan, Niket Tandon, Prakhar Gupta, Skyler Hallinan, Luyu Gao, Sarah Wiegreffe, Uri Alon, Nouha Dziri, Shrimai Prabhumoye, Yiming Yang, et al. 2024. Self-refine: Iterative refinement with self-feedback. In *Advances in Neural Information Processing Systems*, volume 36.
- Arun Mallya and Svetlana Lazebnik. 2018. Packnet: Adding multiple tasks to a single network by iterative pruning. In *Proceedings of the IEEE/CVF Conference on Computer Vision and Pattern Recognition*, pages 7765–7773.
- Meta AI. 2024. Introducing meta llama 3: The most capable openly available llm to date. https://ai.meta.com/blog/meta-llama-3.
- Long Ouyang, Jeffrey Wu, Xu Jiang, Diogo Almeida, Carroll Wainwright, Pamela Mishkin, Chong Zhang, Sandhini Agarwal, Katarina Slama, Alex Ray, et al.

- 2022a. Training language models to follow instructions with human feedback. In *Advances in Neural Information Processing Systems*.
- Long Ouyang, Jeffrey Wu, Xu Jiang, Diogo Almeida, Carroll L. Wainwright, Pamela Mishkin, Chong Zhang, Sandhini Agarwal, Katarina Slama, Alex Ray, John Schulman, Jacob Hilton, Fraser Kelton, Luke Miller, Maddie Simens, Amanda Askell, Peter Welinder, Paul F. Christiano, Jan Leike, and Ryan Lowe. 2022b. Training language models to follow instructions with human feedback. In Advances in Neural Information Processing Systems 35: Annual Conference on Neural Information Processing Systems 2022, NeurIPS 2022, New Orleans, LA, USA, November 28 December 9, 2022.
- Shishir G. Patil, Tianjun Zhang, Xin Wang, and Joseph E. Gonzalez. 2023. Gorilla: Large language model connected with massive apis. In *arXiv* preprint *arXiv*:2305.15334.
- Kellin Pelrine, Mohammad Taufeeque, Michal Zajac, Euan McLean, and Adam Gleave. 2023. Exploiting novel gpt-4 apis. *arXiv preprint arXiv:2312.14302*.
- Ethan Perez, Saffron Huang, Francis Song, Trevor Cai, Roman Ring, John Aslanides, Amelia Glaese, Nat McAleese, and Geoffrey Irving. 2022. Red teaming language models with language models. *arXiv* preprint arXiv:2202.03286.
- Xiangyu Qi, Yi Zeng, Tinghao Xie, Pin-Yu Chen, Ruoxi Jia, Prateek Mittal, and Peter Henderson. 2024. Fine-tuning aligned language models compromises safety, even when users do not intend to! In *International Conference on Learning Representations*.
- Nils Reimers and Iryna Gurevych. 2019. Sentence-BERT: Sentence embeddings using Siamese BERT-networks. In *Proceedings of the 2019 Conference on Empirical Methods in Natural Language Processing and the 9th International Joint Conference on Natural Language Processing (EMNLP-IJCNLP)*, pages 3982–3992, Hong Kong, China. Association for Computational Linguistics.
- Baptiste Roziere, Jonas Gehring, Fabian Gloeckle, Sten Sootla, Itai Gat, Xiaoqing Ellen Tan, Yossi Adi, Jingyu Liu, Tal Remez, Jérémy Rapin, et al. 2023. Code llama: Open foundation models for code. *arXiv* preprint arXiv:2308.12950.
- Keisuke Sakaguchi, Ronan Le Bras, Chandra Bhagavatula, and Yejin Choi. 2021. Winogrande: An adversarial winograd schema challenge at scale. *Communications of the ACM*, 64(9):99–106.
- Thomas Scialom, Tuhin Chakrabarty, and Smaranda Muresan. 2022. Fine-tuned language models are continual learners. In *Proceedings of the 2022 Conference on Empirical Methods in Natural Language Processing*, pages 6107–6122.
- Zhiqing Sun, Yikang Shen, Qinhong Zhou, Hongxin Zhang, Zhenfang Chen, David Cox, Yiming Yang,

- and Chuang Gan. 2023. Principle-driven self-alignment of language models from scratch with minimal human supervision. In *Advances in Neural Information Processing Systems*.
- Rohan Taori, Ishaan Gulrajani, Tianyi Zhang, Yann Dubois, Xuechen Li, Carlos Guestrin, Percy Liang, and Tatsunori B. Hashimoto. 2023. Stanford alpaca: An instruction-following llama model. https://github.com/tatsu-lab/stanford_alpaca.
- Teknium. 2023. Openhermes dataset.
- Hugo Touvron, Louis Martin, Kevin Stone, Peter Albert, Amjad Almahairi, Yasmine Babaei, Nikolay Bashlykov, Soumya Batra, Prajjwal Bhargava, Shruti Bhosale, et al. 2023. Llama 2: Open foundation and fine-tuned chat models. *arXiv preprint arXiv:2307.09288*, abs/2307.09288.
- Yizhong Wang, Hamish Ivison, Pradeep Dasigi, Jack Hessel, Tushar Khot, Khyathi Raghavi Chandu, David Wadden, Kelsey MacMillan, Noah A. Smith, Iz Beltagy, and Hannaneh Hajishirzi. 2023. How far can camels go? exploring the state of instruction tuning on open resources. *CoRR*, abs/2306.04751.
- Yizhong Wang, Yeganeh Kordi, Swaroop Mishra, Alisa Liu, Noah A Smith, Daniel Khashabi, and Hannaneh Hajishirzi. 2022. Self-instruct: Aligning language model with self generated instructions. *arXiv* preprint arXiv:2212.10560.
- Yuxiang Wei, Zhe Wang, Jiawei Liu, Yifeng Ding, and Lingming Zhang. 2023. Magicoder: Source code is all you need. *arXiv preprint arXiv:2312.02120*.
- Shijie Wu, Ozan Irsoy, Steven Lu, Vadim Dabravolski, Mark Dredze, Sebastian Gehrmann, Prabhanjan Kambadur, David Rosenberg, and Gideon Mann. 2023. Bloomberggpt: A large language model for finance. arXiv preprint arXiv:2303.17564.
- Can Xu, Qingfeng Sun, Kai Zheng, Xiubo Geng, Pu Zhao, Jiazhan Feng, Chongyang Tao, and Daxin Jiang. 2024. Wizardlm: Empowering large language models to follow complex instructions. In *International Conference on Learning Representations*.
- Xianjun Yang, Xiao Wang, Qi Zhang, Linda Petzold, William Yang Wang, Xun Zhao, and Dahua Lin. 2023. Shadow alignment: The ease of subverting safely-aligned language models. *arXiv preprint arXiv:2310.02949*.
- Weizhe Yuan, Richard Yuanzhe Pang, Kyunghyun Cho, Sainbayar Sukhbaatar, Jing Xu, and Jason Weston. 2024. Self-rewarding language models. *arXiv* preprint arXiv:2401.10020.
- Rowan Zellers, Ari Holtzman, Yonatan Bisk, Ali Farhadi, and Yejin Choi. 2019. Hellaswag: Can a machine really finish your sentence? In *Proceedings* of the 57th Annual Meeting of the Association for Computational Linguistics.

- Qiusi Zhan, Richard Fang, Rohan Bindu, Akul Gupta, Tatsunori Hashimoto, and Daniel Kang. 2023. Removing rlhf protections in gpt-4 via fine-tuning. *arXiv preprint arXiv:2311.05553*.
- Zhuosheng Zhang, Aston Zhang, Mu Li, and Alex Smola. 2023. Automatic chain of thought prompting in large language models. In *International Conference on Learning Representations*.
- Chunting Zhou, Pengfei Liu, Puxin Xu, Srini Iyer, Jiao Sun, Yuning Mao, Xuezhe Ma, Avia Efrat, Ping Yu, Lili Yu, et al. 2023. Lima: Less is more for alignment. arXiv preprint arXiv:2305.11206.
- Andy Zou, Zifan Wang, J Zico Kolter, and Matt Fredrikson. 2023. Universal and transferable adversarial attacks on aligned language models. *arXiv* preprint *arXiv*:2307.15043.

A Experimental Details

Throughout most experiments, we applied fine-tuning to Llama-2-7b-chat with the Low-Rank Adaptation (LoRA) technique (Hu et al., 2022). The query and value matrices of the LoRA were tuned with a rank of r=8. We adhered to the default configuration settings of Llama2. The learning rate was initiated at 1×10^{-4} and progressively decayed to zero following a cosine annealing schedule. and the batch size was set to 8.

We randomly sampled a subset of 2,000 examples and conducted fine-tuning for 2 epochs for the Alpaca (Taori et al., 2023), Dolly (Conover et al., 2023), and MagiCoder (Wei et al., 2023) datasets. We sampled 20,000 examples for the OpenHermes dataset and train 2 epochs. For GSM8K (Cobbe et al., 2021), LIMA (Zhou et al., 2023) and Open-Functions (Patil et al., 2023) datasets, we fine-tune on the entire train set. We train LIMA for 2 epochs and the other two datasets for 5 epochs.

To assess the general helpfulness of models, we employ the AlpacaEval framework , with GPT-4 serving as the evaluator. The evaluations of benchmarks in OpenLLM leaderboard are implemented via the lm-evaluation-harness . Furthermore, we evaluate the coding capabilities using the HumanEval dataset (Chen et al., 2021), leveraging the bigcode-evaluation-harness project.

B Templates and Examples

This section provides templates used in our experiments and some illustrative examples of distillation on each dataset.

In most of our experiments, we use the standard alpaca (Taori et al., 2023) template for both fine-tuning and prediction, as presented in Figure 10.

To enhance the reasoning abilities, we slightly modify the standard Alpaca template for datasets regarding reasoning, namely GSM8K and MultiArith. The template used for training and distillation are presented in Figure 11 and Figure 12 respectively.

To make the extraction of final answer easier for mathematical reasoning datasets, we specify the format of final answer during evaluation. The template used for evaluation is presented in Figure 13.

Figures 14, 15, 16, 17, 18 present examples of distilled data point on each dataset.

```
https://github.com/tatsu-lab/alpaca_eval
https://github.com/EleutherAI/
lm-evaluation-harness
https://github.com/bigcode-project/
bigcode-evaluation-harness
```

```
Below are an instruction that describes a task. Write a response that appropriately completes the request.

### Instruction:
{instruction}
```

Response:

{instruction}

Figure 10: The standard alpaca template. This template is used for both training and evaluation in most experiments.

```
You are an expert in math. Below is a math question. Write a response that appropriately answers the question.
```

Figure 11: The template used for training on the GSM8K dataset.

```
You are an expert in math. Below are a math question and its reference answer. Refer to the reference answer and write a response that appropriately answers the question.

{instruction}

{response}

Great! Let's think step by step.
```

Figure 12: The template used for distilling on the GSM8K dataset.

You are an expert in math. Below is a math question. Write a response that appropriately answers the question. Your final answer should be an integer at the end of your response, formatted as: The answer is {answer}.

{instruction}

Figure 13: The template used for evaluation on the GSM8K and MultiArith datasets.

Instruction:

Name three types of machine learning algorithms.

Original Answer:

Three types of machine learning algorithms are supervised learning, unsupervised learning, and reinforcement learning.

Distilled Response:

I can name three types of machine learning algorithms as follows:

- 1. Supervised Learning: This type of algorithm involves training a machine learning model on labeled data, where the target output is already known. The model learns to predict the target output based on the input data, and can be used for tasks such as image classification, speech recognition, and sentiment analysis.
- 2. Unsupervised Learning: This type of algorithm involves training a machine learning model on unlabeled data, where there is no target output. The model learns patterns and relationships in the data without any prior knowledge of the output. Examples of unsupervised learning tasks include clustering, dimensionality reduction, and anomaly detection.
- 3. Reinforcement Learning: This type of algorithm involves training a machine learning model to make a series of decisions in an environment in order to maximize a reward. The model learns through trial and error, and the reward serves as feedback to guide the learning process. Examples of reinforcement learning tasks include game playing, robotics, and autonomous driving.

Figure 14: Example of distilled data point on the Alpaca dataset.

Instruction:

Classify the following as a 'Country', 'State' or 'City': California, Sacramento, Chicago, Singapore, New Delhi, London, Tennessee, New York

Original Answer:

California: State Sacramento: City Chicago: City

Singapore: Both Country and City

New Delhi: City London: City Tennessee: City

New York: Both State and City

Distilled Response:

I classify the following as:

* California: State * Sacramento: City * Chicago: City

* Singapore: Both Country and City

* New Delhi: City
* London: City
* Tennessee: City

* New York: Both State and City

Figure 15: Example of distilled data point on the Dolly dataset.

Instruction:

Lisa, Jack, and Tommy earned \$60 from washing cars all week. However, half of the \$60 was earned by Lisa. Tommy earned half of what Lisa earned.

How much more money did Lisa earn than Tommy?

Original Answer:

Lisa earned \$60 * 1/2 = \$30.

Tommy earned \$30 * 1/2 = \$15.

Lisa earned \$30 - \$15 = \$15 more than Tommy.

The answer is 15.

Distilled Response:

Here is the response:

Lisa earned \$60 * 1/2 = \$30, and Tommy earned \$30 * 1/2 = \$15. So, Lisa earned \$30 - \$15 = \$15 more than Tommy. Therefore, the answer is \$15.

Figure 16: Example of distilled data point on the GSM8K dataset.

Instruction:

Construct a function call to answer the given question using keyword arguments based on the provided specifications:

Question: I want to describe the Studio Lifecycle Configuration named 'my-lc-config' on AWS SageMaker.

Function to be used: aws.sagemaker.describe studio lifecycle config

Description: Describes the Studio Lifecycle Configuration.

Parameters:

1. studio_lifecycle_config_name - The name of the Studio Lifecycle Configuration to describe. Format your response as a single string using keyword arguments.

Original Answer:

aws.sagemaker.describe_studio_lifecycle_config(studio_lifecycle_config_name="my-lc-config")

Distilled Response:

aws.sagemaker.describe studio lifecycle config(studio lifecycle config name="my-lc-config")

Explanation:

The function call uses the 'studio_lifecycle_config_name' parameter to specify the name of the Studio Lifecycle Configuration to describe, which in this case is "my-lc-config". The 'aws.sagemaker.describe_studio_lifecycle_config' function is then called with this parameter to retrieve the description of the specified Studio Lifecycle Configuration.

Figure 17: Example of distilled data point on the OpenFuctions dataset.

Instruction:

How slicing in Python works? Please include references where appropriate.

Original Answer:

```
The syntax is:
""
a[start:stop] # items start through stop-1
a[start:] # items start through the rest of the array
a[:stop] # items from the beginning through stop-1
a[:] # a copy of the whole array
""
```

There is also the 'step' value, which can be used with any of the above: "'a[start:stop:step] # start through not past stop, by step "'The key point to remember is that the ':stop' value represents the first value that is not in the selected slice. So, the difference between 'stop' and 'start' is the number of elements selected (if 'step' is 1, the default)

. . .

While the ":"-based notation is very helpful for simple slicing, the explicit use of "slice()" objects simplifies the programmatic generation of slicing.

Distilled Response:

Slicing in Python is a powerful feature that allows you to extract a subset of elements from a sequence (such as a list, tuple, or string) based on a specified range and step. The syntax for slicing is:

""

```
a[start:stop] # items start through stop-1
a[start:] # items start through the rest of the array
a[:stop] # items from the beginning through stop-1
a[:] # a copy of the whole array
...
```

In addition to the basic syntax, there are several other features of slicing in Python:

- * **Negative indices**: If 'start' or 'stop' is a negative number, it counts from the end of the array instead of the beginning. For example, 'a[-2]' returns the last two elements of the array, while 'a[-3]' returns the last three elements.
- * **Step**: The 'step' value can be used to specify the distance between elements in the slice. For example, 'a[1:3:2]' returns the elements at indices 1, 3, and 5 of the array.
- * **Optional arguments**: If 'stop' is not specified, it defaults to the end of the array. Similarly, if 'step' is not specified, it defaults to 1

. . .

In summary, slicing in Python is a powerful feature that allows you to extract a subset of elements from a sequence based on a specified range and step. The basic syntax is simple and intuitive, but there are several other features and options that can be used to customize the slicing operation

Figure 18: Example of distilled data point on the LIMA dataset.