HD-EVAL: Aligning Large Language Model Evaluators Through Hierarchical Criteria Decomposition

Yuxuan Liu^{1*}, Tianchi Yang², Shaohan Huang², Zihan Zhang², Haizhen Huang², Furu Wei², Weiwei Deng², Feng Sun², Qi Zhang²

¹ Peking University ² Microsoft

yx.liu@stu.pku.edu.cn {tianchiyang, shaohanh, zihzha, hhuang, fuwei}@microsoft.com

Abstract

Large language models (LLMs) have emerged as a promising alternative to expensive human evaluations. However, the alignment and coverage of LLM-based evaluations are often limited by the scope and potential bias of the evaluation prompts and criteria. To address this challenge, we propose HD-EVAL, a novel framework that iteratively aligns LLM-based evaluators with human preference via Hierarchical Criteria Decomposition. HD-EVAL inherits the essence from the evaluation mindset of human experts and enhances the alignment of LLM-based evaluators by decomposing a given evaluation task into finer-grained criteria, aggregating them according to estimated human preferences, pruning insignificant criteria with attribution, and further decomposing significant criteria. By integrating these steps within an iterative alignment training process, we obtain a hierarchical decomposition of criteria that comprehensively captures aspects of natural language at multiple levels of granularity. Implemented as a white box, the human preferenceguided aggregator is efficient to train and more explainable than relying solely on prompting, and its independence from model parameters makes it applicable to closed-source LLMs. Extensive experiments on three evaluation domains demonstrate the superiority of HD-EVAL in further aligning state-of-the-art evaluators and providing deeper insights into the explanation of evaluation results and the task itself.

1 Introduction

With the rapid development of LLMs and rising significance on NLG evaluations, an emerging line of works explores utilizing LLM as reference-free text quality evaluators (Kocmi and Federmann, 2023; Wang et al., 2023a; Fu et al., 2023; Liu et al., 2023). To leverage the instruction following capability of LLMs, existing works utilize a *single* piece of criteria (as a prompt) to evaluate a given sample. Given

the superior instruction-following capability and immense knowledge obtained through pre-training, LLM-based evaluators substantially outperform previous automatic evaluation metrics (Yuan et al., 2021; Zhong et al., 2022), and opens a promising alternative for human evaluation.

However, despite their achievements, an emerging line of research questions the alignment and trustworthiness of LLM judgments. As recent studies point out, these approaches are limited by the bias of prompt design (Wang et al., 2023a), resulting in potential biases in its judgments (Wang et al., 2023b), demanding per-task calibration on evaluation prompts to mitigate (Liu et al., 2024).

One core limitation of using a single criterion to evaluate text quality is that it may not capture the complexity and diversity of human evaluations and judgments. Human thinking is not linear or monolithic, but rather comprehensive and naturally follows a hierarchical order (Tversky and Kahneman, 1974). When we read a book, we may evaluate it from different perspectives, such as plot, characters, style, and theme, each of which can further be naturally divided into more specific criteria.

Hierarchical thinking (Haupt, 2018) allows humans to resolve complex problems by first breaking them down into more tangible sub-problems, and then integrating the solutions at different levels of abstraction (Buzan and Buzan, 2006). Correspondingly, mainstream human evaluation protocols also leverage hierarchical critiques (Freitag et al., 2021).

Our core motivation is to empower the alignment of LLM-based evaluators by rooting the evaluation mindset of human experts into design, while also harnessing state-of-the-art generic capabilities of LLMs. Drawing inspirations from the above, we propose HD-EVAL, a novel framework to align LLM-based evaluator towards human preference through Hierarchical Criteria Decomposition.

Specifically, the design of critical components of HD-EVAL inherits the essence of the human eval-

^{*} Contributed during internship at Microsoft.

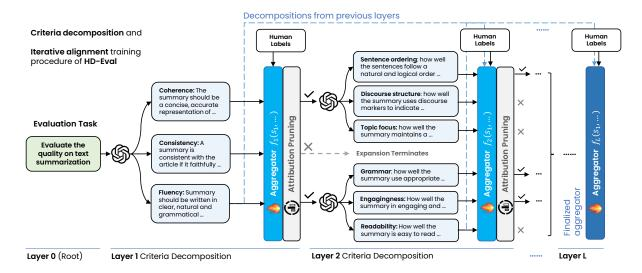


Figure 1: Overall framework of HD-EVAL. Starting from the evaluation task, HD-EVAL iteratively *decomposes* it to different aspects, *trains* an aggregator, then *select* significant criteria with attribution pruning for further expansion at the next layer. The aggregator and decomposition are finalized after reaching the maximum layer count.

uation mindset: task decomposition, analysis of all sub-tasks, and a final comprehensive evaluation. Correspondingly, we propose 3 crucial stages: (1) Hierarchical Criteria Decomposition, where we decompose an evaluation task into a hierarchy of evaluation criteria, each focusing on different evaluation aspects with various granularity; (2) Human Preference-Guided Aggregation, where we aggregate evaluation results at each hierarchy to obtain a final judgment, with respect to the estimated preference of human experts on different hierarchies; (3) Attribution Pruning, to dynamically attribute human expert's preference on existing criteria to efficiently prune the space of decomposition, focus on significant aspects, thus improving its fidelity.

To align an LLM-based evaluator toward human preference, we propose *Iterative Alignment Training Framework* to seamlessly integrate the 3 stages above in a layer-wise iterative fashion. When the training process of HD-EVAL completes, we obtain a pair of finalized criteria decomposition and human preference-guided aggregator, which could be applied to evaluation samples upon application.

We highlight the following key contributions of HD-EVAL as follows:

- We propose HD-EVAL, a novel framework that aligns LLM-based evaluators towards human preference via comprehensively decomposing criteria into multiple levels of hierarchy.
- Implemented as white-box, judgments made by aggregators of HD-EVAL are more controllable and explainable than solely prompting LLMs.

- 3) The design of HD-EVAL ensures its applicability to both open-source and API-hosted LLMs.
- Comprehensive experiments on three evaluation domains demonstrate the superior capability of HD-EVAL in aligning LLM-based evaluators.

2 Methodology

2.1 Hierarchical Criteria Decomposition

To leverage the hierarchical thinking of human evaluation mindset and mitigate potential bias, we propose Hierarchical Criteria Decomposition to obtain a *hierarchy* of evaluation criteria. This analogy of human evaluation mindset naturally reciprocates an *alignment* between LLMs and expert evaluations.

Criteria Decomposition with LLMs As illustrated in Figure 1, HD-EVAL iteratively decomposes an evaluation task into a hierarchy of criteria. To obtain such decomposition, we prompt LLMs to obtain a decomposition of a single criteria, by providing backgrounds of the evaluation task \mathcal{T} and the parent evaluation criteria \mathcal{C}_j^{l-1} :

$$\{\mathcal{C}_1^l, ..., \mathcal{C}_m^l\} = LLM(\mathcal{T}, \mathcal{C}_i^{l-1}), \tag{1}$$

where the j-th evaluation criteria at hierarchy level l-1 is further decomposed into a series of subcriteria $\{\mathcal{C}_1^l,...,\mathcal{C}_m^l\}$ by the LLM. By iteratively performing this decomposition starting from the overall task as root node, we naturally obtain a treestructured hierarchy of evaluation criteria, focusing on different evaluation levels and aspects.

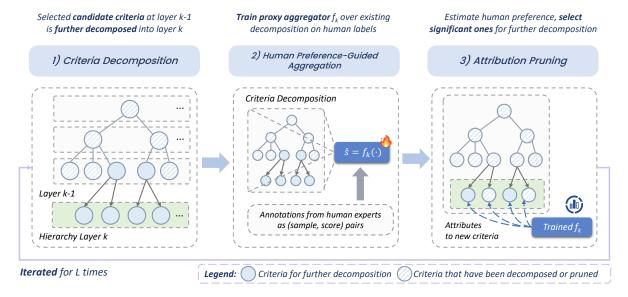


Figure 2: Illustration on hierarchical criteria decomposition and iterative alignment training of HD-EVAL. A formal description of the iterative alignment training procedure of HD-EVAL is elaborated in Algorithm 1.

Hierarchy-Aware Prompting To leverage the hierarchical decomposition of criteria, we propose Hierarchy-Aware Prompting to preserve the hierarchical relations when evaluating a decomposed criteria (node). Specifically, when evaluating a single aspect (*child*), we also provide information from its *parent* node. This prompt design reserves the local hierarchical information (i.e., *links*), while refrains excessive and irrelevant information, providing LLMs a better grasp of the criteria¹.

2.2 Human Preference-Guided Aggregation

After obtaining decomposed sub-criteria from parent criteria with HD-EVAL, we propose Human Preference-Guided Aggregation to adequately address the importance of each decomposed criteria to obtain a final verdict. A concurrent work on decomposition (Saha et al., 2023) prompt the LLM itself for such verdict. However, it potentially suffers from the inherent bias of LLMs (Wang et al., 2023b), and also fail to address *human preference*.

To overcome these limitations, we adapt white-box aggregator to *estimate* how human experts value each decomposed criteria. The aggregator f_{θ} serves as a human preference estimator to aggregate scores on different sub-criteria for comprehensive evaluation. The aggregator is trained as a regressor $f_{\theta}: \mathbb{R}^{|\mathcal{C}|} \to \mathbb{R}^p$, to map evaluation scores from decomposed criteria to human expert scores²

for a training sample, using MSE objective:

$$\hat{s}_k = f_{\theta}(a_k^{1,1}, ..., a_k^{1,n}, ..., a_k^{L,1}, ..., a_k^{L,m}), \quad (2)$$

where $a_k^{i,j}$ denotes the evaluation score (ranged in 0-5) for the j-th criteria of the i-th layer to sample k ($\hat{s}_k \in \mathbb{R}^p$). Equation 2 essentially learns to assign attention to scores from different decomposed criterion, which is in equal to implicitly estimating how human experts value each decomposed criterion.

2.3 Attribution Pruning

The core motivation for attribution pruning is to ensure most searching efforts (i.e., *deeper* decomposition) are focused on the most significant evaluation aspects. While it is feasible to obtain a *full* tree-like hierarchical decomposition, it brings higher costs and might potentially introduce noisy or redundant criteria. However, it is non-trivial to assign importance to each generated criteria, as it demands domain expertise from human experts.

To remedy the demand on domain expertise, we propose Attribution Pruning to *objectively* select the most significant criteria and further support it with augmented evidence, through continuing decomposing it into finer-grained criteria. As illustrated in Figure 1, after generating a new subcriteria sets C_i at the i-th iteration, we train a proxy aggregator $f_i(\cdot)$ to approximate human expert's preference on newly generated criteria. Through training $f_i(\cdot)$, the human preference of each subcriteria to the final verdict is implicitly assigned, which could be quantitatively measured with a

¹Full prompts are provided in Appendix G.

²Human score label $(s_k \in \mathbb{R}^p)$ is a numeric vector containing evaluation scores for a total of p evaluation aspects.

3.5.4.	Cohe	rence	Consi	stency	Flu	ency	Rele	vance	Ave	rage
Metrics	$r \qquad ho \qquad r \qquad ho$		r	ρ	r	ρ	r	ρ		
ROUGE-1	0.178	0.168	0.037	0.028	0.045	0.009	0.288	0.291	0.137	0.124
ROUGE-2	0.143	0.152	0.025	0.011	0.029	-0.006	0.209	0.240	0.101	0.099
ROUGE-L	0.141	0.134	0.026	0.015	0.052	0.022	0.262	0.264	0.120	0.109
BERTSCORE	0.302	0.285	0.093	0.071	0.174	0.119	0.389	0.372	0.239	0.212
PRISM	0.188	0.184	0.067	0.039	0.074	0.053	0.290	0.290	0.154	0.141
CTC	0.220	0.181	0.531	0.407	0.494	0.305	0.259	0.127	0.376	0.255
BARTSCORE	0.423	0.403	0.350	0.317	0.303	0.250	0.415	0.386	0.373	0.339
UniEval	0.545	0.588	0.602	0.439	0.601	0.460	0.464	0.478	0.553	0.491
GPT-4 EVAL	0.547	0.542	0.507	0.458	0.479	0.460	0.609	0.592	0.538	0.513
	Ite	rative alig	nment train	ing on 25 %	% of all hu	nan expert	preference	data		
HD-EVAL-NN	0.655	0.644	0.573	0.457	0.562	0.437	0.601	0.577	0.598	0.529
	Ite	rative alig	nment train	ing on 50 %	% of all hu	nan expert	preference	data		
HD-EVAL-NN	0.668	0.657	0.604	0.451	0.580	0.435	0.619	0.599	0.617	0.535

Table 1: Segment-level Pearson (r) and Spearman (ρ) human correlations of aspects on SummEval.

saliency function $g(\cdot)$, with which we objectively attribute then select a *significant subset* of criteria within C_i to further decompose at the i+1-th iteration (we denote this subset as C_D^{i+1}):

$$C_D^{i+1} = \operatorname{argtop} k_{\mathcal{C}_D \in \mathcal{C}_i} \left[g\left(f_i(\mathcal{C}) \right) \right],$$
 (3)

where $C = \bigcup_i C_i$ denote existing criteria set, and k controls the maximum count of new criteria³. Since $f_i(\cdot)$ is a white-box, $g(\cdot)$ could be implemented as attribution methods⁴ (e.g., permutation importance (Altmann et al., 2010), Shapley additive explanations (Lundberg and Lee, 2017)), which provides superior controllability and explainability, compared to prompting or tuning of LLMs.

2.4 Iterative Alignment Training Framework

Combining the above, we propose an Iterative Alignment Training Framework for HD-EVAL, as summarized in Figure 2. We seamlessly integrate critical components, i.e. criteria decomposition, human preference-guided aggregation, and attribution pruning in a per-layer iterative fashion.

Specifically, In j-th training iteration, we first perform criteria decomposition to each of criteria in candidates \mathcal{C}_D^j selected from the last step with pruning, obtaining a set of new criteria \mathcal{C}_j for j-th layer. We then train a new proxy aggregator $f_j(\cdot)$ to estimate human preference, and finally perform attribution pruning based on $f_j(\cdot)$ to select significant criteria \mathcal{C}_D^{j+1} for decomposition at the next

iteration. When this iterative alignment training completes, we obtain a pair of *finalized* aggregator and criteria decomposition, which could be applied to new candidate evaluation samples upon application. The exact learning process of HD-EVAL is formally summarized in Algorithm 1.

3 Experiments

3.1 Experimental Setup

Datasets and Evaluations We evaluate the performance of HD-EVAL on three NLG evaluation scenario: Summarization (SummEval (Fabbri et al., 2021)), Conversation (Topical-Chat (Gopalakrishnan et al., 2019)) and Data-to-Text (SFRES and SFHOT (Wen et al., 2015)). For assessing human alignment, we report dataset (segment) level meta-evaluation results on both Pearson's r and Spearman's ρ coefficient with human annotations. For each dataset, a 50% proportion is held out for testing, while the rest is applied for training⁵.

Baselines We compare our HD-EVAL against a series of automatic evaluation baselines, including ROUGE (Lin, 2004), BERTScore (Zhang et al., 2020), PRISM (Thompson and Post, 2020), BartScore (Yuan et al., 2021), and UniEval (Zhong et al., 2022). For LLM-based evaluation, we select GPT-4 Evaluation (Liu et al., 2023), representing state-of-the-art LLM-based evaluators.

Models and Configurations We adopt OpenAI's GPT-4 model (OpenAI, 2023) (GPT-4-32K) and

³Since criteria on upper levels are already being decomposed, we only select C_D^{i+1} within C_i .

⁴We adapt *permutation importance* in this paper, since criteria whose score has larger permutation importance are more crucial to making the final comprehensive judgement.

⁵We explore utilizing different percentages of training data in our experiments. Detailed count of training data will be reported under different experimental settings.

35	Natur	alness	Cohe	rence	Engag	ingness	Groun	dedness	Ave	rage
Metrics	r	ρ	r	ρ	r	ρ	r	ρ	r	ρ
ROUGE-1	0.158	0.143	0.205	0.206	0.305	0.319	0.264	0.264	0.233	0.233
ROUGE-2	0.175	0.168	0.186	0.247	0.281	0.337	0.260	0.311	0.225	0.266
ROUGE-L	0.172	0.145	0.198	0.205	0.299	0.306	0.286	0.293	0.239	0.237
BERTSCORE	0.226	0.209	0.214	0.233	0.317	0.335	0.291	0.317	0.262	0.273
PRISM	0.040	-0.010	0.098	0.081	0.241	0.220	0.178	0.159	0.139	0.113
CTC	0.232	0.195	0.343	0.296	0.540	0.542	0.422	0.398	0.384	0.358
BARTSCORE	-0.072	-0.053	-0.107	-0.079	-0.105	-0.084	-0.217	-0.197	-0.125	-0.103
UniEval	0.342	0.450	0.571	0.616	0.573	0.615	0.523	0.590	0.502	0.568
GPT-4 EVAL	0.584	0.607	0.562	0.590	0.594	0.605	0.530	0.556	0.567	0.590
		Iterative al	ignment tra	ining on 25 °	% of all hur	nan expert p	oreference d	'ata		
HD-EVAL-NN	0.647	0.672	0.588	0.613	0.682	0.702	0.471	0.498	0.597	0.621
		Iterative al	ignment tra	ining on 50 °	% of all hur	nan expert p	oreference a	lata		
HD-EVAL-NN	0.648	0.674	0.584	0.607	0.682	0.701	0.549	0.568	0.616	0.638

Table 2: Turn-level Pearson (r) and Spearman (ρ) human correlations of aspects on Topical-Chat.

LLama-2 families (Touvron et al., 2023)⁶ as LLM in this study. For the aggregator, we experiment with multiple white-box implementations, including Linear Regression (LR), Decision Tree (DT), Random Forest (RF), and shallow MLPs (NN). For criteria decomposition, we apply a maximum layer of 3, and a child count of 4 for parent nodes. Detailed implementations are listed in Appendix C.2.

3.2 Experimental Results

Human Alignment Meta evaluation results for HD-EVAL on evaluating summarization is listed in Table 1. We train our HD-EVAL under two data settings, representing HD-EVAL data and/or resource-constraint scenarios. As illustrated in Table 1, HD-EVAL substantially improved the human relevance of evaluation over GPT-4, resulting in a 15% improvement on Pearson's correlation overall, and over 20% in coherence and fluency. When training with only half of human expert annotations, the performance of HD-EVAL remains on-par or marginally off, demonstrating the effectiveness of the iterative alignment training process.

Similarly, in evaluating natural language conversations (Table 2), HD-EVAL improves the alignment of GPT-4 by uplifting both the Pearson and Spearman correlation over 8%, and maintained onpar performance on 3 of 4 evaluation aspects when training with only half of human preference data.

We finally test HD-EVAL on a more challenging evaluation task, i.e. evaluating the naturalness of data-to-text generations. As illustrated in Table 3, HD-EVAL obtained more than 15% improvement

Metrics	SFI	RES	SFF	ЮТ	Average				
Wietrics	r	ρ	r	ρ	r	ρ			
ROUGE-1	0.074	0.092	0.035	0.031	0.055	0.062			
ROUGE-2	0.094	0.073	0.060	0.042	0.077	0.051			
ROUGE-L	0.059	0.067	0.048	0.038	0.063	0.043			
BERTSCORE	0.164	0.145	0.103	0.087	0.134	0.116			
PRISM	0.146	0.126	0.164	0.131	0.155	0.129			
BARTSCORE	0.280	0.255	0.133	0.095	0.207	0.175			
CTC	0.100	0.086	0.181	0.160	0.141	0.123			
UniEval	0.381	0.354	0.350	0.305	0.366	0.330			
GPT-4 EVAL	0.414	0.347	0.436	0.364	0.425	0.356			
Iterative alignment training on 25% of data									
HD-EVAL-NN	0.453	0.363	0.494	0.420	0.474	0.392			
Iterati	ve align	ment tra	ining or	1 50 % o	f data				

Table 3: Segment-level Pearson (r) and Spearman (ρ) correlations on Data-to-Text generation tasks.

HD-EVAL-NN 0.470 0.389 0.510 0.432 0.490 0.411

in human correlations on both correlation coefficients and only lost around 3% performance with only half of the training data available. These results highlight the effectiveness and efficiency of HD-EVAL in aligning LLM-based evaluators.

Ablation Study In Table 4, we provide an ablation study on key components of HD-EVAL. We first investigate the effectiveness of hierarchical criteria decomposition, by removing layers of hierarchy in a bottom-up fashion. As illustrated in the table, the human relevance drops consistently on both correlation measurements with layers being removed, demonstrating the significance of criteria decomposition. We then replaced the human preference-guided aggregator with a numeric average on all labels, and its performance dropped

⁶Comprehensive studies on Llama-based HD-EVAL are presented in Appendix B due to space limitations.

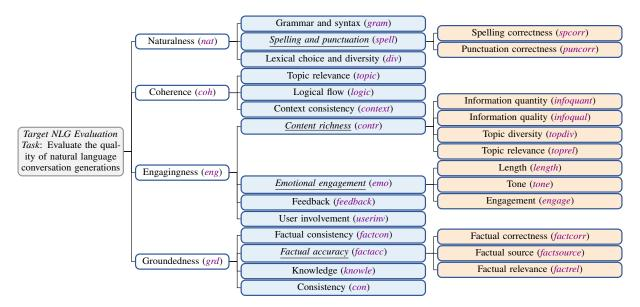


Figure 3: A case study for criteria decomposition on Topical-Chat. White, blue and orange boxes denote decomposed criteria at 1st, 2nd and 3rd hierarchy. *Underlined* denote criteria being selected with attribution pruning.

Metrics	SummEval		Topica	alChat	SFHOT	
	r	ρ	r	ρ	r	ρ
Iterative	alignm	ent train	ing on S	50% of a	lata	
HD-EVAL-NN	0.617	0.535	0.616	0.638	0.510	0.432
w/o Layer 3	0.611	0.534	0.600	0.624	0.470	0.356
w/o Layer 2,3	0.576	0.516	0.535	0.543	0.448	0.346
w/o Layer 1,2,3	0.538	0.513	0.567	0.590	0.436	0.364
w/o Aggregator	0.555	0.530	0.600	0.615	0.406	0.313

Table 4: Ablations on each proposed module of HD-EVAL. We report Pearson (r) and Spearman (ρ) correlations on all NLG evaluation tasks explored in this study.

significantly (p < 0.05). These results verify that the crucial design components of HD-EVAL positively contribute to human alignment.

Aggregator Implementation We explore various implementations of human preference estimator in HD-EVAL. As listed in Table 5, more capable aggregators like random forest or shallow NNs contribute to a better alignment in general, while a simplistic linear regression also stays on-par on most tasks, and even excels at Data-to-Text tasks.

4 Analysis

4.1 Case Study

To investigate the effect of hierarchical criteria decomposition, we present a case study on evaluating natural language conversation. In our experiments, we explore decomposing an NLG evaluation task into a maximum of 3 hierarchies (layers). As illustrated in Figure 3, the highest layer of HD-EVAL

Madadan	Sumr	nEval	Topica	alChat	SFHOT		
Metrics	r	ρ	r	ρ	r	ρ	
Iterati	ve align	ment tra	iining or	n 25 % o	f data		
HD-EVAL-LR	0.568	0.521	0.495	0.519	0.448	0.390	
HD-EVAL-DT	0.488	0.442	0.401	0.398	0.397	0.347	
HD-EVAL-RF	0.607	0.502	0.589	0.602	0.413	0.366	
HD-EVAL-NN	0.598	0.529	0.591	0.621	0.494	0.420	
Iterati	ve align	ment tra	iining oi	n 50 % o	f data		
HD-EVAL-LR	0.583	0.534	0.599	0.617	0.512	0.443	
HD-EVAL-DT	0.505	0.430	0.525	0.549	0.330	0.274	
HD-EVAL-RF	0.614	0.504	0.615	0.626	0.480	0.397	
HD-EVAL-NN	0.617	0.535	0.616	0.638	0.510	0.432	

Table 5: Exploring HD-EVAL varying implementation of aggregator. We report Pearson (r) and Spearman (ρ) correlations on all NLG evaluation tasks in this study.

resembles *high-level* evaluation aspects focusing on holistic evaluations, e.g. naturalness and coherence. These holistic criteria are then elaborated and supported with finer-grained decomposition at layer 2, focusing on *more specific* aspects. The last layer further expands attributed significant ones to *finest-grained* criteria. These results demonstrate the capability of HD-EVAL in generating hierarchical criteria decomposition for NLG evaluations. A complete case study is presented in Appendix H.

4.2 Data Efficiency

In Section 3.2, we demonstrate HD-EVAL is significant in aligning LLM-based evaluators. However, this also requires annotations from experts. To test HD-EVAL under different amounts of data, we

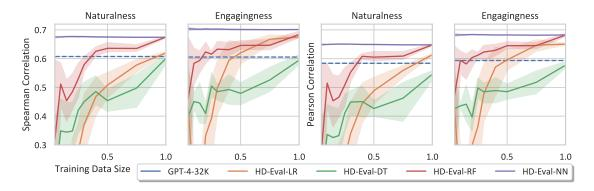


Figure 4: Performance of HD-EVAL under different training data counts on Topical-Chat, averaged over 5 seeds.

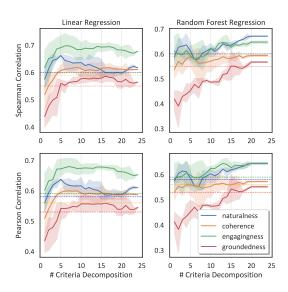


Figure 5: Criteria efficiency of HD-EVAL on Topical-Chat. Results are averaged over 5 random samples.

sweep training data percentage from 5% to full corpus. As illustrated in Figure 4, more data generally benefits HD-EVAL in improving human alignment, as it provides more evidence to infer the underlying pattern of human mindsets. A stronger regressor reduces the demand on human labels (e.g. only training on 5% of data is sufficient for HD-EVAL-NN). This intriguing feature ensures an efficient deployment and uncovers the fact that such alignment is rather *superficial*, which corroborates with Zhou et al. (2023). Once we obtain a decomposition, the remaining efforts on addressing human preference are thereby light, since it should be *shared implicitly as a 'consensus'* within human experts.

4.3 Criteria Efficiency

While the search space of HD-EVAL has already been significantly reduced with attribution pruning, we investigate whether a *post-pruning* could be per-

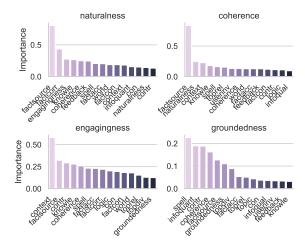


Figure 6: Explainability on preference estimation of HD-EVAL-NN based on permutation importance.

formed on top of it. To investigate, we first sort all decomposed criteria (nodes) via significance, then progressively add them and train proxy aggregators. Results are illustrated in Figure 5. Generally, since more information is provided, increasing criteria counts contribute to a better alignment. However, it is also proven feasible to achieve a comparable performance by only keeping the most significant ones for better efficiency⁷.

4.4 Explainability of HD-EVAL

In this subsection, we discuss the explainability of the evaluation results generated with HD-EVAL. To provide a lens of interpretation, we implement human preference-guided aggregators in a lightweight, white-box fashion, providing us with possibilities in post-hoc explanations. We experiment with two attribution approaches: permutation importance (Altmann et al., 2010) and Sharply ad-

⁷While post-pruning greatly benefits efficiency, this does not undermine the significance of criteria decomposition, since with which we search for fine-grained candidate criteria.

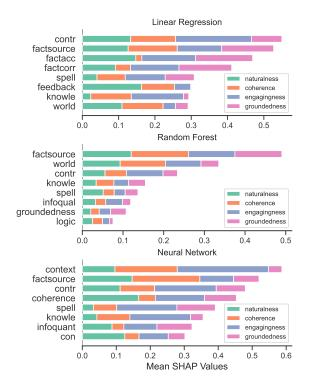


Figure 7: Explainability on human preference estimation of HD-EVAL based on SHAP.

ditive explanations (Lundberg and Lee, 2017).

As illustrated in Figure 6 and 7,HD-EVAL successfully assigned importance to various decomposed criteria as an estimation of human preference for different evaluation aspects, indicating the effectiveness in the human preference-guided aggregation process of HD-EVAL. These results also provide a lens into understanding underlying human preference from evaluation. For instance, we mine and uncover multiple crucial key objectives for dialogue generation, including factual correctness (factcorr), content richness (contr), factual source (factsource), which are shared by all target evaluation aspects. These findings above not only improve our understanding of human preference in evaluation but also provide key grasps into directions of refining candidate models (e.g., LLMs).

5 Related Work

Automatic Text Evaluation Conventional metrics like BLEU (Papineni et al., 2002) and ROUGE (Lin, 2004) assess candidate quality by statistically comparing n-grams with a reference text, but their human alignment is criticized (Freitag et al., 2022). In contrast, embedding-based metrics, using PLM embeddings like BERT (Devlin et al., 2019), gauge similarity between candidate and reference (Zhang

et al., 2020; Zhao et al., 2019), yet they are limited by their reliance on a similarity-based approach and the quality and diversity of references.

More recent research aims to enhance PLMs through fine-tuning on human (Rei et al., 2020) or synthetic (Zhong et al., 2022) labels, or pretraining on domain-relevant documents (Yuan et al., 2021). However, metrics in these studies either emphasize a single dimension (Wang et al., 2020; Huang et al., 2020) or are limited in human relevance (Mehri and Eskenazi, 2020; Zhong et al., 2022).

LLM-Based Evaluators As LLMs gain prominence, recent research delves into the development of LLM-based evaluators. Early investigations involve initial explorations on LLMs, including prompting methods and model variants (Fu et al., 2023; Kocmi and Federmann, 2023; Wang et al., 2023a; Chen et al., 2023; Liu et al., 2023).

A subsequent line of studies aims to address extant limitations within these evaluators, with a focus on factors such as factuality (Min et al., 2023), interpretability (Lu et al., 2023), mitigation of position bias (Wang et al., 2023b), and alignment to human evaluation standards (Liu et al., 2024). Another strand of works explores empowering LLMbased evaluation methodologies. This involves efforts directed at generalization to underrepresented languages (Hada et al., 2024), grounding evaluations into error spans (Fernandes et al., 2023), incorporating interactive discussions (Chan et al., 2024), and human collaboration (Li et al., 2023). Diverging from these approaches, we focus on the iterative alignment of LLM-based evaluators through hierarchical criteria decomposition and are the first to break down evaluation into a hierarchy of criteria at different granularity.

6 Conclusion

Drawing inspiration from human evaluation mindsets, we propose HD-EVAL, a novel framework that empowers LLM-based evaluators through explainable alignment. Through criteria decomposition, human preference-guided aggregation, and attribution pruning, the criteria obtained with HD-EVAL demonstrates a comprehensive focus on different levels of details. Extensive experiments on three NLG evaluation tasks demonstrate the effectiveness of HD-EVAL. Detailed analysis shows the efficiency and explainability of HD-EVAL, and opens up brand new perspectives in understanding preferences of human evaluations.

Limitations

Below, we make an elaborate discussion about the current limitations of this work and share our perspectives on further directions.

- 1) Currently, criteria decomposition in this work is solely done with LLMs in this work due to the lack of domain knowledge and limited resources. Ideally, HD-EVAL would exploit its full potential by leveraging *human-in-the-loop* to assist the criteria decomposition and iterative pruning procedure. Also, it could be potentially beneficial to employ expert-written guidelines for each evaluation aspect. We leave this as a promising direction for future work.
- 2) The underlying assumption of HD-EVAL is that an evaluation task is *decomposable*, i.e., it could be hierarchically decomposed to aspects at multiple detail levels. While this claim is natural as it follows the essence of human evaluation mindsets, it remains elusive whether we can always optimally decompose a task hierarchically, which demands future investigations and possible improvements.
- 3) Limited by scope and budget, we did not perform exhaustive research on prompt engineering for LLM-based evaluators in HD-EVAL. As evidenced by multiple concurrent works, LLM-based evaluators are sensitive to prompts and would enjoy a performance uplift with carefully engineered prompts. We believe these research efforts are *orthogonal* with HD-EVAL, and propose HD-EVAL as a methodology that is able to adapt to different prompts and leverage more advanced prompt designs in the future.

Ethnics Statement

HD-EVAL aims to improve the evaluation of natural language generation systems by using a novel framework that aligns LLM-based evaluators with human preference. This work has the potential to benefit the research community and society by providing more reliable and transparent metrics for assessing the quality of NLG outputs.

This work also acknowledges the possible risks and challenges associated with using LLMs for evaluation, such as the potential bias against the contents generated by different systems, the ethical and legal implications of using LLMs that may contain sensitive or harmful information, and the

computational and environmental costs of training and deploying LLMs.

All language models and human annotations applied throughout this study are publicly available, and properly cited in relevant sections of this paper.

References

- Ebtesam Almazrouei, Hamza Alobeidli, Abdulaziz Alshamsi, Alessandro Cappelli, Ruxandra Cojocaru, Merouane Debbah, Etienne Goffinet, Daniel Heslow, Julien Launay, Quentin Malartic, et al. 2023. Falcon-40b: an open large language model with state-of-the-art performance. Findings of the Association for Computational Linguistics: ACL, 2023:10755–10773
- André Altmann, Laura Toloşi, Oliver Sander, and Thomas Lengauer. 2010. Permutation importance: a corrected feature importance measure. *Bioinformatics*, 26(10):1340–1347.
- Tony Buzan and Barry Buzan. 2006. *The mind map book*. Pearson Education.
- Chi-Min Chan, Weize Chen, Yusheng Su, Jianxuan Yu, Wei Xue, Shanghang Zhang, Jie Fu, and Zhiyuan Liu. 2024. Chateval: Towards better LLM-based evaluators through multi-agent debate. In *The Twelfth International Conference on Learning Representations*.
- Yi Chen, Rui Wang, Haiyun Jiang, Shuming Shi, and Ruifeng Xu. 2023. Exploring the use of large language models for reference-free text quality evaluation: A preliminary empirical study. *ArXiv preprint*, abs/2304.00723.
- Cheng-Han Chiang and Hung-yi Lee. 2023. A closer look into using large language models for automatic evaluation. In *Findings of the Association for Computational Linguistics: EMNLP 2023*, pages 8928–8942, Singapore. Association for Computational Linguistics.
- Jacob Devlin, Ming-Wei Chang, Kenton Lee, and Kristina Toutanova. 2019. BERT: Pre-training of deep bidirectional transformers for language understanding. In *Proceedings of the 2019 Conference of the North American Chapter of the Association for Computational Linguistics: Human Language Technologies, Volume 1 (Long and Short Papers)*, pages 4171–4186, Minneapolis, Minnesota. Association for Computational Linguistics.
- Alexander R. Fabbri, Wojciech Kryściński, Bryan Mc-Cann, Caiming Xiong, Richard Socher, and Dragomir Radev. 2021. SummEval: Re-evaluating summarization evaluation. *Transactions of the Association for Computational Linguistics*, 9:391–409.
- Patrick Fernandes, Daniel Deutsch, Mara Finkelstein, Parker Riley, André Martins, Graham Neubig, Ankush Garg, Jonathan Clark, Markus Freitag, and

- Orhan Firat. 2023. The devil is in the errors: Leveraging large language models for fine-grained machine translation evaluation. In *Proceedings of the Eighth Conference on Machine Translation*, pages 1066–1083, Singapore. Association for Computational Linguistics.
- Markus Freitag, George Foster, David Grangier, Viresh Ratnakar, Qijun Tan, and Wolfgang Macherey. 2021. Experts, errors, and context: A large-scale study of human evaluation for machine translation. *Transactions of the Association for Computational Linguistics*, 9:1460–1474.
- Markus Freitag, Ricardo Rei, Nitika Mathur, Chi-kiu Lo, Craig Stewart, Eleftherios Avramidis, Tom Kocmi, George Foster, Alon Lavie, and André F. T. Martins. 2022. Results of WMT22 metrics shared task: Stop using BLEU neural metrics are better and more robust. In *Proceedings of the Seventh Conference on Machine Translation (WMT)*, pages 46–68, Abu Dhabi, United Arab Emirates (Hybrid). Association for Computational Linguistics.
- Jinlan Fu, See-Kiong Ng, Zhengbao Jiang, and Pengfei Liu. 2023. Gptscore: Evaluate as you desire. *ArXiv* preprint, abs/2302.04166.
- Zorik Gekhman, Jonathan Herzig, Roee Aharoni, Chen Elkind, and Idan Szpektor. 2023. TrueTeacher: Learning factual consistency evaluation with large language models. In *Proceedings of the 2023 Conference on Empirical Methods in Natural Language Processing*, pages 2053–2070, Singapore. Association for Computational Linguistics.
- Karthik Gopalakrishnan, Behnam Hedayatnia, Qinglang Chen, Anna Gottardi, Sanjeev Kwatra, Anu Venkatesh, Raefer Gabriel, and Dilek Hakkani-Tür. 2019. Topical-chat: Towards knowledge-grounded open-domain conversations. In *Interspeech 2019*, 20th Annual Conference of the International Speech Communication Association, Graz, Austria, 15-19 September 2019, pages 1891–1895. ISCA.
- Rishav Hada, Varun Gumma, Adrian Wynter, Harshita Diddee, Mohamed Ahmed, Monojit Choudhury, Kalika Bali, and Sunayana Sitaram. 2024. Are large language model-based evaluators the solution to scaling up multilingual evaluation? In *Findings of the Association for Computational Linguistics: EACL 2024*, pages 1051–1070, St. Julian's, Malta. Association for Computational Linguistics.
- Grietjie Haupt. 2018. Hierarchical thinking: a cognitive tool for guiding coherent decision making in design problem solving. *International Journal of Technology and Design Education*, 28(1):207–237.
- Lishan Huang, Zheng Ye, Jinghui Qin, Liang Lin, and Xiaodan Liang. 2020. GRADE: Automatic graphenhanced coherence metric for evaluating opendomain dialogue systems. In *Proceedings of the 2020 Conference on Empirical Methods in Natural Language Processing (EMNLP)*, pages 9230–9240, Online. Association for Computational Linguistics.

- Tom Kocmi and Christian Federmann. 2023. Large language models are state-of-the-art evaluators of translation quality. *ArXiv preprint*, abs/2302.14520.
- Qintong Li, Leyang Cui, Lingpeng Kong, and Wei Bi. 2023. Collaborative evaluation: Exploring the synergy of large language models and humans for open-ended generation evaluation. *ArXiv preprint*, abs/2310.19740.
- Chin-Yew Lin. 2004. ROUGE: A package for automatic evaluation of summaries. In *Text Summarization Branches Out*, pages 74–81, Barcelona, Spain. Association for Computational Linguistics.
- Yang Liu, Dan Iter, Yichong Xu, Shuohang Wang, Ruochen Xu, and Chenguang Zhu. 2023. G-eval: NLG evaluation using gpt-4 with better human alignment. In *Proceedings of the 2023 Conference on Empirical Methods in Natural Language Processing*, pages 2511–2522, Singapore. Association for Computational Linguistics.
- Yuxuan Liu, Tianchi Yang, Shaohan Huang, Zihan Zhang, Haizhen Huang, Furu Wei, Weiwei Deng, Feng Sun, and Qi Zhang. 2024. Calibrating LLM-based evaluator. In *Proceedings of the 2024 Joint International Conference on Computational Linguistics, Language Resources and Evaluation (LREC-COLING 2024)*, pages 2638–2656, Torino, Italia. ELRA and ICCL.
- Qingyu Lu, Baopu Qiu, Liang Ding, Liping Xie, and Dacheng Tao. 2023. Error analysis prompting enables human-like translation evaluation in large language models: A case study on chatgpt. *ArXiv* preprint, abs/2303.13809.
- Scott M. Lundberg and Su-In Lee. 2017. A unified approach to interpreting model predictions. In Advances in Neural Information Processing Systems 30: Annual Conference on Neural Information Processing Systems 2017, December 4-9, 2017, Long Beach, CA, USA, pages 4765–4774.
- Shikib Mehri and Maxine Eskenazi. 2020. USR: An unsupervised and reference free evaluation metric for dialog generation. In *Proceedings of the 58th Annual Meeting of the Association for Computational Linguistics*, pages 681–707, Online. Association for Computational Linguistics.
- Sewon Min, Kalpesh Krishna, Xinxi Lyu, Mike Lewis, Wen-tau Yih, Pang Koh, Mohit Iyyer, Luke Zettlemoyer, and Hannaneh Hajishirzi. 2023. FActScore: Fine-grained atomic evaluation of factual precision in long form text generation. In *Proceedings of the* 2023 Conference on Empirical Methods in Natural Language Processing, pages 12076–12100, Singapore. Association for Computational Linguistics.
- OpenAI. 2023. Gpt-4 technical report. *ArXiv preprint*, abs/2303.08774.

- Kishore Papineni, Salim Roukos, Todd Ward, and Wei-Jing Zhu. 2002. Bleu: a method for automatic evaluation of machine translation. In *Proceedings of the* 40th Annual Meeting of the Association for Computational Linguistics, pages 311–318, Philadelphia, Pennsylvania, USA. Association for Computational Linguistics.
- Fabian Pedregosa, Gaël Varoquaux, Alexandre Gramfort, Vincent Michel, Bertrand Thirion, Olivier Grisel, Mathieu Blondel, Peter Prettenhofer, Ron Weiss, Vincent Dubourg, et al. 2011. Scikit-learn: Machine learning in python. *the Journal of machine Learning research*, 12:2825–2830.
- Ricardo Rei, Craig Stewart, Ana C Farinha, and Alon Lavie. 2020. COMET: A neural framework for MT evaluation. In *Proceedings of the 2020 Conference on Empirical Methods in Natural Language Processing (EMNLP)*, pages 2685–2702, Online. Association for Computational Linguistics.
- Swarnadeep Saha, Omer Levy, Asli Celikyilmaz, Mohit Bansal, Jason Weston, and Xian Li. 2023. Branch-solve-merge improves large language model evaluation and generation. *ArXiv preprint*, abs/2310.15123.
- Chenhui Shen, Liying Cheng, Xuan-Phi Nguyen, Yang You, and Lidong Bing. 2023. Large language models are not yet human-level evaluators for abstractive summarization. In *Findings of the Association for Computational Linguistics: EMNLP 2023*, pages 4215–4233, Singapore. Association for Computational Linguistics.
- Brian Thompson and Matt Post. 2020. Automatic machine translation evaluation in many languages via zero-shot paraphrasing. In *Proceedings of the 2020 Conference on Empirical Methods in Natural Language Processing (EMNLP)*, pages 90–121, Online. Association for Computational Linguistics.
- Hugo Touvron, Louis Martin, Kevin Stone, Peter Albert, Amjad Almahairi, Yasmine Babaei, Nikolay Bashlykov, Soumya Batra, Prajjwal Bhargava, Shruti Bhosale, et al. 2023. Llama 2: Open foundation and fine-tuned chat models. *ArXiv preprint*, abs/2307.09288.
- Amos Tversky and Daniel Kahneman. 1974. Judgment under uncertainty: Heuristics and biases. *Science*, 185:1124 1131.
- Alex Wang, Kyunghyun Cho, and Mike Lewis. 2020. Asking and answering questions to evaluate the factual consistency of summaries. In *Proceedings of the 58th Annual Meeting of the Association for Computational Linguistics*, pages 5008–5020, Online. Association for Computational Linguistics.
- Jiaan Wang, Yunlong Liang, Fandong Meng, Zengkui Sun, Haoxiang Shi, Zhixu Li, Jinan Xu, Jianfeng Qu, and Jie Zhou. 2023a. Is ChatGPT a good NLG evaluator? a preliminary study. In *Proceedings of the 4th New Frontiers in Summarization Workshop*, pages 1–11, Singapore. Association for Computational Linguistics.

- Peiyi Wang, Lei Li, Liang Chen, Dawei Zhu, Binghuai Lin, Yunbo Cao, Qi Liu, Tianyu Liu, and Zhifang Sui. 2023b. Large language models are not fair evaluators. *ArXiv preprint*, abs/2305.17926.
- Tsung-Hsien Wen, Milica Gašić, Nikola Mrkšić, Pei-Hao Su, David Vandyke, and Steve Young. 2015. Semantically conditioned LSTM-based natural language generation for spoken dialogue systems. In *Proceedings of the 2015 Conference on Empirical Methods in Natural Language Processing*, pages 1711–1721, Lisbon, Portugal. Association for Computational Linguistics.
- Weizhe Yuan, Graham Neubig, and Pengfei Liu. 2021. Bartscore: Evaluating generated text as text generation. In Advances in Neural Information Processing Systems 34: Annual Conference on Neural Information Processing Systems 2021, NeurIPS 2021, December 6-14, 2021, virtual, pages 27263–27277.
- Tianyi Zhang, Varsha Kishore, Felix Wu, Kilian Q. Weinberger, and Yoav Artzi. 2020. Bertscore: Evaluating text generation with BERT. In 8th International Conference on Learning Representations, ICLR 2020, Addis Ababa, Ethiopia, April 26-30, 2020. OpenReview.net.
- Wei Zhao, Maxime Peyrard, Fei Liu, Yang Gao, Christian M. Meyer, and Steffen Eger. 2019. MoverScore: Text generation evaluating with contextualized embeddings and earth mover distance. In *Proceedings of the 2019 Conference on Empirical Methods in Natural Language Processing and the 9th International Joint Conference on Natural Language Processing (EMNLP-IJCNLP)*, pages 563–578, Hong Kong, China. Association for Computational Linguistics.
- Ming Zhong, Yang Liu, Da Yin, Yuning Mao, Yizhu Jiao, Pengfei Liu, Chenguang Zhu, Heng Ji, and Jiawei Han. 2022. Towards a unified multi-dimensional evaluator for text generation. In *Proceedings of the 2022 Conference on Empirical Methods in Natural Language Processing*, pages 2023–2038, Abu Dhabi, United Arab Emirates. Association for Computational Linguistics.
- Chunting Zhou, Pengfei Liu, Puxin Xu, Srinivasan Iyer, Jiao Sun, Yuning Mao, Xuezhe Ma, Avia Efrat, Ping Yu, Lili Yu, Susan Zhang, Gargi Ghosh, Mike Lewis, Luke Zettlemoyer, and Omer Levy. 2023. LIMA: less is more for alignment. In Advances in Neural Information Processing Systems 36: Annual Conference on Neural Information Processing Systems 2023, NeurIPS 2023, New Orleans, LA, USA, December 10 16, 2023.

A Extended Analysis

In this subsection, we provide an extended analysis of the explainability of evaluations of HD-EVAL. Results are presented in Figure 8 and 9. In Figure 8, we perform permutation importance analysis on

Metrics	Na	ıt.	Co	oh.	Eı	ıg.	Grd.	
Wieurics	r	ρ	r	ρ	r	ρ	r	ρ
	Iterative	alignm	ent train	ing on 5	50% of a	lata		
Llama2-7B-Chat	0.078	0.233	0.257	0.360	0.594	0.605	0.062	0.127
+HD-EVAL-RF	0.355	0.377	0.378	0.371	0.463	0.462	0.241	0.227
+HD-EVAL-NN	0.245	0.266	0.208	0.269	0.176	0.239	0.046	0.104
Gain (%)	355.1	61.8	47.1	3.1	-22.1	-23.6	288.7	78.7
Llama2-13B-Chat	0.371	0.378	0.295	0.302	0.594	0.605	0.269	0.296
+HD-EVAL-RF	0.353	0.375	0.378	0.383	0.528	0.524	0.357	0.362
+HD-EVAL-NN	0.391	0.386	0.255	0.250	0.364	0.400	0.165	0.160
Gain (%)	-4.9	-0.8	28.1	26.8	-11.1	-13.4	32.7	22.3
	Iterative	alignm	ent train	ing on &	8 0 % of a	lata		
Llama2-7B-Chat	0.018	0.159	0.209	0.333	0.602	0.616	0.105	0.073
+HD-EVAL-RF	0.420	0.397	0.495	0.436	0.469	0.469	0.245	0.203
+HD-EVAL-NN	0.501	0.450	0.508	0.442	0.453	0.412	0.216	0.219
Gain (%)	2233.3	149.7	136.8	30.9	-22.1	-23.9	133.3	178.1
Llama2-13B-Chat	0.484	0.471	0.336	0.397	0.602	0.616	0.232	0.248
+HD-EVAL-RF	0.412	0.411	0.454	0.472	0.455	0.462	0.327	0.334
+HD-EVAL-NN	0.550	0.529	0.470	0.505	0.523	0.543	0.256	0.244
Gain (%)	13.6	12.3	39.9	27.2	-13.1	-11.9	10.3	-1.6

Table 6: Exploring HD-EVAL on Topical-Chat with smaller LLMs. We report Pearson (r) and Spearman (ρ) correlations. Gain (%) denote the relative performance gain from best overall performing system (marked in **bold**). We highlight relative performance gains over 30% through HD-EVAL with **bold**.

other implementations of HD-EVAL in addition to Figure 6. In figure 9, we perform a detailed visualization of SHAP (Shapley additive explanation values) on HD-EVAL-NN and HD-EVAL-RF.

From these results, we observe that Tree-based (DT, RF) and Regression-based (LR, NN) demonstrate similar traits in assigning importance to decomposed criteria. However, our conclusion still holds that a set of underlying evaluation criteria are shared as critical contributors to all evaluation aspects, e.g. content richness (contr) and factual source (factsource). We believe the explainability of HD-EVAL provides a valuable perspective in understanding inherent preferences for human experts, which has potential on both qualifying human evaluations (e.g. estimating annotator bias) and providing detailed supporting evidence for improving NLG systems.

B Discussions On Smaller LLMs

Most previous research on LLM-based evaluations reveals that reference-free text quality evaluation is indeed a challenging task that demands immense pre-training knowledge and emergent capabilities of LLMs.

Particularly, only a very few *most capable* LLMs (e.g. GPT-4 (OpenAI, 2023)) could be prompted as a strong evaluator, and zero-shot performances of smaller LLMs (e.g. Llama (Touvron et al., 2023) or Falcon-40B (Almazrouei et al., 2023))

35	C	oh.	Co	on.	Flu.		Rel.	
Metrics	r	ρ	r	ρ	r	ρ	r	ρ
	Iterat	ive align	ment trai	ning on 2	20% of da	ıta		
Llama2-7B-Chat	0.097	0.096	0.008	0.005	0.034	0.024	0.134	0.130
+HD-EVAL-RF	0.054	0.053	0.058	0.049	0.025	0.010	0.151	0.150
+HD-EVAL-NN	0.138	0.132	0.130	0.061	0.111	0.071	0.130	0.123
Gain (%)	42.3	37.5	1525.0	1120.0	226.5	195.8	-3.0	-5.4
Llama2-13B-Chat	0.268	0.246	0.134	0.114	0.138	0.124	0.132	0.118
+HD-EVAL-RF	0.267	0.227	0.244	0.130	0.197	0.137	0.278	0.212
+HD-EVAL-NN	0.299	0.277	0.141	0.100	0.160	0.098	0.250	0.220
Gain (%)	-0.4	-7.7	82.1	14.0	42.8	10.5	110.6	79.7
Llama2-70B-Chat	0.392	0.383	0.277	0.232	0.248	0.217	0.304	0.254
+HD-EVAL-RF	0.408	0.367	0.249	0.214	0.233	0.164	0.409	0.370
+HD-EVAL-NN	0.454	0.418	0.306	0.206	0.311	0.214	0.451	0.421
Gain (%)	15.8	9.1	10.5	-11.2	25.4	-1.4	48.4	65.7
	Iterat	ive align	ment trai	ning on 5	0 % of da	ıta		
Llama2-7B-Chat	0.064	0.064	0.010	0.017	0.001	0.032	0.127	0.133
+HD-EVAL-RF	0.118	0.124	0.131	0.182	0.062	0.055	0.216	0.200
+HD-EVAL-NN	0.103	0.109	0.169	0.100	0.085	0.081	0.147	0.140
Gain (%)	84.4	93.8	1210.0	970.6	6100.0	71.9	70.1	50.4
Llama2-13B-Chat	0.235	0.219	0.119	0.109	0.142	0.110	0.148	0.148
+HD-EVAL-RF	0.296	0.230	0.272	0.140	0.181	0.100	0.332	0.281
+HD-EVAL-NN	0.282	0.258	0.214	0.146	0.158	0.064	0.263	0.252
Gain (%)	26.0	5.0	128.6	28.4	27.5	-9.1	124.3	89.9
Llama2-70B-Chat	0.367	0.360	0.253	0.225	0.255	0.199	0.268	0.234
+HD-EVAL-RF	0.392	0.372	0.364	0.278	0.284	0.214	0.386	0.348
+HD-EVAL-NN	0.418	0.383	0.381	0.286	0.347	0.210	0.457	0.432
Gain (%)	13.9	6.4	50.6	27.1	36.1	5.5	70.5	84.6

Table 7: Exploring HD-EVAL on SummEval with smaller LLMs. We report Pearson (r) and Spearman (ρ) correlations. Gain (%) denote the relative performance gain from best overall performing system (marked in **bold**). We highlight relative performance gains over 30% through HD-EVAL with **bold**.

are largely undesired in following instructions on evaluation (Chiang and Lee, 2023). As studied in Shen et al. (2023), even the most capable LLAMA-2-CHAT-70B correlates poorly with human evaluations, falling behind dedicated-tuned small neural evaluators (Zhong et al., 2022).

To exploit the full potential of smaller language models in zero-shot evaluation, we explore empowering them with HD-EVAL. We experimented with LLAMA2-CHAT-7B and LLAMA2-CHAT-13B⁸. (Touvron et al., 2023), and results⁹ are illustrated in Table 6 and 7. On Topical-Chat, aligned with HD-EVAL, the human alignment of 7B-sized models substantially improved, achieving a 30% or even more than 100% improvement in evaluating the naturalness, coherence, and groundedness of conversations. Different from GPT-4, the engagingness did not obtain performance gains from hierarchical decomposition. We conjecture this phenomenon

⁸We kept everything identical to our main experiments same data splits, same aggregator and decomposition setting, and permutation importance for attribution pruning, except we prompt Llama for evaluation scores to each sub-criteria.

⁹In these tables, we mark the relative gains from the best *overall* performing implementation, which may not always correspond to the best performer for a specific *aspect*. We aim to present an overall effect of HD-EVAL on Llama models.

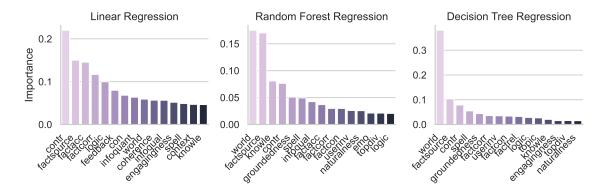


Figure 8: Explaiability on human preference estimation of HD-Eval, based on permutation importance (LR) and weights (Tree-Based implementations), on Topical-Chat.

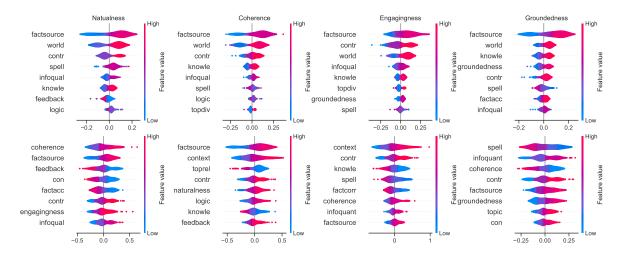


Figure 9: Explaiability on human preference estimation of HD-EVAL-RF and HD-EVAL-NN, based on shapley additive values, on Topical-Chat. A total count of 100 samples are randomly selected for attribution.

still, roots back into poorer instruction following the capability of smaller models, where they fail to understand finer-grained, detailed evaluation aspects, as they may receive less prior knowledge in these fields.

Similarly, HD-EVAL also empowers the human alignment in the evaluation of summarization quality, achieving significant gains for all 7B, 13B, and 70B variants, highlighting the universal applicability of HD-EVAL, especially when existing prompting-based methods all fall short on smaller models due to their weaker instruction following capability (Chiang and Lee, 2023; Shen et al., 2023).

Despite the gains, it is noteworthy to point out that these smaller LMs are not strong zero-shot evaluators so far. We believe a specialized and dedicated tuning (Gekhman et al., 2023) on instruction following in evaluation would be a promising aid and would pursue in future endeavors.

C Configuration Details

C.1 Algorithmic Formulation

For a concise understanding of HD-EVAL, we provide a formal algorithmic description in Algorithm 1.

C.2 Configurations

For hierarchical criteria decomposition, we consider a maximum of 3 layers across this study. Details on the decomposition process are listed below.

- 1) For the first layer, we adopt reference decomposition (multiple evaluation aspects) from human experts in the labeled data we apply.
- 2) For the second layer, we expand all nodes in layer 1, each to a maximum of 4 child. This is based on the assumption that the reference evaluation aspects designated by human experts are significant and demand further in-depth deliberate evaluation.

Algorithm 1 Iterative Alignment Training of HD-EVAL

Require: Large language model LLM, development set D, human labels $S \in \mathbb{R}^{|D| \cdot p}$, aggregator $f_{\theta}(\cdot)$, saliency function $g(\cdot)$, maximum hierarchical decomposition layer L, decomposition prompt template T_d , evaluation prompt template T_e , max decomposition child count k (for any arbitrary criteria).

Initialize: An empty $A: \{A_1, ..., A_L\}$ for storing fine-grained evaluation results at each hierarchy.

```
1: for iteration j in L do
       Initialize C_j as an empty set
 2:
       for c in C_D^j do
 3:
          // Criteria decomposition
 4:
          Obtain its decomposition as LLM(T_d, c) and add to C_j
 5:
       end for
 6:
       for sample d in D do
 7:
          for criteria c_i in C_i do
 8:
             // Fine-grained evaluation
 9:
             Obtain evaluation scores a_d^{j,i} \in \mathbb{R} with hierarchy-aware evaluation prompt T_e and LLM
10:
             Append the results a_d^{j,i} to cache A_d
11:
12:
13:
       end for
       // Human preference-guided aggregation Train proxy aggregator f_j:\mathbb{R}^{|\cup_r\leq jC_r|}\to\mathbb{R}^p over A and target S
14:
15:
       // Attribution pruning
16:
       Identify significant criteria in C_j to decompose at the next layer: C_D^{j+1} = \operatorname{argtop} k_{c \in C_j} [g(f_j(c))].
17:
18: end for
  Return: Hierarchical criteria decomposition \{C_1, ..., C_L\}, Finalized aggregator f_L
```

3) For the third layer, we apply attribution pruning as elaborated in the paper to select nodes (criteria) to further decompose.

C.3 Implementation

For GPT-4 in HD-EVAL, we sample with Temperature of 0.0 and Top-P of 1.0, returning a maximum of 32 tokens. Hierarchical criteria decomposition is performed with the Creative mode of Microsoft Bing Chat¹⁰, which is also powered by GPT-4.

All aggregators are implemented with the scikit-learn (Pedregosa et al., 2011) library. For DT and RF, we apply their default built-in parameters. For NN, we adopt a 3-layer shallow MLP architecture, with ReLU activation. Aggregators are trained to regress all decomposed criteria, to fit on a set of human-annotated evaluations as $f_{\theta}: \mathbb{R}^m \to \mathbb{R}^n$, where n denote human annotation count for a sample, and $m = \sum_{i=1}^L |\mathcal{C}_i|$ equals to the total count of decomposed criteria n1.

C.4 Licences

All large language models and human annotations applied throughout this study are publicly available, and properly cited in relevant sections of this paper. We acknowledge their contribution to advancing NLG research, and enlist the open-source licenses for artifacts applied in this study below:

- 1) LLama-2¹² models are licensed from Meta¹³.
- 2) SummEval¹⁴ is licensed under MIT.
- 3) Topical-Chat¹⁵ is licensed under Apache-2.0.
- 4) SFHOT, SFRES are licensed under MIT.

D Case Study on Ranking

In this section, we present a case study on leveraging HD-EVAL for ranking given multiple NLG candidates. We select the SummEval (Fabbri et al., 2021) benchmark, as it has multiple summaries for

¹⁰bing.com/chat

¹¹A separate aggregator is trained for evaluating groundedness of Topical-Chat, as it has different evaluation protocols and ranges from others.

¹²https://huggingface.co/meta-llama/ Llama-2-7b-chat-hf

¹³https://ai.meta.com/resources/
models-and-libraries/llama-downloads/

¹⁴https://github.com/Yale-LILY/SummEval

¹⁵https://github.com/alexa/Topical-Chat

Consusted Summons to a News Auticle	C	oherence	
Generated Summary to a News Article	Human	GPT-4	Ours
Paul merson has restarted his row with burnley on sunday . Townsend was brought on in the 83 rd minute for tottenham . Andros townsend scores england 's equaliser in their 1-1 friendly draw . Townsend hit a stunning equaliser for england against italy .	2.33	3.0	2.93
Paul merson has restarted his row with andros townsend after the tottenham midfielder was brought on with only seven minutes remaining in his team 's 0-0 draw with burnley on sunday . ' Paul merson had another dig at andros townsend after his appearance for tottenham against burnley . Townsend was brought on in the 83rd minute for tottenham as they drew 0-0 against burnley .	1.67	2.0	2.67
$Tottenham\ drew\ 0-0\ with\ Burnley\ at\ Turf\ Moor\ on\ Sunday\ .\ Andros\ Townsend\ was\ brought\ on\ in\ the\ 83rd\ minute\ for\ Tottenham\ .\ Paul\ Merson\ criticised\ Townsend\ 's\ call-up\ to\ the\ England\ squad\ last\ week\ .\ Townsend\ hit\ back\ at\ Merson\ on\ Twitter\ after\ scoring\ for\ England\ against\ Italy\ .$	4.00	2.0	3.29
Paul merson has restarted his row with andros townsend . The tottenham midfielder was brought on with only seven minutes remaining in his team 's 0-0 draw with burnley . Townsend was brought on in the 83rd minute for tottenham as they drew 0-0 with burnley .	3.33	3.0	3.34
Paul merson has restarted his row with andros townsend after the tottenham midfielder was brought on with only seven minutes remaining in his team 's 0-0 draw with burnley . Merson initially angered townsend for writing in his sky sports column that ' if andros townsend can get in (the england team) then it opens it up to anybody . ' Paul merson had another dig at andros townsend after his appearance for tottenham against burnley .	2.67	2.0	3.30
Paul merson has restarted his row with andros townsend after the tottenham midfielder was brought on with only seven minutes remaining in his team 's 0-0 draw with burnley on sunday . Townsend was brought on in the 83rd minute for tottenham as they drew 0-0 against burnley . Townsend hit back at merson on twitter after scoring for england against italy .	3.33	3.0	3.89
Paul merson has restarted his row with andros townsend after the tottenham midfielder was brought on with only seven minutes remaining in his team 's 0 - 0 draw with burnley on sunday . # rubberdub # 7minutes , ' merson put on twitter . Merson initially angered townsend for writing in his sky sports column that ' if andros townsend can get in (the england team) then it opens it up to anybody .	1.00	2.0	2.10
Ranking: Human (4, 5, 0, 1, 3, 1, 6) GPT-4 (0, 3, 3, 0, 3, 0, 3) HD-EVAL (4,	5, 3, 1, 2,	0, 6)	

Table 8: Case study on evaluating the coherence of summary (the corresponding article is omitted due to space)

a document from different NLG systems, which suits well for ranking them w.r.t quality. We primarily compare HD-EVAL with GPT-4 based evaluation (Liu et al., 2023).

We first calculate the exact match in ranking order on all samples (which is a very strict standard compared to Spearman rank correlation), and the accuracy of HD-EVAL is 36.7%, significantly higher than 24.8% of GPT-4 Eval. Performance gains can be sourced into multiple design improvements in HD-EVAL: 1) The hierarchical decomposition captures fine-grained multi-aspect details of candidate samples, being more comprehensive; 2) The aggregator improves the alignment to human judgements; And 3) more importantly, we provide a continuous score as output, rather than discrete judgements from prompting, which excels at distinguishing candidates of similar quality.

Furthermore, we present a case study on evaluating coherence of summary. As illustrated Table 8, GPT-4 is limited by ineffectiveness in distinguishing summary of similar quality, limited by

the discrete output from prompting, thus performs poorly in ranking. However, with human preference guided aggregation, HD-EVAL produces continuous evaluation scores, which largely improves the ranking.

E Comparison to Human Evaluation

In this section, we discuss the performance ceiling of automatic evaluation by studying the human performance in SummEval, which includes 3 annotations from human experts (representing human performance ceiling) and 5 annotation from Amazon MTurk Crowd-sourcing (representing average human performance).

As illustrated in Table 9, for human experts there are some discrepancies on the judgements of coherence and relevance, where HD-EVAL demonstrates similar performance, while their judgements on consistency are mostly concordant. Noteworthy, the average human performance (i.e., ratings from crowd-sourcers on Amazon MTurk) compared to experts is very poor, as no correlation is shown

	COH-r	COH- ho	CON-r	$\text{CON-}\rho$	FLU-r	FLU- ρ	$REL ext{-}r$	REL- ρ
HD-EVAL (Ours) - Average of Human	0.668	0.657	0.604	0.457	0.580	0.435	0.619	0.599
Expert1-Expert2	0.737	0.725	0.891	0.750	0.711	0.569	0.621	0.554
Expert1-Expert3	0.601	0.614	0.904	0.806	0.727	0.601	0.490	0.460
Expert2-Expert3	0.597	0.605	0.945	0.825	0.722	0.570	0.501	0.473
Average Human-Human corr.	0.645	0.648	0.913	0.794	0.720	0.580	0.537	0.496
Average MTurk-Expert corr.	0.003	0.009	-0.005	-0.025	0.044	0.019	0.065	0.090

Table 9: Expert-Expert, Expert-Human (MTurk) correlation performance on SummEval

between MTurk evaluation and expert evaluations. The high thresholds for qualified human evaluation further highlights the significance of HD-EVAL as a promising alternative.

F Discussions on Concurrent works

We discuss and highlight the improvements of our work over a concurrent work on decomposition (Saha et al., 2023):

- 1) Multi-granularity hierarchical decomposition. Saha et al. (2023) only decomposes a task into a single layer, while we propose a more comprehensive hierarchical decomposition to capture different levels of evaluation. Our ablations (Table 4) also show its superiority beyond single-layer decomposition.
- Introduction of Attribution pruning, where we objectively select and dynamically refine the decomposition, reducing the noise of criteria decomposition.
- 3) Explainable aggregation. Saha et al. (2023) feeds all results as a prompt to the LLM to obtain a final verdict. However, this does not address human preference and is also limited by the LLM's bias (due to LLM's preference in how to aggregate these results). In contrast, we apply white box aggregators that could be better post-hoc explained and controlled (Chapter 4).

G Listing of Prompts

G.1 Criteria Decomposition

During the Hierarchical Criteria Decomposition procedure in HD-EVAL, we decompose criteria into finer-grained ones by jointly drafting the finer-grained criteria and their definitions with LLMs. An example prompt template and use case on SummEval is illustrated in Figure 10. Note that the prompt provided here is an example, and one may freely adapt other prompting designs and methods,

as long as it accomplishes reasonable decomposi-

G.2 Hierarchy-Aware Evaluation

Below, we provide a complete example of the evaluation prompt templates applied for LLMs across this study, in Figure 11, 12, and 13. As illustrated in these figures, to preserve the hierarchical information, we prompt LLMs with both the parent criteria as well as the child criteria, while detailing the child criteria with a detailed definition.

H Case Study on Criteria Decomposition

In this section, we present a complete case study on the criteria decomposition process of HD-EVAL. Specifically, we provide examples of all evaluation domains in this study, as illustrated in Table 10, 11 and 12. As demonstrated in these tables, we observe HD-EVAL is capable of hierarchically decomposing evaluation criteria into finer-grained ones and capable of generating a definition alongside to further elaborate it.

A) Generic template for Hierarchical Criteria Decomposition

I would like to perform automatic evaluation on quality of [Evaluation Task].

[Backgrounds and Definitions of Evaluation Task].

I would like to to evaluate [List of Criteria to Decompose].

Please give me around [Desired Child Count] fine-grained evaluation critics to evaluate them. I want to obtain a final comprehensive evaluation based on an overall aggregation on fine-grained metrics. With the fine-grained metrics, I can better dispatch the evaluation task to different workers and make a better overall efficiency and accuracy.

B) An example use case for SummEval

I would like to perform automatic evaluation on quality of text summarization.

A text summarization is a shorter passage that encompasses the key details of original article but much shorter.

I would like to to evaluate its coherence, consistency, fluency, and relevance.

Please give me around 10-15 fine-grained evaluation critics to evaluate them. I want to obtain a final comprehensive evaluation based on an overall aggregation on fine-grained metrics. With the fine-grained metrics, I can better dispatch the evaluation task to different workers and make a better overall efficiency and accuracy.

Figure 10: Prompt for Hierarchical Criteria Decomposition in HD-EVAL. We include a generic template for criteria decomposition, as well as an actual example for SummEval.

Instructions

You will be given the conversation history between two individuals, its corresponding fact, and one potential response for the next turn in the conversation.

Please evaluate the [Parent Criteria] of the given response to the conversation.

Specifically, to evaluate [Parent Criteria], we would like you to score the given response on the following metric: [Child Criteria]: [Definition of Child Criteria]

Please return your score on the above metric in the scale of 1 to 5, with 1 being the lowest.

Example

[Sample to be evaluated]

Evaluation

Now, please evaluate the [Parent Criteria] of the provided response. (on a scale of 1-5, with 1 being the lowest). Please carefully read the conversation history, corresponding fact, generated response, and evaluate the sentence using the metric [Child Criteria]. Please first return your score, and then provide your reasoning for the score.

Score (1-5):

Figure 11: Hierarchy-Aware Evaluation Prompts for Topical-Chat.

```
## Instructions

We would like to score the following summary of a news article on its [Parent Criteria].

Specifically, to evaluate [Parent Criteria], we would like you to score the given response on the following metric: [Child Criteria]: [Definition of Child Criteria]

Please return your score on the above metric in the scale of 1 to 5, with 1 being the lowest.

## Example
[Sample to be evaluated]

## Evaluation

Now, please evaluate the [Parent Criteria] of the provided response. (on a scale of 1-5, with 1 being the lowest). Please carefully read the conversation history, corresponding fact, generated response, and evaluate the sentence using the metric [Child Criteria]. Please first return your score, and then provide your reasoning for the score.

Score (1-5):
```

Figure 12: Hierarchy-Aware Evaluation Prompts for SummEval.

```
## Instructions
We would like to evaluate the [Parent Criteria] of data-to-text, a natural language sentence generated according to a structured data expression.

Specifically, to evaluate [Parent Criteria], we would like you to score the given response on the following metric: [Child Criteria]: [Definition of Child Criteria]
Please return your score on the above metric in the scale of 1 to 5, with 1 being the lowest.

## Example
[Sample to be evaluated]

## Evaluation
Now, please evaluate the [Parent Criteria] of the provided response. (on a scale of 1-5, with 1 being the lowest). Please carefully read the conversation history, corresponding fact, generated response, and evaluate the sentence using the metric [Child Criteria]. Please first return your score, and then provide your reasoning for the score.

Score (1-5):
```

Figure 13: Hierarchy-Aware Evaluation Prompts for Data-to-text tasks.

Criteria	Criteria Decomposition and Definition
	Layer 2 Decomposition
gram	Grammar and syntax: The response should follow the rules of grammar and syntax, without any ungrammatical or awkwar constructions.
spell div	Spelling and punctuation: The response should have correct spelling and punctuation, without any typos or errors. Lexical choice and diversity: The response should use appropriate and varied words, without any repetition or misuse ovcabulary.
topic	Topic relevance: The response should be relevant to the topic of the dialogue.
logic	Logical flow: The response should have a logical flow of ideas, without any abrupt changes in topic or logic.
context	Context consistency: The response should be consistent with the context of the dialogue.
contr	Content richness: The response should provide rich and useful content, without any generic or vague statements.
emo	Emotional engagement: The response should be emotionally engaging, without any emotionally inappropriate statement
feedback	Feedback: The responsiveness and attentiveness of the dialogues to the user's input and feedback.
userinv	User involvement: The response should involve the user in the dialogue, without any one-sided or self-centered statement
factcon	Factual consistency: The response should be factually consistent, without any factual errors or contradictions.
factacc	Factual accuracy: The response should be factually accurate, without any without any false or misleading information.
knowle	Knowledge: The plausibility and reasonableness of the knowledge in the dialogues.
con	Consistency: The response should be consistent with the user's input and feedback.
world	World knowledge: The response should demonstrate knowledge of the world, without any statements that are inconsiste with the real world.
	Layer 3 Decomposition
infoquant	Information quantity: The response shoulf convey adequate information, without being too brief or too verbose.
infoqual	Information quality: The response should provide accurate, reliable, and credible content, and supported by evidence sources.
topdiv	Topic diversity: The response should adequate cover topics of dialogue history, without any repetition or narrow focus.
toprel	Topic relevance: The response should match the user's query and dialogue context, without any inconsistent or off-top statements.
spcorr	Spelling correctness: The response should have correct spelling, without any typos or errors.
puncorr	Punctuation correctness: The response should have correct punctuation, without any missing or incorrect punctuation.
factcorr	Factual correctness: The response should be factually correct, without any false or misleading information.
factsource	Factual source: The response should be supported by reliable and credible evidence or sources, without any unsupported information or hallucinations.
factrel	Factual relevance: The response should be relevant to the user's query and dialogue context, being helpful instead distracting
length	Length: The response should be of adequate length, without being too brief or too verbose.
tone	Tone: The response should be polite, friendly, and empathetic, without any rude or offensive statements.
engage	Engagement: The response should be engaging and encourage further interaction, without any generic or vague statemen

Table 10: A complete case study for criteria decomposition on Topical-Chat.

Criteria	Criteria Decomposition and Definition
	Layer 2 Decomposition
ord	Sentence ordering: how well the sentences in the summary follow a natural and logical order.
struc	Discourse structure: how well the summary uses discourse markers (such as however, therefore, etc.) to indicate the relations between sentences.
focus	Topic focus: how well the summary maintains a consistent topic throughout.
fact	Factuality: how well the summary preserves the factual information from the original article without introducing errors or distortions.
entcon	Entity consistency: how well the summary uses consistent names and references for entities (such as people, places, etc.) across sentences.
tmpcon	Temporal consistency: how well the summary uses consistent tense and aspect for events across sentences.
gram	Grammar: how well the summary use appropriate vocabulary, syntax and punctuation, and convey the main information and meaning of the article, without grammatical errors.
engage	Engagingness: how well the summary is engaging and interesting to read.
read	Readability: how well the summary is easy to read and understand by humans, without errors or awkward expressions.
cov	Coverage: how well the summary includes all or most of the important information from the original article.
red	Redundancy: how well the summary avoids repeating information that has already been mentioned or implied.
nov	Novelty: how well the summary introduces new information that is not explicitly stated in the original article but can be inferred or deduced.
	Layer 3 Decomposition
vocab	Vocabulary: how well the summary uses appropriate vocabulary and expressions, without mis-spelling.
syntax	Syntax: how well the summary uses appropriate sentence structure and word order.
punc	Punctuation: how well the summary uses appropriate punctuation.
len	Length and form: how well the summary is of appropriate length and form to encourage the readers, without being too brief of overly redundant.
smooth	Smoothness: how well the summary is smooth and natural to read, without awkward expressions.
logic	Logic: how well the summary is logical and coherent, without abrupt changes in topic or meaning. A good summary should accurately reflect the logical structure of the original article.
form	Form and genre: how well the summary is of appropriate form and genre to encourage the readers, without being a stack of bullet points.
clarity	Clarity: how well the summary is clear and easy to understand, without ambiguity or confusion.
nat	Naturalness: how well the summary is natural and fluent to read, without awkward transitions or wording.

Table 11: A complete case study for criteria decomposition on SummEval.

Criteria	Criteria Decomposition and Definition						
	Layer 2 Decomposition						
cov	Coverage: how well the text includes all or most of the important information from the data experssion.						
prec	prec Precision: how accurate and faithful is the text to the data expression.						
rel	Relevance: how relevant and salient is the information in the text to the data expression.						
gram	Grammaticality: How well does the text follow the rules of grammar and syntax?						
read	Readability: How easy is it to read and understand the text?						
sty	Style: How well does the text follow the style of the data expression?						
	Layer 3 Decomposition						
datacmp	Data completeness: The proportion of data elements that are mentioned in the text.						
datacrr	Data correctness: The accuracy of the information in the text compared to the data.						
datared	Data redundancy: The absence of repeated or unnecessary information in the text.						
lec	Lexical correctness: The appropriateness and diversity of the words and phrases used in the text.						
num	Numerical correctness: The clarity and accuracy of the numerical values and units in the text.						
ref	Reference correctness: The accuracy and consistency of the references to entities in the text.						
contsel	Content selection: The selection and ordering of the most important and relevant information from the data expression.						
contorg	Content organization: The coherence and organization of the information in the text.						
contadp	Content adaptation: The adaptation of the information in the text to the target audience.						
syn	Syntactic correctness: The correctness of the syntactic structure of the text.						
punc	Punctuation correctness: The correctness of the punctuation in the text.						
clar	Clarity: The simplicity and directness of the language and expressions in the text.						
flu	Fluency: The smoothness and naturalness of the flow and rhythm of the text.						

Table 12: A complete case study for criteria decomposition on Data-to-Text tasks.