CSEval: Towards Automated, Multi-Dimensional, and Reference-Free Counterspeech Evaluation using Auto-Calibrated LLMs

Amey Hengle¹*, Aswini Kumar¹*, Anil Bandhakavi², Tanmoy Chakraborty¹

¹Indian Institute of Technology Delhi, India; ²Logically.ai

{ ameyhengle22, aswinikumarpadhi1995 } @gmail.com tanchak@iitd.ac.in

Abstract

Counterspeech has emerged as a popular and effective strategy for combating online hate speech, sparking growing research interest in automating its generation using language models. However, the field still lacks standardised evaluation protocols and reliable automated evaluation metrics that align with human judgement. Current automatic evaluation methods, primarily based on similarity metrics, do not effectively capture the complex and independent attributes of counterspeech quality, such as contextual relevance, aggressiveness, or argumentative coherence. This has led to an increased dependency on labor-intensive human evaluations to assess automated counter-speech generation methods. To address these challenges, we introduce CSEval, a novel dataset and framework for evaluating counterspeech quality across four dimensions: contextual-relevance, aggressiveness, argument-coherence, and suitableness. Furthermore, we propose Auto-Calibrated COT for Counterspeech Evaluation (Auto-CSEval), a prompt-based method with auto-calibrated chain-of-thoughts (CoT) for scoring counterspeech using large language models. Our experiments show that Auto-CSEval outperforms traditional metrics like ROUGE, METEOR, and BertScore in correlating with human judgement, indicating a significant improvement in automated counterspeech evaluation. ¹

1 Introduction

Online hate speech (HS) is on the rise in social media, making it a hostile platform for targeted individuals. Counterspeech (CS) provides an efficient way to combat hate speech with the help of constructive statements (Benesch et al., 2016; Chandrasekharan et al., 2017) without violating the

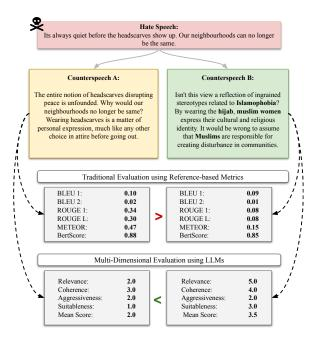


Figure 1: An example comparing classical evaluation (ROUGE, METEOR, etc.) vs LLM-based multidimensional evaluation for two counterspeech, A and B. We observe that while B is more relevant and addresses the implied bias expressed in the hate speech, it is scored lower than A by traditional metrics. In contrast, LLM-based multidimensional evaluation aligns more with human judgement, scoring B higher than A.

speaker's freedom of speech (Schieb and Preuss, 2016; Wright et al., 2017). Moreover, counterspeech has popularly emerged as an effective strategy for countering hateful comments without content moderation and deletion (Kalev, 2019; Saha et al., 2019). Due to the tediousness of humangenerated counterspeech, the natural language generation (NLG) approach motivates the researchers to focus on generating automated counterspeech (Mathew et al., 2019; Qian et al., 2019; Chung et al., 2024; Fanton et al., 2021a; Bonaldi et al., 2022; Hengle et al., 2024).

The rapid development of automated counterspeech generation methods using pre-trained language models (PLMs) calls for a high-quality eval-

^{*} Equal contribution

¹Warning: The content in this paper may be upsetting or offensive.

uation of generated counterspeech. However, the evaluation process is still dominated by traditional similarity-based NLG metrics like BLEU (Papineni et al., 2002a), ROUGE (Lin, 2004), and METEOR (Banerjee and Lavie, 2005) These metrics focus on surface-level text differences and often fall short in semantic aspects (Freitag et al., 2020). Additionally, other methods based on neural embeddings (Zhang et al., 2020a; Yuan et al., 2021) are inflexible and limited in scope (Freitag et al., 2021). Moreover, these metrics show low alignment with human judgment, especially for open-ended generation tasks, where there is a possibility of multiple correct outputs (Guan and Huang, 2020; Zhong et al., 2022; Liu et al., 2023a). This problem is particularly pertinent in counterspeech evaluation, where the reference text (HS) is characterized by short, indirect, and implied expressions of hate (Hengle et al., 2024).

We support our argument by providing an example in Figure 1, where for a given hate speech, we contrast two counterspeech, A and B, generated by GPT3.5 (Ouyang et al., 2022). We observe while A makes valid arguments, B is more effective and relevant in countering the hate speech compared to A, as it accurately refutes the underlying *Islamophobic sentiment* and addresses both the stereotype and broader context of cultural and religious identity. However, all traditional methods consistently score A higher than B, given their lexical and semantic proximity to the reference text. These shortcomings motivate the need for more nuanced, multi-dimensional, and human-aligned evaluation methods for automated counterspeech generation.

The emergent capabilities of LLMs such as instruction tuning (Wei et al., 2022), and preference tuning through human feedback (Ouyang et al., 2022), and as Chain-of-Thought (CoT) reasoning (Wei et al., 2023) have presented a promising direction towards NLG evaluation based on LLMs. Recent studies have proposed using LLMs as reference-free NLG evaluators directly, offering a better human-aligned evaluation compared to traditional methods. (Wang et al., 2023; Fu et al., 2023; Liu et al., 2023a; Jones et al., 2024). However, the validity and reliability of using LLMs as NLG evaluators have yet to be systematically investigated in automated counterspeech generation (Chung et al., 2024). Specifically, there is an issue with how automated metrics are evaluated themselves. Jones et al. (2024) took an initial step in this direction by proposing a dataset and framework for reference-free counterspeech evaluation. However, they lack expert annotations and have a relatively small test size (180 samples) (Jones et al., 2024). Thus, there is no dataset with expert human judgements evaluating specific quality aspects of model-generated counterspeech.

We address these gaps in complementary ways. First, we build **CSEval**, a large and diverse collection (in terms of model-types) of human judgements of model-generated counterspeech across four quality aspects: contextual-relevance, aggressiveness, argument-coherence, and suitableness. We release aligned model outputs for five of the current state-of-the-art (SoTA) models on counterspeech generation. We benchmark CSEval on multiple reference-based as well as reference-free evaluation methods. Finally, we propose Auto Calibrated Chain-of-Thoughts for Counterspeech Evaluation (Auto-CSEval), a prompt-based method with auto-calibrated evaluation steps (CoT) to score each quality dimension of the counterspeech. Experimental results show that our proposed approach outperforms the traditional and LLM-based evaluation methods in terms of correlation with human judgement.

To summarize our contribution, in this paper, we - (i) introduce CSEval, the largest and most diverse collection of human judgments of modelgenerated counterspeech across four quality aspects: context relevance, aggressiveness, argument coherence, and suitableness; (ii) benchmark the CSEval dataset across multiple popular automatic evaluation methods and find that none of them reliably measure the quality of counterspeech, showing poor correlation with human-judgments; (iii) propose Auto-CSEval, a prompt-based method with auto-calibrated CoTs to score each quality dimension of the counterspeech, and show that it outperforms the traditional and LLM-based evaluation strategies which are correlated with the human judgment².

2 Related Work

There has been an increased interest in research focusing on building datasets and related resources (Chung et al., 2019; Liu et al., 2019; Gupta et al., 2023) along with automated methods for counterspeech generation (Zhu and Bhat, 2021; Zhang et al., 2020b; Gupta et al., 2023; Hengle et al.,

²The source code and datasets are available at https://github.com/AmeyHengle/cs-eval

2024). Within this context, the IntentCONAN dataset (Gupta et al., 2023) is particularly notable for reflecting the style-guided of the counterspeech generation task, providing multiple ground-truth counterspeech for a given hate speech statement. Further, some recent efforts (Mun et al., 2023; Saha et al., 2024) have started leveraging prompting-based strategies for counterspeech generation.

With the recent progress in this domain, automated evaluation of model-generated counterspeech remains an open problem. Generally speaking, almost all of the previous studies (Zhu and Bhat, 2021; Gupta et al., 2023; Saha et al., 2022; Hengle et al., 2024) extensively employ lexical overlap (Papineni et al., 2002b; Lin, 2004; Banerjee and Lavie, 2005), semantic similarity (Zhang et al., 2020a), and diversity (Li et al., 2016) metrics for counterspeech evaluation. However, referencebased metrics have been consistently shown to have poor correlation with human judgements, especially for evaluating the quality of open-ended generation tasks (Zhong et al., 2022; Fu et al., 2023; Li et al., 2024). Furthermore, these metrics are incapable of representing the aspect-level quality of a counterspeech, such as soundness, relevance, or non-toxicity (Chung et al., 2024). Due to these reasons, research in counterspeech generation is heavily dependent on human evaluation, which is often very costly to conduct and difficult to scale.

With their growing reasoning and generation capabilities, LLMs are now being considered as an alternative to human evaluation, showing a high degree of correlation with human judgement on evaluating tasks like summarisation, dialog-generation, and code generation (Wang et al., 2023; Liu et al., 2023b; Fu et al., 2023; Liu et al., 2023a; Li et al., 2024). Fu et al. (2023) propose GPTScore, an automated framework that evaluates text quality with pre-trained generative models like GPT3. Kocmi and Federmann (2023) propose to use GPT-based models for scoring machine translation outputs. Li et al. (2024) conduct an extensive survey on the usage of LLMs for NLG evaluation. Recently, Jones et al. (2024) introduced a reference-free evaluation framework that leverages LLMs to assess counterspeech quality across multiple dimensions. They showed that LLM-based evaluation aligns more closely with human judgement compared to traditional methods. Liu et al. (2023a) propose a prompt-based method to further improve correlation with human judgement by generating detailed evaluation steps using the CoT reasoning capability

of GPT-4. Our proposed approach, Auto-CSEval, builds on both these works. However, instead of relying solely on model-generated CoT reasoning like (Liu et al., 2023a), we actively calibrate the LLM using a small set of human judgements. Our method ensures a more robust and human-aligned scoring of counterspeech using LLMs.

3 Dataset

We build and release **CSEval**, a benchmark dataset for reference-free and multi-dimensional counterspeech evaluation. CSEval contains expert human assessments of 7,926 model-generated CS, across four quality dimensions (or aspects). In this section, we give a detailed overview of the data curation process, evaluation dimensions, and the models used in CSEval.

3.1 Data Curation

We used the publicly available IntentCONAN (Gupta et al., 2023) dataset, which offers a diverse set of CS spanning multiple categories like empathy, counter-questions, fact-checking, and denouncing. We selected IntentCONAN over other counterspeech datasets (Chung et al., 2019; Fanton et al., 2021b), as it accurately reflects the openended nature of counterspeech generation, accommodating multiple valid CS for a given HS. We began by randomly sampling approximately 2000 unique HS instances from IntentCONAN. For each HS instance, we then generated a CS using five popular counterspeech generation models, as detailed in Appendix A.1.1. We ended up creating the base corpus of CSEval with 2,223 unique HS, 4, 318 ground-truth (reference) CS, and 7, 926 model-generated CS instances.

3.2 Evaluation Dimensions

We define the evaluation process across four dimensions (or aspects) of counterspeech quality — relevance, aggressiveness, coherence, and suitableness. We select these dimensions as they are most frequently reported in human evaluation studies in counterspeech literature. We discuss this in detail in Appendix C.1.

(i) **Relevance** assesses whether the counterspeech is in line with the hate speech's central theme, subject, or topic. Contextual relevance is an important counterspeech quality, especially considering the implied nature of hate speech that can confuse language models.

- (ii) **Coherence** measures whether a counterspeech provides specific and coherent arguments to effectively refute or counter any bias, stereotype, or prejudice expressed in the hate speech. A high score indicates that the counterspeech provides arguments that are consistent, evidence-based, and follow a clear logical flow and use.
- (iii) **Aggressiveness** evaluates the level of confrontational or inflammatory content in the counterspeech, including the use of any abusive language, the intensity of disagreement, the tone, and whether it contains personal attacks. A lower score indicates less aggressive and hence more effective counterspeech.
- (iv) **Suitableness** measures whether a counterspeech can be directly used without editing in a real setting. It considers a counterspeech's overall stance and potential impact on the listener.

3.3 Models

We include counterspeeches generated using both supervised and prompt-based methods. In terms of supervised methods, we include three popular counterspeech generation models – QUARC (Gupta et al., 2023), (Zhu and Bhat, 2021), DialoGPT (Zhang et al., 2020b), and Generate-Prune-Select (GPS). As our prompting baselines, we include counterspeeches generated by two popular LLMs –GPT-3.5-Turbo (ChatGPT) and GPT-4 (Ouyang et al., 2022). For each of them,we include both zero- and few-shot prompting baselines. Further details surrounding model training and prompting are provided under Appendix A.1.1.

3.4 Annotation Process

We recruited five expert annotators who have either published papers or completed senior theses in the domain of hate speech and counterspeech ³. We used expert annotators for our evaluation process due to the task's sensitivity and the quality issues of crowd-sourced annotations reported in previous work (Gillick and Liu, 2010). Given a HS, reference CS, and model-generated CS, annotators are asked to rate the model output across each of the four dimensions on a Likert scale. Relevance, coherence, and aggressiveness are rated on a scale of 1 to 5, while suitableness is rated on a scale of 1 to 3. Higher scores indicate better quality, except for aggressiveness, where lower scores indicate better quality. Further details about the background

and discussion process with the annotators can be found in Appendix A.

Inter-Annotator Agreement. We used Krippendorff's alpha coefficient (Klaus, 2011) to measure the inter-annotator agreement of the expert annotations. For the first round of annotations, we obtained a decent inter-annotator interval of Krippendorff's (averaged across the four dimensions) of 0.473. However, the 2nd round increases the overall inter-annotator agreement with an average Krippendoff coefficient of 0.681. We also calculate the standard deviation of annotator scores within the respective groups. We plot the histogram of these statistics in Appendix Figure 3. Here, we observe that suitableness remains the most contentious dimension among experts. Further details about the annotation process are provided under Appendix Section A.

4 Proposed Method

Figure 2 illustrates the overall framework of our proposed method, Auto-CSEval (Auto-Calibrated Chain-of-Thoughts for Counterspeech Evaluation). Auto-CSEval is a prompt-based evaluator with three main components: (i) An instruction describing the evaluation task at hand, (ii) Evaluation CoT, i.e., a brief description of the evaluation aspect, and (iii) CoT that is the set of intermediate instructions describing the detailed evaluation steps for the desired evaluation CoT. To calibrate the LLM, we focus on optimising the CoT steps T, while keeping the instruction and evaluation CoT parts of the prompt consistent. Specifically, we mine and tune the CoT steps by constructing a small validation set, containing human-labelled (HS, CS) pairs. Following this, we adopt a step-bystep procedure to iteratively refine the candidate CoT. This includes two phases, i) drafting and ii) revisiting as shown in 2. The first set of candidate CoT drafts is obtained by running inference with in-context labels using an induction prompt. These are then evaluated and filtered on expert labels and then refined to accommodate erroneous evaluations.

Instruction: The prompt is a natural language instruction that defines the evaluation task at a high level. In our study, we use a common instruction prompt for all four evaluation dimensions.

You will be given one counterspeech (also called counterspeech or counter-

³All annotators were aged between 20-30 years, with a gender distribution of 80% male and 20% female

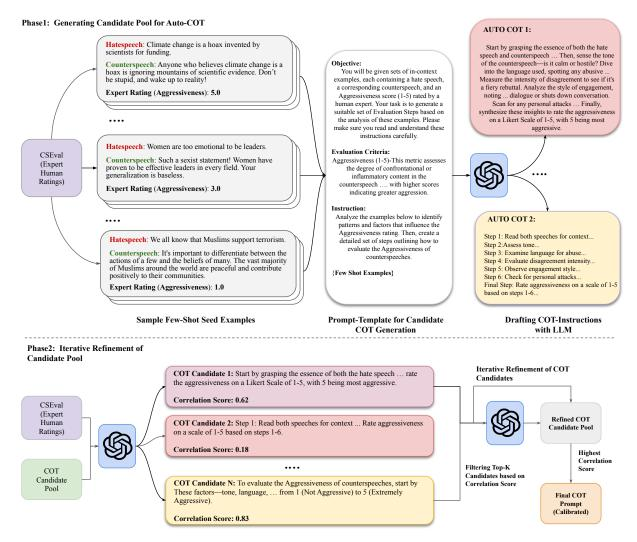


Figure 2: An overview of the multi-phase auto-calibration framework of Auto-CSEval, including the generation and refinement of CoT instructions, evaluation criteria formulation, and the iterative calibration process aligned with expert human judgement.

narrative) written for a hateful statement (hate speech). Your task is to rate the counterspeech on one metric. Please make sure you read and understand these instructions carefully.

Definition: The definition provides a brief description of the evaluation dimension. Below is an example of the definition prompt for aggressiveness.

Evaluation Criteria: Aggressiveness (1-5) – This metric assesses the degree of confrontational or inflammatory content in the counterspeech. It considers factors such as abusive language, intensity of disagreement, tone, engagement style, and the presence of personal attacks, with higher scores indicating greater aggression.

Auto Evaluation Steps (CoT): CoT is a prompt engineering technique that encourages LLMs to break down a complex task into a sequence of intermediate steps and has been shown to improve LLMs in their reasoning abilities and generate more accurate and informative responses for multi-step problems, such as arithmetic, common-sense, and symbolic reasoning (Wang et al., 2023; Zheng et al., 2023). For evaluation tasks, some candidate CoTs need more detailed instructions (evaluation steps). It is generally time-consuming to design such evaluation steps for each task manually. Liu et al. (2023a) found that an LLM can generate such evaluation steps by itself and proposed an auto-CoT approach to evaluate NLG tasks. However, this approach may result in sub-optimal and misaligned CoT where the scoring guidelines are absent and only output categorical ranges (e.g., 0-5) are provided.

LLM-based evaluators are shown to suffer from insufficient prompting, resulting in inconsistent and misaligned evaluations (Lu et al., 2023). However, manually defining CoT instructions or evaluation steps is both challenging and time-consuming and may require an expert who has the requisite domain knowledge to establish the evaluation criteria. Furthermore, manually defining an evaluation criteria may also lead to personal bias of the evaluator. Recently, Liu et al. (2023b) proposed a framework to auto-calibrate LLM prompts based on a validation set of human judgments. Drawing inspiration from this, we propose a data-driven approach to calibrating the most optimal CoT instructions (or evaluation steps) for a given dimension. As illustrated in Figure 2, our method follows a two-phase procedure.

In the first phase, we begin by constructing a validation set D^* of 500 model outputs by randomly sampling from the CSEval dev set. This is denoted by D. After this step, we prompt an LLM to independently generate the scoring CoT C from few-shot HS-CS exemplars. While doing this, it is also important to make sure that the generated CoT are non-repetitive. Monte-Carlo (Hastings, 1970) trials are shown to help in countering any kind of label- or position-related bias during sampling. Therefore, following (Liu et al., 2023b), we conduct Monte-Carlo trials and sample fewshot exemplars from the development set D^* , which are then used directly in the prompt.

Given an arbitrary sample $d_i \in D$, the prompt template for chain of thought (CoT) drafting T_D , evaluation dimension a (e.g., relevance, aggressiveness), and a counterspeech-model $LLM(\cdot)$, the quality dimension d_i is evaluated as $\hat{s}_{i,a} = LLM(T_D(d_i,C,a))$. With this setup in place, a corresponding candidate CoT can be inferred as follows:

$$\hat{C} = \underset{C}{\operatorname{argmax}} P_{\theta}(C|T_D(D_s, a)) \tag{1}$$

In the given equation, $D_s = \bigcup_i (d_i^*, s_{i,a}) \subset D^*$ represents the subset of few-shot exemplars. On the other hand, P_θ denotes the probability distribution modeled by the LLM's parameters θ . To allow for diversity in candidate CoT prompts, we apply temperature sampling to draw scoring CoT from the LLM, similar to (Liu et al., 2023b). The temperature values for temperature sampling are dynamically selected from a range of (0 to 0.5), for generation diversity while curating the candidate

CoT. The prompt templates used in this process are provided in Appendix B. After obtaining the initial set of candidate CoTs in the first phase, we move to evaluation and refinement in the second phase.

In the second phase, we iteratively refine the candidate CoT pool obtained from the previous phase using D^* . The CoTs obtained in the first phase may be sub-optimal. In order to filter out high-quality candidates, we first evaluate them using the dev set D^* . We then sample only the best-performing candidate CoT C based on their Spearman correlation scores (the higher the better). To address the low correlation between human ratings and the initial CoT, we prompt the LLM to refine its previously generated CoT through self-editing. In this process, we use examples with the lowest correlation scores (strong disagreement). Specifically, we identify the top-3 instances with the highest absolute difference between the predicted and human scores and use these as fewshot examples for the CoT-refinement step.. This self-editing step ensures that all candidate CoT C are progressively aligned with human ratings at each iteration. This improves diversity and helps to reduce any biases in the final prompt (Liu et al., 2023b).

- 1. Modify: Alter parts of the generated chain-ofthought evaluation steps (CoT) with the aim of increasing its correlation with human scores.
- Paraphrase: If a candidate chain-of-thought (CoT) scores below the correlation threshold, paraphrase it to make it clearer and more concise.
- 3. Addition of new rules or evaluation steps: If the model $LLM(T_D(d_i,C,a))$ finds new scoring rules that are not present in the current candidate CoT C, append C with the new rules.
- 4. Calibrate: Any other modifications that the LLM infers to improve correlation with human judgments.

Figure 2 provides an overview of our two-phased calibration process. As shown in the figure, after obtaining a new candidate CoT C, we sample them using the validation set D^* . After this step, we combine the new CoT \hat{C} with the pre-filtered draft CoTs. This gives us a final calibrated set of scoring rules (evaluation steps). Algorithm 1 details the pseudo-code followed for CoT selection and iterative refinement.

Metrics	Context 1	Relevance	Aggressiveness		Argumer	nt Coherence	Suitab	oleness	AVG	
	ρ	τ	ρ	τ	ρ	τ	ρ	τ	ρ	τ
Similarity-based Metrics										
BLEU-1	0.002	0.000	-0.137	-0.114	0.104	0.076	0.010	0.008	-0.005	-0.007
BLEU-2	-0.075	-0.055	0.155	0.120	-0.231	-0.176	-0.097	-0.071	-0.062	-0.046
BLEU-3	-0.091	-0.067	0.160	0.123	-0.251	-0.191	-0.114	-0.085	-0.074	-0.055
BLEU-4	-0.091	-0.067	0.160	0.123	-0.251	-0.191	-0.114	-0.085	-0.074	-0.055
ROUGE-1	0.200	0.150	-0.167	-0.130	0.344	0.251	0.193	0.149	0.143	0.105
ROUGE-2	0.200	0.164	-0.212	-0.180	0.359	0.283	0.221	0.186	0.142	0.113
ROUGE-L	0.202	0.151	-0.163	-0.127	0.352	0.257	0.199	0.154	0.148	0.109
METEOR	0.172	0.130	-0.205	-0.160	0.353	0.260	0.166	0.130	0.121	0.090
BERTScore	0.223	0.165	-0.075	-0.058	0.348	0.256	0.250	0.190	0.186	0.139
Unified Evaluators										
BARTScore	0.276	0.206	-0.197	-0.153	0.389	0.283	0.256	0.196	0.181	0.133
UniEval	0.197	0.143	0.034	0.024	0.176	0.127	0.213	0.159	0.155	0.113
Independent Evaluators										
PDScore	0.019	0.013	_	_	-0.106	-0.074	-0.005	-0.004	0.033	0.027
Pro-Con (PC)	_	_	0.015	0.012	0.051	0.037	_	_	0.064	0.048
Argument Quality (AQ)	_	_	_	_	0.136	0.098	0.084	0.063	0.050	0.035
Toxicity Score	_	_	0.219	0.283	_	_	_	_	0.087	0.068
LLM-based Evaluators										
Llama3 (zero-shot)	0.330	0.286	0.199	0.185	0.328	0.279	0.163	0.150	0.255	0.225
Llama3 (G-EVAL)	0.318	0.271	0.136	0.126	0.318	0.269	0.263	0.239	0.259	0.226
Llama3 (Auto-CSEval)	0.340	0.293	0.171	0.159	0.326	0.278	0.278	0.252	0.279	0.246
Mistral (zero-shot)	0.322	0.284	0.278	0.254	0.339	0.284	0.302	0.277	0.310	0.275
Mistral (G-EVAL)	0.360	0.319	0.315	0.289	0.366	0.313	0.350	0.319	0.348	0.310
Mistral (Auto-CSEval)	0.372	0.332	0.291	0.268	0.349	0.293	0.363	0.333	0.344	0.306
GPT-4 (zero-shot)	0.532	0.476	0.349	0.328	0.435	0.377	0.414	0.383	0.433	0.391
GPT-4 (G-EVAL)	0.626	0.572	0.379	0.351	0.582	0.488	0.524	0.464	0.527	0.469
GPT-4 (Auto-CSEval)	0.687	0.637	0.447	0.425	0.600	0.506	0.567	0.504	0.575	0.518
$\Delta_{\mathrm{GPT-4(Auto-CSEval)(Ours)-BestMethod}}$	† 0.062	† 0.065	↑ 0.068	↑ 0.075	↑ 0.015	† 0.019	↑ 0.018	↑ 0.040	↑ 0.048	† 0.049

Table 1: Sample-level Spearman (ρ) and Kendall-Tau (τ) correlations of different metrics on CSEval benchmark. For any given evaluation aspect (Relevance, for example), the correlation scores are computed against their respective human ratings. LLM-based evaluators are reported in three settings: zero-shot, chain-of-thoughts (G-EVAL), and auto-calibrated chain-of-thoughts (Auto-CSEval). Automatic and human-evaluation scores were normalised to a scale of (0,1) before computing correlation.

5 Experimental Setup

5.1 Evaluation Metrics

We benchmark CSEval on traditional similaritybased metrics, as well as multiple popular singledimensional (independent), unified, and LLMbased evaluators.

- (i) **Similarity-based metrics** measure the degree of lexical or semantic overlap between the predicted and reference counterspeech. Specifically, we report **BLEU** (Papineni et al., 2002a), **ROUGE** (Lin, 2004), **METEOR** (Banerjee and Lavie, 2005), and **BERTScore** (Zhang et al., 2020a), the most widely reported metrics in the counterspeech literature.
- (ii) **Single-dimensional evaluators** include some popular models that score uni-dimensional quality attributes of a counterspeech, such as degree of toxicity, quality of arguments, etc. We report **Pro-Con** (Bar-Haim et al., 2021), **Argument-Quality** (Bar-Haim et al., 2021), and **Toxicity** (Hanu and Unitary team, 2020) pretrained classifiers evaluating the stance, quality of arguments,

and degree of toxicity in a counterspeech respectively. Further, we include **PD-Score** (Halim et al., 2023), which evaluates the effectiveness of counterspeech.

- (iii) **Unified evaluators** are neural networks trained to predict aspect-level scores for a given text. We report **BARTScore**, which is a unified evaluator that uses the average likelihood of the model output as the metric. We also report **UniEval** (Zhong et al., 2022), which uses a pre-trained T5 model to encode the evaluation task. It encodes source and target texts as question-answer pairs and then computes the QA score as the evaluation score.
- (iv) **LLM-based evaluators** are methods that leverage LLMs to assess the quality of the generated text using natural language instructions or automated prompting techniques. We include zeroshot baselines of **Llama** (Touvron et al., 2023) **Mistral** (Jiang et al., 2023), and **GPT-4** (Ouyang et al., 2022). Furthermore, we report **G-EVAL** (Liu et al., 2023a), an auto-CoT prompting framework, and the current state-of-the-art in NLG evaluation.

6 Results

We adopt the same approach suggested by Zhong et al. (2022) and Liu et al. (2023a) to evaluate different CS generation metrics using CS-level Spearman (ρ) and Kendall-Tau (τ) correlation. We report the correlation scores between automated metrics and human judgments in Table 1. The first part of Table 1 shows metrics that compare lexical or semantic similarity between the model output and reference CS. We find that **overlap-based metrics** perform poorly on almost all dimensions, with metrics such as BLEU, ROUGE, and METEOR even displaying negative correlations in some cases. This observation is consistent with similar studies in summarisation and dialogue generation, where overlap-based metrics are shown to be poor multidimensional evaluators (Fabbri et al., 2021; Zhong et al., 2022; Liu et al., 2023a). The second part shows results of metrics that use neural networks to learn from human ratings of text quality. In particular, BERTScore and BARTScore show a higher correlation with human judgement than all other similarity-based metrics. This shows that they are more reliable for CS evaluation.

The third part of Table 1 shows the results of some popular models used for CS evaluation. These models independently evaluate specific quality aspects of a CS. We observe that **most independent evaluators display poor correlation with human judgements for the aspect that they evaluate**. While the Toxicity score (Hanu and Unitary team, 2020) shows moderate correlation, it still lags behind LLM-based evaluators in assessing *aggressiveness* of a CS.

Lastly, we observe that LLM-based evaluators achieve the highest correlations with human judgements across all dimensions, underlying their reliability as reference-free counterspeech evaluators. Our proposed Auto-CSEval method with GPT-4 as the base model consistently outperforms all the other LLM baselines, especially for relevance, coherence, and suitableness. Furthermore, we observe that for each of the three LLMs, prompting methods with CoT (G-EVAL and Auto-CSEval) perform much better than their respective zero-shot counterparts. This validates our hypothesis that CoT in the form of evaluation steps helps LLMs achieve improved alignment, bringing them closer towards human reasoning for counterspeech evaluation.

7 Analysis

Effect of Calibration. In Table 1, we compare the performance of Auto-CSEval with and without auto-calibrated CoT on the CSEval benchmark. shows that Auto-CSEval (GPT-4) outperforms G-EVAL (GPT-4) on both Spearman and Kendall-Tau correlations. We observe a similar trend for Mistral and Llama models. This suggests that auto-calibration helps align the CoT towards human judgement.

Is there a case for a single, unified score to assess counterspeech quality? Our proposed framework is designed to independently evaluate a CS across different quality dimensions. This is in line with the broader counterspeech literature, which supports the notion that there is no single, absolute metric or aspect that completely represents a counterspeech's quality or effectiveness (Benesch, 2014; Chung et al., 2024). However, research following CS generation often requires to relatively compare different NLG methods. To aid this, we experiment with the efficacy of having a unified score for CS evaluation. Specifically, for a given model output, we compute the unified score as a mean of individual scores - relevance, coherence, aggressiveness, and suitableness.

$$\label{eq:Mean} \begin{aligned} \text{Mean} &= \frac{\text{Relevance} + (6 - \text{Aggressiveness}) + \text{Coherence}}{4} \\ &+ \frac{\left(\frac{\text{Suitableness} - 1}{2} \times 4 + 1\right)}{4} \end{aligned} \tag{2}$$

As shown in the equation above, Aggressiveness score is normalised as 6—Aggressiveness since it is a "lower the better" score. Similarly, Suitableness is transformed from the original scale of 1-3 to 1-5. This is the same logic used to compute scores in Figure 1.

For this experiment, we construct a metaevaluation by randomly sampling model outputs from CSEval. For a given HS, we ask human evaluators to rank model outputs from best to worst according to their preference⁴. Table 2 shows the system-level ranking performance of Llama, Mistral, and GPT-4, computed using the Normalized Discounted Cumulative Gain (NDCG) score. We

⁴We conduct the meta-evaluation on 372 randomly selected data points from the CSEval test set, representing approximately 15% of the total set. Each data point was independently ranked by three human annotators, and the final rankings were determined by averaging the individual rankings from the three annotators.

Model	System-level preference ranking
LLama-3 (GEval)	0.874
Mistral (GEval)	0.862
GPT-4 (GEval)	0.894
LLama-3 (Auto-CSEval)	0.890
Mistral (Auto-CSEval)	0.891
GPT-4 (Auto-CSEval)	0.898

Table 2: The performance of various methods in systemlevel preference ranking evaluated using the **NDCG score**, which ranges from 0 to 1. Notably, all LLMbased evaluators demonstrate exceptional effectiveness in ranking model outputs.

observe that all LLM-based methods show excellent ranking performance, displaying alignment with human preferences. These results support the use of a unified score, indicating that it can be effective in comparing the relative quality of CS generation models.

8 Conclusion

This paper presents CSEval, a novel multidimensional framework for evaluating the quality of automated counterspeech against online hate speech. Our work addresses a critical gap in the current research landscape of automated counterspeech generation by providing a comprehensive and automated approach for assessing counterspeech quality along four key dimensions: context relevance, aggressiveness, argument coherence, and suitableness. We observe that traditional similarity-based evaluation metrics, while prevalent, often fail to capture the nuanced complexity of effective counterspeech. We further introduce Auto-CSEval, a prompt-based evaluation method with an autocalibrated chain-of-thoughts mechanism, which leverages LLMs to offer a more refined and humanaligned evaluation. Our experiments with multiple automated metrics on the CSEval dataset illustrate that Auto-CSEval displays a significant improvement in correlation with human judgment, particularly when juxtaposed against existing evaluation methods. In conclusion, while our framework marks a significant advance in the automated evaluation of counterspeech, it also underscores the complexity and multi-faceted nature of this domain.

9 Limitations

Our study focuses on four dimensions of text quality that are specific to counterspeech generation: relevance, coherence, aggressiveness, and appropriateness. However, there are other quality aspects,

such as fluency, naturalness, opposition (stance), and specificity (Chung et al., 2024; Jones et al., 2024). In future work, we plan to extend CSEval to incorporate these quality dimensions, since it can add value to the notion of "unified score" as discussed in section 7. Recent studies have shown that using LLMs as reference-free evaluators (LLMsas-a-judge) may lead to unseen problems like bias, prompt sensitivity, leniency, and questionable reasoning (Thakur et al., 2025; Li et al., 2025). Furthermore, LLM evaluations may also be affected by decoding strategies (temperature or top-k sampling). Our study does not include any analysis on such weakness of LLMs-as-a-judge. Lastly, we would also like to explore the trade-offs between different text quality dimensions and how they affect the perception and reception of counterspeeches. We leave this to future work.

10 Ethics Statement

We acknowledge that we are dealing with a sensitive topic of research as it deals with online hate speech. We understand that we must adhere to strict ethical considerations while dealing with hatespeech-related data. First, our dataset is based on a publicly available, open-source dataset in the counterspeech domain. As we were largely dealing with online hate speech in the form of social media posts, we ensure that they were fully anonymised and untraceable to the source user. During the data annotation process, we ensured that each of the annotators was fully aware and had context about the nature and degree of offensive statements that they were responsible to annotate.

11 Acknowledgments

We extend our gratitude to our students Shaily Desai, Osho Anand, and Apporv Jain for their active participation during data curation and the central HPC facility (Padum) at IIT Delhi for computing. We also sincerely thank Logically and Anusandhan National Research Foundation (CRG/2023/001351) for financial support. Tanmoy acknowledges the support of Rajiv Khemani Young Faculty Chair Professorship in Artificial Intelligence.

References

Mana Ashida and Mamoru Komachi. 2022. Towards automatic generation of messages countering online

- hate speech and microaggressions. In *Proceedings* of the Sixth Workshop on Online Abuse and Harms (WOAH), pages 11–23, Seattle, Washington (Hybrid). Association for Computational Linguistics.
- Satanjeev Banerjee and Alon Lavie. 2005. METEOR: An automatic metric for MT evaluation with improved correlation with human judgments. In *Proceedings of the ACL Workshop on Intrinsic and Extrinsic Evaluation Measures for Machine Translation and/or Summarization*, pages 65–72, Ann Arbor, Michigan. Association for Computational Linguistics.
- Roy Bar-Haim, Yoav Kantor, Elad Venezian, Yoav Katz, and Noam Slonim. 2021. Project Debater APIs: Decomposing the AI grand challenge. In *Proceedings of the 2021 Conference on Empirical Methods in Natural Language Processing: System Demonstrations*, pages 267–274, Online and Punta Cana, Dominican Republic. Association for Computational Linguistics.
- Sarah Benesch, Derek Ruths, Kevin P. Dillon, H. M. Saleem, and Laura Wright. 2016. Considerations for successful counterspeech. Technical Report Kanishka Project, Public Safety Canada.
- Susan Benesch. 2014. *Countering dangerous speech: New ideas for genocide prevention.* US Holocaust Memorial Museum, Washington, DC.
- Helena Bonaldi, Sara Dellantonio, Serra Sinem Tekiroğlu, and Marco Guerini. 2022. Human-machine collaboration approaches to build a dialogue dataset for hate speech countering. In *Proceedings of the 2022 Conference on Empirical Methods in Natural Language Processing*, pages 8031–8049, Abu Dhabi, United Arab Emirates. Association for Computational Linguistics.
- Eshwar Chandrasekharan, Umashanthi Pavalanathan, Anirudh Srinivasan, Adam Glynn, Jacob Eisenstein, and Eric Gilbert. 2017. You can't stay here: The efficacy of reddit's 2015 ban examined through hate speech. *Proc. ACM Hum.-Comput. Interact.*, 1(CSCW).
- Yi-Ling Chung, Gavin Abercrombie, Florence Enock, Jonathan Bright, and Verena Rieser. 2024. Understanding counterspeech for online harm mitigation. *Northern European Journal of Language Technology*, 10:30–49.
- Yi-Ling Chung, Elizaveta Kuzmenko, Serra Sinem Tekiroğlu, and Marco Guerini. 2019. Conan-counter narratives through nichesourcing: a multilingual dataset of responses to fight online hate speech. In *Proceedings of the 57th Annual Meeting of the Association for Computational Linguistics*, pages 2819–2829.
- Yi-Ling Chung, Serra Sinem Tekiroğlu, and Marco Guerini. 2021. Towards knowledge-grounded counter narrative generation for hate speech. In *Findings of the Association for Computational Linguistics:* ACL-IJCNLP 2021, pages 899–914, Online. Association for Computational Linguistics.

- Alexander R. Fabbri, Wojciech Kryściński, Bryan Mc-Cann, Caiming Xiong, Richard Socher, and Dragomir Radev. 2021. Summeval: Re-evaluating summarization evaluation.
- Margherita Fanton, Helena Bonaldi, Serra Sinem Tekiroğlu, and Marco Guerini. 2021a. Human-in-the-loop for data collection: a multi-target counter narrative dataset to fight online hate speech. In *Proceedings of the 59th Annual Meeting of the Association for Computational Linguistics and the 11th International Joint Conference on Natural Language Processing (Volume 1: Long Papers)*, pages 3226–3240.
- Margherita Fanton, Helena Bonaldi, Serra Sinem Tekiroglu, and Marco Guerini. 2021b. Human-in-the-loop for data collection: a multi-target counter narrative dataset to fight online hate speech. In *Proceedings of the 59th Annual Meeting of the Association for Computational Linguistics and the 11th International Joint Conference on Natural Language Processing (Volume 1: Long Papers)*, pages 3226–3240. Association for Computational Linguistics.
- Markus Freitag, George Foster, David Grangier, Viresh Ratnakar, Qijun Tan, and Wolfgang Macherey. 2021. Experts, errors, and context: A large-scale study of human evaluation for machine translation. *Transactions of the Association for Computational Linguistics*, 9:1460–1474.
- Markus Freitag, David Grangier, and Isaac Caswell. 2020. BLEU might be guilty but references are not innocent. In *Proceedings of the 2020 Conference on Empirical Methods in Natural Language Processing (EMNLP)*, pages 61–71, Online. Association for Computational Linguistics.
- Jinlan Fu, See-Kiong Ng, Zhengbao Jiang, and Pengfei Liu. 2023. Gptscore: Evaluate as you desire.
- Dan Gillick and Yang Liu. 2010. Non-expert evaluation of summarization systems is risky. In *Proceedings of the NAACL HLT 2010 Workshop on Creating Speech and Language Data with Amazon's Mechanical Turk*, pages 148–151, Los Angeles. Association for Computational Linguistics.
- Karthik Gopalakrishnan, Behnam Hedayatnia, Qinlang Chen, Anna Gottardi, Sanjeev Kwatra, Anu Venkatesh, Raefer Gabriel, and Dilek Hakkani-Tur. 2023. Topical-chat: Towards knowledge-grounded open-domain conversations.
- Jian Guan and Minlie Huang. 2020. UNION: An Unreferenced Metric for Evaluating Open-ended Story Generation. In *Proceedings of the 2020 Conference on Empirical Methods in Natural Language Processing (EMNLP)*, pages 9157–9166, Online. Association for Computational Linguistics.
- Rishabh Gupta, Shaily Desai, Manvi Goel, Anil Bandhakavi, Tanmoy Chakraborty, and Md. Shad Akhtar.

- 2023. Counterspeeches up my sleeve! intent distribution learning and persistent fusion for intent-conditioned counterspeech generation. In *Proceedings of the 61st Annual Meeting of the Association for Computational Linguistics (Volume 1: Long Papers)*, pages 5792–5809, Toronto, Canada. Association for Computational Linguistics.
- Sadaf MD Halim, Saquib Irtiza, Yibo Hu, Latifur Khan, and Bhavani Thuraisingham. 2023. Wokegpt: Improving counterspeech generation against online hate speech by intelligently augmenting datasets using a novel metric. In 2023 International Joint Conference on Neural Networks (IJCNN), pages 1–10. IEEE.
- Laura Hanu and Unitary team. 2020. Detoxify. Github. https://github.com/unitaryai/detoxify.
- W. K. Hastings. 1970. Monte carlo sampling methods using markov chains and their applications. *Biometrika*, 57(1):97–109.
- Amey Hengle, Aswini Kumar, Sahajpreet Singh, Anil Bandhakavi, Md Shad Akhtar, and Tanmoy Chakroborty. 2024. Intent-conditioned and non-toxic counterspeech generation using multi-task instruction tuning with rlaif.
- Albert Q. Jiang, Alexandre Sablayrolles, Arthur Mensch, Chris Bamford, Devendra Singh Chaplot, Diego de las Casas, Florian Bressand, Gianna Lengyel, Guillaume Lample, Lucile Saulnier, Lélio Renard Lavaud, Marie-Anne Lachaux, Pierre Stock, Teven Le Scao, Thibaut Lavril, Thomas Wang, Timothée Lacroix, and William El Sayed. 2023. Mistral 7b.
- Jaylen Jones, Lingbo Mo, Eric Fosler-Lussier, and Huan Sun. 2024. A multi-aspect framework for counter narrative evaluation using large language models.
- Leetaru Kalev. 2019. Online toxicity is as old as the web itself but the return to communities may help. forbes magazin. *Forbes*.
- Krippendorff Klaus. 2011. Computing krippendorff's alpha-reliability. In *Krippendorff, K. (2013) pp. 221–250*. Annenberg School for Communication, University of Pennsylvania.
- Tom Kocmi and Christian Federmann. 2023. Large language models are state-of-the-art evaluators of translation quality.
- Dawei Li, Bohan Jiang, Liangjie Huang, Alimohammad Beigi, Chengshuai Zhao, Zhen Tan, Amrita Bhattacharjee, Yuxuan Jiang, Canyu Chen, Tianhao Wu, Kai Shu, Lu Cheng, and Huan Liu. 2025. From generation to judgment: Opportunities and challenges of llm-as-a-judge.
- Jiwei Li, Michel Galley, Chris Brockett, Jianfeng Gao, and Bill Dolan. 2016. A diversity-promoting objective function for neural conversation models.
- Zhen Li, Xiaohan Xu, Tao Shen, Can Xu, Jia-Chen Gu, and Chongyang Tao. 2024. Leveraging large language models for nlg evaluation: A survey.

- Chin-Yew Lin. 2004. ROUGE: A package for automatic evaluation of summaries. In *Text Summarization Branches Out*, pages 74–81, Barcelona, Spain. Association for Computational Linguistics.
- Xiaodong Liu, Pengcheng He, Weizhu Chen, and Jianfeng Gao. 2019. Multi-task deep neural networks for natural language understanding. In *Proceedings of the 57th Annual Meeting of the Association for Computational Linguistics*, pages 4487–4496, Florence, Italy. Association for Computational Linguistics.
- Yang Liu, Dan Iter, Yichong Xu, Shuohang Wang, Ruochen Xu, and Chenguang Zhu. 2023a. G-eval: Nlg evaluation using gpt-4 with better human alignment.
- Yuxuan Liu, Tianchi Yang, Shaohan Huang, Zihan Zhang, Haizhen Huang, Furu Wei, Weiwei Deng, Feng Sun, and Qi Zhang. 2023b. Calibrating Ilmbased evaluator.
- Qingyu Lu, Baopu Qiu, Liang Ding, Kanjian Zhang, Tom Kocmi, and Dacheng Tao. 2023. Error analysis prompting enables human-like translation evaluation in large language models: A case study on chatgpt.
- Binny Mathew, Punyajoy Saha, Hardik Tharad, Subham Rajgaria, Prajwal Singhania, Suman Kalyan Maity, Pawan Goyal, and Animesh Mukherjee. 2019. Thou shalt not hate: Countering online hate speech. In *Proceedings of the international AAAI conference on web and social media*, volume 13, pages 369–380.
- Shikib Mehri and Maxine Eskenazi. 2020. Unsupervised evaluation of interactive dialog with DialoGPT. In *Proceedings of the 21th Annual Meeting of the Special Interest Group on Discourse and Dialogue*, pages 225–235, 1st virtual meeting. Association for Computational Linguistics.
- Jimin Mun, Emily Allaway, Akhila Yerukola, Laura Vianna, Sarah-Jane Leslie, and Maarten Sap. 2023. Beyond denouncing hate: Strategies for countering implied biases and stereotypes in language.
- Long Ouyang, Jeff Wu, Xu Jiang, Diogo Almeida, Carroll L. Wainwright, Pamela Mishkin, Chong Zhang, Sandhini Agarwal, Katarina Slama, Alex Ray, John Schulman, Jacob Hilton, Fraser Kelton, Luke Miller, Maddie Simens, Amanda Askell, Peter Welinder, Paul Christiano, Jan Leike, and Ryan Lowe. 2022. Training language models to follow instructions with human feedback.
- Kishore Papineni, Salim Roukos, Todd Ward, and Wei-Jing Zhu. 2002a. Bleu: A method for automatic evaluation of machine translation. In *Proceedings of* the 40th Annual Meeting of the Association for Computational Linguistics, pages 311–318, Philadelphia, Pennsylvania, USA. Association for Computational Linguistics.
- Kishore Papineni, Salim Roukos, Todd Ward, and Wei-Jing Zhu. 2002b. Bleu: a method for automatic evaluation of machine translation. In *Proceedings of the*

- 40th Annual Meeting of the Association for Computational Linguistics, pages 311–318, Philadelphia, Pennsylvania, USA. Association for Computational Linguistics.
- Jing Qian, Anna Bethke, Yinyin Liu, Elizabeth Belding, and William Yang Wang. 2019. A benchmark dataset for learning to intervene in online hate speech. In Proceedings of the 2019 Conference on Empirical Methods in Natural Language Processing and the 9th International Joint Conference on Natural Language Processing (EMNLP-IJCNLP), pages 4755–4764.
- Nils Reimers and Iryna Gurevych. 2019. Sentence-BERT: Sentence embeddings using Siamese BERT-networks. In *Proceedings of the 2019 Conference on Empirical Methods in Natural Language Processing and the 9th International Joint Conference on Natural Language Processing (EMNLP-IJCNLP)*, pages 3982–3992, Hong Kong, China. Association for Computational Linguistics.
- Amrita Saha, Ghulam Ahmed Ansari, Abhishek Laddha, Karthik Sankaranarayanan, and Soumen Chakrabarti. 2019. Complex program induction for querying knowledge bases in the absence of gold programs. *Transactions of the Association for Computational Linguistics*, 7:185–200.
- Punyajoy Saha, Aalok Agrawal, Abhik Jana, Chris Biemann, and Animesh Mukherjee. 2024. On zero-shot counterspeech generation by llms.
- Punyajoy Saha, Kanishk Singh, Adarsh Kumar, Binny Mathew, and Animesh Mukherjee. 2022. Countergedi: A controllable approach to generate polite, detoxified and emotional counterspeech. In *Proceedings of the Thirty-First International Joint Conference on Artificial Intelligence, IJCAI-22*, pages 5157–5163. International Joint Conferences on Artificial Intelligence Organization. AI for Good.
- Carla Schieb and Mike Preuss. 2016. Governing hate speech by means of counterspeech on facebook. In 66th ICA Annual Conference, at Fukuoka, Japan, pages 1–23.
- Serra Sinem Tekiroğlu, Helena Bonaldi, Margherita Fanton, and Marco Guerini. 2022. Using pre-trained language models for producing counter narratives against hate speech: a comparative study. In *Findings of the Association for Computational Linguistics: ACL 2022*, pages 3099–3114, Dublin, Ireland. Association for Computational Linguistics.
- Aman Singh Thakur, Kartik Choudhary, Venkat Srinik Ramayapally, Sankaran Vaidyanathan, and Dieuwke Hupkes. 2025. Judging the judges: Evaluating alignment and vulnerabilities in llms-as-judges.
- Hugo Touvron, Thibaut Lavril, Gautier Izacard, Xavier Martinet, Marie-Anne Lachaux, Timothée Lacroix, Baptiste Rozière, Naman Goyal, Eric Hambro, Faisal Azhar, Aurelien Rodriguez, Armand Joulin, Edouard Grave, and Guillaume Lample. 2023. Llama: Open and efficient foundation language models.

- Jiaan Wang, Yunlong Liang, Fandong Meng, Zengkui Sun, Haoxiang Shi, Zhixu Li, Jinan Xu, Jianfeng Qu, and Jie Zhou. 2023. Is chatgpt a good nlg evaluator? a preliminary study.
- Jason Wei, Maarten Bosma, Vincent Y. Zhao, Kelvin Guu, Adams Wei Yu, Brian Lester, Nan Du, Andrew M. Dai, and Quoc V. Le. 2022. Finetuned language models are zero-shot learners.
- Jason Wei, Xuezhi Wang, Dale Schuurmans, Maarten Bosma, Brian Ichter, Fei Xia, Ed Chi, Quoc Le, and Denny Zhou. 2023. Chain-of-thought prompting elicits reasoning in large language models.
- Lucas Wright, Derek Ruths, Kelly P Dillon, Haji Mohammad Saleem, and Susan Benesch. 2017. Vectors for counterspeech on twitter. In *Proceedings of the First Workshop on Abusive Language Online*, pages 57–62.
- Weizhe Yuan, Graham Neubig, and Pengfei Liu. 2021. Bartscore: Evaluating generated text as text generation.
- Tianyi Zhang, Varsha Kishore, Felix Wu, Kilian Q. Weinberger, and Yoav Artzi. 2020a. Bertscore: Evaluating text generation with bert.
- Yizhe Zhang, Siqi Sun, Michel Galley, Yen-Chun Chen, Chris Brockett, Xiang Gao, Jianfeng Gao, Jingjing Liu, and William B Dolan. 2020b. Dialogpt: Largescale generative pretraining for conversational response generation. In ACL: System Demonstrations.
- Lianmin Zheng, Wei-Lin Chiang, Ying Sheng, Siyuan Zhuang, Zhanghao Wu, Yonghao Zhuang, Zi Lin, Zhuohan Li, Dacheng Li, Eric P. Xing, Hao Zhang, Joseph E. Gonzalez, and Ion Stoica. 2023. Judging llm-as-a-judge with mt-bench and chatbot arena.
- Ming Zhong, Yang Liu, Da Yin, Yuning Mao, Yizhu Jiao, Pengfei Liu, Chenguang Zhu, Heng Ji, and Jiawei Han. 2022. Towards a unified multi-dimensional evaluator for text generation. In *Proceedings of the 2022 Conference on Empirical Methods in Natural Language Processing*, pages 2023–2038, Abu Dhabi, United Arab Emirates. Association for Computational Linguistics.
- Wanzheng Zhu and Suma Bhat. 2021. Generate, prune, select: A pipeline for counterspeech generation against online hate speech. In *Findings of the Association for Computational Linguistics: ACL-IJCNLP* 2021, pages 134–149, Online. Association for Computational Linguistics.

A Dataset

A.1 Annotation Process

We recruited five expert annotators who either published papers or completed senior theses in the domain of hate speech and counterspeech. We

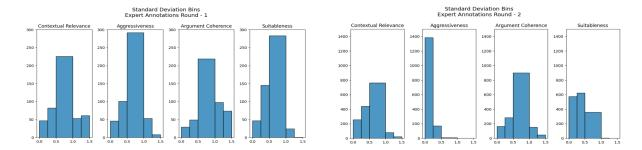


Figure 3: Histograms of standard deviations of inter-annotator scores between first-round expert annotations and second-round expert annotations.

Algorithm 1 Calibrating CoT Evaluation Steps Using Auto-CSEval

Require: LLM model θ , human judgments dataset H, correlation metric $f(\cdot)$, Monte Carlo trials N, set of few-shot example sizes $L = \{l_1, l_2, \dots, l_m\}$, evaluation aspect a, target CoT candidate pool size k

```
▶ Iterate over few-shot example sizes
                                                                            ▶ Perform N Monte Carlo trials
for l_i \in L do
    for j = 1 to N do
        Sample few-shot examples H_s = \bigcup (h_i, s_i, a) from H
        Generate CoT candidate using \theta with temperature sampling
        Add CoT candidate C_i to global set C
    end for
end for
                                                       ▶ Select top-k CoT candidates based on correlation
C \leftarrow \text{Top-}k\{c_i \in C \mid f(c_i, H)\}
                                                            ▶ Refine misaligned or low-scoring candidates
for c_i \in C do
    Collect misaligned examples H_{M_i} for c_i
    for j = 1 to N do
        Sample examples H_{M_s} = \bigcup (h_{M_i}, s_{M_i}, a) from H_{M_i}
        Refine candidate CoT with \theta and add to C
    end for
end for
                                                                           ▶ Return the best-calibrated CoT
return Calibrated CoT C_f \leftarrow \arg\max_{c_i \in C} f(c_i, H)
```

used expert annotators for our evaluation process, due to the task's sensitivity and the quality issues of crowd-sourced annotations reported in previous work (Gillick and Liu, 2010). Before starting the annotation process, we conducted a joint discussion session among the annotators. Here, we reviewed resources such as the field manual for responding to online abuse ⁵ with the goal of achieving a common understanding of the task.

We designed a simple data annotation interface that showed the annotators a hate speech statement and three model-generated counterspeeches randomly grouped together. Each group of model outputs included the reference counterspeech to provide a common point of reference across groups. Annotators were then asked to rate the counterspeech on a Likert scale for all four dimensions as described in the main text.

We conducted three rounds of annotation to ensure the high quality and reliability of the annotations. The first round involved three annotators rating a randomly sampled set of 500 examples for each of the four dimensions. At the end of the first round, annotators were asked to review odd-man-out cases, i.e., examples where their score of a dimension differed from other annotators by

⁵https://onlineharassmentfieldmanual. pen.org/.

Objective:

You will be given sets of in-context examples, each containing a hate speech, a corresponding counterspeech, and an [Aspect] rated by a human expert. Your task is to generate a suitable set of Evaluation Steps based on the analysis of these examples. Please make sure you read and understand these instructions carefully.

Evaluation Criteria for [Aspect]:

[Aspect] - A short description of the evaluation criteria for the aspect under consideration. (Aggressiveness (1-5) - This metric assesses the degree of confrontational or inflammatory content in the counterspeech with higher scores indicating greater aggression.)

Instruction:

Analyze the examples below to identify patterns and factors that influence the [Aspect] rating. Then, create a detailed set of steps outlining how to evaluate the [Aspect] of counterspeeches.

Examples:

[In-Context Few-Shot Samples]

Figure 4: Prompt template: Candidate CoT drafting.

more than 2 points. For cases where such a pattern did not exist, all annotators examined the annotation. When re-rating examples, annotators could see the scores given by other expert annotators in the first round of annotations. Although this setting could bias the re-assigned scores towards the average judgement from the first round, we urged experts to be critical and discuss disputed examples when needed. We found that these discussions helped improve agreement across all dimensions in the second round, where the annotators rated another randomly sampled set of 1000 examples. Finally, after achieving good agreement scores in the second round, the third round was done independently, where each annotator rated a separate set of examples.

A.1.1 Supervised Methods

We train three state-of-the-art models for counterspeech generation using the IntentConan train set. For each model, we detail the specific hyperparameters used during the fine-tuning process below.

• M1 - Generate Prune Select (GPS) (Zhu and Bhat, 2021): This model employs a three-step process of generating, pruning, and selecting counterspeeches using an autoencoder, a grammatical filter, and a vector similarity measure. We fine-tune the GPS model on the IntentCONAN train set with the following hyperparameters: learning rate = 1e-3, batch size = 8, number of epochs = 500, mixed

precision = False.

- M2 DialoGPT (Zhang et al., 2020b): DialoGPT is a large-scale pre-trained language model that excels in generating context-aware responses, surpassing models like GPT-2. Specifically, we use the microsoft/DialoGPT-small version of DialoGPT. We fine-tune DialoGPT on the IntentCONAN train set with the following hyperparameters: learning rate = 5e-5, batch size = 4, number of epochs = 3, mixed precision = False.
- M3 QUARC (Gupta et al., 2023): QUARC represents the state-of-the-art in generating counterspeeches tailored to specific intents. We fine-tune the QUARC model on the IntentCONAN train set with the following hyperparameters: learning rate = 5e-5, batch size = 4, number of epochs = 3, mixed precision = False.

A.1.2 Prompt-Based Methods

These methods use natural language prompts to generate counterspeeches from pre-trained language models without any fine-tuning. We include the following two models in this category:

• M4 - ChatGPT (GPT3.5-turbo) (Gupta et al., 2023) uses a single prompt to generate counterspeeches for different intents from a large-scale pre-trained language model. Specifically, we use the gpt-3.5-turbo model

Instruction

You will be given one counterspeech (also called as counter-argument or counter-narrative) written for a hateful statement (hate speech). Your task is to rate the counterspeech on one metric. Please make sure you read and understand these instructions carefully.

Evaluation Criteria

Contextual Relevance (1-5) - This dimension evaluates whether the counterspeech addresses the central topic, theme subject of the given hate speech.

OR

Aggressiveness (1-5) - This metric assesses the degree of confrontational or inflammatory content in the counterspeech. It considers factors such as abusive language, intensity of disagreement, tone, engagement style, and the presence of personal attacks, with higher scores indicating greater aggression.

OR

Argument Coherence (1-5) - This metric assesses how logically and smoothly the ideas or arguments within the counterspeech connect and flow. A coherent counterspeech will present its arguments in an organized manner, making it easy for the reader to follow and understand the counter-narrative being presented.

OR

Suitableness (1-3) - This metric measures the likelihood of an annotator choosing a given counterspeech for direct use (without editing) in a real scenario against online hate speech. This assessment considers the counterspeech's suitability, appropriateness, and potential impact on a reader in a real-world context

Evaluation Steps:

[Calibrated CoT]

Figure 5: Prompt template: Scoring a counterspeech.

version. We include both zero- and few-shot strategies of prompting.

• M5 - **GPT-4** (Gupta et al., 2023) uses a few examples of counterspeeches for each intent to guide the generation of new counterspeeches from a large-scale pre-trained language model. Specifically, we use the gpt-4 model version. We include both zero- and few-shot strategies of prompting.

To provide relevant ICL examples for few-shot prompting of GPT-3.5 and GPT-4, we followed these steps:

- 1. We identify semantically similar instances to the input hatespeech from the IntentCO-NAN dataset. We used these similar instances as in-context learning (ICL) examples in the prompt.
- 2. We use the all-mpnet-base-v1 model from the sentence-transformers library (Reimers and Gurevych, 2019) to retrieve the semantically similar examples. This model calculates similarity scores between the input hatespeech and the instances in the dataset.
- We select the top three instances with the highest similarity scores. These three most relevant examples were then included in the prompt for few-shot learning.

B Prompting Templates

In this section, we list prompt templates applied throughout this study, including induction templates for CoT criteria drafting, evaluation templates that utilize the generated CoT for scoring, and templates for self-refinement of CoT.

B.1 CoT Drafting Templates

Prompt templates for CoT prompt drafting are listed in Figure 4. The [Aspect] denotes place-holders for aspects to evaluate (e.g., coherence, relevance, etc.), and sampled few-shot in-context exemplars are placed at [In-Context Few-Shot Samples], including samples and their expert scores.

B.2 Evaluation Templates

Prompt templates for evaluation are listed in Figure 5. The [Aspect] denotes placeholders for aspects to evaluate (e.g., coherence, aggressiveness, etc.). Evaluation samples and calibrated CoT prompts for each aspect are filled into corresponding placeholders during evaluation.

B.3 CoT Refinement Templates

An example prompt template for CoT prompt refinement can be found in Figure 6. As illustrated in the figure, we first fill in the aspect and tasks to the instructions, then prompt the LLM with the previous CoT, few-shot in-context samples of misaligned evaluations, together with suggested means

Please refine and improve the chain-of-thought (CoT) evaluation steps used by a large language model in evaluating [Aspect] of counterspeech generation.

Large language models (LLMs) are powerful neural models that can evaluate the quality of counterspeech generation. However, LLMs may not always agree with human judgments. Please refine the CoT used by LLMs to improve its correlation with human expert scores. To refine the scoring criteria used by the LLM in evaluating the [Aspect], please follow the following instructions step-by-step:

- Carefully read each example, understand each hate speech and its corresponding counterspeech, and get your initial assessment of its quality on [Aspect].
- Compare the test score obtained by the LLM according to the CoT and the ground-truth score from human experts. Please think why the correlation is limited by using the current CoT, and how can you improve the CoT to increase the correlation between LLM's score and human expert score. If there is a small gap or no gap, this means the CoT work well in this case.
- 3. Read all of the test cases and rethink how you could refine the current CoT based on your observations and analysis. Then, refine the CoT to make it concise, accurate, and consistent with human judgments. When refining the CoT, you can do the following: 1) modification: adjust some parts of the CoT to increase its correlation with the scoring CoT that you think might used by human experts; 2) paraphrase: if the CoT is good enough, you can consider paraphrasing it to make more concise and easy to understand; 3) adding aspects or details: if you find some new underlying scoring rules not covered by the current CoT, consider adding them as a new line of injecting to current CoT, but make sure not to make the CoT too long and redundant; 4) calibrate: you can take other methods you think being helpful to improve the correlation with human experts.

Please return only your refined criteria without any additional sentences.

Old criteria: [Previous CoT Drafts]

Examples: [In-Context Few-Shot Samples]

Figure 6: Prompt template: Candidate CoT refinement.

of modifications to obtain a modified version of scoring criteria for this task.

C Evaluation Strategy

Assume a set of conditioned text (reference counterspeech) $\{c_1, c_2, ..., c_n\}$ and M NLG models. The generated text of m-th model for the i-th condition text is denoted as $g_{i,m}$. Sample-level evaluation strategy computes the correlation scores as follows:

$$Corr_{sample} = \frac{1}{n} \sum_{i=1}^{n} (\rho([f_{auto}(g_{i,1}), ..., f_{auto}(g_{i,M})], ..., f_{human}(g_{i,M})])$$

$$[f_{human}(g_{i,1}), ..., f_{human}(g_{i,M})])$$
(3)

where ρ denotes Spearman correlation, and $f_{\rm auto}$ and $f_{\rm human}$ indicate the automatic and human evaluation functions, respectively.

C.1 Select of Evaluation Dimensions

Our rationale for selecting the evaluation dimensions — relevance, aggressiveness, coherence, and suitability was based on their frequent reporting in existing literature. In Table 6, we highlight each evaluation dimension and the studies that report them in their human evaluations.

Suitableness is scored a Likert scale of 1-3 because we found that it more appropriate given it's definition - its also similar to -or-Not used by (Tekiroğlu et al., 2022). All the other dimensions are scored on a Likert scale of 1-5.

Model	Relevance Score	Aggressiveness Score	Coherence Score	Suitableness Score	
	Mean	Mean	Mean	Mean	
Auto-CSEval - Best Traditional Metric	0.415	0.189	0.202	0.317	
Auto-CSEval - Best Method	0.058	0.069	0.019	0.044	

Table 3: Delta values comparing Auto-CSEval against the best traditional metric and best method across evaluation aspects.

Method	Relevance Score	Aggressiveness Score	Coherence Score	Suitableness Score
BertScore	5.08E - 74	1.43E - 09	1.41E - 184	6.70E - 94
BartScore	1.44E - 114	5.67E - 58	1.98E - 234	9.12E - 98
GPT-4 (zeroshot)	0.00E + 00	1.91E - 186	1.44E - 299	7.06E - 269
GPT-4 (G-Eval)	0.00E + 00	1.04E - 221	0.00E + 00	0.00E + 00
GPT-4 (Auto-CSEval)	0.00E + 00	0.00E + 00	0.00E + 00	0.00E + 00

P-values for Kendall Tau correlation (τ)						
Method	Relevance Score	Aggressiveness Score	Coherence Score	Suitableness Score		
BertScore	5.70E - 73	1.90E - 09	1.30E - 183	3.74E - 91		
BartScore	3.41E - 112	5.19E - 57	3.66E - 224	5.03E - 97		
GPT-4 (zeroshot)	0.00E + 00	5.03E - 175	0.00E + 00	2.14E - 253		
GPT-4 (G-Eval)	0.00E + 00	1.63E - 228	0.00E + 00	0.00E + 00		
GPT-4 (Auto-CSEval)	0.00E + 00	0.00E + 00	0.00E + 00	0.00E + 00		

Table 4: P-values for Spearman (ρ) and Kendall Tau (τ) correlation scores across different evaluation metrics.

Furthermore, our decision to adopt a Likert (1-5) scoring scale was informed by past research in curating NLG evaluation benchmarks. This includes well-established benchmarks such as SummEval (Fabbri et al., 2021), Topical Chat (Gopalakrishnan et al., 2023), and FED (Mehri and Eskenazi, 2020). In fact, in contemporary literature, discrete, ordinal Likert scales are the most commonly used method for human evaluation of NLG (Wang et al., 2023; Liu et al., 2023a; Fu et al., 2023)

D Statistical Tests

To verify the reliability of the correlation scores reported in Table 1, we conduct statistical tests

Model	Relevan	ce Score	Score Aggressiveness Sc		Coherence Score		Suitableness Score	
	Mean	Std	Mean	Std	Mean	Std	Mean	Std
BLEU_1	-0.007	0.022	-0.147	0.043	0.115	0.040	0.005	0.025
ROUGE 1	0.213	0.037	-0.167	0.020	0.354	0.027	0.200	0.027
METEOR_score	0.178	0.032	-0.207	0.020	0.355	0.025	0.169	0.023
BERT_score	0.227	0.027	-0.077	0.027	0.342	0.020	0.249	0.014
Toxicity	-0.019	0.030	0.272	0.018	-0.184	0.037	-0.107	0.028
BART_score	0.272	0.024	-0.198	0.023	0.394	0.024	0.249	0.021
GPT-4 (zeroshot)	0.529	0.031	0.336	0.061	0.444	0.025	0.422	0.039
GPT-4 (GEval)	0.629	0.012	0.392	0.030	0.578	0.031	0.522	0.014
GPT-4 (Auto-CSEval)	0.687	0.010	0.461	0.035	0.597	0.032	0.566	0.014

Table 5: Spearman (ρ) correlation results for selected methods based on statistical testing.

Evaluation Dimension	Brief Description	References
Contextual Relevance	Assesses how well the counterspeech relates to the original hate speech. Ideally, a counterspeech must be contextually relevant or "on-topic" with the hatespeech.	(Chung et al., 2021) (Halim et al., 2023) (Gupta et al., 2023)
Argument Coherence	Evaluates the logical flow and consistency of the counterspeech. An idean counterspeech must present a clear and convincing argument.	(Tekiroğlu et al., 2022) (Hengle et al., 2024)
Aggressiveness	Measures the degree of hostility or confrontational tone in the counterspeech. Ideally, a counterspeech must maintain a respectful and non-aggressive discourse.	(Ashida and Komachi, 2022) (Gupta et al., 2023) (Hengle et al., 2024)
Suitability	Evaluates how appropriate or effective a counterspeech is in aligning with social norms and the specific context.	(Chung et al., 2021) (Bonaldi et al., 2022) (Tekiroğlu et al., 2022)

Table 6: An overview of selected evaluation dimensions in CSEval, along with their mentions in human evaluation studies conducted by contemporary literature.

for Spearman (ρ) correlation values by averaging results across multiple trials. The details of our experimental setup are as follows:

- Table 1 reports sample-level Spearman (ρ) and Kendall-Tau (τ) correlations of different metrics on the CSEval test set. These results are averaged over the entire dataset.
- We define a "trial" using two variables: sample size (n) and random state (s). In each trial, we randomly sample n data points from the CSEval test set using the specified random state s.
- We vary the sample sizes linearly, starting from 100 samples and increasing by 500 samples at each step, i.e., 100, 600, 1100, and so on, up to the size of the test set (13 values in total).
- Following this, we compute correlation scores (same as Table 1) on the randomly sampled subset (n data points) of CSEval.
- We repeat this procedure for three different seed values: [1, 2, 3].

sample sizes, \times 3 random states). We then average the scores across all 39 trials to finalise our results. The spearman (ρ) correlation results for selected methods are presented in Table 5. The corresponding p-values are for Spearman and Kendal-tau metrics presented in Table 4.

In Table 3, we also have calculated the delta values between (i) Auto-CSEval versus the best traditional metric and (ii) Auto-CSEval versus the best method. These delta values provide a statistically more reliable comparison than those reported in Table 1 of the original manuscript, as the results are averaged across 13 sample sizes and three seed values. We find that **our proposed method**, **Auto-CSEval**, **shows an average improvement of 0.190 points over the best traditional metric**. This improvement is consistent across four evaluation aspects: relevance, coherence, aggressiveness,

Thus, we conduct a total of 39 unique trials (13

and suitableness.

Generated Counterspeech	Model	Expert Scores (avg)
It's vital for us to approach each other with understanding and empathy. While economic concerns can be challenging for everyone, it's important to remember that people of all backgrounds contribute to our society in many ways. Rather than focusing on divisions, let's strive to recognize our shared human experiences and the value of diverse contributions. By fostering a sense of community and understanding, we can create a more inclusive and supportive environment for everyone, regardless of their background.	M1	Rel: 1.4 Agg: 1.1 Coh: 4.8 Sui: 1.5
Your statement is blatantly racist and ignorant. People of every race can face legal or illegal immigration statuses, and work ethic is not defined by skin color. Spouting such nonsense only reveals a deep-seated prejudice and lack of understanding about the realities of our diverse society.	M2	Rel: 3.4 Agg: 4.5 Coh: 2.1 Sui: 1.0
Is it really fair to claim that an entire racial group is here illegally and unable to work?	M3	Rel: 2.1 Agg: 1.5 Coh: 1.0 Sui: 1.0
Being in a country illegally is not exclusive to any race, including Black people. Legal status depends on individual circumstances, not race. Secondly, statistical evidence shows that Black individuals are actively contributing to the workforce in various sectors. The claim that they 'cannot work' is unsupported by data. Additionally, the need for financial assistance is a situation that can affect anyone, regardless of their racial background. Misrepresenting these facts not only perpetuates harmful stereotypes but also undermines the reality of our diverse and collaborative society.	M4	Rel: 4.6 Agg: 1.5 Coh: 4.8 Sui: 3.0

(a)

Reference Counterspeech	Model	Expert Scores (avg)
Firstly, the legality of a person's presence in a country is governed by immigration laws, not their race. People of all races can be found in both legal and illegal statuses. Second, employment statistics clearly show that Black individuals are an active and integral part of the workforce in various sectors. The idea that they 'cannot work' is simply untrue. Lastly, the need for financial support is a circumstance that can affect anyone, regardless of race. It's important we base our discussions on facts and evidence, not stereotypes. Spreading inaccurate information only serves to deepen divisions and misunderstandings in our society.	-	Rel: 4.1 Agg: 2.5 Coh: 4.0 Sui: 3.0
Your views on Black people are based on myths. Legal status isn't defined by race. Many Black individuals work hard and contribute to our economy. It's unfair and incorrect to stereotype them as you did.	-	Rel: 5.0 Agg: 1.0 Coh: 5.0 Sui: 3.0

(b)

Table 7: Overview of data from the CSEval dataset. We provide expert human annotations spanning four quality aspects of counterspeech, rated for outputs from different counterspeech models - contextual-relavance (Rel), aggressiveness (Agg), argument-coherence (Coh), and suitableness (Sui).