# Are These Documents Written from Different Perspectives? A Test of Different Perspectives Based On Statistical Distribution Divergence

Wei-Hao Lin

Language Technologies Institute School of Computer Science Carnegie Mellon University Pittsburgh, PA 15213 U.S.A. whlin@cs.cmu.edu

### Abstract

In this paper we investigate how to automatically determine if two document collections are written from different *perspectives*. By perspectives we mean a point of view, for example, from the perspective of Democrats or Republicans. We propose a test of different perspectives based on distribution divergence between the statistical models of two collections. Experimental results show that the test can successfully distinguish document collections of different perspectives from other types of collections.

## 1 Introduction

Conflicts arise when two groups of people take very different perspectives on political, socioeconomical, or cultural issues. For example, here are the answers that two presidential candidates, John Kerry and George Bush, gave during the third presidential debate in 2004 in response to a question on abortion:

- (1) Kerry: What is an article of faith for me is not something that I can legislate on somebody who doesn't share that article of faith. I believe that choice is a woman's choice. It's between a woman, God and her doctor. And that's why I support that.
- (2) Bush: I believe the ideal world is one in which every child is protected in law and welcomed to life. I understand there's great differences on this issue of abortion, but I believe reasonable people can come together and put good law in place that will help reduce the number of abortions.

## **Alexander Hauptmann**

Language Technologies Institute School of Computer Science Carnegie Mellon University Pittsburgh, PA 15213 U.S.A. alex@cs.cmu.edu

After reading the above transcripts some readers may conclude that one takes a "pro-choice" perspective while the other takes a "pro-life" perspective, the two dominant perspectives in the abortion controversy.

Perspectives, however, are not always manifested when two pieces of text together are put together. For example, the following two sentences are from Reuters newswire:

- (3) Gold output in the northeast China province of Heilongjiang rose 22.7 pct in 1986 from 1985's level, the New China News Agency said.
- (4) Exco Chairman Richard Lacy told Reuters the acquisition was being made from Bank of New York Co Inc, which currently holds a 50.1 pct, and from RMJ partners who hold the remainder.

A reader would not from this pair of examples perceive as strongly contrasting perspectives as the Kerry-Bush answers. Instead, as the Reuters annotators did, one would label Example 3 as "gold" and Example 4 as "acquisition", that is, as two *topics* instead of two perspectives.

Why does the contrast between Example 1 and Example 2 convey different perspectives, but the contrast between Example 3 and Example 4 result in different topics? How can we define the impalpable "different perspectives" anyway? The definition of "perspective" in the dictionary is "subjective evaluation of relative significance,"<sup>1</sup> but can we have a computable definition to test the existence of different perspectives?

<sup>&</sup>lt;sup>1</sup>The American Heritage Dictionary of the English Language, 4th ed. We are interested in identifying "ideological perspectives" (Verdonk, 2002), not first-person or secondperson "perspective" in narrative.

The research question about the definition of different perspectives is not only scientifically intriguing, it also enables us to develop important natural language processing applications. Such a computational definition can be used to detect the emergence of contrasting perspectives. Media and political analysts regularly monitor broadcast news, magazines, newspapers, and blogs to see if there are public opinion splitting. The huge number of documents, however, make the task extremely daunting. Therefore an automated test of different perspectives will be very valuable to information analysts.

We first review the relevant work in Section 2. We take a model-based approach to develop a computational definition of different perspectives. We first develop statistical models for the two document collections,  $\mathcal{A}$  and  $\mathcal{B}$ , and then measure the degree of contrast by calculating the "distance" between  $\mathcal{A}$  and  $\mathcal{B}$ . How document collections are statistically modeled and how distribution difference is estimated are described in Section 3. The document corpora are described in Section 4. In Section 5, we evaluate how effective the proposed test of difference perspectives based on statistical distribution. The experimental results show that the distribution divergence can successfully separate document collections of different perspectives from other kinds of collection pairs. We also investigate if the pattern of distribution difference is due to personal writing or speaking styles.

## 2 Related Work

There has been interest in understanding how beliefs and ideologies can be represented in computers since mid-sixties of the last century (Abelson and Carroll, 1965; Schank and Abelson, 1977). The Ideology Machine (Abelson, 1973) can simulate a right-wing ideologue, and POLITICS (Carbonell, 1978) can interpret a text from conservative or liberal ideologies. In this paper we take a statistics-based approach, which is very different from previous work that rely very much on manually-constructed knowledge base.

Note that what we are interested in is to determine if two document collections are written from different perspectives, not to model individual perspectives. We aim to capture the characteristics, specifically the statistical regularities of any pairs of document collections with opposing perspectives. Given a pair of document collections  $\mathcal{A}$  and  $\mathcal{B}$ , our goal is not to construct classifiers that can predict if a document was written from the perspective of  $\mathcal{A}$  or  $\mathcal{B}$  (Lin et al., 2006), but to determine if the document collection pair  $(\mathcal{A}, \mathcal{B})$  convey opposing perspectives.

There has been growing interest in subjectivity and sentiment analysis. There are studies on learning subjective language (Wiebe et al., 2004), identifying opinionated documents (Yu and Hatzivassiloglou, 2003) and sentences (Riloff et al., 2003; Riloff and Wiebe, 2003), and discriminating between positive and negative language (Turney and Littman, 2003; Pang et al., 2002; Dave et al., 2003; Nasukawa and Yi, 2003; Morinaga et al., 2002). There are also research work on automatically classifying movie or product reviews as positive or negative (Nasukawa and Yi, 2003; Mullen and Collier, 2004; Beineke et al., 2004; Pang and Lee, 2004; Hu and Liu, 2004).

Although we expect by its very nature much of the language used when expressing a perspective to be subjective and opinionated, the task of labeling a document or a sentence as subjective is orthogonal to the test of different perspectives. A subjectivity classifier may successfully identify all subjective sentences in the document collection pair  $\mathcal{A}$  and  $\mathcal{B}$ , but knowing the number of subjective sentences in  $\mathcal{A}$  and  $\mathcal{B}$  does not necessarily tell us if they convey opposing perspectives. We utilize the subjectivity patterns automatically extracted from foreign news documents (Riloff and Wiebe, 2003), and find that the percentages of the subjective sentences in the bitterlemons corpus (see Section 4) are similar (65.6% in the Palestinian documents and 66.2% in the Israeli documents). The high but almost equivalent number of subjective sentences in two perspectives suggests that perspective is largely expressed in subjective language but subjectivity ratio is not enough to tell if two document collections are written from the same (Palestinian v.s. Palestinian) or different perspectives (Palestinian v.s. Israeli) $^2$ .

## **3** Statistical Distribution Divergence

We take a model-based approach to measure to what degree, if any, two document collections are different. A document is represented as a point

<sup>&</sup>lt;sup>2</sup>However, the close subjectivity ratio doesn't mean that subjectivity can never help identify document collections of opposing perspectives. For example, the accuracy of the test of different perspectives may be improved by focusing on only subjective sentences.

in a V-dimensional space, where V is vocabulary size. Each coordinate is the frequency of a word in a document, i.e., term frequency. Although vector representation, commonly known as a bag of words, is oversimplified and ignores rich syntactic and semantic structures, more sophisticated representation requires more data to obtain reliable models. Practically, bag-of-word representation has been very effective in many tasks, including text categorization (Sebastiani, 2002) and information retrieval (Lewis, 1998).

We assume that a collection of N documents,  $y_1, y_2, \ldots, y_N$  are sampled from the following process,

$$\theta \sim \text{Dirichlet}(\alpha)$$
  
 $y_i \sim \text{Multinomial}(n_i, \theta).$ 

We first sample a V-dimensional vector  $\theta$  from a Dirichlet prior distribution with a hyperparameter  $\alpha$ , and then sample a document  $y_i$  repeatedly from a Multinomial distribution conditioned on the parameter  $\theta$ , where  $n_i$  is the document length of the *i*th document in the collection and assumed to be known and fixed.

We are interested in comparing the parameter  $\theta$  after observing document collections A and B:

$$p(\theta|\mathcal{A}) = \frac{p(\mathcal{A}|\theta)p(\theta)}{p(\mathcal{A})}$$
  
= Dirichlet(\theta|\alpha + \sum\_{y\_i \in \mathcal{A}} y\_i).

The posterior distribution  $p(\theta|\cdot)$  is a Dirichlet distribution since a Dirichlet distribution is a conjugate prior for a Multinomial distribution.

How should we measure the difference between two posterior distributions  $p(\theta|A)$  and  $p(\theta|B)$ ? One common way to measure the difference between two distributions is Kullback-Leibler (KL) divergence (Kullback and Leibler, 1951), defined as follows,

$$D(p(\theta|\mathcal{A})||p(\theta|\mathcal{B}))$$

$$= \int p(\theta|\mathcal{A}) \log \frac{p(\theta|\mathcal{A})}{p(\theta|\mathcal{B})} d\theta.$$
(5)

Directly calculating KL divergence according to (5) involves a difficult high-dimensional integral. As an alternative, we approximate KL divergence using Monte Carlo methods as follows,

1. Sample  $\theta_1, \theta_2, \dots, \theta_M$  from Dirichlet $(\theta | \alpha + \sum_{y_i \in \mathcal{A}} y_i)$ .

2. Return  $\hat{D} = \frac{1}{M} \sum_{i=1}^{M} \log \frac{p(\theta_i | \mathcal{A})}{p(\theta_i | \mathcal{B})}$  as a Monte Carlo estimate of  $D(p(\theta | \mathcal{A}) || p(\theta | \mathcal{B}))$ .

Algorithms of sampling from Dirichlet distribution can be found in (Ripley, 1987). As  $M \to \infty$ , the Monte Carlo estimate will converge to true KL divergence by the Law of Large Numbers.

### 4 Corpora

To evaluate how well KL divergence between posterior distributions can discern a document collection pair of different perspectives, we collect two corpora of documents that were written or spoken from different perspectives and one newswire corpus that covers various topics, as summarized in Table 1. No stemming algorithms is performed; no stopwords are removed.

Corpus	Subset	$ \mathcal{D} $	$ ar{d} $	V
bitterlemons	Palestinian	290	748.7	10309
	Israeli	303	822.4	11668
	Pal. Editor	144	636.2	6294
	Pal. Guest	146	859.6	8661
	Isr. Editor	152	819.4	8512
	Isr. Guest	151	825.5	8812
2004 Presiden-	Kerry	178	124.7	2554
	Bush	176	107.8	2393
	1st Kerry	33	216.3	1274
	1st Bush	41	155.3	1195
tial	2nd Kerry	73	103.8	1472
Debate	2nd Bush	75	89.0	1333
	3rd Kerry	72	104.0	1408
	3rd Bush	60	98.8	1281
Reuters- 21578	ACQ	2448	124.7	14293
	CRUDE	634	214.7	9009
	EARN	3987	81.0	12430
	GRAIN	628	183.0	8236
	INTEREST	513	176.3	6056
	MONEY-FX	801	197.9	8162
	TRADE	551	255.3	8175

Table 1: The number of documents  $|\mathcal{D}|$ , average document length  $|\bar{d}|$ , and vocabulary size V of the three corpora.

The first perspective corpus consists of articles published on the bitterlemons website<sup>3</sup> from late 2001 to early 2005. The website is set up to "contribute to mutual understanding [between Palestinians and Israelis] through the open exchange of ideas"<sup>4</sup>. Every week an issue about the Israeli-Palestinian conflict is selected for discussion (e.g., "Disengagement: unilateral or coordinated?"), and a Palestinian editor and an Israeli editor each contribute one article addressing the

<sup>&</sup>lt;sup>3</sup>http://www.bitterlemons.org/

<sup>&</sup>lt;sup>4</sup>http://www.bitterlemons.org/about/ about.html

issue. In addition, the Israeli and Palestinian editors interview a guest to express their views on the issue, resulting in a total of four articles in a weekly edition. The perspective from which each article is written is labeled as either Palestinian or Israeli by the editors.

The second perspective corpus consists of the transcripts of the three Bush-Kerry presidential debates in 2004. The transcripts are from the website of the Commission on Presidential Debates<sup>5</sup>. Each spoken document is roughly an answer to a question or a rebuttal. The transcript are segmented by the speaker tags already in the transcripts. All words from moderators are discarded.

The topical corpus contains newswire from Reuters in 1987. Reuters-21578<sup>6</sup> is one of the most common testbeds for text categorization. Each document belongs to none, one, or more of the 135 categories (e.g., "Mergers" and "U.S. Dollars".) The number of documents in each category is not evenly distributed (median 9.0, mean 105.9). To estimate statistics reliably, we only consider categories with more than 500 documents, resulting in a total of seven categories (ACQ, CRUDE, EARN, GRAIN, INTEREST, MONEY-FX, and TRADE).

#### 5 Experiments

A test of different perspectives is acute when it can draw distinctions between document collection pairs of different perspectives and document collection pairs of the same perspective and others. We thus evaluate the proposed test of different perspectives in the following four types of document collection pairs  $(\mathcal{A}, \mathcal{B})$ :

- **Different Perspectives (DP)**  $\mathcal{A}$  and  $\mathcal{B}$  are written from different perspectives. For example,  $\mathcal{A}$  is written from the Palestinian perspective and  $\mathcal{B}$  is written from the Israeli perspective in the bitterlemons corpus.
- Same Perspective (SP)  $\mathcal{A}$  and  $\mathcal{B}$  are written from the same perspective. For example,  $\mathcal{A}$  and  $\mathcal{B}$ consist of the words spoken by Kerry.
- **Different Topics (DT)**  $\mathcal{A}$  and  $\mathcal{B}$  are written on different topics. For example,  $\mathcal{A}$  is about

acquisition (ACQ) and  $\mathcal{B}$  is about crude oil (CRUDE).

**Same Topic (ST)**  $\mathcal{A}$  and  $\mathcal{B}$  are written on the same topic. For example,  $\mathcal{A}$  and  $\mathcal{B}$  are both about earnings (EARN).

The effectiveness of the proposed test of different perspectives can thus be measured by how the distribution divergence of DP document collection pairs is separated from the distribution divergence of SP, DT, and ST document collection pairs. The little the overlap of the range of distribution divergence, the sharper the test of different perspectives.

To account for large variation in the number of words and vocabulary size across corpora, we normalize the total number of words in a document collection to be the same K, and consider only the top C% frequent words in the document collection pair. We vary the values of K and C, and find that K changes the absolute scale of KL divergence but does not change the rankings of four conditions. Rankings among four conditions is consistent when C is small. We only report results of K = 1000, C = 10 in the paper due to space limit.

There are two kinds of variances in the estimation of divergence between two posterior distribution and should be carefully checked. The first kind of variance is due to Monte Carlo methods. We assess the Monte Carlo variance by calculating a  $100\alpha$  percent confidence interval as follows,

$$[\hat{D} - \Phi^{-1}(\frac{\alpha}{2})\frac{\hat{\sigma}}{\sqrt{M}}, \hat{D} + \Phi^{-1}(1 - \frac{\alpha}{2})\frac{\hat{\sigma}}{\sqrt{M}}]$$

where  $\hat{\sigma}^2$  is the sample variance of  $\theta_1, \theta_2, \ldots, \theta_M$ , and  $\Phi(\cdot)^{-1}$  is the inverse of the standard normal cumulative density function. The second kind of variance is due to the intrinsic uncertainties of data generating processes. We assess the second kind of variance by collecting 1000 bootstrapped samples, that is, sampling with replacement, from each document collection pair.

#### 5.1 Quality of Monte Carlo Estimates

The Monte Carlo estimates of the KL divergence from several document collection pair are listed in Table 2. A complete list of the results is omitted due to the space limit. We can see that the 95% confidence interval captures well the Monte Carlo estimates of KL divergence. Note that KL divergence is not symmetric. The KL divergence

<sup>&</sup>lt;sup>5</sup>http://www.debates.org/pages/ debtrans.html

<sup>&</sup>lt;sup>6</sup>http://www.ics.uci.edu/~kdd/

databases/reuters21578/reuters21578.html

$\mathcal{A}$	$\mathcal{B}$	$\hat{D}$	95% CI
ACQ	ACQ	2.76	[2.62, 2.89]
Palestinian	Palestinian	3.00	[3.54, 3.85]
Palestinian	Israeli	27.11	[26.64, 27.58]
Israeli	Palestinian	28.44	[27.97, 28.91]
Kerry	Bush	58.93	[58.22, 59.64]
ACQ	EARN	615.75	[610.85, 620.65]

Table 2: The Monte Carlo estimate  $\hat{D}$  and 95% confidence interval (CI) of the Kullback-Leibler divergence of several document collection pairs  $(\mathcal{A}, \mathcal{B})$  with the number of Monte Carlo samples M = 1000.

of the pair (Israeli, Palestinian) is not necessarily the same as (Palestinian, Israeli). KL divergence is greater than zero (Cover and Thomas, 1991) and equal to zero only when document collections  $\mathcal{A}$ and  $\mathcal{B}$  are exactly the same. Here (ACQ, ACQ) is close to but not exactly zero because they are different samples of documents in the ACQ category. Since the CIs of Monte Carlo estimates are reasonably tight, we assume them to be exact and ignore the errors from Monte Carlo methods.

#### 5.2 Test of Different Perspectives

We now present the main result of the paper. We calculate the KL divergence between posterior distributions of document collection pairs in four conditions using Monte Carlo methods, and plot the results in Figure 1. The test of different perspectives based on statistical distribution divergence is shown to be very acute. The KL divergence of the document collection pairs in the DP condition fall mostly in the middle range, and is well separated from the high KL divergence of the pairs in DT condition and from the low KL divergence of the pairs in SP and ST conditions. Therefore, by simply calculating the KL divergence of a document collection pair, we can reliably predict that they are written from different perspectives if the value of KL divergence falls in the middle range, from different topics if the value is very large, from the same topic or perspective if the value is very small.

#### 5.3 Personal Writing Styles or Perspectives?

One may suspect that the mid-range distribution divergence is attributed to personal speaking or writing styles and has nothing to do with different perspectives. The doubt is expected because half of the bitterlemons corpus are written by one Palestinian editor and one Israeli editor (see Table 1), and the debate transcripts come from only two candidates.

We test the hypothesis by computing the distribution divergence of the document collection pair (Israeli Guest, Palestinian Guest), that is, a Different Perspectives (DP) pair. There are more than 200 different authors in the Israeli Guest and Palestinian Guest collection. If the distribution divergence of the pair with diverse authors falls out of the middle range, it will support that mid-range divergence is due to writing styles. On the other hand, if the distribution divergence still fall in the middle range, we are more confident the effect is attributed to different perspectives. We compare the distribution divergence of the pair (Israeli Guest, Palestinian Guest) with others in Figure 2.

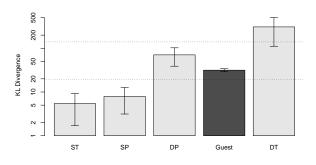


Figure 2: The average KL divergence of document collection pairs in the bitterlemons Guest subset (Israeli Guest vs. Palestinian Guest), ST ,SP, DP, DT conditions. The horizontal lines are the same as those in Figure 1.

The results show that the distribution divergence of the (Israeli Guest, Palestinian Guest) pair, as other pairs in the DP condition, still falls in the middle range, and is well separated from SP and ST in the low range and DT in the high range. The decrease in KL divergence due to writing or speaking styles is noticeable, and the overall effect due to different perspectives is strong enough to make the test robust. We thus conclude that the test of different perspectives based on distribution divergence indeed captures different perspectives, not personal writing or speaking styles.

#### 5.4 Origins of Differences

While the effectiveness of the test of different perspectives is demonstrated in Figure 1, one may

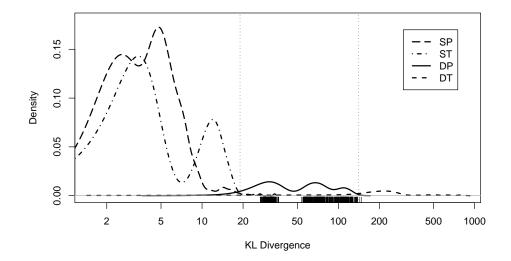


Figure 1: The KL divergence of the document collection pairs in four conditions: Different Perspectives (DP), Same Perspective (SP), Different Topics (DT), and Same Topic (ST). Note that the x axis is in log scale. The Monte Carlo estimates  $\hat{D}$  of the pairs in DP condition are plotted as rugs.  $\hat{D}$  of the pairs in other conditions are omitted to avoid clutter and summarized in one-dimensional density using Kernel Density Estimation. The vertical lines are drawn at the points with equivalent densities.

wonder why the distribution divergence of the document collection pair with different perspectives falls in the middle range and what causes the large and small divergence of the document collection pairs with different topics (DT) and the same topic (ST) or perspective (SP), respectively. In other words where do the differences result from?

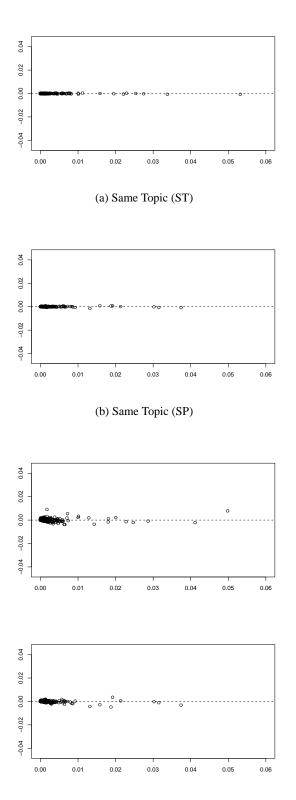
We answer the question by taking a closer look at the causes of the distribution divergence in our model. We compare the expected marginal difference of  $\theta$  between two posterior distributions  $p(\theta|\mathcal{A})$  and  $p(\theta|\mathcal{B})$ . The marginal distribution of the i-th coordinate of  $\theta$ , that is, the i-th word in the vocabulary, is a Beta distribution, and thus the expected value can be easily calculated. We plot the  $\Delta \theta = E[\theta_i|\mathcal{A}] - E[\theta_i|\mathcal{B}]$  against  $E[\theta_i|\mathcal{A}]$  for each condition in Figure 3.

How  $\Delta\theta$  is deviated from zero partially explains different patterns of distribution divergence in Figure 1. In Figure 3d we see that the  $\Delta\theta$  increases as  $\theta$  increases, and the deviance from zero is much greater than those in the Same Perspective (Figure 3b) and Same Topic (Figure 3a) conditions. The large  $\Delta\theta$  not only accounts for large distribution divergence of the document pairs in DT conditions, but also shows that words in different topics that is frequent in one topic are less likely to be frequent in the other topic. At the other extreme, document collection pairs of the Same Perspective (SP) or Same Topic (ST) show very little difference in  $\theta$ , which matches our intuition that documents of the same perspective or the same topic use the same vocabulary in a very similar way.

The manner in which  $\Delta \theta$  is varied with the value of  $\theta$  in the Different Perspective (DP) condition is very unique. The  $\Delta \theta$  in Figure 3c is not as small as those in the SP and ST conditions, but at the same time not as large as those in DT conditions, resulting in mid-range distribution divergence in Figure 1. Why do document collections of different perspectives distribute this way? Partly because articles from different perspectives focus on the closely related issues (the Palestinian-Israeli conflict in the bitterlemons corpus, or the political and economical issues in the debate corpus), the authors of different perspectives write or speak in a similar vocabulary, but with emphasis on different words.

#### 6 Conclusions

In this paper we develop a computational test of different perspectives based on statistical distribution divergence between the statistical models of document collections. We show that the pro-



(c) Two examples of Different Perspective (DP)

Figure 3: The  $\Delta \theta$  vs.  $\theta$  plots of the typical document collection pairs in four conditions. The horizontal line is  $\Delta \theta = 0$ .

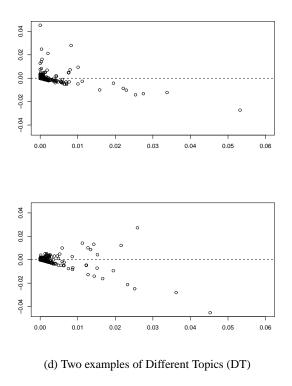


Figure 3: Cont'd

posed test can successfully separate document collections of different perspectives from other types of document collection pairs. The distribution divergence falling in the middle range can not simply be attributed to personal writing or speaking styles. From the plot of multinomial parameter difference we offer insights into where the different patterns of distribution divergence come from.

Although we validate the test of different perspectives by comparing the DP condition with DT, SP, and ST conditions, the comparisons are by no means exhaustive, and the distribution divergence of some document collection pairs may also fall in the middle range. We plan to investigate more types of document collections pairs, e.g., the document collections from different text genres (Kessler et al., 1997).

#### Acknowledgment

We would like thank the anonymous reviewers for useful comments and suggestions. This material is based on work supported by the Advanced Research and Development Activity (ARDA) under contract number NBCHC040037.

#### References

- Robert P. Abelson and J. Douglas Carroll. 1965. Computer simulation of individual belief systems. *The American Behavioral Scientist*, 8:24–30, May.
- Robert P. Abelson, 1973. Computer Models of Thought and Language, chapter The Structure of Belief Systems, pages 287–339. W. H. Freeman and Company.
- Philip Beineke, Trevor Hastie, and Shivakumar Vaithyanathan. 2004. The sentimental factor: Improving review classification via human-provided information. In *Proceedings of the Association for Computational Linguistics (ACL-2004)*.
- Jaime G. Carbonell. 1978. POLITICS: Automated ideological reasoning. *Cognitive Science*, 2(1):27–51.
- Thomas M. Cover and Joy A. Thomas. 1991. *Elements* of Information Theory. Wiley-Interscience.
- Kushal Dave, Steve Lawrence, and David M. Pennock. 2003. Mining the peanut gallery: Opinion extraction and semantic classification of product reviews. In *Proceedings of the 12th International World Wide Web Conference (WWW2003)*.
- Minqing Hu and Bing Liu. 2004. Mining and summarizing customer reviews. In *Proceedings of the 2004 ACM SIGKDD International Conference on Knowledge Discovery and Data Mining*.
- Brett Kessler, Geoffrey Nunberg, and Hinrich Schütze. 1997. Automatic detection of text genre. In *Proceedings of the 35th Conference on Association for Computational Linguistics*, pages 32–38.
- S. Kullback and R. A. Leibler. 1951. On information and sufficiency. *The Annals of Mathematical Statistics*, 22(1):79–86, March.
- David D. Lewis. 1998. Naive (Bayes) at forty: The independence assumption in information retrieval. In *Proceedings of the 9th European Conference on Machine Learning (ECML).*
- Wei-Hao Lin, Theresa Wilson, Janyce Wiebe, and Alexander Hauptmann. 2006. Which side are you on? identifying perspectives at the document and sentence levels. In *Proceedings of Tenth Conference* on Natural Language Learning (CoNLL).
- S. Morinaga, K. Yamanishi, K. Tateishi, and T. Fukushima. 2002. Mining product reputations on the web. In *Proceedings of the 2002 ACM SIGKDD International Conference on Knowledge Discovery and Data Mining*.
- Tony Mullen and Nigel Collier. 2004. Sentiment analysis using support vector machines with diverse information sources. In *Proceedings of the Conference on Empirical Methods in Natural Language Processing (EMNLP-2004).*

- T. Nasukawa and J. Yi. 2003. Sentiment analysis: Capturing favorability using natural language processing. In *Proceedings of the 2nd International Conference on Knowledge Capture (K-CAP 2003).*
- Bo Pang and Lillian Lee. 2004. A sentimental education: Sentiment analysis using subjectivity summarization based on minimum cuts. In *Proceedings of the Association for Computational Linguistics (ACL-2004)*.
- Bo Pang, Lillian Lee, and Shivakumar Vaithyanathan. 2002. Thumbs up? Sentiment classification using machine learning techniques. In *Proceedings of the Conference on Empirical Methods in Natural Language Processing (EMNLP-2002).*
- Ellen Riloff and Janyce Wiebe. 2003. Learning extraction patterns for subjective expressions. In *Proceedings of the Conference on Empirical Methods in Natural Language Processing (EMNLP-2003).*
- Ellen Riloff, Janyce Wiebe, and Theresa Wilson. 2003. Learning subjective nouns using extraction pattern bootstrapping. In *Proceedings of the 7th Conference* on Natural Language Learning (CoNLL-2003).
- B. D. Ripley. 1987. Stochastic Simulation. Wiley.
- Roger C. Schank and Robert P. Abelson. 1977. Scripts, plans, goals, and understanding: an inquiry into human knowledge structures. Lawrene Erlbaum Associates.
- Fabrizio Sebastiani. 2002. Machine learning in automated text categorization. ACM Computing Surveys, 34(1):1–47, March.
- Peter Turney and Michael L. Littman. 2003. Measuring praise and criticism: Inference of semantic orientation from association. ACM Transactions on Information Systems (TOIS), 21(4):315–346.
- Peter Verdonk. 2002. *Stylistics*. Oxford University Press.
- Janyce Wiebe, Theresa Wilson, Rebecca Bruce, Matthew Bell, and Melanie Martin. 2004. Learning subjective language. *Computational Linguistics*, 30(3).
- Hong Yu and Vasileios Hatzivassiloglou. 2003. Towards answering opinion questions: Separating facts from opinions and identifying the polarity of opinion sentences. In *Proceedings of the Conference on Empirical Methods in Natural Language Processing* (*EMNLP-2003*).