Multi-Timescale Long Short-Term Memory Neural Network for Modelling Sentences and Documents

Pengfei Liu, Xipeng Qiu, Xinchi Chen, Shiyu Wu, Xuanjing Huang

Shanghai Key Laboratory of Intelligent Information Processing, Fudan University School of Computer Science, Fudan University 825 Zhangheng Road, Shanghai, China {pfliu14,xpqiu,xinchichen13,syu13,xjhuang}@fudan.edu.cn

Abstract

Neural network based methods have obtained great progress on a variety of natural language processing tasks. However, it is still a challenge task to model long texts, such as sentences and documents. In this paper, we propose a multi-timescale long short-term memory (MT-LSTM) neural network to model long texts. MT-LSTM partitions the hidden states of the standard LSTM into several groups. Each group is activated at different time periods. Thus, MT-LSTM can model very long documents as well as short sentences. Experiments on four benchmark datasets show that our model outperforms the other neural models in text classification task.

1 Introduction

Distributed representations of words have been widely used in many natural language processing (NLP) tasks (Collobert et al., 2011; Turian et al., 2010; Mikolov et al., 2013b; Bengio et al., 2003). Following this success, it is rising a substantial interest to learn the distributed representations of the continuous words, such as phrases, sentences, paragraphs and documents (Mitchell and Lapata, 2010; Socher et al., 2013; Mikolov et al., 2013b; Le and Mikolov, 2014; Kalchbrenner et al., 2014). The primary role of these models is to represent the variable-length sentence or document as a fixed-length vector. A good representation of the variable-length text should fully capture the semantics of natural language.

Recently, the long short-term memory neural network (LSTM) (Hochreiter and Schmidhuber, 1997) has been applied successfully in many NLP tasks, such as spoken language understanding (Yao et al., 2014), sequence labeling (Chen et al.,

*Corresponding author

2015) and machine translation (Sutskever et al., 2014). LSTM is an extension of the recurrent neural network (RNN) (Elman, 1990), which can capture the long-term and short-term dependencies and is very suitable to model the variable-length texts. Besides, LSTM is also sensitive to word order and does not rely on the external syntactic structure as recursive neural network (Socher et al., 2013). However, when modeling long texts, such as documents, LSTM need to keep the useful features for a quite long period of time. The longterm dependencies need to be transmitted one-byone along the sequence. Some important features could be lost in transmission process. Besides, the error signal is also back-propagated one-byone through multiple time steps in the training phase with back-propagation through time (BPTT) (Werbos, 1990) algorithm. The learning efficiency could also be decreased for the long texts. For example, if a valuable feature occurs at the begin of a long document, we need to back-propagate the error through the whole document.

In this paper, we propose a multi-timescale long short-term memory (MT-LSTM) to capture the valuable information with different timescales. Inspired by the works of (El Hihi and Bengio, 1995) and (Koutnik et al., 2014), we partition the hidden states of the standard LSTM into several groups. Each group is activated and updated at different time periods. The fast-speed groups keep the short-term memories, while the slow-speed groups keep the long-term memories. We evaluate our model on four benchmark datasets of text classification. Experimental results show that our model can not only handle short texts, but can model long texts.

Our contributions can be summarized as follows.

• With the multiple different timescale memories, MT-LSTM easily carries the crucial information over a long distance. MT-LSTM can well model both short and long texts.

• MT-LSTM has faster convergence speed than the standard LSTM since the error signal can be back-propagated through multiple timescales in the training phase.

2 Neural Models for Sentences and Documents

The primary role of the neural models is to represent the variable-length sentence or document as a fixed-length vector. These models generally consist of a projection layer that maps words, subword units or n-grams to vector representations (often trained beforehand with unsupervised methods), and then combine them with the different architectures of neural networks. Most of these models for distributed representations of sentences or documents can be classified into four categories.

Bag-of-words models A simple and intuitive method is the Neural Bag-of-Words (NBOW) model, in which the representation of sentences or documents can be generated by averaging constituent word representations. However, the main drawback of NBOW is that the word order is lost. Although NBOW is effective for general document classification, it is not suitable for short sentences.

Sequence models Sequence models construct the representation of sentences or documents based on the recurrent neural network (RNN) (Mikolov et al., 2010) or the gated versions of RNN (Sutskever et al., 2014; Chung et al., 2014). Sequence models are sensitive to word order, but they have a bias towards the latest input words. This gives the RNN excellent performance at language modelling, but it is suboptimal for modeling the whole sentence, especially for the long texts. Le and Mikolov (2014) proposed a Paragraph Vector (PV) to learn continuous distributed vector representations for pieces of texts, which can be regarded as a long-term memory of sentences as opposed to the short-memory in RNN.

Topological models Topological models compose the sentence representation following a given topological structure over the words (Socher et al., 2011a; Socher et al., 2012; Socher et al., 2013). Recursive neural network (RecNN) adopts

a more general structure to encode sentence (Pollack, 1990; Socher et al., 2013). At every node in the tree the contexts at the left and right children of the node are combined by a classical layer. The weights of the layer are shared across all nodes in the tree. The layer computed at the top node gives a representation for the sentence. However, RecNN depends on external constituency parse trees provided by an external topological structure, such as parse tree.

Convolutional models Convolutional neural network (CNN) is also used to model sentences (Collobert et al., 2011; Kalchbrenner et al., 2014; Hu et al., 2014). It takes as input the embeddings of words in the sentence aligned sequentially, and summarizes the meaning of a sentence through layers of convolution and pooling, until reaching a fixed length vectorial representation in the final layer. CNN can maintain the word order information and learn more abstract characteristics.

3 Long Short-Term Memory Networks

A recurrent neural network (RNN) (Elman, 1990) is able to process a sequence of arbitrary length by recursively applying a transition function to its *internal hidden state vector* h_t of the input sequence. The activation of the hidden state h_t at time-step tis computed as a function f of the current input symbol \mathbf{x}_t and the previous hidden state \mathbf{h}_{t-1}

$$\mathbf{h}_{t} = \begin{cases} 0 & t = 0\\ f(\mathbf{h}_{t-1}, \mathbf{x}_{t}) & \text{otherwise} \end{cases}$$
(1)

It is common to use the state-to-state transition function f as the composition of an element-wise nonlinearity with an affine transformation of both \mathbf{x}_t and \mathbf{h}_{t-1} .

Traditionally, a simple strategy for modeling sequence is to map the input sequence to a fixedsized vector using one RNN, and then to feed the vector to a softmax layer for classification or other tasks (Sutskever et al., 2014; Cho et al., 2014).

Unfortunately, a problem with RNNs with transition functions of this form is that during training, components of the gradient vector can grow or decay exponentially over long sequences (Bengio et al., 1994; Hochreiter et al., 2001; Hochreiter and Schmidhuber, 1997). This problem with *exploding* or *vanishing gradients* makes it difficult for the RNN model to learn long-distance correlations in a sequence.

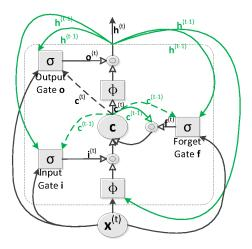


Figure 1: A LSTM unit. The dashed line is the recurrent connection, and the solid link is the connection at the current time.

Long short-term memory network (LSTM) was proposed by (Hochreiter and Schmidhuber, 1997) to specifically address this issue of learning longterm dependencies. The LSTM maintains a separate memory cell inside it that updates and exposes its content only when deemed necessary. A number of minor modifications to the standard LSTM unit have been made. While there are numerous LSTM variants, here we describe the implementation used by Graves (2013).

We define the LSTM *units* at each time step t to be a collection of vectors in \mathbb{R}^d : an *input gate* \mathbf{i}_t , a *forget gate* \mathbf{f}_t , an *output gate* \mathbf{o}_t , a *memory cell* \mathbf{c}_t and a hidden state \mathbf{h}_t . d is the number of the LSTM units. The entries of the gating vectors \mathbf{i}_t , \mathbf{f}_t and \mathbf{o}_t are in [0, 1]. The LSTM transition equations are the following:

$$\mathbf{i}_t = \sigma(\mathbf{W}_i \mathbf{x}_t + \mathbf{U}_i \mathbf{h}_{t-1} + \mathbf{V}_i \mathbf{c}_{t-1})$$
(2)

$$\mathbf{f}_t = \sigma(\mathbf{W}_f \mathbf{x}_t + \mathbf{U}_f \mathbf{h}_{t-1} + \mathbf{V}_f \mathbf{c}_{t-1}), \quad (3)$$

$$\mathbf{o}_t = \sigma(\mathbf{W}_o \mathbf{x}_t + \mathbf{U}_o \mathbf{h}_{t-1} + \mathbf{V}_o \mathbf{c}_t), \qquad (4)$$

$$\tilde{\mathbf{c}}_t = \tanh(\mathbf{W}_c \mathbf{x}_t + \mathbf{U}_c \mathbf{h}_{t-1}), \tag{5}$$

$$\mathbf{c}_t = \mathbf{f}_t^i \odot \mathbf{c}_{t-1} + \mathbf{i}_t \odot \tilde{\mathbf{c}}_t, \tag{6}$$

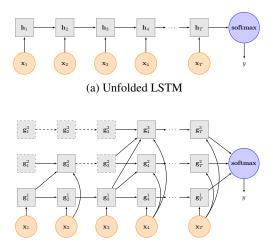
$$\mathbf{h}_t = \mathbf{o}_t \odot \tanh(\mathbf{c}_t),\tag{7}$$

where x_t is the input at the current time step, σ denotes the logistic sigmoid function and \odot denotes elementwise multiplication. Intuitively, the forget gate controls the amount of which each unit of the memory cell is erased, the input gate controls how much each unit is updated, and the output gate controls the exposure of the internal memory state.

Figure 1 shows the structure of a LSTM unit. In

particular, these gates and the memory cell allow a LSTM unit to adaptively forget, memorize and expose the memory content. If the detected feature, i.e., the memory content, is deemed important, the forget gate will be closed and carry the memory content across many time-steps, which is equivalent to capturing a long-term dependency. On the other hand, the unit may decide to reset the memory content by opening the forget gate.

4 Multi-Timescale Long Short-Term Memory Neural Network



(b) Unfolded MT-LSTM with Fast-to-Slow Feedback Strategy

Figure 2: Illustration of the unfolded LSTM and unfolded MT-LSTM. The dotted node indicates the unit which is inactivated at current time, while the solid node indicates the unit which is activated. The dotted lines indicate the units which kept unchanged, while the solid lines indicate the units which will be updated at the next time step.

LSTM can capture the long-term and short-term dependencies in a sequence. But the long-term dependencies need to be transmitted one-by-one along the sequence. Some important information could be lost in transmission process for long texts, such as documents. Besides, the error signal is back-propagated through multiple time steps when we use the back-propagation through time (BPTT) (Werbos, 1990) algorithm. The training efficiency could also be low for the long texts. For example, if a valuable feature occurs at the begin of a long document, we need to back-propagate the error through the whole document.

Inspired by the works of (El Hihi and Bengio, 1995) and (Koutnik et al., 2014), which use de-

layed connections and units operating at different timescales to improve the simple RNN, we separate the LSTM units into several groups. Different groups capture different timescales dependencies.

More formally, the LSTM units are partitioned into g groups $\{G_1, \dots, G_g\}$. Each group $G_k, (1 \le k \le g)$ is activated at different time periods T_k . Accordingly, the gates and weight matrices are also partitioned to maintain the corresponding LSTM groups. The MT-LSTM with just one group is the same to the standard LSTM.

At each time step t, only the groups G_k that satisfy $(t \text{ MOD } T_k) = 0$ are executed. The choice of the set of periods $T_k \in \{T_1, \dots, T_g\}$ is arbitrary. Here, we use the exponential series of periods: group G_k has the period of $T_k = 2^{k-1}$. The group G_1 is the fastest one and can be executed at every time step, which works like the standard LSTM. The group G_k is the slowest one.

At time step t, the memory cell vector and hidden state vector of group G_k are calculate in two cases:

(1) When group G_k is activated at time step t, the LSMT units of this group are calculated by the following equations:

$$\mathbf{i}_{t}^{k} = \sigma(\mathbf{W}_{i}^{k}\mathbf{x}_{t} + \sum_{j=1}^{g} \mathbf{U}_{i}^{j \to k}\mathbf{h}_{t-1}^{j} + \sum_{j=1}^{g} \mathbf{V}_{i}^{j \to k}\mathbf{c}_{t-1}^{j}), \quad (8)$$

$$\mathbf{f}_{t}^{k} = \sigma(\mathbf{W}_{f}^{k}\mathbf{x}_{t} + \sum_{j=1}^{g} \mathbf{U}_{f}^{j \to k}\mathbf{h}_{t-1}^{j} + \sum_{j=1}^{g} \mathbf{V}_{f}^{j \to k}\mathbf{c}_{t-1}^{j}), \quad (9)$$

$$\mathbf{o}_{t}^{k} = \sigma(\mathbf{W}_{o}^{k}\mathbf{x}_{t} + \sum_{j=1}^{g} \mathbf{U}_{o}^{j \to k}\mathbf{h}_{t-1}^{j} + \sum_{j=1}^{g} \mathbf{V}_{o}^{j \to k}\mathbf{c}_{t}^{j}), \quad (10)$$

$$\tilde{\mathbf{c}}_{t}^{k} = \tanh(\mathbf{W}_{c}^{k}\mathbf{x}_{t} + \sum_{j=1}^{g} \mathbf{U}_{c}^{j \to k}\mathbf{h}_{t-1}^{j}),$$
(11)

$$\mathbf{c}_t^k = \mathbf{f}_t^k \odot \mathbf{c}_{t-1}^k + \mathbf{i}_t^k \odot \tilde{\mathbf{c}}_t^k, \tag{12}$$

$$\mathbf{h}_t^k = \mathbf{o}_t^k \odot \tanh(\mathbf{c}_t^k), \tag{13}$$

where \mathbf{i}_t^k , \mathbf{f}_t^k and \mathbf{o}_t^k are the vectors of input gates, forget gates, and output gates of group G_k at time step t respectively; \mathbf{c}_t^k and \mathbf{h}_t^k are the memory cell vector and hidden state vector of group G_k at time step t respectively.

(2) When group G_k is non-activated at time step t, its LSMT units keep unchanged.

$$\mathbf{c}_t^k = \mathbf{c}_{t-1}^k,\tag{14}$$

$$\mathbf{h}_t^k = \mathbf{h}_{t-1}^k. \tag{15}$$

Figure 3 shows the different between the standard LSTM and MT-LSTM.

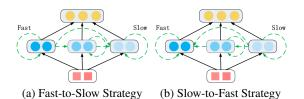


Figure 3: Two feedback strategies of our model. The dashed line shows the feedback connection, and the solid link shows the connection at current time.

4.1 Two Feedback Strategies

The feedback mechanism of LSTM is implemented by the recurrent connections from time step t - 1 to t. Since the MT-LSTM groups are updated with the different frequencies, we can regard the different group as the human memory. The fast-speed groups are short-term memories, while the slow-speed groups are long-term memories. Therefore, an important consideration is what feedback mechanism is between the short-term and long-term memories.

For the proposed MT-LSTM, we consider two feedback strategies to define the connectivity patterns among the different groups.

Fast-to-Slow (F2S) Strategy Intuitively, when we accumulate the short-term memory to a certain degree, we store some valuable information from the short-term memory into the long-term memory. Therefore, we firstly define a fast to slow strategy, which updates the slower group using the faster group. The connections from group j to group k exist if and only if $T_j \leq T_k$. The weight matrices $\mathbf{U}_i^{j \to k}$, $\mathbf{U}_f^{j \to k}$, $\mathbf{U}_o^{j \to k}$, $\mathbf{U}_c^{j \to k}$, $\mathbf{V}_i^{j \to k}$, $\mathbf{V}_f^{j \to k}$, $\mathbf{V}_o^{j \to k}$ are set to zero when $T_j > T_k$.

The F2S updating strategy is shown in Figure 3a.

Slow-to-Fast (S2F) Strategy Following the work of (Koutnik et al., 2014), we also investigate another update scheme from slow-speed group to fast-speed group. The motivation is that a long term memory can be "distilled" into a short-term memory. The connections from group j to group i exist only if $T_j \ge T_i$. The weight matrices $\mathbf{U}_i^{j \to k}$, $\mathbf{U}_j^{j \to k}$, $\mathbf{U}_o^{j \to k}$, $\mathbf{U}_c^{j \to k}$, $\mathbf{V}_j^{j \to k}$, $\mathbf{V}_o^{j \to k}$ are set to zero when $T_j < T_k$.

The S2F update strategy is shown in Figure 3b.

Dataset	Туре	Train Size	Dev. Size	Test Size	Class	Averaged Length	Vocabulary Size
SST-1	Sentence	8544	1101	2210	5	19	18K
SST-2	Sentence	6920	872	1821	2	18	15K
QC	Sentence	5452	-	500	6	10	9.4K
IMDB	Document	25,000	-	25,000	2	294	392K

Table 1: Statistics of the four datasets used in this paper.

4.2 Dynamic Selection of the Number of the MT-LSTM Unit Groups

Another consideration is how many groups need to be used. An intuitive way is that we need more groups for long texts than short texts. The number of the group depends the length of the texts.

Here, we use a simple dynamic strategy to choose the maximum number of groups, and then the best g is chosen as a hyperparameter according to different tasks. The upper bound of the number of groups is calculated by

$$g = \log_2 L - 1, \tag{16}$$

where L is the average length of the corpus. Thus, the slowest group is activated at least twice.

5 Training

In each of the experiments, the hidden layer at the last moment has a fully connected layer followed by a softmax non-linear layer that predicts the probability distribution over classes given the input sentence. The network is trained to minimise the cross-entropy of the predicted and true distributions; the objective includes an L_2 regularization term over the parameters. The network is trained with backpropagation and the gradientbased optimization is performed using the Adagrad update rule (Duchi et al., 2011).

The back propagation of the error propagation is similar to LSTM as well. The only difference is that the error propagates only from groups that were executed at time step t. The error of nonactivated groups gets copied back in time (similarly to copying the activations of nodes not activated at the time step t during the corresponding forward pass), where it is added to the backpropagated error.

6 Experiments

In this section, we investigate the empirical performances of our proposed MT-LSTM model on four benchmark datasets for sentence and document classification and then compare it to other competitor models.

6.1 Datasets

We evaluate our model on four different datasets. The first three datasets are sentence-level, and the last dataset is document-level. The detailed statistics about the four datasets are listed in Table 1. Each dataset is briefly described as follows.

- **SST-1** The movie reviews with five classes (negative, somewhat negative, neutral, somewhat positive, positive) in the Stanford Sentiment Treebank¹ (Socher et al., 2013).
- SST-2 The movie reviews with binary classes. It is also from the Stanford Sentiment Treebank.
- QC The TREC questions dataset² involves six different question types, e.g. whether the question is about a location, about a person or about some numeric information (Li and Roth, 2002).
- **IMDB** The IMDB dataset³ consists of 100,000 movie reviews with binary classes (Maas et al., 2011). One key aspect of this dataset is that each movie review has several sentences.

6.2 Competitor Models

We compare our model with the following models:

- NB-SVM and MNB. Naive Bayes SVM and Multinomial Naive Bayes with uni and bigram features (Wang and Manning, 2012).
- **NBOW** The NBOW sums the word vectors and applies a non-linearity followed by a softmax classification layer.
- **RAE** Recursive Autoencoders with pretrained word vectors from Wikipedia (Socher et al., 2011b).
- **MV-RNN** Matrix-Vector Recursive Neural Network with parse trees (Socher et al., 2012).

¹http://nlp.stanford.edu/sentiment. ²http://cogcomp.cs.illinois.edu/Data/ QA/QC/.

³http://ai.stanford.edu/~amaas/data/ sentiment/

	SST-1	SST-2	QC	IMDB
Embedding size	100	100	100	100
hidden layer size	60	60	55	100
Initial learning rate	0.1	0.1	0.1	0.1
Regularization	10^{-5}	10^{-5}	10^{-5}	10^{-5}
Number of Groups	3	3	3	5

Table 2: Hyper-parameter settings for the LSTM and MT-LSTM.

- **RNTN** Recursive Neural Tensor Network with tensor-based feature function and parse trees (Socher et al., 2013).
- AdaSent Self-adaptive hierarchical sentence model with gated mechanism (Zhao et al., 2015).
- **DCNN** Dynamic Convolutional Neural Network with dynamic k-max pooling (Kalchbrenner et al., 2014).
- **CNN-non-static** and **CNN-multichannel** Convolutional Neural Network (Kim, 2014).
- **PV** Logistic regression on top of paragraph vectors (Le and Mikolov, 2014). Here, we use the popular open source implementation of PV in Gensim⁴.
- **LSTM** The standard LSTM for text classification. We use the implementation of Graves (2013). The unfolded illustration is shown in Figure 2a.

6.3 Hyperparameters and Training

In all of our experiments, the word embeddings are trained using word2vec (Mikolov et al., 2013a) on the Wikipedia corpus (1B words). The vocabulary size is about 500,000. The the word embeddings are fine-tuned during training to improve the performance (Collobert et al., 2011). The other parameters are initialized by randomly sampling from uniform distribution in [-0.1, 0.1]. The hyperparameters which achieve the best performance on the development set will be chosen for the final evaluation. For datasets without development set, we use 10-fold cross-validation (CV) instead. The final hyper-parameters for the LSTM and MT-LSTM are set as Figure 2.

6.4 Results

Table 3 shows the classification accuracies of the standard LSTM, MT-LSTM compared with the competitor models.

Firstly, we compare two feedback strategies of MT-LSTM. The fast-to-slow feedback strat-

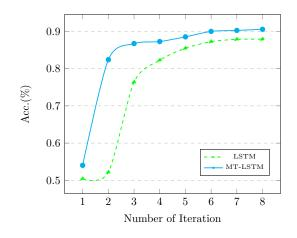


Figure 4: Convergence Speeds on IMDB dataset.

egy (MT-LSTM (F2S)) is better than the slow-tofast strategy (MT-LSTM (S2F)), which indicates that MT-LSTM benefits from periodically storing some valuable information "purified" from the short-term memory into the long-term memory. In the following discussion, we use fast-to-slow feedback strategy as the default setting of MT-LSTM.

Compared with the standard LSTM, MT-LSTM results in significantly improvements with the same size of hidden layers.

MT-LSTM outperforms the competitor models on the SST-1, QC and IMDB datasets, and is close to the two best CNN based models on the SST-2 dataset. But MT-LSTM uses much fewer parameters than the CNN based models. The number of parameters of LSTM range from 10K to 40K while the number of parameters is about 400K in CNN.

Moreover, MT-LSTM can not only handle short texts, but can model long texts in classification task.

Documents Modeling Most of the competitor models cannot deal with the texts of with several sentences (paragraphs, documents). For instance, MV-RNN and RNTN (Socher et al., 2013) are based on the parsing over each sentence and it is unclear how to combine the representations over many sentences. The convolutional models, such as CNN (Kim, 2014) and AdaSent (Zhao et al., 2015), need more hidden layers or nodes for long texts and result in a very complicated model. These models therefore are restricted to working on sentences instead of paragraphs or documents. Denil et al. (2014) used two-level version of DCNN (Kalchbrenner et al., 2014) to model documents. The first level uses a DCNN to trans-

⁴https://github.com/piskvorky/gensim/

Model	SST-1	SST-2	QC	IMDB
NBOW (Kalchbrenner et al., 2014)	42.4	80.5	88.2	-
RAE (Socher et al., 2011b)	43.2	82.4	-	-
MV-RNN (Socher et al., 2012)	44.4	82.9	-	-
RNTN (Socher et al., 2013)	45.7	85.4	-	-
DCNN (Kalchbrenner et al., 2014)	48.5	86.8	93.0	-
CNN-non-static (Kim, 2014)	48.0	87.2	93.6	-
CNN-multichannel (Kim, 2014)	47.4	88.1	92.2	-
AdaSent (Zhao et al., 2015)	-	-	92.4	-
NBSVM (Wang and Manning, 2012)	-	-	-	91.2
MNB (Wang and Manning, 2012)	-	-	-	86.6
Two-level DCNN (Denil et al., 2014)	-	-	-	89.4
PV (Le and Mikolov, 2014)	44.6*	82.7*	91.8*	91.7*
LSTM	47.9	85.8	91.3	88.5
MT-LSTM (S2F)	48.9	86.7	93.3	90.2
MT-LSTM (F2S)	49.1	87.2	94.4	92.1

Table 3: Results of our MT-LSTM model against state-of-the-art neural models. All the results without marks are reported in the corresponding paper.

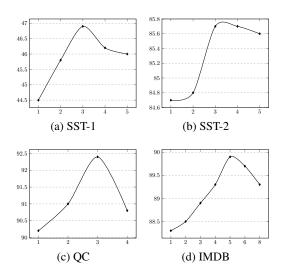


Figure 5: Performances of our model with the different numbers of memory groups g on four development datasets: SST-1,SST-2, QC, and IMDB. Y-axis represents the accuracy(%), and X-axis represents different numbers of memory groups. All memory groups share a fixed-size memory layer h, and here we set h=120.

form embeddings for the words in each sentence into an embedding for the entire sentence. The second level uses another DCNN to transform sentence embeddings from the first level into a single embedding vector that represents the entire document. However, their result is unsatisfactory and they reported that the IMDB dataset is too small to train a CNN model.

The standard LSTM has an advantage to model documents due to its simplification. However, it is also difficult to train LSTM since the error signals need to be back-propagated over a long distance with the BPTT algorithm.

Our MT-LSTM can alleviate this problem with multiple timescale memories. The experiment on IMDB dataset demonstrates this advantage. MT-LSTM achieves the accuracy of 92.1%, which are better than the other models.

Moreover, MT-LSTM converges at a faster rate than the standard LSTM. Figure 4 plots the convergence on the IMDB dataset. In practice, MT-LSTM is approximately three times faster than the standard LSTM since the hidden states of lowspeed group often keep unchanged and need not to be re-calculated at each time step.

Impact of the Different Number of Memory Groups In our model, the number of memory groups is a hyperparameter. Here we plotted the accuracy curves of our model with the different numbers of memory groups in Figure 5 to show its impacts on the four datasets.

When the length of text (SST-1, SST-2 and QC) is small, not all memory groups can be activated if we set too many groups, which may harm the performance. When dealing with the long texts (IMBD), more groups lead to a better performance. The performance can be improved with the increase of the number of memory groups.

According to our dynamic strategy, the maximum numbers of groups is 3, 3, 2, 7 for the four datasets. The best numbers of groups from experiments are 3, 3, 3, 5 respectively. Therefor, our dynamic strategy is reasonable. All the datasets except QC, the best number of groups is equal to or smaller than our calculated upper bound. MT-LSMT suffers underfitting when the number of groups is larger than the upper bound.

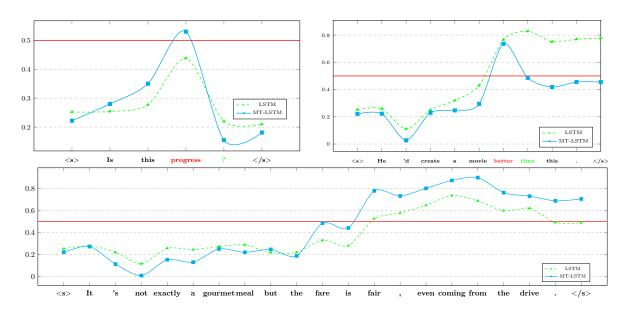


Figure 6: The dynamical changes of the predicted sentiment score over time. Y-axis represents the sentiment score, while X-axis represents the input words in chronological order. The red horizontal line gives a border between the positive and negative sentiments.

6.5 Case Study

To get an intuitive understanding of what is happening when we use LSTM or MT-LSTM to predict the class of text, we design an experiment to analyze the output of LSTM and MT-LSTM at each time step.

We sample three sentences from the SST-2 test dataset, and the dynamical changes of the predicted sentiment score over time are shown in Figure 6. It is intriguing to notice that our model can handle the rhetorical question well.

The first sentence "Is this progress ?" has a negative sentiment. Although the word "progress" is positive, our model can adjust the sentiment correctly after seeing the question mark "?", and finally gets a correct prediction.

The second sentence "He 'd create a movie better than this ." also has a negative sentiment. The word "better" is positive. Our model finally gets a correct negative prediction after seeing "than this", while LSTM gets a wrong prediction.

The third sentence " It 's not exactly a gourmet meal but fare is fair , even coming from the drive ." is positive and has more complicated semantic composition. Our model can still capture the useful long-term features and gets the correct prediction, while LSTM does not work well.

7 Related Work

There are many previous works to model the variable-length text as a fixed-length vector. Specific to text classification task, most of the models cannot deal with the texts of several sentences (paragraphs, documents), such as MV-RNN (Socher et al., 2012), RNTN (Socher et al., 2013), CNN (Kim, 2014), AdaSent (Zhao et al., 2015), and so on. The simple neural bag-of-words model can deal with long texts, but it loses the word order information. PV (Le and Mikolov, 2014) works in unsupervised way, and the learned vector cannot be fine-tuned on the specific task.

Our proposed MT-LSTM can handle short texts as well as long texts in classification task.

8 Conclusion

In this paper, we introduce the MT-LSTM, a generalization of LSTMs to capture the information with different timescales. MT-LSTM can well model both short and long texts. With the multiple different timescale memories. Intuitively, MT-LSTM easily carries the crucial information over a long distance. Another advantage of MT-LSTM is that the training speed is faster than the standard LSTM (approximately three times faster in practice).

In future work, we would like to investigate the other feedback mechanism between the short-term and long-term memories.

Acknowledgments

We would like to thank the anonymous reviewers for their valuable comments. This work was partially funded by the National Natural Science Foundation of China (61472088, 61473092), National High Technology Research and Development Program of China (2015AA015408), Shanghai Science and Technology Development Funds (14ZR1403200).

References

- Yoshua Bengio, Patrice Simard, and Paolo Frasconi. 1994. Learning long-term dependencies with gradient descent is difficult. *Neural Networks, IEEE Transactions on*, 5(2):157–166.
- Yoshua Bengio, Réjean Ducharme, Pascal Vincent, and Christian Janvin. 2003. A neural probabilistic language model. *The Journal of Machine Learning Research*, 3:1137–1155.
- Xinchi Chen, Xipeng Qiu, Chenxi Zhu, Pengfei Liu, and Xuanjing Huang. 2015. Long short-term memory neural networks for chinese word segmentation. In *Proceedings of the Conference on Empirical Methods in Natural Language Processing.*
- Kyunghyun Cho, Bart van Merrienboer, Caglar Gulcehre, Fethi Bougares, Holger Schwenk, and Yoshua Bengio. 2014. Learning phrase representations using rnn encoder-decoder for statistical machine translation. In *Proceedings of EMNLP*.
- Junyoung Chung, Caglar Gulcehre, KyungHyun Cho, and Yoshua Bengio. 2014. Empirical evaluation of gated recurrent neural networks on sequence modeling. *arXiv preprint arXiv:1412.3555*.
- Ronan Collobert, Jason Weston, Léon Bottou, Michael Karlen, Koray Kavukcuoglu, and Pavel Kuksa. 2011. Natural language processing (almost) from scratch. *The Journal of Machine Learning Research*, 12:2493–2537.
- Misha Denil, Alban Demiraj, Nal Kalchbrenner, Phil Blunsom, and Nando de Freitas. 2014. Modelling, visualising and summarising documents with a single convolutional neural network. *arXiv preprint arXiv:1406.3830*.
- John Duchi, Elad Hazan, and Yoram Singer. 2011. Adaptive subgradient methods for online learning and stochastic optimization. *The Journal of Machine Learning Research*, 12:2121–2159.
- Salah El Hihi and Yoshua Bengio. 1995. Hierarchical recurrent neural networks for long-term dependencies. In *NIPS*, pages 493–499. Citeseer.
- Jeffrey L Elman. 1990. Finding structure in time. *Cognitive science*, 14(2):179–211.

- Alex Graves. 2013. Generating sequences with recurrent neural networks. *arXiv preprint arXiv:1308.0850*.
- Sepp Hochreiter and Jürgen Schmidhuber. 1997. Long short-term memory. *Neural computation*, 9(8):1735–1780.
- Sepp Hochreiter, Yoshua Bengio, Paolo Frasconi, and Jürgen Schmidhuber. 2001. Gradient flow in recurrent nets: the difficulty of learning long-term dependencies.
- Baotian Hu, Zhengdong Lu, Hang Li, and Qingcai Chen. 2014. Convolutional neural network architectures for matching natural language sentences. In Advances in Neural Information Processing Systems.
- Nal Kalchbrenner, Edward Grefenstette, and Phil Blunsom. 2014. A convolutional neural network for modelling sentences. In *Proceedings of ACL*.
- Yoon Kim. 2014. Convolutional neural networks for sentence classification. *arXiv preprint arXiv:1408.5882*.
- Jan Koutnik, Klaus Greff, Faustino Gomez, and Juergen Schmidhuber. 2014. A clockwork rnn. In Proceedings of The 31st International Conference on Machine Learning, pages 1863–1871.
- Quoc V. Le and Tomas Mikolov. 2014. Distributed representations of sentences and documents. In *Proceedings of ICML*.
- Xin Li and Dan Roth. 2002. Learning question classifiers. In *Proceedings of the 19th International Conference on Computational Linguistics*, pages 556– 562.
- Andrew L Maas, Raymond E Daly, Peter T Pham, Dan Huang, Andrew Y Ng, and Christopher Potts. 2011. Learning word vectors for sentiment analysis. In Proceedings of the 49th Annual Meeting of the Association for Computational Linguistics: Human Language Technologies-Volume 1, pages 142–150. Association for Computational Linguistics.
- Tomas Mikolov, Martin Karafiát, Lukas Burget, Jan Cernockỳ, and Sanjeev Khudanpur. 2010. Recurrent neural network based language model. In *IN-TERSPEECH*.
- Tomas Mikolov, Kai Chen, Greg Corrado, and Jeffrey Dean. 2013a. Efficient estimation of word representations in vector space. *arXiv preprint arXiv:1301.3781*.
- Tomas Mikolov, Ilya Sutskever, Kai Chen, Greg S Corrado, and Jeff Dean. 2013b. Distributed representations of words and phrases and their compositionality. In *NIPS*, pages 3111–3119.
- Jeff Mitchell and Mirella Lapata. 2010. Composition in distributional models of semantics. *Cognitive science*, 34(8):1388–1429.

- Jordan B Pollack. 1990. Recursive distributed representations. *Artificial Intelligence*, 46(1):77–105.
- Richard Socher, Cliff C Lin, Chris Manning, and Andrew Y Ng. 2011a. Parsing natural scenes and natural language with recursive neural networks. In Proceedings of the 28th International Conference on Machine Learning (ICML-11), pages 129–136.
- Richard Socher, Jeffrey Pennington, Eric H Huang, Andrew Y Ng, and Christopher D Manning. 2011b. Semi-supervised recursive autoencoders for predicting sentiment distributions. In *Proceedings of the Conference on Empirical Methods in Natural Language Processing*, pages 151–161.
- Richard Socher, Brody Huval, Christopher D Manning, and Andrew Y Ng. 2012. Semantic compositionality through recursive matrix-vector spaces. In *Proceedings of the 2012 Joint Conference on Empirical Methods in Natural Language Processing and Computational Natural Language Learning*, pages 1201–1211.
- Richard Socher, Alex Perelygin, Jean Y Wu, Jason Chuang, Christopher D Manning, Andrew Y Ng, and Christopher Potts. 2013. Recursive deep models for semantic compositionality over a sentiment treebank. In *Proceedings of the conference on empirical methods in natural language processing* (*EMNLP*).
- Ilya Sutskever, Oriol Vinyals, and Quoc VV Le. 2014. Sequence to sequence learning with neural networks. In Advances in Neural Information Processing Systems, pages 3104–3112.
- Joseph Turian, Lev Ratinov, and Yoshua Bengio. 2010. Word representations: a simple and general method for semi-supervised learning. In *Proceedings of the 48th annual meeting of the association for computational linguistics*, pages 384–394. Association for Computational Linguistics.
- Sida Wang and Christopher D Manning. 2012. Baselines and bigrams: Simple, good sentiment and topic classification. In *Proceedings of the 50th Annual Meeting of the Association for Computational Linguistics: Short Papers-Volume 2*, pages 90–94. Association for Computational Linguistics.
- Paul J Werbos. 1990. Backpropagation through time: what it does and how to do it. *Proceedings of the IEEE*, 78(10):1550–1560.
- Kaisheng Yao, Baolin Peng, Yu Zhang, Dong Yu, Geoffrey Zweig, and Yangyang Shi. 2014. Spoken language understanding using long short-term memory neural networks. *IEEE SLT*.
- Han Zhao, Zhengdong Lu, and Pascal Poupart. 2015. Self-adaptive hierarchical sentence model. *arXiv* preprint arXiv:1504.05070.