CrudeOilNews: An Annotated Crude Oil News Corpus for Event Extraction

Meisin Lee, Lay-Ki Soon, Eu-Gene Siew, Ly Fie Sugianto

Monash University Malaysia Campus, Jalan Lagoon Selatan, 47500 Selangor, Malaysia {mei.lee, soon.layki, siew.eu-gene, lyfie.sugianto}@monash.edu

Abstract

In this paper, we present CrudeOilNews, a corpus of English Crude Oil news for event extraction. It is the first of its kind for Commodity News and serves to contribute towards resource building for economic and financial text mining. This paper describes the data collection process, the annotation methodology, and the event typology used in producing the corpus. Firstly, a seed set of 175 news articles were manually annotated, of which a subset of 25 news was used as the adjudicated reference test set for inter-annotator and system evaluation. The inter-annotator agreement was generally substantial, and annotator performance was adequate, indicating that the annotation scheme produces consistent event annotations of high quality. Subsequently, the dataset is expanded through (1) data augmentation and (2) Human-in-the-loop active learning. The resulting corpus has 425 news articles with approximately 11k events annotated. As part of the active learning process, the corpus was used to train basic event extraction models for machine labeling; the resulting models also serve as a validation or as a pilot study demonstrating the use of the corpus in machine learning purposes. The annotated corpus is made available for academic research purpose at https://github.com/meisin/CrudeOilNews-Corpus.

Keywords: Crude Oil News, Annotated Dataset, Event Extraction, Financial Information Extraction, English corpus

1. Introduction

Financial markets are sensitive to breaking news on economic events. Specifically for crude oil markets, it is observed in (Brandt and Gao, 2019) that news about macroeconomic fundamentals and geopolitical events affect the price of the commodity. Apart from fundamental market factors, such as supply, demand, and inventory, oil price fluctuation is strongly influenced by economic development, conflicts, wars, and breaking news (Wu et al., 2021). Therefore, accurate and timely automatic identification of events in news items is crucial for making timely trading decisions. Commodity news typically contains these few key information: (i) analysis of recent commodity price movements (up, down or flat), (ii) a retrospective view of notable event(s) that led to such a movement, and (iii) forecast or forward-looking analysis of supply-demand situation as well as projected commodity price targets. Here is a snippet taken from a piece of crude oil news:

(1) U.S. crude stockpiles **soared** by 1.350 million barrels in December from a mere 200 million barrels to 438.9 million barrels, due to this **oversupply** crude oil prices **plunged** more than 50% as Tuesday.

There is a small number of corpora in the Finance and Economics domain such as SENTiVENT in (Jacobs and Hoste, 2021), but all are focused on company-specific events and are used mainly for the purpose of stock price prediction. As acknowledged by (Jacobs and Hoste, 2021), due to the lack of annotated dataset in the Finance and Economics domain, only a handful of supervised approaches exist for Financial Informa-

tion Extraction. To the best of our knowledge, there is no available annotated corpus for crude oil or any other commodities. We aim to contribute towards resource building and facilitate future research in this area by introducing CrudeOilNews corpus, an event extraction dataset focusing on Macro-economic, Geopolitical, and crude oil supply and demand events. The annotation schema used are aligned to ACE (Automatic Content Extraction) and ERE (Entities, Relations, and Events) standards, so event extraction systems developed for ACE/ERE can be used readily on this corpus.

The contributions of this work are as follows:

- Introduced CrudeOilNews corpus, the first annotated corpus for crude oil consisting of 425 crude oil news articles. It is an ACE/ERE-like corpus with the following annotated: (i) Entity mentions, (ii) Events (triggers and argument roles), and (iii) Event Properties (Polarity, Modality, and Intensity:
- Introduced a new event property to capture a complete representation of events. The new property
 -INTENSITY captures the state of an existing event whether it further intensifies or eased;
- Addressed the obvious class imbalance in event properties by over-sampling minority classes and adding them into corpus through data augmentation;
- Used Human-in-the-Loop Active Learning to expand the corpus with model inference while optimizing human annotation effort to focus on just less confident (and likely less accurate) predictions.

2. Related Work

2.1. Annotation Methodologies

The annotation methodologies presented here are conceived based on the annotation standards of ACE, and ERE. An extensive comparison has been made in (Aguilar et al., 2014), where authors analyzed and provided a summary of the different annotation approaches. Subsequently, there were a number of works that expanded earlier annotation standards, such as in (O'Gorman et al., 2016), authors introduced the Richer Event Description (RED) corpus and methodologies that annotate entities, events, times, entities relations (co-reference and partial co-reference), and events relations (temporal, causal, and sub-events). We have strived to align to ACE/ERE programs as closely as possible, but have made minor adaptations to cater to unique characteristics found in crude oil news. Tense and Genericity defined in ACE2005 are dropped from our annotation scope while the new property - Intensity is introduced.

2.2. Finance and Economic Domain

In the domain of Finance and Economics, the majority of available datasets are on **company-related events** and are used mainly for extracting company-related events for company stock price prediction. A variety of methods are used in economic event detection, such as hand-crafted rule-sets, ontology knowledge-bases, and using techniques like distant, weakly or semi-supervised training. For a more targeted discussion, we focus only on manually annotated datasets suitable for **supervised** training.

In (Jacobs et al., 2018; Lefever and Hoste, 2016), the authors introduced a dataset focused on annotating continuous trigger spans of 10 types and 64 subtypes of company-economic events in a corpus of English and Dutch economic text, some examples of event types are Buy ratings, Debt, Dividend, Merger & acquisition, Profit, Quarterly results. As a continuation of the work, the authors introduced SENTiEVENT, a finegrained ACE/ERE-like dataset in (Jacobs and Hoste, 2021). Just like the earlier work, their focus is mainly on company-related and financial events. Among the list of defined event topology, the only category that overlaps with our work is "Macroeconomics", an event category that captures a broad range of events that is not company-specific such as economy-wide phenomena, and governmental policy in the news. While they choose to remain at a broad level, our work compliments theirs by defining key events in the Macroeconomic and Geo-political category at a detailed level. As part of the search for commodity news related resources, we came across RavenPack's crude oil

¹RavenPack is an analytics provider for financial services. Among their services are finance and economic news sentiment analysis. More information here: https://www.ravenpack.com/

dataset. This dataset is available through subscription at the Wharton Research Data Services (WRDS). It is made up of news headlines and a corresponding sentiment score generated by Ravenpack's own analytic engine. Unfortunately, this dataset is not suitable for the task of *supervised* event extraction as it only contains sentiment scores without any event annotations. However, Ravenpack's event taxonomy on crude oil-related events prove to be a useful resource in helping us define our own event typology. Details of event typology are covered in Section 4.3.1.

3. Dataset Collection

First, we crawled crude oil news articles from *invest-ing.com*², a financial platform, and financial/business news aggregator and is considered one of the top three global financial websites in the world.

We crawled news articles dating from Dec 2015 to Jan 2020 (50 months). From the pool of crude oil news, we uniformly sampled 175 pieces of news articles throughout the 50-month period to ensure events are evenly represented and not skewed towards a certain topic of a particular time window. These 175 news articles were duly annotated by two annotators, and they form the gold-standard annotation. For the purposes of assessing the inter-annotator agreement and evaluating the annotation guidelines, 25 news were selected out of the gold-standard dataset as the adjudicated set (ADJ).

4. Annotation Setup

The dataset is annotated using **Brat rapid annotation tool** (Stenetorp et al., 2012), a web-based tool for text annotation. An example of a sentence annotated using Brat is shown in Figure 1.

The annotation process is designed to have high interannotator agreement (IAA). One of the criteria is that the annotators should possess domain knowledge in business, finance, and economics. It is imperative for the annotators to understand financial and macroeconomic terms and concepts to interpret the text accurately and annotate events accordingly. For instance, sentences containing macro-economic terms such as contango, quantitative easing, and backwardation will require annotators to have finance and economics domain knowledge. To meet this criterion, we recruited two annotators from a pool of undergraduate students from the School of Business of a local university. Annotators were then given annotation training and provided with clear annotation schemas and examples. Every piece of text was duly annotated by two annotators independently.

The annotation was done based on the following layers sentence by sentence:

- Layer 1: Identify and annotate entity mentions.
- Layer 2: Annotate events by identifying event triggers.

²https://www.investing.com/commodities/crude-oil-news

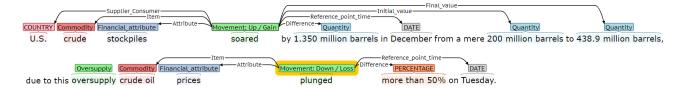


Figure 1: Annotation using Brat annotation tool: (i) entities (both nominal and named) are annotated with entity types listed above the respective words (in various colours except green), (ii) events trigger words are also annotated (in green), and (iii) entities are linked to their respective event trigger through arches. The argument roles these entities play in linked events are listed on the arches. Note: Event properties: modality, polarity and intensity are not shown here

- Layer 3: Using event triggers as anchors, identify and link surrounding entity mentions to their respective events. Annotate the argument roles each entity mention plays with respect to the events identified.
- Layer 4: Annotate event properties: modality, polarity and intensity.

After each layer, an adjudicator assessed the annotation and evaluated inter-annotator agreement before finalizing the annotation. For cases where there are annotation discrepancies, the adjudicator will act as the tie-breaker to decide on the final annotation. Once finalized, annotators then proceed with the next layer. This is done to ensure no accumulation of the previous layer's errors in the subsequent layers of annotation.

4.1. Annotation Guidelines

This section describes our definition of events and principles for annotation of entity mentions and events. Annotation of events is further divided into (i) annotating entity mentions, (ii) annotating event triggers, (iii) linking entity mentions to their respective events and identifying the argument roles each entity plays, (iv) assigning the right property labels to *Polarity*, *Modality* and *Intensity*.

4.2. Entity Mention

An entity mention is a reference to an object or a set of objects in the world, including named entities, nominal entities, and pronouns. For simplicity and convenience, **values**, and **temporal expressions** are also considered as entity mentions in this work. There are 21 entity types identified and annotated in the dataset, see Appendix C for the full list. Nominal entities relating to Finance and Economics are annotated. Apart from crude oil-related terms, below here are some examples of nominal entities found in the corpus and were duly annotated:

- attributes: price, futures, contract, imports, exports, consumption, inventory, supply, production
- economic entity: economic growth, economy, market(s), economic outlook, growth, dollar

4.3. Events

Events are defined as 'specific occurrences', involving 'specific participants'. The occurrence of an event is marked by the presence of an event trigger. In addition to identifying triggers, all of the participants of each event are also identified. An event's participants are *entities* that play a role in that Event. Details and rules for identifying event triggers and event Arguments are covered below:

Event Triggers Our annotation of *event trigger* is aligned to ERE where an event trigger (known as event nugget in the shared task in (Mitamura et al., 2015)) can be either a single word (main verb, noun, adjective, adverb) or a continuous multi-word phrase. Here are some examples found in the dataset:

- Verb: Houti rebels attacked Saudi Arabia.
- **Noun**: The government slapped **sanctions** against its petroleum....
- Adjective: A fast growing economy has...
- Multi-verb: The market bounced back....

Event trigger is the minimal span of text that most succinctly expresses the occurrence of an event. Annotators are instructed to keep the trigger as small as possible while maintaining the core lexical semantics of the event. For example, the phrase "Oil price edged lower", only the trigger word "lower" is annotated.

Event Arguments After event triggers and entity mentions are annotated, entities need to be linked up to form events. An event contains an event trigger and a set of event arguments. Referring to Figure 1, the event trigger **soared** is linked to seven entity mentions via arches. The argument role of each entity mention is labeled on each arch respectively, while entity types are labeled in various colours on top of each entity span. This information is also summarized in tabular format in Table 1.

4.3.1. Event Typology

According to (Brandt and Gao, 2019), who analyzed Ravenpack's sentiment score of each event type and oil price, events that move commodity prices are **geopolitical**, **macro-economic**, and **commodity supply and demand** in nature. Based on Ravenpack's event taxonomy, we have defined a set of 18 oil-related event types as our annotation scope. Event types and the cor-

Table 1: List of Event Arguments of example in Figure

	Entity	Argument Role			
	U.S.	SUPPLIER			
	crude	ITEM			
·	stockpiles	ATTRIBUTE			
•	1,350 million barrels	DIFFERENCE			
	December	REFERENCE_POINT_TIME			
	200 million barrels	INITIAL_VALUE			
	438.9 million barrels	FINAL_VALUE			

responding list of example trigger words and example key arguments are listed in Table 2. See Appendix D for event schema for all 18 event types.

4.3.2. Event Property: Event Polarity, Modality and Intensity

After events are identified, they are also assigned a label each for the properties respectively.

POLARITY (POSITIVE and NEGATIVE)

An event has the value POSITIVE unless there is an explicit indication that the event did not take place, in which case NEGATIVE is assigned.

MODALITY (ASSERTED and OTHER)

Event modality determines whether the event represents a "real" occurrence. ASSERTED is assigned if the author or speaker refers to it as though it were a real occurrence, and OTHER otherwise. OTHER covers believed events, hypothetical events, commanded and requested event, threats, proposed events, discussed events, desired events, promised events, and other unclear construct.

INTENSITY (NEUTRAL, INTENSIFIED, and
EASED)

Event intensity is a new event property, specifically created for this work to better represent events found in this corpus. Oftentimes, events reported in Crude Oil News is about the intensity of an existing event, whether the event is further intensified or eased.

Examples of events where one is INTENSIFIED and the other one EASED:

- (2) ...could hit Iraq 's output and *deepen* a supply **shortfall**. [INTENSIFIED]
- (3) Libya 's civil **strife** has been *eased* by potential peace talks. [EASED]

The event **strife** (civil unrest) in sentence (2) is not an event with negative polarity because the event has actually taken place but with reduced intensity. INTENSITY label is used to capture the interpretation accurately, showing that the civil unrest event has indeed taken place but now with updated 'intensity'.

With these three event properties, we can annotate and capture all essential information about an event. To further illustrate this point, consider the list of examples of complex events below:

(4) OPEC *cancelled* a *planned easing* of output **cuts**. [NEGATIVE, OTHER, EASED]

- (5) In order to end the global crisis, OPEC may *hesitate* to implement a *planned loosening* of output **curbs**. [NEGATIVE, OTHER, EASED]
- (6) Oil prices rose to \$110 a barrel on *rumours* of a *renewed* **strife**. [POSITIVE, OTHER, INTENSIFIED]

4.4. Inter-Annotator Agreement

Inter-annotator agreement (IAA) is a good indicator of how clear our annotation guidelines are, how uniformly annotators understand them, how robust are the event typology and overall how feasible the annotation task is. We evaluate IAA on each annotated category separately (see Table 3 for the list) using the most commonly measurement: Cohen's Kappa, with the exception of *entity spans* and *trigger spans*. These two annotations are made at the token level, forming spans of a single token or multiple continuous tokens. For the sub-tasks of entity mention detection and trigger detection, the token-level span annotations were unitized to compute IAA, this approach is similar to unitizing and measuring agreement in Named Entity Recognition(Mathet et al., 2015). According to (Hripcsak and Rothschild, 2005), Cohen's kappa is not the most appropriate measurement for IAA in Named Entity Recognition. In (Deleger et al., 2012), the authors provided an in-depth analysis of why is the case and proposed the use of pairwise F1 score as the measurement. Hence for the evaluation of entity spans and trigger spans, we report on both F1 as well as "token-level" kappa. Both scores were measured without taking into account the un-annotated tokens - labelled "O".

As for the rest of the annotation category, we report only on Cohen's Kappa as this is the standard measure of IAA for the classification task. We calculate the agreement by comparing annotation outcomes of the two annotators with each other, arbitrarily treating one as the 'gold' reference. We also scored each annotator separately on the adjudicated (ADJ) set. The ADJ set consists of 25 documents collected through correcting and combining the manual annotations of these documents by the adjudicator. The final scores are calculated by averaging the results across all comparisons. Table 3 shows the average agreement scores for all annotation categories.

The event nugget scoring method introduced in (Liu et al., 2015) was not used here because their assessment is rolled up into "Span", "Type", and "Realis", too coarse to show IAA on each annotation category.

Analysis We benchmark these IAA scores with the 'strength of agreement' of each Kappa ranges as set out by (Landis and Koch, 1977). Most annotation categories achieved a *substantial agreement* with the exception of *Intensity* classification. This is because classifying *Intensity* is more challenging where some of the cue words for determining the event intensity are themselves trigger words. For example:

Table 2: List of Event types with example trigger words and example key arguments.

Event Type	Example Trigger Word(s)	Example key arguments		
1. CAUSED-MOVEMENT-	cut, trim, reduce, disrupt, curb, squeeze,	oil production, oil supplies, interest		
DOWN-LOSS	choked off	rate, growth forecast		
2. CAUSED-MOVEMENT-UP-	boost, revive, ramp up, prop up, raise	oil production, oil supplies, growth		
GAIN		forecast		
3. CIVIL-UNREST	violence, turmoil, fighting, civil war, con-	Libya, Iraq		
	flicts			
4. CRISIS	crisis, crises	debt, financial		
5. EMBARGO	embargo, sanction	Iraq, Russia		
6. GEOPOLITICAL-TENSION	war, tensions, deteriorating relationship	Iraq-Iran		
7. GROW-STRONG	grow, picking up, boom, recover, expand,	oil production, economic growth, U.S.		
	strong, rosy, improve, solid	dollar, crude oil demand		
8. MOVEMENT-DOWN-LOSS	fell, down, less, drop, tumble, collapse,	crude oil price, U.S. dollar, gross do-		
plunge, downturn, slump, slide, decline		mestic product (GDP) growth		
9. MOVEMENT-FLAT	unchanged, flat, hold, maintained	oil price		
10. MOVEMENT-UP-GAIN	up, gain, rise, surge, soar, swell, increase,	oil price, U.S. employment data, gross		
	rebound	domestic product (GDP) growth		
11. NEGATIVE-SENTIMENT	worries, concern, fears			
12. OVERSUPPLY	glut, bulging stock level, excess supplies			
13. POSITION-HIGH	high, highest, peak, highs			
14. POSITION-LOW	low, lowest, lows, trough			
15. PROHIBITION	ban, bar, prohibit	exports, imports		
16. SHORTAGE	shortfall, shortage, under-supplied	oil supply		
17. SLOW-WEAK	slow, weak, tight, lackluster, falter, weaken,	global economy, regional economy,		
	bearish, slowdown, crumbles	economic outlook, crude oil demand		
18. TRADE-TENSIONS	price war, trade war, trade dispute	U.SChina		

Table 3: IAA for all annotation categories. For categories involving spans (marked by*), both Cohen's kappa (calculated at "token level") and F1 score measurements are provided.

Task	Cohen's Kappa κ	F1 Score
Entity spans*	0.82	0.91
Trigger spans*	0.68	0.75
Entity Type	0.89	-
Event Type	0.79	-
Argument Role	0.78	-
Event Polarity	0.70	-
Event Modality	0.63	-
Event Intensity	0.59	-

(7) **Oversupply** could <u>rise</u> next year when Iraq starts to export more oil.

The word *rise* here is a cue word to indicate that oversupply might be further INTENSIFIED, but it also could be misinterpreted as another separate event. On the other hand, we achieve very high agreement on identifying entity spans. This is because entities in the news articles are majority Named Entities with very clear span boundaries, and classifying the entities to the correct entity type is also rather straightforward. Even for nominal entities such as *crude oil*, *oil markets*, etc, their span boundaries are clear.

The common mistake in trigger span detection and classification is the different interpretation of the minimum span of an event trigger. Examples of common annotation errors are: (i) the trigger word for "crude oil"

inched higher" should be just "higher", and (ii) "Oil **pursued an upward trend**" should be just "upward trend".

From the cases where annotators disagree, we analyze and found that most of them stem from differences in interpreting special concepts, for example:

- The word *outlook*, should it be interpreted as *fore-cast*? Or should it be considered as a cue word for event modality?
- If events surrounding US *employment* data are annotated, then what about *unemployment*? Should this be treated as employment data but negated using negative polarity?
- How should double negation be treated? For example, 'failed attempt to prevent a steep drop in oil prices', both *failed* and *prevent* are considered negative polarity cue words, creating a double negation situation.

For these non-straightforward cases, each one was handled on a case-by-case basis where the adjudicator discussed each situation with the annotators to seek consensus before finalizing an agreed annotation.

5. Expanding the Dataset

Manual annotations are labour-intensive and timeconsuming, as this is seen in our gold-standard manual annotation where it consists of only 175 documents or news articles. To produce a sufficiently large dataset useful for supervised event extraction, we utilize (1) Data Augmentation and (2) Human-in-the-Loop Active Learning.

Table 4: Event Properties Distribution and classification results (F1-score) before and after data augmentation.
Prior to data augmentation: the corpus shows obvious class imbalance for all three event properties. Post-Data
Augmentation: Class distribution is slightly adjusted and F1-scores for minority classes improved accordingly.

	Gold	Dev Set	Before	Augmentation	Update	ed Count	After
Event Properties	Ratio	# Events	F1	# Events	Ratio	# Events	F1
Polarity: POSITIVE	97.01%	2,855	0.76	965	95.40%	3,820	0.76
Polarity: NEGATIVE	2.99%	88	0.24	96	4.60%	184	0.39
Modality: ASSERTED	82.94%	2,441	0.71	771	80.22%	3,212	0.74
Modality: OTHER	17.06%	502	0.35	290	19.78%	792	0.42
Intensity: NEUTRAL	93.78%	2,760	0.76	745	87.54%	3,505	0.85
Intensity: EASED	3.64%	107	0.36	196	7.57%	303	0.49
Intensity: INTENSIFIED	2.58%	77	0.25	120	4.90%	196	0.37

5.1. Data Augmentation

The main purpose of introducing augmented data is to address the issue of serious class imbalance in Event Properties in the dataset. Table 4 shows event properties classification results. The pink-coloured cells show the model's F1-score when trained on gold-standard dev dataset, F1-scores for minority classes are rather low. As a strategy to overcome class imbalance, we manually over-sample the minority classes for data augmentation and introduce them into the dataset. To this end, we carried out data augmentation through (i) trigger word replacement and (ii) event argument replacement).

Trigger word replacement: FrameNet³ was utilized to augment available data and to generate both diverse and valid examples. Authors in (Aguilar et al., 2014) pointed out that all events, relations, and attributes that were represented by ACE/ERE can be mapped to FrameNet representations through some adjustments. In the selected sentences, we replaced the event trigger words with words (known as **lexical units** in FrameNet) of the same frame in FrameNet. The idea is to replace the existing trigger word with another valid trigger word while maintaining the same semantic meaning (in FrameNet's term - maintaining the same frame). Through this exercise, we also introduced richer lexical variance in the dataset.:

(8) The benchmark for oil prices advanced 1.29% to \$74.71.

Candidates: [surged, rose, appreciated, climbed]

Event argument replacement Event argument replacement candidates were chosen from a pool of candidates of the same entity type and the same argument role within the pool of existing annotations, as illustrated below:

(9)after civil-unrest in Libya...

Candidates: [Iraq, Nigeria, Ukraine]

After adding augmented data into the training, the green-coloured cells in Table 4 show improved F1 scores for minority classes across all three event properties. We add augmented data into the gold-standard

dev set to form the **new development set** and use it to train baseline models for human-in-the-loop active learning.

5.2. Human-in-the-loop Active Learning

Active learning is well-motivated in many modern machine learning problems where data may be abundant but labels are scarce or expensive to acquire (Settles, 2009). Human-in-the-loop Active Learning is a strategy of utilizing human expertise in data annotation in a more efficient manner. It is a process of training a model with available labeled data and then using the model to predict on unlabeled data. Predictions that are 'uncertain' (or of low confidence) are then given to human experts for verification. Verified labels are then added into the pool of labeled dataset for training. These predictions are chosen based on uncertainty sampling, a sampling strategy to filter out predictions that the model is least confident in. This way, we narrow down the scope and have human experts work specifically on these instances. Rather than blindly adding more training data incurring more cost and time, here we target instances that are near the model's decision boundary, they are valuable when labeled correctly and added to the training data to improve model performance. The whole active learning process is shown in Figure 2.

Least Confidence score : Least confidence score, ϕ_{LC} captures how un-confident (or uncertain) a model prediction is. For a probability distribution over a set of labels y for the input x, the least confidence score is given by the following equation, where y^* is the highest confidence softmax score:

$$\phi_{LC}(x) = (1 - P(y^*|x)) \times \frac{n}{n-1}$$
 (1)

The equation produces a *Least Confidence (LC)* scores to a 0-1 range, where 1 is the most uncertain score while 0 is the most confidence score, n is the number of classes for y. The score is normalized for n number of classes by multiplying the result by the number of classes, and divided by n-1. Hence it can be used in binary classification as well as multi-class classification . Any model predictions with ϕ_{LC} score above the

³https://framenet.icsi.berkeley.edu

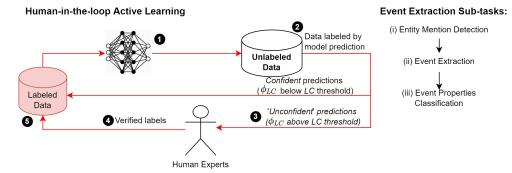


Figure 2: Human-in-the-loop active learning cycle: (1) training the model with labeled data, (2) using the model to label new data via model prediction, (3) generating sample instances via uncertainty sampling, (4) validating these sample instance by human experts (relabeling if necessary), and (5) adding checked instances to the pool of training data and re-train the models. Steps 1 - 5 are repeated for each event extraction sub-task.

threshold is sampled as they are most likely to be classified wrongly and need to be relabeled by a human annotator.

5.2.1. Baseline models

As the baseline for the first round of Active Learning, we trained a number of basic or 'vanilla' machine learning models, one for each sub-tasks using the **new development set** (described in Section 5.1) as training data and ADJ set as test data (See Table 5 for key statistics). These "vanilla" models also act as the pilot study demonstrating the use of this dataset in event extraction. The following section describes how these models are trained.

Entity Mention Detection Model : We formalize Entity Mention Detection task as a multi-class token classification task. Similar to the approach used in (Nguyen et al., 2016), we employ BIO annotation schema to assign entity type labels to each token in the sentences. For the model architecture, we use Huggingface's BERTForTokenClassification to fine-tune on this task.

Event Extraction Model: We jointly train Event Detection together with Argument Role Prediction using JMEE (Joint Multiple Event Extraction), an event extraction solution proposed by (Liu et al., 2018). The original version of JMEE uses GloVe word embedding; for this work we used a modified version of JMEE that replaces GloVe with BERT (Devlin et al., 2019) contextualized word embeddings, and codes are available here.

Event Properties Classification: We use BERTForSequenceClassification model to fine-tune on this task. For every event identified in the earlier model, we extract the event 'scope' as input for the training. This 'scope' is made up of the trigger word(s) being the anchor plus n tokens surrounding it. For the training, we use n=8. Using the example sentence presented in Figure 1, the 'scope' for the second event is "oversupply crude oil prices plunged more than 50% on". This sequence of text is fed into the model for event property classification.

5.2.2. Experiments & Analysis

Least Confidence (LC) threshold : In order to find the optimum sample size for human relabeling, we need to determine the suitable LC threshold. We design the uncertainty sampling exercise as a Binary Classification task with two outcomes: sampled and notsampled. We experimented with different threshold values to find the optimum sample size for human validation. Apart from being used in the IAA study, the adjudicated (ADJ) set is also used here as the hold-out set to determine the best LC threshold. We checked the sampled and not-sampled instances against the groundtruth in ADJ, and were able to construct the confusion matrix and obtain Precision, Recall, and F1 scores. Ideally, we want a high *Recall* score (sample as many erroneous cases as possible for human relabeling) and a high Precision score as well (identify only relevant instances for correction by keeping correct ones away from being sampled). We experimented with different LC threshold value ranging from 0 to 1 in order to find the best threshold that produces sampled and not-sampled split with the best F1 score (the highest precision-recall pair). We carry out all iterations of active learning (described next) using the following LC thresholds: Entity Mention Detection - 0.60, Trigger Detection - 0.55, Argument Roles Prediction - 0.50, Event Polarity - 0.40, Modality - 0.30, and Intensity - 0.45.

Experiments:

We carried out five iterations of active learning, each iteration involves 50 unlabeled crude oil news being labeled through model prediction. Then we ran uncertainty sampling and arranged for two annotators to validate the samples and relabel them if needed. For sentence not sampled, they are deemed 'confident' and therefore being validated/checked by just a single annotator.

Analysis: Overall, we see improvements in model performance across all sub-tasks. As shown in Figure 3, model performance progressively improved after each iteration. This is because as more annotated

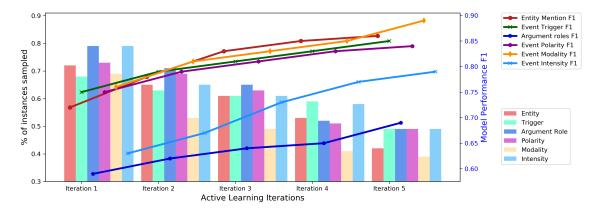


Figure 3: Results of Active Learning of five iterations of Human-in-the-loop Active Learning: (i) the bar chart captures the percentage of data sampled as part of uncertainty sampling; (ii) the line graph shows the model performance (Micro F1 measure) for each sub-tasks. There is an inverse relationship between model performance and the percentage of data sampled through uncertainty sampling. See Tables 7 and 8 for results in tabular form.

training data are added to the training, the more "confident" the model gets the fewer instances are sampled under *uncertainty sampling* in each iteration. This inverse relationship is shown in Figure 3. It is clear that as model performance (Micro F1 measure) improves, the percentage of sampled data decreases.

The least confidence sampling approach is very effective in identifying data points that are near the model's decision boundary. In the case of event type, typically these are events types that can easily confused with other types. For example, the model erroneously classify **trade tension** as Geopolitical—Tension when the right class should be Trade—Tensions. As the word 'tension' exists in both event types, it is understandable why the model makes such a mistake. Least confidence sampling is also able to pick up instances of minority classes. Due to the fact that for minority classes, the model has significantly fewer data to learn from, leading the model to generate predictions that are less 'confident'.

6. Corpus Statistics and Analysis

In total, we managed to produce a final dataset consisting of **425 documents**, which consist of **7,059 sentences**, **10,578 events**, **22,267 arguments**. The breakdown is shown in Table 5.

Table 5: Statistics of CrudeOilNews corpus.

	Gold-	standard	Aug	5-Iter
	Dev Test/ADJ			Active L.
# documents	150	25	-	250
# sentences	2,557	377	372	3,753
# tokens	68,219	9,754	12,695	99,884
# Entities	7,120	1,970	1,838	19,417
# Events	2,943	577	1,061	5,997
# Arguments	5,716	1,276	1,693	13,582

6.1. Key Characteristics

We observe a few key characteristics of this corpus that are distinct from ACE2005 and ERE datasets. These

need to be taken into consideration when adapting existing event extraction systems or building a new one for this corpus:

- 1. Obvious class imbalance in event properties distribution where the majority class outnumbers the minority classes by a large margin (see Table 4). We have attempted to minimize this margin by oversampling minority classes through data augmentation, but the margin is still quite substantial;
- 2. Homogenous entity types but play different argument roles (e.g., price non-distinguishable from entity type MONEY or UNIT-PRICE, play different role such as opening price, closing price, and price difference).
- 3. Number intensity: Numbers (e.g., price, difference, percentage of change) and dates (including date of the opening price, dates of closing price) are abundant.

7. Conclusion and Future Work

Event extraction in the domain of finance and economics at the moment are limited to company-related events only. To contribute to the building of resources in this domain, we have presented CrudeOilNews corpus, an ACE/ERE-like corpus. This corpus contains 425 documents, with around 11,000 events annotated. We have also shared methodologies of how these information were annotated. The inter-annotator agreement is generally substantial, and annotator performance is adequate, indicating that the annotation scheme produces consistent event annotations of high quality.

There are a number of avenues for future work. The main area that can be further explored is to expand the annotation scope to cover more event types. Next, this work can also be expanded to cover event co-reference and event-event relations such as causal-relation, main-sub-event, event-sequence, and contradictory event relation. Besides that, the current sentence-level annotation can be extended to cater for event relations spanning multiple sentences, so that event extraction and relation extract can be done at the document level.

8. Bibliographical References

- Aguilar, J., Beller, C., McNamee, P., Van Durme, B., Strassel, S., Song, Z., and Ellis, J. (2014). A comparison of the events and relations across ace, ere, tac-kbp, and framenet annotation standards. In *Proceedings of the Second Workshop on EVENTS: Definition, Detection, Coreference, and Representation*, pages 45–53.
- Brandt, M. W. and Gao, L. (2019). Macro fundamentals or geopolitical events? a textual analysis of news events for crude oil. *Journal of Empirical Finance*, 51:64–94.
- Deleger, L., Li, Q., Lingren, T., Kaiser, M., Molnar, K., et al. (2012). Building gold standard corpora for medical natural language processing tasks. In *AMIA Annual Symposium Proceedings*, volume 2012, page 144. American Medical Informatics Association.
- Devlin, J., Chang, M.-W., Lee, K., and Toutanova, K. (2019). BERT: Pre-training of deep bidirectional transformers for language understanding. In *Proceedings of the 2019 Conference of the North American Chapter of the Association for Computational Linguistics: Human Language Technologies, Volume 1 (Long and Short Papers)*, pages 4171–4186, Minneapolis, Minnesota, June. Association for Computational Linguistics.
- Hripcsak, G. and Rothschild, A. S. (2005). Agreement, the f-measure, and reliability in information retrieval. *Journal of the American medical informatics association*, 12(3):296–298.
- Jacobs, G. and Hoste, V. (2021). Sentivent: enabling supervised information extraction of companyspecific events in economic and financial news. *Lan*guage Resources and Evaluation, pages 1–33.
- Jacobs, G., Lefever, E., and Hoste, V. (2018). Economic event detection in company-specific news text. In *The 56th Annual Meeting of the Association for Computational Linguistics*, pages 1–10. Association for Computational Linguistics.
- Landis, J. R. and Koch, G. G. (1977). The measurement of observer agreement for categorical data. *biometrics*, pages 159–174.
- Lefever, E. and Hoste, V. (2016). A classification-based approach to economic event detection in dutch news text. In *Proceedings of the Tenth International Conference on Language Resources and Evaluation (LREC'16)*, pages 330–335.
- Liu, Z., Mitamura, T., and Hovy, E. (2015). Evaluation algorithms for event nugget detection: A pilot study. In *Proceedings of the The 3rd Workshop on EVENTS: Definition, Detection, Coreference, and Representation*, pages 53–57.
- Liu, X., Luo, Z., and Huang, H. (2018). Jointly multiple events extraction via attention-based graph information aggregation. In *Proceedings of the 2018 Conference on Empirical Methods in Natural Language Processing*, pages 1247–1256, Brussels, Bel-

- gium, October-November. Association for Computational Linguistics.
- Mathet, Y., Widlöcher, A., and Métivier, J.-P. (2015). The unified and holistic method gamma (γ) for interannotator agreement measure and alignment. *Computational Linguistics*, 41(3):437–479.
- Mitamura, T., Yamakawa, Y., Holm, S., Song, Z., Bies, A., Kulick, S., and Strassel, S. (2015). Event nugget annotation: Processes and issues. In *Proceedings of the The 3rd Workshop on EVENTS: Definition, Detection, Coreference, and Representation*, pages 66–76.
- Nguyen, T. H., Cho, K., and Grishman, R. (2016). Joint event extraction via recurrent neural networks. In *Proceedings of the 2016 Conference of the North American Chapter of the Association for Computational Linguistics: Human Language Technologies*, pages 300–309.
- O'Gorman, T., Wright-Bettner, K., and Palmer, M. (2016). Richer event description: Integrating event coreference with temporal, causal and bridging annotation. In *Proceedings of the 2nd Workshop on Computing News Storylines (CNS 2016)*, pages 47–56, Austin, Texas, November. Association for Computational Linguistics.
- Settles, B. (2009). Active learning literature survey.
- Stenetorp, P., Pyysalo, S., Topić, G., Ohta, T., Ananiadou, S., and Tsujii, J. (2012). Brat: a web-based tool for nlp-assisted text annotation. In *Proceedings of the Demonstrations at the 13th Conference of the European Chapter of the Association for Computational Linguistics*, pages 102–107.
- Wu, B., Wang, L., Lv, S.-X., and Zeng, Y.-R. (2021). Effective crude oil price forecasting using new text-based and big-data-driven model. *Measurement*, 168:108468.

A. Detailed Corpus Statistics

Table 6: Event type distribution and sentence level counts

	Gold Annotation		Augmented	5-Iter AL	Final Count	
Event type	Dev	Test/ADJ			# Instance	Ratio
1. Cause-movement-down-loss	359	37	179	426	1,001	9.46%
2. Cause-movement-up-gain	72	7	16	83	178	1.68%
3. Civil-unrest	57	3	43	47	150	1.42%
4. Crisis	19	4	11	34	68	0.64%
5. Embargo	115	7	44	44	210	1.99%
6. Geopolitical-tension	42	10	25	125	202	1.91%
7. Grow-strong	167	16	71	280	534	5.05%
8. Movement-down-loss	697	149	213	1,881	2,940	27.70%
9. Movement-flat	47	2	14	42	105	0.99%
10. Movement-up-gain	683	178	203	1,637	2,701	25.53%
11. Negative-sentiment	116	43	73	307	539	0.99%
12. Oversupply	65	9	45	112	231	2.18%
13. Position-high	132	33	19	377	561	5.03%
14. Position-low	99	47	24	323	493	4.66%
15. Prohibition	39	1	3	6	49	0.46%
16. Shortage	31	1	10	5	47	0.44%
17. Slow-weak	164	27	52	262	505	4.77%
18. Trade-tensions	39	3	16	6	64	0.61%
Total	2,943	577	1,061	5,997	10,578	

B. Active Learning details

Table 7: The percentage of instances (not number of sentences) sampled through uncertainty sampling (ϕ_{LC} score above the threshold value). In each active learning iteration, 50 unlabeled crude oil news were randomly selected and labeled through model prediction. See Figure 3 for results in graph form.

	Entity	Trigger	Arguments	Polarity	Modality	Intensity
Threshold	0.6	0.55	0.50	0.40	0.30	0.45
Iter.	% of # tokens	% of # tokens	% of Trigger-Entity Pair	% of events	% of events	% of events
1	72	68	75	73	69	79
2	65 63		71	69	53	65
3	61	61	65	63	49	61
4	53	59	62	51	41	58
5	42 49		51	49	39	49

Table 8: Model performance (Micro F1-score) across varying amount of training data. As the amount of training data increases, the performance of each model increases as well. System evaluation is done on Gold-standard Test/ADJ Set. See Figure 3 for results in graph form.

Iter.	Training Set	Entity	Trigger	Argument	Polarity	Modality	Intensity
-	Gold Dev	0.71	0.74	0.56	0.74	0.71	0.75
-	Gold Dev + Augmented (New Dev)	0.72	0.75	0.57	0.75	0.73	0.75
1	New Dev + 50 docs	0.72	0.75	0.59	0.75	0.76	0.73
2	New Dev + 100 docs	0.78	0.79	0.62	0.79	0.81	0.77
3	New Dev + 150 docs	0.83	0.81	0.64	0.81	0.83	0.81
4	New Dev + 200 docs	0.85	0.83	0.65	0.83	0.85	0.82
5	New Dev + 250 docs	0.86	0.85	0.69	0.84	0.89	0.83

Note: New development set the baseline model described in Section 5.2.1.

C. Entity Mention Types

Table 9: List of Entity Types

Entity Type	Examples
1. Commodity	oil, crude oil, Brent, West Texas Intermediate (WTI), fuel, U.S Shale, light sweet
	crude, natural gas
2. Country**	Libya, China, U.S, Venezuela, Greece
3. Date**	1998, Wednesday, Jan. 30, the final quarter of 1991, the end of this year
4. Duration**	two years, three-week, 5-1/2-year, multiyear, another six months
5. Economic Item	economy, economic growth, market, economic outlook, employment data, cur-
	rency, commodity-oil
6. Financial attribute	supply, demand, output, production, price, import, export
7. Forecast target	forecast, target, estimate, projection, bets
8. Group	global producers, oil producers, hedge funds, non-OECD, Gulf oil producers
9. Location**	global, world, domestic, Middle East, Europe
10. Money**	\$60, USD 50
11. Nationality**	Chinese, Russian, European, African
12. Number**	(any numerical value that does not have a currency sign)
13. Organization**	OPEC, Organization of Petroleum Exporting Countries, European Union, U.S.
	Energy Information Administration, EIA
14. Other activities	(free text)
15. Percent**	25%, 1.4 percent
16. Person**	Trump, Putin (and other political figures)
17. Phenomenon	(free text)
18. Price unit	\$100-a-barrel, \$40 per barrel, USD58 per barrel
19. Production Unit	170,000 bpd, 400,000 barrels per day, 29 million barrels per day
20. Quantity	1.3500 million barrels, 1.8 million gallons, 18 million tonnes
21. State or province**	Washington, Moscow, Cushing, North America

D. Event Schema

D.1. Movement-down-loss, Movement-up-gain, Movement-flat

Example sentence: [Globally] [crude oil] [futures] **surged** [\$2.50] to [\$59 per barrel] on [Tuesday].

Role	Entity Type	Argument Text
Type	Nationality, Location	globally
Place	Country, Group, Organization, Location, State or province, Nation-	
	ality	
Supplier_consumer	Organization, Country, State_or_province, Group, Location	
Reference_point_time	Date	Tuesday
Initial_reference_point	Date	
Final_value	Percentage, Number, Money, Price_unit, Production_unit, Quantity	\$59 per barrel
Initial_value	Percentage, Number, Money, Price_unit, Production_unit, Quantity	
Item	Commodity, Economic_item	crude oil
Attribute	Financial_attribute	futures
Difference	Percentage, Number, Money, Production_unit, Quantity	\$2.50
Forecast	Forecast_target	
Duration	Duration	
Forecaster	Organization	

D.2. Caused-movement-down-loss, Caused-movement-up-gain

Example sentence: The [IMF] earlier said it **reduced** its [2018] [global] [economic growth] [forecast] to [3.30%] from a [July] forecast of [4.10%].

Role	Entity Type	Argument Text
Type	Nationality, Location	global
Place	Country, Group, Organization, Location, State or province, Nation-	West African,
	ality	European
Supplier_consumer	Organization, Country, State_or_province, Group, Location	
Reference_point_time	Date	2018
Initial_reference_point	Date	July
Final_value	Percentage, Number, Money, Price_unit, Production_unit, Quantity	3.30%
Initial_value	Percentage, Number, Money, Price_unit, Production_unit, Quantity	4.10%
Item	Commodity, Economic_item	economic
		growth
Attribute	Financial_attribute	
Difference	Percentage, Number, Money, Production_unit, Quantity	
Forecast	Forecast_target	forecast
Duration	Duration	
Forecaster	Organization	IMF

D.3. Position-high, Position-low

Example sentence: The IEA estimates that U.S. crude oil is expected to seek higher ground until reaching a [5-year] **peak** in [late April] of about [17 million bpd].

Role	Entity Type	Argument Text
Reference_point_time	Date	late April
Initial_reference_point	Date	
Final_value	Percentage, Number, Money, Price_unit, Production_unit, Quantity	17 million bpd
Initial_value	Percentage, Number, Money, Price_unit, Production_unit, Quantity	
Item	Commodity, Economic_item	
Attribute	Financial_attribute	
Difference	Percentage, Number, Money, Production_unit, Quantity	
Duration	Duration	5-year

D.4. Slow-weak, Grow-strong

Example sentence: [U.S.] [employment data] **strengthens** with the euro zone.

Role	Entity Type	Argument Text
Type	Nationality, Location	
Place	Country, Group, Organization, Location, State or province, Nation-	U.S.
	ality	
Supplier_consumer	Organization, Country, State_or_province, Group, Location	
Reference_point_time	Date	
Initial_reference_point	Date	
Final_value	Percentage, Number, Money, Price_unit, Production_unit, Quantity	
Initial_value	Percentage, Number, Money, Price_unit, Production_unit, Quantity	
Item	Commodity, Economic_item	employment
		data
Attribute	Financial_attribute	
Difference	Percentage, Number, Money, Production_unit, Quantity	
Forecast	Forecast_target	
Duration	Duration	
Forecaster	Organization	

D.5. Prohibiting

Example sentence: [Congress] **banned** most [U.S.] [crude oil] [exports] on [Friday] after price shocks from the 1973 Arab oil embargo.

Role	Entity Type	Argument Text
Imposer	Organization, Country, Nationality, State or province, Person,	Congress
	Group, Location	
Imposee	Organization, Country, Nationality, State or province, Group	U.S.
Item	Commodity, Economic_item	crude oil
Attribute	Financial_attribute	exports
Reference_point_time	Date	Friday
Activity	Other_activities	

D.6. Oversupply

Example sentence: [Forecasts] for an [crude] **oversupply** in [West African] and [European] [markets] [early June] help to push the Brent benchmark down more than 20% January.

Role	Entity Type	Argument Text
Place	Country, Group, Organization, Location, State or province, Nation-	West African,
	ality	European
Reference_point_time	Date	this year
Item	Commodity	crude
Attribute	Financial_attribute	markets
Difference	Production_unit	
Forecast	Forecast_target	forecasts

D.7. Shortage

Example Sentence: Oil reserves are within "acceptable" range in most oil consuming countries and there is no **shortage** in [oil] [supply] [globally], the minister added.

Role	Entity Type	Argument Text
Place	Country, State or province, Location, Nationality	Congress
Item	Commodity	crude oil
Attribute	Financial_attribute	exports
Type	Location	globally
Reference_point_time	Date	

D.8. Civil Unrest

Example sentence: The drop in oil prices to their lowest in two years has caught many observers off guard, coming against a backdrop of the worst **violence** in [Iraq] [this decade].

Role	Entity Type	Argument Text
Place	Country, State or province, Location, Nationality	Iraq
Reference_point_time	Date	this decade

D.9. Embargo

Example sentence: The [Trump administration] imposed a "strong and swift" economic **sanctions** on [Venezuela] on [Thursday].

Role	Entity Type	Argument Text
Imposer	Organization, Country, Nationality, State or province, Person,	Trump adminis-
	Group, Location	tration
Imposee	Organization, Country, Nationality, State or province, Group	Venezuela
Reference_point_time	Date	Thursday

Note: 'Imposee' is not formally a word, but used here as a shorter version of "Party whom the action was imposed on.

D.10. Geo-political Tension

Example sentence: Deteriorating relations between [Iraq] and [Russia] [first half of 2016] ignited new fears of supply restrictions in the market.

Role	Entity Type	Argument Text
Participating_countries	Country, Group, Organization, Location, State or province, Nation-	U.S., China
	ality	
Reference_point_time	Date	early June

D.11. Crisis

Example Sentence: Asia 's diesel consumption is expected to recover this year at the second weakest level rate since the [2014] [Asian] [financial] **crisis**.

Role	Entity Type	Argument Text
Place	Country, State or province, Location, Nationality	Asian
Reference_point_time	Date	this year
Item	Commodity, Economic_item	financial

D.12. Negative Sentiment

Example sentence: Oil futures have dropped due to **concern** about softening demand growth and awash in crude. Note: **Negative Sentiment** is a special type of event, where majority of the time it contains just the trigger words such as *concerns*, *worries*, *fears* and 0 event arguments.