Using Decision Trees to Construct a Practical Parser

Masahiko Haruno^{*} mharuno@hip.atr.co.jp Satoshi Shirai[†] shirai@cslab.kecl.ntt.co.jp Yoshifumi Ooyama[†] ooyama@cslab.kecl.ntt.co.jp

*ATR Human Information Processing Research Laboratories
2-2 Hikaridai, Seika-cho, Soraku-gun, Kyoto 619-02, Japan.
[†]NTT Communication Science Laboratories
2-4 Hikaridai, Seika-cho, Soraku-gun, Kyoto 619-02, Japan.

Abstract

This paper describes novel and practical Japanese parsers that uses decision trees. First, we construct a single decision tree to estimate modification probabilities; how one phrase tends to modify another. Next, we introduce a boosting algorithm in which several decision trees are constructed and then combined for probability estimation. The two constructed parsers are evaluated by using the EDR Japanese annotated corpus. The single-tree method outperforms the conventional Japanese stochastic methods by 4%. Moreover, the boosting version is shown to have significant advantages; 1) better parsing accuracy than its single-tree counterpart for any amount of training data and 2) no over-fitting to data for various iterations.

1 Introduction

Conventional parsers with practical levels of performance require a number of sophisticated rules that have to be hand-crafted by human linguists. It is time-consuming and cumbersome to maintain these rules for two reasons.

- The rules are specific to the application domain.
- Specific rules handling collocational expressions create side effects. Such rules often deteriorate the overall performance of the parser.

The stochastic approach, on the other hand, has the potential to overcome these difficulties. Because it induces stochastic rules to maximize overall performance against training data, it not only adapts to any application domain but also may avoid overfitting to the data. In the late 80s and early 90s, the induction and parameter estimation of probabilistic context free grammars (PCFGs) from corpora were intensively studied. Because these grammars comprise only nonterminal and part-of-speech tag symbols, their performances were not enough to be used in practical applications (Charniak, 1993). A broader range of information, in particular lexical information, was found to be essential in disambiguating the syntactic structures of real-world sentences. SPATTER (Magerman, 1995) augmented the pure

PCFG by introducing a number of lexical attributes. The parser controlled applications of each rule by using the lexical constraints induced by decision tree algorithm (Quinlan, 1993). The SPATTER parser attained 87% accuracy and first made stochastic parsers a practical choice. The other type of highprecision parser, which is based on dependency analysis was introduced by Collins (Collins, 1996). Dependency analysis first segments a sentence into syntactically meaningful sequences of words and then considers the modification of each segment. Collins' parser computes the likelihood that each segment modifies the other (2 term relation) by using large corpora. These modification probabilities are conditioned by head words of two segments, distance between the two segments and other syntactic features. Although these two parsers have shown similar performance, the keys of their success are slightly different. SPATTER parser performance greatly depends on the feature selection ability of the decision tree algorithm rather than its linguistic representation. On the other hand, dependency analysis plays an essential role in Collins' parser for efficiently extracting information from corpora.

In this paper, we describe practical Japanese dependency parsers that uses decision trees. In the Japanese language, dependency analysis has been shown to be powerful because segment (bunsetsu) order in a sentence is relatively free compared to European languages. Japanese dependency parsers generally proceed in three steps.

- 1. Segment a sentence into a sequence of bunsetsu.
- 2. Prepare a modification matrix, each value of which represents how one bunsetsu is likely to modify another.
- 3. Find optimal modifications in a sentence by a dynamic programming technique.

The most difficult part is the second; how to construct a sophisticated modification matrix. With conventional Japanese parsers, the linguist must classify the bunsetsu and select appropriate features to compute modification values. The parsers thus suffer from application domain diversity and the side effects of specific rules. Stochastic dependency parsers like Collins', on the other hand, define a set of attributes for conditioning the modification probabilities. The parsers consider all of the attributes regardless of bunsetsu type. These methods can encompass only a small number of features if the probabilities are to be precisely evaluated from finite number of data. Our decision tree method constructs a more sophisticated modification matrix. It automatically selects a sufficient number of significant attributes according to bunsetsu type. We can use arbitrary numbers of the attributes which potentially increase parsing accuracy.

Natural languages are full of exceptional and collocational expressions. It is difficult for machine learning algorithms, as well as human linguists, to judge whether a specific rule is relevant in terms of overall performance. To tackle this problem, we test the mixture of sequentially generated decision trees. Specifically, we use the Ada-Boost algorithm (Freund and Schapire, 1996) which iteratively performs two procedures: 1. construct a decision tree based on the current data distribution and 2. updating the distribution by focusing on data that are not well predicted by the constructed tree. The final modification probabilities are computed by mixing all the decision trees according to their performance. The sequential decision trees gradually change from broad coverage to specific exceptional trees that cannot be captured by a single general tree. In other words, the method incorporates not only general expressions but also infrequent specific ones.

The rest of the paper is constructed as follows. Section 2 summarizes dependency analysis for the Japanese language. Section 3 explains our decision tree models that compute modification probabilities. Section 4 then presents experimental results obtained by using EDR Japanese annotated corpora. Finally, section 5 concludes the paper.

2 Dependency Analysis in Japanese Language

This section overviews dependency analysis in the Japanese language. The parser generally performs the following three steps.

- 1. Segment a sentence into a sequence of bunsetsu.
- 2. Prepare modification matrix each value of which represents how one bunsetsu is likely to modify the other.
- 3. Find optimal modifications in a sentence by a dynamic programming technique.

Because there are no explicit delimiters between words in Japanese, input sentences are first word segmented, part-of-speech tagged, and then chunked into a sequence of bunsetsus. The first step yields, for the following example, the sequence of bunsetsu displayed below. The parenthesis in the Japanese expressions represent the internal structures of the bunsetsu (word segmentations).

Example: 昨日の夕方に近所の子どもがワインを飲んだ

((昨日)(の))	((夕方)(に)) ((近所)(の))
kinou-no	yuugata-ni ki	njo-no
yesterday-NO	evening-NI ne	ighbor-NO
) ((ワイン)(を))) ((飲ん)(だ)
kodomo-ga	wain-wo	nomu+ta
children-GA	wine-wo	drink+past

The second step of parsing is to construct a modification matrix whose values represent the likelihood that one bunsetsu modifies another in a sentence. In the Japanese language, we usually make two assumptions:

- 1. Every bunsetsu except the last one modifies only one posterior bunsetsu.
- 2. No modification crosses to other modifications in a sentence.

Table 1 illustrates a modification matrix for the example sentence. In the matrix, columns and rows represent anterior and posterior bunsetsus, respectively. For example, the first bunsetsu 'kinou- no' modifies the second 'yuugata-ni' with score 0.70 and the third 'kinjo-no' with score 0.07. The aim of this paper is to generate a modification matrix by using decision trees.

	kinou-no				
yuugata-ni	0.70	yuugata-ni			
kinjo-no	0.07	0.10	kinjo-no		
kodomo-ga	0.10	0.10	0.70	kodomo-ga	
wain-wo	0.10	0.10	0.20	0.05	Wain-W0
nomu-ta	0.03	0.70	0.10	0.95	1.00

Table 1: Modification Matrix for Sample Sentence

The final step of parsing optimizes the entire dependency structure by using the values in the modification matrix.

Before going into our model, we introduce the notations that will be used in the model. Let S be the input sentence. S comprises a bunsetsu set B of length m ({ $< b_1, f_1 >, \dots, < b_m, f_m >$ }) in which b_i and f_i represent the *i*th bunsetsu and its features, respectively. We define D to be a modification set; D = { $mod(1), \dots, mod(m-1)$ } in which mod(i) indicates the number of busetsu modified by the *i*th bunsetsu. Because of the first assumption, the length of D is always m-1. Using these notations, the result of the third step for the example can be given as D = {2, 6, 4, 6, 6} as displayed in Figure 1.

3 Decision Trees for Dependency Analysis

3.1 Stochastic Model and Decision Trees

The stochastic dependency parser assigns the most plausible modification set D_{best} to a sentence S in

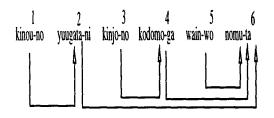


Figure 1: Modification Set for Sample Sentence

terms of the training data distribution.

$$D_{best} = argmax_D P(D|S) = argmax_D P(D|B)$$

By assuming the independence of modifications, P(D|B) can be transformed as follows. $P(yes|b_i, b_j, f_1, \dots, f_m)$ means the probability that a pair of bunsetsu b_i and b_j have a modification relation. Note that each modification is constrained by all features $\{f_1, \dots, f_m\}$ in a sentence despite of the assumption of independence. We use decision trees to dynamically select appropriate features for each combination of bunsetsus from $\{f_1, \dots, f_m\}$.

$$P(D|B) = \prod_{i=1}^{m} P(y \in s | b_i, b_j, f_1, \cdots, f_m)$$

Let us first consider the single tree case. The training data for the decision tree comprise any unordered combination of two bunsetsu in a sentence. Features used for learning are the linguistic information associated with the two bunsetsu. The next section will explain these features in detail. The class set for learning has binary values yes and no which delineate whether the data (the two bunstsu) has a modification relation or not. In this setting, the decision tree algorithm automatically and consecutively selects the significant features for discriminating modify/non-modify relations.

We slightly changed C4.5 (Quinlan, 1993) programs to be able to extract class frequencies at every node in the decision tree because our task is regression rather than classi-By using the class distribution, we fication. compute the probability $P_{DT}(yes|b_i, b_j, f_1, \dots, f_m)$ which is the Laplace estimate of empirical likelihood that b_i modifies b_j in the constructed decision tree DT. Note that it is necessary to normalize $P_{DT}(yes|b_i, b_j, f_1, \dots, f_m)$ to approximate $P(yes|b_i, b_j, f_1, \dots, f_m)$. By considering all can-didates posterior to b_i , $P(yes|b_i, b_j, f_1, \dots, f_m)$ is computed using a heulistic rule (1). It is of course reasonable to normalize class frequencies instead of the probability $P_{DT}(yes|b_i, b_j, f_1, \dots, f_m)$. Equation (1) tends to emphasize long distance dependencies more than is true for frequency-based normalization.

$$P(yes|b_i, b_j, f_1, \cdots, f_m) \simeq$$

$$\frac{P_{DT}(yes|b_i, b_j, f_1, \cdots, f_m)}{\sum_{k>i} P_{DT}(yes|b_i, b_j, f_1, \cdots, f_m)}$$
(1)

Let us extend the above to use a set of decision trees. As briefly mentioned in Section 1, a number of infrequent and exceptional expressions appear in any natural language phenomena; they deteriorate the overall performance of application systems. It is also difficult for automated learning systems to detect and handle these expressions because exceptional expressions are placed in the same class as frequent ones. To tackle this difficulty, we generate a set of decision trees by adaboost (Freund and Schapire, 1996) algorithm illustrated in Table 2. The algorithm first sets the weights to 1 for all examples (2 in Table 2) and repeats the following two procedures T times (3 in Table 2).

- 1. A decision tree is constructed by using the current weight vector ((a) in Table 2)
- 2. Example data are then parsed by using the tree and the weights of correctly handled examples are reduced ((b),(c) in Table 2)
- 1. Input: sequence of N examples $\langle e_1, w_1 \rangle, \ldots, \langle e_N, w_N \rangle$ in which e_i and w_i represent an example and its weight, respectively.
- 2. Initialize the weight vector $\mathbf{w}_i = 1$ for $i = 1, \ldots, N$
- 3. Do for t = 1, 2, ..., T
 - (a) Call C4.5 providing it with the weight vector w_i s and Construct a modification probability set h_t
 - (b) Let Error be a set of examples that are not identified by h_t . Compute the pseudo error rate of h_t : $\epsilon_t = \sum_{i \in Error} w_i / \sum_{i=1}^N w_i$ if $\epsilon_t \geq \frac{1}{2}$, then abort loop $\beta_t = \frac{\epsilon_t}{1-\epsilon_t}$
 - (c) For examples correctly predicted by h_t , update the weights vector to be $w_i = w_i \beta_t$
- 4. Output a final probability set:

$$h_f = \sum_{t=1}^{T} (\log \frac{1}{\beta_t}) h_t / \sum_{t=1}^{T} (\log \frac{1}{\beta_t})$$

Table 2: Combining Decision Trees by Ada-boost Algorithm

The final probability set h_f is then computed by mixing T trees according to their performance (4 in Table 2). Using h_f instead of $P_{DT}(yes|b_i, b_j, f_1, \dots, f_m)$, in equation (1) generates a boosting version of the dependency parser.

3.2 Linguistic Feature Types Used for Learning

This section explains the concrete feature setting we used for learning. The feature set mainly focuses on

No.		No.	Others
	lexical information of head word	6	distance between two bunsetsu
2	part-of-speech of head word	7	particle 'wa' between two bunsetsu
3	type of bunsetsu	8	punctuation between two bunsetsu
4	punctuation		
5	parentheses		

Table 3:	Linguistic	Feature	Types	Used	for	Learning
10010 01	Linguiouro	x 0000 az 0	~ J P 00	0		

Feature Type	Values
2	· 平変名詞、感動詞、記号、形式名詞、形容詞、固有名詞、時利用副詞、時相名詞、人名、数詞、 接起因、地名、佩达胡詞、程度聞詞、動詞、動詞性接種群、集音副詞、評価副詞、頻度副詞、 普通名詞、副詞、副詞形態指示詞,副詞的名詞,名詞形態指示詞,名詞性名詞助数錄。 名詞代名詞提疑語、名詞是故語則、範疇詞、氣關詞、違解詞、違葉作詞、影響指示詞
3	★5、くうい、行ど、付近と、行れども、こそ、こと、さ、きよ、し、しか、しゃ、干なかち、、すら、て、 で、でも、ぜ、そして、それに、ぞ、ため、だけ、だって、だの、っけ、ったら、って、つつ、と、 とか、とも、ども、こ、なあ、ない、ないし、ないしは、ながら、など、なら、ならびに、なり、 なんか、なんて、に、ね、の、のみ、は、ばかり、へ、ほど、また、または、まて、も、もしくは、 もの、ものの、や、やら、よ、よう、より、3、し、た、生、サ空名周、産た、括5個(第2巻)周、基本、記号、 及び、共、形式名詞、形容詞、形容詞性法語種包料、約者を利用、語料、特判問題詞、特別名詞、 条件、人名、推議、説詞、最短詞、第4日、一、簡違の問題、程度問題、読品、経済(10)、詳細問題, 素件、人名、推議、説詞、振怒指示詞、副詞的名詞、進びに、又は、未然、名詞形態指示詞、 名詞性法語提堅料、名詞性名詞的記録: 名詞性名詞接堅辞、論今、既題詞詞、
4	non, 提点, 句意
5	non, . (, . , . , . , . , . ,
6	$A(0), B(1 \sim 4), C(\geq 5)$
7	0, 1
8	0, 1

Table 4: Values for Each Feature Type

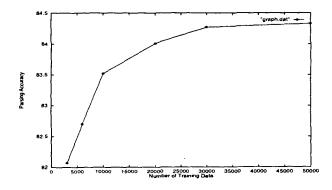


Figure 2: Learning Curve of Single-Tree Parser

the two bunsetsu constituting each data. The class set consists of binary values which delineate whether a sample (the two bunsetsu) have a modification relation or not. We use 13 features for the task, 10 directly from the 2 bunsetsu under consideration and 3 for other bunsetu information as summarized in Table 3.

Each bunsetsu (anterior and posterior) has the 5 features: No.1 to No.5 in Table 3. Features No.6 to No.8 are related to bunsetsu pairs. Both No.1 and No.2 concern the head word of the bunsetsu. No.1 takes values of frequent words or thesaurus categories (NLRI, 1964). No.2, on the other hand, takes values of part-of-speech tags. No.3 deals with bunsetsu types which consist of functional word chunks or the part-of-speech tags that dominate the bunsetsu's syntactic characteristics. No.4 and No.5 are

binary features and correspond to punctuation and parentheses, respectively. No.6 represents how many bunsetsus exist between the two bunsetsus. Possible values are A(0), B($0 \sim 4$) and C(≥ 5). No.7 deals with the post-positional particle 'wa' which greatly influences the long distance dependency of subject-verb modifications. Finally, No.8 addresses the punctuation between the two bunsetsu. The detailed values of each feature type are summarized in Table 4.

4 Experimental Results

We evaluated the proposed parser using the EDR Japanese annotated corpus (EDR, 1995). The experiment consisted of two parts. One evaluated the single-tree parser and the other the boosting counterpart. In the rest of this section, parsing accuracy refers only to precision; how many of the system's output are correct in terms of the annotated corpus. We do not show recall because we assume every bunsetsu modifies only one posterior bunsetsu. The features used for learning were non head-word features, (i.e., type 2 to 8 in Table 3). Section 4.1.4 investigates lexical information of head words such as frequent words and thesaurus categories. Before going into details of the experimental results, we summarize here how training and test data were selected.

- 1. After all sentences in the EDR corpus were word-segmented and part-of-speech tagged (Matsumoto and others, 1996), they were then chunked into a sequence of bunsetsu.
- 2. All bunsetsu pairs were compared with EDR bracketing annotation (correct segmentations

Confidence Level		50%		95%
Parsing Accuracy	82.01%	83.43%	83.52%	83.35%

Table 5: Number of Training Sentences v.s. Parsing Accuracy

Number of Training Sentences		6000	10000	20000	30000	50000
Parsing Accuracy	82.07%	82.70%	83.52%	84.07%	84.27%	84.33%

Table 6: Pruning Confidence Level v.s.Parsing Accuracy

and modifications). If a sentence contained a pair inconsistent with the EDR annotation, the sentence was removed from the data.

3. All data examined (total number of sentences:207802, total number of bunsetsu:1790920) were divided into 20 files. The training data were same number of first sentences of the 20 files according to the training data size. Test data (10000 sentences) were the 2501th to 3000th sentences of each file.

4.1 Single Tree Experiments

In the single tree experiments, we evaluated the following 4 properties of the new dependency parser.

- Tree pruning and parsing accuracy
- Number of training data and parsing accuracy
- Significance of features other than Head-word Lexical Information
- Significance of Head-word Lexical Information

4.1.1 Pruning and Parsing Accuracy

Table 5 summarizes the parsing accuracy with various confidence levels of pruning. The number of training sentences was 10000.

In C4.5 programs, a larger value of confidence means weaker pruning and 25% is commonly used in various domains (Quinlan, 1993). Our experimental results show that 75% pruning attains the best performance, i.e. weaker pruning than usual. In the remaining single tree experiments, we used the 75% confidence level. Although strong pruning treats infrequent data as noise, parsing involves many exceptional and infrequent modifications as mentioned before. Our result means that only information included in small numbers of samples are useful for disambiguating the syntactic structure of sentences.

4.1.2 The amount of Training Data and Parsing Accuracy

Table 6 and Figure 2 show how the number of training sentences influences parsing accuracy for the same 10000 test sentences. They illustrate the following two characteristics of the learning curve.

- 1. The parsing accuracy rapidly rises up to 30000 sentences and converges at around 50000 sentences.
- 2. The maximum parsing accuracy is 84.33% at 50000 training sentences.

We will discuss the maximum accuracy of 84.33%. Compared to recent stochastic English parsers that yield 86 to 87% accuracy (Collins, 1996; Magerman, 1995), 84.33% seems unsatisfactory at the first glance. The main reason behind this lies in the difference between the two corpora used: Penn Treebank (Marcus et al., 1993) and EDR corpus (EDR, 1995). Penn Treebank(Marcus et al., 1993) was also used to induce part-of-speech (POS) taggers because the corpus contains very precise and detailed POS markers as well as bracket annotations. In addition, English parsers incorporate the syntactic tags that are contained in the corpus. The EDR corpus, on the other hand, contains only coarse POS tags. We used another Japanese POS tagger (Matsumoto and others, 1996) to make use of well-grained information for disambiguating syntactic structures. Only the bracket information in the EDR corpus was considered. We conjecture that the difference between the parsing accuracies is due to the difference of the corpus information. (Fujio and Matsumoto, 1997) constructed an EDR-based dependency parser by using a similar method to Collins' (Collins, 1996). The parser attained 80.48% accuracy. Although thier training and test sentences are not exactly same as ours, the result seems to support our conjecture on the data difference between EDR and Penn Treebank.

4.1.3 Significance of Non Head-Word Features

We will now summarize the significance of each non head-word feature introduced in Section 3. The influence of the lexical information of head words will be discussed in the next section. Table 7 illustrates how the parsing accuracy is reduced when each feature is removed. The number of training sentences was 10000. In the table, ant and post represent the anterior and the posterior bunsetsu, respectively.

Table 7 clearly demonstrates that the most signifi-

Feature	Accuracy Decrease	Feature	Accuracy Decrease
ant POS of head	-0.07%	post punctuation	+1.62%
ant bunsetsu type		post parentheses	$\pm 0.00\%$
ant punctuation		distance between two bunsetsus	+5.21%
ant parentheses		punctuation between two bunsetsus	+0.01%
post POS of head		'wa' between two bunsetsus	+1.79%
post bunsetsu type	+0.52%		

Table 7: Decrease of Parsing Accuracy When Each Attribute Removed

Head Word Information	100 words			
Parsing Accuracy	83.34%	82.68%	82.51%	81.67%

Table 8:	Head	Word	Information	v.s.	Parsing.	Accuracy
----------	------	------	-------------	------	----------	----------

cant features are anterior bunsetsu type and distance between the two bunsetsu. This result may partially support an often used heuristic; bunsetsu modification should be as short range as possible, provided the modification is syntactically possible. In particular, we need to concentrate on the types of bunsetsu to attain a higher level of accuracy. Most features contribute, to some extent, to the parsing performance. In our experiment, information on parentheses has no effect on the performance. The reason may be that EDR contains only a small number of parentheses. One exception in our features is anterior POS of head. We currently hypothesize that this drop of accuracy arises from two reasons.

- In many cases, the POS of head word can be determined from bunsetsu type.
- Our POS tagger sometimes assigns verbs for verb-derived nouns.

4.1.4 Significance of Head-words Lexical Information

We focused on the head-word feature by testing the following 4 lexical sources. The first and the second are the 100 and 200 most frequent words, respectively. The third and the fourth are derived from a broadly used Japanese thesaurus, Word List by Semantic Principles (NLRI, 1964). Level 1 and Level 2 classify words into 15 and 67 categories, respectively.

- 1. 100 most Frequent words
- 2. 200 most Frequent words
- 3. Word List Level 1
- 4. Word List Level 2

Table 8 displays the parsing accuracy when each head word information was used in addition to the previous features. The number of training sentences was 10000. In all cases, the performance was worse than 83.52% which was attained without head word lexical information. More surprisingly, more head word information yielded worse performance. From this result, it may be safely said, at least for the Japanese language; that we cannot expect lexical information to always improve the performance. Further investigation of other thesaurus and clustering (Charniak, 1997) techniques is necessary to fully understand the influence of lexical information.

4.2 Boosting Experiments

This section reports experimental results on the boosting version of our parser. In all experiments, pruning confidence levels were set to 55%. Table 9 and Figure 3 show the parsing accuracy when the number of training examples was increased. Because the number of iterations in each data set changed between 5 and 8, we will show the accuracy by combining the first 5 decision trees. In Figure 3, the dotted line plots the learning of the single tree case (identical to Figure 2) for reader's convenience. The characteristics of the boosting version can be summarized as follows compared to the single tree version.

- The learning curve rises more rapidly with a small number of examples. It is surprising that the boosting version with 10000 sentences performs better than the single tree version with 50000 sentences.
- The boosting version significantly outperforms the single tree counterpart for any number of sentences although they use the same features for learning.

Next, we discuss how the number of iterations influences the parsing accuracy. Table 10 shows the parsing accuracy for various iteration numbers when 50000 sentences were used as training data. The results have two characteristics.

- Parsing accuracy rose up rapidly at the second iteration.
- No over-fitting to data was seen although the performance of each generated tree fell around 30% at the final stage of iteration.

Number of Training Sentences	3000	6000			30000	
Parsing Accuracy	83.10%	84.03%	84.44%	84.74%	84.91%	85.03%

Table 9:	Number	of Training	Sentences v.s.	Parsing Accuracy

Number of Iteration		2	3	4	5	6
Parsing Accuracy	84.32%	84.93%	84.89%	84.86%	85.03%	85.01%

Table 10: Nun	ber of Iteration	v.s. Parsing A	Accuracy
---------------	------------------	----------------	----------

5 Conclusion

We have described a new Japanese dependency parser that uses decision trees. First, we introduced the single tree parser to clarify the basic characteristics of our method. The experimental results show that it outperforms conventional stochastic parsers by 4%. Next, the boosting version of our parser was introduced. The promising results of the boosting parser can be summarized as follows.

- The boosting version outperforms the singletree counterpart regardless of training data amount.
- No data over-fitting was seen when the number of iterations changed.

We now plan to continue our research in two directions. One is to make our parser available to a broad range of researchers and to use their feedback to revise the features for learning. Second, we will apply our method to other languages, say English. Although we have focused on the Japanese language, it is straightforward to modify our parser to work with other languages.

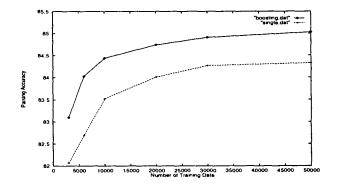


Figure 3: Learning Curve of Boosting Parser

References

- Eugene Charniak. 1993. Statistical Language Learning. The MIT Press.
- Eugene Charniak. 1997. Statistical Parsing with a Context-free Grammar and Word Statistics. In

Proc. 15th National Conference on Artificial Intelligence, pages 598–603.

- Michael Collins. 1996. A New Statistical Parser based on bigram lexical dependencies. In Proc. 34th Annual Meeting of Association for Computational Linguistics, pages 184-191.
- Japan Electronic Dictionary Research Institute Ltd. EDR, 1995. the EDR Electronic Dictionary Technical Guide.
- Yoav Freund and Robert Schapire. 1996. A decision-theoretic generalization of on-line learning and an application to boosting.
- M. Fujio and Y. Matsumoto. 1997. Japanese dependency structure analysis based on statistics. In SIGNL NL117-12, pages 83-90. (in Japanese).
- David M. Magerman. 1995. Statistical Decision-Tree Models for Parsing. In Proc.33rd Annual Meeting of Association for Computational Linguistics, pages 276-283.
- Mitchell Marcus, Beatrice Santorini, and Mary Ann Marcinkiewicz. 1993. Building a large annotated corpus of English: The Penn Treebank. Computational Linguistics, 19(2):313-330, June.
- Y. Matsumoto et al. 1996. Japanese Morphological Analyzer Chasen2.0 User's Manual.
- NLRI. 1964. Word List by Semantic Principles. Syuei Syuppan. (in Japanese).
- J.Ross Quinlan. 1993. C4.5 Programs for Machine Learning. Morgan Kaufmann Publishers.