# Harnessing the linguistic signal to predict scalar inferences

Sebastian Schuster\* Stanford University sebschu@stanford.edu Yuxing Chen\* Stanford University yxchen28@stanford.edu Judith Degen Stanford University jdegen@stanford.edu

#### Abstract

Pragmatic inferences often subtly depend on the presence or absence of linguistic features. For example, the presence of a partitive construction (of the) increases the strength of a so-called scalar inference: listeners perceive the inference that Chris did not eat all of the cookies to be stronger after hearing "Chris ate some of the cookies" than after hearing the same utterance without a partitive, "Chris ate some cookies". In this work, we explore to what extent neural network sentence encoders can learn to predict the strength of scalar inferences. We first show that an LSTM-based sentence encoder trained on an English dataset of human inference strength ratings is able to predict ratings with high accuracy (r = 0.78). We then probe the model's behavior using manually constructed minimal sentence pairs and corpus data. We find that the model inferred previously established associations between linguistic features and inference strength, suggesting that the model learns to use linguistic features to predict pragmatic inferences.

#### 1 Introduction

An important property of human communication is that listeners can infer information beyond the literal meaning of an utterance. One well-studied type of inference is *scalar inference* (Grice, 1975; Horn, 1984), whereby a listener who hears an utterance with a scalar item like *some* infers the negation of a stronger alternative with *all*:

a. Chris ate some of the cookies.
b. → Chris ate some, but not all, of the cookies.

Early accounts of scalar inferences (e.g., Gazdar 1979; Horn 1984; Levinson 2000) considered them to arise by default unless explicitly contradicted in context. However, in a recent corpus study, Degen (2015) showed that there is much more variability

in scalar inferences from *some* to *not all* than previously assumed. Degen (2015) further showed that this variability is not random and that several lexical, syntactic, and semantic/pragmatic features of context explain much of the variance in inference strength.<sup>1</sup>

Recent Bayesian game-theoretic models of pragmatic reasoning (Goodman and Frank, 2016; Franke and Jäger, 2016) are able to integrate speaker expectations with world knowledge to predict listeners' pragmatic inferences in many cases (e.g., Goodman and Stuhlmüller 2013; Degen et al. 2015). However, to compute speaker expectations, these models require manual specification of features as well as specification of a finite set of possible utterances. Further, inference becomes intractable when scaling up beyond toy domains to make predictions for arbitrary utterances.<sup>2</sup> Neural network (NN) models, on the other hand, do not suffer from these limitations: they are capable of making predictions for arbitrary utterances and do not require manual specification of features. Unlike Bayesian game-theoretic models, however, NN models have no explicit pragmatic reasoning mechanisms.

In this work, we investigate to what extent NN models can learn to predict subtle differences in scalar inferences and to what extent these models infer associations between linguistic features and

<sup>\*</sup> Equal contribution.

<sup>&</sup>lt;sup>1</sup>See Section 2 for the operationalization of inference strength that we use throughout this paper and for a description of these features.

<sup>&</sup>lt;sup>2</sup>Recent models of generating pragmatic image descriptions (Andreas and Klein, 2016; Cohn-Gordon et al., 2018) and color descriptions (Monroe et al., 2017) have overcome this issue by approximating the distributions of utterances given a set of potential referents. However, these models require a finite set of world states (e.g., several referents to choose from) and a corresponding generative model of utterances (e.g., an image captioning model) and are therefore also limited to scenarios with pre-specified world states and a corresponding generative model.

inference strength. In this enterprise we follow the recent successes of NN models in predicting a range of linguistic phenomena such as long distance syntactic dependencies (e.g., Elman 1990; Linzen et al. 2016; Gulordava et al. 2018; Futrell et al. 2019; Wilcox et al. 2019), semantic entailments (e.g., Bowman et al. 2015; Conneau et al. 2018), acceptability judgements (Warstadt et al., 2019b), factuality (Rudinger et al., 2018), negative polarity item licensing environments (Warstadt et al., 2019a), and, to some extent, speaker commitment (Jiang and de Marneffe, 2019a). In particular, we ask:

- 1. How well can a neural network sentence encoder learn to predict human inference strength judgments for utterances with some?
- 2. To what extent does such a model capture the qualitative effects of hand-mined contextual features previously identified as influencing inference strength?

To address the first question, we compare the performance of several NN models that differ in the underlying word embedding model (GloVe, ELMo, or BERT). To address the second question, we probe the best model's behavior through an analysis of predictions on manually constructed minimal sentence pairs, a regression analysis, and an analysis of attention weights. We find that the best model is able to predict inference strength ratings on a heldout test set with high accuracy (r = 0.78). The three analyses consistently suggest that the model learned associations between inference strength and linguistic features established by previous work (Degen, 2015).

We release data and code at https://github. com/yuxingch/Implicature-Strength-Some.

#### The dataset 2

We use the annotated dataset collected by Degen (2015), a dataset of the utterances from the Switchboard corpus of English telephone dialogues (Godfrey et al., 1992) with a noun phrase (NP) with some. The dataset consists of 1,362 unique utterances. For each example with a some-NP, Degen (2015) collected inference strength ratings from at least 10 participants recruited on Amazon's Mechanical Turk. Participants saw both the target utterance and ten utterances from the preceding discourse context. They then rated the similarity between the original utterance like (2a) and an utterance in which some was replaced with some, but

not all like (2b), on a 7-point Likert scale with endpoints labeled "very different meaning" (1) and "same meaning" (7). Low similarity ratings thus indicate low inference strength, and high similarity ratings indicate high inference strength.

- a. I like I like to read some of the philosophy (2)stuff.
  - b. I like I like to read some, but not all, of the philosophy stuff.

Using this corpus, Degen (2015) found that several linguistic and contextual factors influenced inference strength ratings, including the partitive form of, subjecthood, the previous mention of the NP referent, determiner strength, and modification of the head noun, which we describe in turn.

**Partitive:** (3a-b) are example utterances from the corpus with and without partitive some-NPs, respectively. Values in parentheses indicate the mean inference strength rating for that item. On average, utterances with partitives yielded stronger inference ratings than ones without.

(3) a. We [...] buy some of our own equipment. (5.3) b. You sound like you have some small ones in the background. (1.5)

Subjecthood: Utterances in which the some-NP appears in subject position, as in (4a), yielded stronger inference ratings than utterances in which the some-NP appears in a different grammatical position, e.g., as a direct object as in (4b).

(4)a. Some kids are really having it. (5.9)b. That would take some planning. (1.4)

Previous mention: Discourse properties also have an effect on inference strength. A some-NP with a previously mentioned embedded NP referent yields stronger inferences than a some-NP whose embedded NP referent has not been previously mentioned. For example, (5a) contains a some-NP in which them refers to previously mentioned Mission Impossible tape recordings, whereas problems in the some-NP in (5b) has not been previously mentioned.

(5) a. I've seen some of them on repeats. (5.8)b. What do you feel are some of the main problems?

(3.4)

Modification: Degen (2015) also found a small effect of whether or not the head noun of the some-NP was modified: some-NPs with unmodified head nouns yielded slightly stronger inferences than those with modified head nouns.

Determiner strength: Finally, it has been argued that there are two types of *some*: a weak *some* and a strong some (Milsark, 1974; Barwise and Cooper, 1981). This weak/strong distinction has been notoriously hard to pin down (Horn, 1997) and Degen (2015) used empirical strength norms elicited independently for each item. To this end, she exploited the fact that removing weak *some* from an utterance has little effect on its meaning whereas removing strong *some* changes the meaning. Determiner strength ratings were thus elicited by asking participants to rate the similarity between the original utterance and an utterance without *some* (*of*) on a 7-point Likert scale from 'different meaning' to 'same meaning'. Items with stronger *some* – e.g., (6a), determiner strength 3.3 – yielded stronger inference ratings than items with weaker *some* – e.g., (6b), determiner strength 6.7.

- (6) a. And *some* people don't vote. (5.2)
  - b. Well, we could use *some* rain up here. (2.1)

The quantitative findings from Degen (2015) are summarized in Figure 4, which shows in blue the regression coefficients for all predictors she considered (see the original paper for more detailed descriptions).

For our experiments, we randomly split the dataset into a 70% training and 30% test set, resulting in 954 training items and 408 test items.

# 3 Model

The objective of the model is to predict mean inference strength rating i given an utterance (a sequence of words)  $U = \{w_1, w_2, ..., w_N\}$ . We rescale the 1-to-7 Likert scale ratings to the interval [0,1]. Figure 1 shows the overall model architecture. The model is a sentence classification model akin to the model proposed by Lin et al. (2017). It first embeds the utterance tokens using pre-trained embedding models, and then forms a sentence representation by passing the embedded tokens through a 2-layer bidirectional LSTM network (biLSTM) (Hochreiter and Schmidhuber, 1997) with dropout (Srivastava et al., 2014) followed by a self-attention mechanism that provides a weighted average of the hidden states of the topmost biLSTM layer. This sentence representation is then passed through a transformation layer with a sigmoid activation function, which outputs the predicted score in the interval [0, 1].

# **4** Experiments

# 4.1 Training

We used 5-fold cross-validation on the training data to optimize the following hyperparameters.

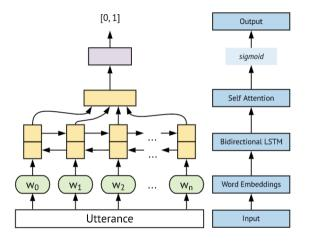


Figure 1: Model architecture.

**Word embedding model**: 100d GloVe (Pennington et al., 2014), 1024d ELMo (Peters et al., 2018; Gardner et al., 2018), 768d BERT-base, 1024d BERT-large (Devlin et al., 2019; Wolf et al., 2019). **Output layer of word embedding models**: [1, 3] for ELMo, [1, 12] for BERT-base, and [1, 24] for BERT-large.

**Dimension of LSTM hidden states**: {100, 200, 400, 800}.

**Dropout rate in LSTM**:  $\{0.1, 0.2, 0.3, 0.4\}$ .

We first optimized the output layer parameter for each contextual word embedding model while keeping all other parameters fixed. We then optimized the other parameters for each embedding model by computing the average correlation between the model predictions and the human ratings across the five cross-validation folds.

Architectural variants. We also evaluated all combinations of two architectural variants: First, we evaluated models in which we included the attention layer (LSTM+ATTENTION) or simply used the final hidden state of the LSTM (LSTM) as a sentence representation. Second, since participants providing inference strength ratings also had access to 10 utterances from the preceding conversational context, we also compared models that make predictions based only the target utterance with the some-NP and models that make predictions based on target utterances and the preceding conversational context. For the models using GloVe and ELMo, we prepended the conversational context to the target utterance to obtain a joint context and utterance embedding. For models using BERT, we made use of the fact that BERT had been trained to jointly embed two sentences or documents, and we obtained embeddings for the tokens in the target

utterance by feeding the target utterance as the first document and the preceding context as the second document into the BERT encoder. We discarded the hidden states of the preceding context and only used the output of BERT for the tokens in the target utterance.

Implementation details. We implemented the model in PyTorch (Paszke et al., 2017). We trained the model using the Adam optimizer (Kingma and Ba, 2015) with default parameters and a learning rate of 0.001, minimizing the mean squared error of the predicted ratings. In the no-context experiments, we truncated target utterances longer than 30 tokens, and in the experiments with context, we truncated the beginning of the preceding context such that the number of tokens did not exceed 150. **Evaluation.** We evaluated the model predictions in terms of their correlation r with the human inference strength ratings. As mentioned above, we optimized the hyperparameters using cross validation. We then took the best set of parameters and trained a model on all the available training data and evaluated that model on the held-out data.

## 4.2 Tuning results

Not surprisingly, we find that the attention layer improves predictions and that contextual word embeddings lead to better results than the static GloVe embeddings. We also find that including the conversational context does not improve predictions (see Appendix A, for learning curves of all models, and Section 6, for a discussion of the role of conversational context).

Otherwise, the model is quite insensitive to hyperparameter settings: neither the dimension of the hidden LSTM states nor the dropout rate had considerable effects on the prediction accuracy. We do find, however, that there are differences depending on the BERT and ELMo layer that we use as word representations. We find that higher layers work better than lower layers, suggesting that word representations that are influenced by other utterance tokens are helpful for this task.

Based on these optimization runs, we chose the model with attention that uses the BERT-large embeddings but no conversational context for the subsequent experiments and analyses.

#### 4.3 Test results

Figure 2 shows the correlation between the best model according to the tuning runs (now trained on all training data) and the empirical ratings on

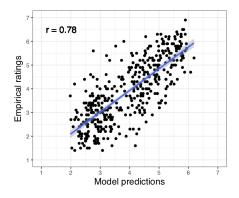


Figure 2: Correlation between empirical ratings and predictions of the BERT-LARGE LSTM+ATTENTION model on held-out test items.

the 408 held-out test items. As this plot shows, the model predictions fall within a close range of the empirical ratings for most of the items (r = 0.78).<sup>3</sup> Further, similarly as in the empirical data, there seem to be two clusters in the model predictions: one that includes lower ratings and one that includes higher ratings, corresponding to strong and weak scalar inferences, respectively. The only systematic deviation appears to be that the model does not predict any extreme ratings – almost all predictions are greater than 2 or less than 6, whereas the empirical ratings include some cases outside of this range.

Overall, these results suggest that the model can learn to closely predict the strength of scalar inferences. However, this result by itself does not provide evidence that the model learned associations between linguistic features and inference strength, since it could also be that, given the large number of parameters, the model learned spurious correlations independent of the empirically established feature-strength associations. To investigate whether the model learned the expected associations, we probed the model's behavior in multiple ways, which we discuss next.

#### 5 Model behavior analyses

**Minimal pair analysis.** As a first analysis, we constructed artificial minimal pairs that differed along several factors of interest and compared the model predictions. Such methods have been recently used to probe, for example, what kind of

<sup>&</sup>lt;sup>3</sup>For comparison, we estimated how well the human ratings correlated through a bootstrapping analysis: We re-sampled the human ratings for each item and computed the average correlation coefficient between the original and the re-sampled datasets, which we found to be approximately 0.93.

syntactic dependencies different types of recurrent neural network language models are capable of encoding or to what extent sentence vector representations capture compositional meanings (e.g., Linzen et al. 2016; Gulordava et al. 2018; Chowdhury and Zamparelli 2018; Ettinger et al. 2018; Marvin and Linzen 2018; Futrell et al. 2019; Wilcox et al. 2019), and also allow us to probe whether the model is sensitive to controlled changes in the input.

We constructed a set of 25 initial sentences with some-NPs. For each sentence, we created 32 variants that differed in the following four properties of the *some*-NP: subjecthood, partitive, pre-nominal modification, and post-nominal modification. For the latter three features, we either included or excluded of the or the modifier, respectively. For example, the version in (7a) includes of the whereas the version in (7b) lacks the partitive feature. To manipulate subjecthood of the some-NP, we created variants in which some was either the determiner in the subject NP as in (7) or in the object-NP as in (8). We also created passive versions of each of these variants (9-10). Each set of sentences included a unique main verb, a unique pair of NPs, and unique modifiers. The full list of sentences can be found in Appendix C.

- (7) a. Some of the (organic) farmers (in the mountains) milked the brown goats who graze on the meadows.
  - b. Some (organic) farmers (in the mountains) milked the brown goats who graze on the meadows.
- (8) The organic farmers in the mountains milked some (of the) (brown) goats (who graze on the meadows).
- (9) The brown goats who graze on the meadows were milked by some (of the) (organic) farmers (in the mountains).
- (10) Some (of the) (brown) goats (who graze on the meadows) were milked by the organic farmers in the mountains.

Figure 3 shows the model predictions for the manually constructed sentences grouped by the presence of a partitive construction, the grammatical function of the *some*-NP, and the presence of a modifier. As in the natural dataset from Degen (2015), sentences with a partitive received higher predicted ratings than sentences without a partitive; sentences with subject *some*-NPs received higher predicted ratings than sentences with a modified head noun in the *some*-NP received lower predictions than sentences with an unmodified *some*-NP.

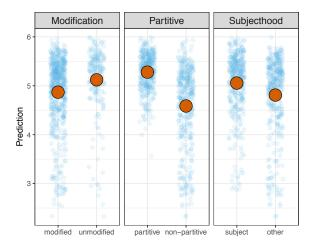
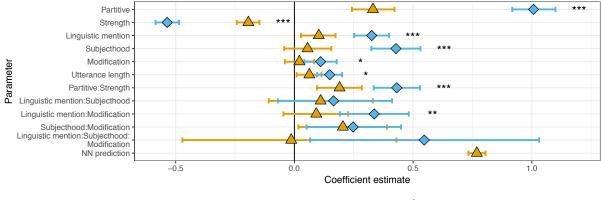


Figure 3: Average model predictions on manually constructed sentences, grouped by presence of partitives, by grammatical function of the *some*-NP, and by presence of nominal modifiers. Semi-transparent dots show predictions on individual sentences.

All these results provide evidence that the model learned the correct associations. This is particularly remarkable considering the train-test mismatch: the model was trained on noisy transcripts of spoken language that contained many disfluencies and repairs, and was subsequently tested on clean written sentences.

Regression analysis. In the minimal pair analysis above we only investigated model predictions for three factors. As a second analysis, we therefore investigated whether the predictions of the best neural network model explain the variance explained by the linguistic features that modulate inference strength. To this end, we used a slightly simplified<sup>4</sup> Bayesian implementation of the mixedeffects model by Degen (2015) that predicted inference strength ratings from hand-mined features. We used the brms (Bürkner, 2017) and STAN (Carpenter et al., 2017) packages and compared this original model to an extended model that included both all of the predictors of the original model as well as the the output of the above NN model as a predictor. For this comparison, we investigated whether the magnitude of a predictor in the original model significantly decreased in the extended model with the NN predictor, based on the reasoning that if the NN predictions explain the variance previously explained by these manually coded pre-

<sup>&</sup>lt;sup>4</sup>We removed by-item random intercepts and by-subject random slopes to facilitate inference. This simplification yielded almost identical estimates as the original model by Degen (2015).



Regression model  $\diamondsuit$  original model  $\triangle$  extended model

Figure 4: Maximum a posteriori estimates and 95%-credible intervals of coefficients for original and extended Bayesian mixed-effects regression models predicting the inference strength ratings. \*/\*\*/\*\*\* indicate that the probability of the coefficient of the original model having a larger magnitude than the coefficient of the extended model is less than 0.05, 0.01, and 0.001, respectively.

dictors, then the original predictor should explain no or less additional variance.

We approximated the probability that the magnitude of the coefficient for the predictor  $i (\beta_i)$  in the *extended* model including the NN predictor is smaller than the coefficient in the *original* model,  $P(|\beta_i^{extended}| < |\beta_i^{original}|)$ , by sampling values for each coefficient from the distributions of the *original* and the *extended* models and comparing the magnitude of the sampled coefficients. We repeated this process 1,000,000 times and treated the simulated proportions as approximate probabilities.

An issue with this analysis is that estimating the regression model only on the items in the heldout test set yields very wide credible intervals for some of the predictors-in particular for some of the interactions-since the model infers these values from very little data. We therefore performed this regression analysis (and the subsequent analyses) on the entire data. However, while we estimated the regression coefficients from all the data, we crucially obtained the NN predictions through 6fold cross-validation (without additional tuning of hyperparameters), so that the NN model always made predictions on data that it had not seen during training. This did yield the same qualitative results as the analyses only performed on the held-out test items (see Appendix B) but it also provided us with narrower credible intervals that highlight the differences between the coefficient estimates of the two models.

Figure 4 shows the estimates of the coefficients in the original model and the extended model. We find that the NN predictions explain some or all of the variance originally explained by many of the manually coded linguistic features: the estimated magnitude of the predictors for partitive, determiner strength, linguistic mention, subjecthood, modification, utterance length, and two of the interaction terms decreased in the extended model. These results provide additional evidence that the NN model indeed learned associations between linguistic features and inference strength rather than only explaining variance caused by individual items. This is particularly true for the grammatical and lexical features; we find that the NN predictor explains most of the variance originally explained by the partitive, subjecthood, and modification predictors. More surprisingly, the NN predictions also explain a lot of the variance originally explained by the determiner strength predictor, which was empirically determined by probing human interpretation and is not encoded explicitly in the surface form utterance.<sup>5</sup> One potential explanation for this is that strong and weak some have different context distributions. For instance, weak some occurs in existential there constructions and with individuallevel predicates, whereas strong some tends not to (Milsark, 1974; McNally and Geenhoven, 1998; Carlson, 1977). Since pre-trained word embedding models capture a lot of distributional information, the NN model is presumably able to learn this association.

<sup>&</sup>lt;sup>5</sup>As explained above, Degen (2015) obtained strength ratings by asking participants to rate the similarity of the original utterance and an utterance without the determiner *some (of)*.

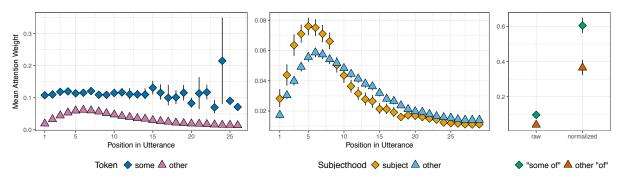


Figure 5: Left: Average attention weights at each token position for *some* and other tokens. Center: Average attention weights at each token position for utterances with subject and non-subject *some*-NPs. Right: Average attention weights of *of*-tokens in partitive *some*-NPs and weights of other *of*-tokens. In the normalized cases, we take only the utterances with multiple *of*-tokens into account and re-normalize the attention weights across all *of*-tokens in one utterance. Error bars indicate 95% bootstrapped confidence intervals.

Attention weight analysis. As a final type of analysis, we analyzed the attention weights that the model used for combining the token embeddings to a sentence embedding. Attention weight analyses have been successfully used for inspecting and debugging model decisions (e.g., Lee et al., 2017; Ding et al., 2017; Wiegreffe and Pinter, 2019; Vashishth et al., 2019; but see Serrano and Smith, 2019, and Jain and Wallace, 2019, for critical discussions of this approach). Based on these results, we expected the model to attend more to tokens that are relevant for making predictions.<sup>6</sup> Given that many of the hand-mined features that predict inference strength occur within or in the vicinity of the some-NP, we should therefore expect the model to attend most to the some-NP.

To test this, we first explored whether the model attended on average more to *some* than to other tokens in the same position. Further, we exploited the fact that in English, subjects generally occur early in a sentence. If the model attends to the vicinity of the *some*-NP, the average attention weights should be higher at early positions in utterances with a subject some-NP compared to utterances with a nonsubject some-NP, and conversely for late utterance positions. We thus compared the average attention weights for each position across utterances with subject versus non-subject some-NPs. To make sure that any effects were not only driven by the attention weight of the some-tokens, we set the attention weights of the token corresponding to some to 0 and re-normalized the attention weights for this analysis. Further, since the attention weights are dependent on the number of tokens in the utterance, it is crucial that the average utterance length across the two compared groups be matched. We addressed this by removing outliers and limiting our analysis to utterances up to length 30 (1,028 utterances), which incidentally equalized the number of tokens across the two groups. These exclusions resulted in tiny differences in the average attention weights, but the qualitative patterns are not affected.

The left panel of Figure 5 shows the average attention weight by position for *some* versus other tokens. The model assigns much higher weight to *some*. The center panel of Figure 5 shows the average attention weight by position for subject vs. non-subject *some*-NP utterances. The attention weights are generally higher for tokens early in the utterance,<sup>7</sup> but the attention weights of utterances with a subject *some*-NP are on average higher for tokens early in the utterance compared to utterances with the *some*-NP in non-subject positions. Both of these findings provide evidence that the model assigns high weight to the tokens within and

<sup>&</sup>lt;sup>6</sup>As pointed out by one of the reviewers, given the transformer architecture, BERT token representations are influenced by numerous tokens of the input sentence and therefore it could be that the output representation of the *i*-th token ultimately contains very little information about the *i*-th token that was input to the model. Consequently, it could be that the attention weights do not provide information about which tokens the model attends to. To rule out this possibility, we also conducted the attention weight analysis for the model using static GloVe embeddings, which always exclusively represent the input token, and we found the same qualitative patterns as reported in this section, suggesting that the attention weights provide information about the tokens that are most informative for making predictions. Nevertheless, we do want to caution researchers from blindly trusting attention weight analyses and recommend using this type of analysis only in combination with other types of analyses as we have done in this work.

<sup>&</sup>lt;sup>7</sup>This is in part an artifact of shorter utterances which distribute the attention weights among fewer tokens.

surrounding the *some*-NP.<sup>8</sup>

In a more targeted analysis to assess whether the model learned to use the partitive feature, we examined whether the model assigned higher attention to the preposition *of* in partitive *some*-NPs compared to when *of* occurred elsewhere. As utterance length was again a potential confound, we conducted the analysis separately on the full set of utterances with raw attention weights and on a subset that included only utterances with at least two instances of *of* (128 utterances), in which we renormalized the weights of *of*-tokens to sum to 1.

Results are shown in the right panel of Figure 5. The attention weights were higher for *of* tokens in partitive *some*-NPs, suggesting that the model learned an association between partitive *of* in *some*-NPs and inference strength.

#### 6 Context, revisited

In the tuning experiments above, we found that including the preceding conversational context in the input to the model did not improve or lowered prediction accuracy.<sup>9</sup> At the same time, we found that the model is capable of making accurate predictions in most cases without taking the preceding context into account. Taken together, these results suggest either that the conversational context is not necessary and one can draw inferences from the target utterance alone, or that the model does not make adequate use of the preceding context.

Degen (2015) did not systematically investigate whether the preceding conversational context was used by participants judging inference strength. To assess the extent to which the preceding context in this dataset affects inference strength, we re-ran her experiment, but without presenting participants with the preceding conversational context. We recruited 680 participants on Mechanical Turk who each judged 20 or 22 items, yielding 10 judgments per item. If the context is irrelevant for drawing inferences, then mean inference strength ratings should be very similar across the two experiments, suggesting the model may have rightly learned to not utilize the context. If the presence of context affects inference strength, ratings should differ across experiments, suggesting that the model's method of integrating context is ill-suited to the task.

The new, no-context ratings correlated with the original ratings (r = 0.68, see Appendix D) but were overall more concentrated towards the center of the scale, suggesting that in many cases, participants who lacked information about the conversational context were unsure about the strength of the scalar inference. Since the original dataset exhibited more of a bi-modal distribution with fewer ratings at the center of the scale, this suggests that the broader conversational context contains important cues to scalar inferences.

For our model, these results suggest that the representation of the conversational context is inadequate, which highlights the need for more sophisticated representations of linguistic contexts beyond the target utterance.<sup>10</sup> We further find that the model trained on the original dataset is worse at predicting the no-context ratings (r = 0.66) than the original ratings (r = 0.78), which is not surprising considering the imperfect correlation between ratings across experiments, but also provides additional evidence that participants indeed behaved differently in the two experiments.

# 7 Conclusion and future work

We showed that despite lacking specific pragmatic reasoning abilities, neural network-based sentence encoders are capable of harnessing the linguistic signal to learn to predict human inference strength ratings from *some* to *not all* with high accuracy. Further, several model behavior analyses provided consistent evidence that the model learned associations between previously established linguistic features and the strength of scalar inferences.

In an analysis of the contribution of the conversational context, we found that humans make use of the preceding context whereas the models we considered failed to do so adequately. Considering the

<sup>&</sup>lt;sup>8</sup>The regression analysis suggests that the model learned to make use of the subjecthood feature and previous work on probing behavior of contextual word representations has found that such models are capable of predicting dependency labels, including subjects (e.g., Liu et al., 2019). We therefore also hypothesize that the representations of tokens that are part of a subject *some*-NP contain information about the subjecthood status. This in return could be an important feature for the output layer of the model and therefore be providing additional signal for the model to attend to these tokens.

<sup>&</sup>lt;sup>9</sup>As suggested by a reviewer, we conducted post-hoc experiments in which we limited the conversational context to the preceding 2 or 5 utterances, which presumably have a higher signal-to-noise ratio than a larger conversational context of 10 preceding utterances. In these experiments, we again found that including the conversational context did not improve model predictions.

<sup>&</sup>lt;sup>10</sup>The representation of larger linguistic context is also important for span-based question-answer (QA) systems (e.g., Hermann et al., 2015; Chen, 2018; Devlin et al., 2019) and adapting methods from QA to predicting scalar inferences would be a promising extension of the current model.

importance of context in drawing both scalar and other inferences in communication (Grice, 1975; Clark, 1992; Bonnefon et al., 2009; Zondervan, 2010; Bergen and Grodner, 2012; Goodman and Stuhlmüller, 2013; Degen et al., 2015), the development of appropriate representations of larger context is an exciting avenue for future research.

We also only considered the supervised setting in which the model was trained to predict inference strength. It would be interesting to investigate how much supervision is necessary and, for example, to what extent a model trained to perform another task such as predicting natural language inferences is able to predict scalar inferences (see Jiang and de Marneffe (2019b) for such an evaluation of predicting speaker commitment, and Jeretič et al. (2020) for an evaluation of different NLI models for predicting lexically triggered scalar inferences).

One further interesting line of research would be to extend this work to other pragmatic inferences. Recent experimental work has shown that inference strength is variable across scale and inference type (Doran et al., 2012; van Tiel et al., 2016). We treated *some* as a case study in this work, but none of our modeling decisions are specific to *some*. It would be straightforward to train similar models for other types of inferences.

Lastly, the fact that the attention weights provided insights into the model's decisions suggests possibilities for using neural network models for developing more precise theories of pragmatic language use. Our goal here was to investigate whether neural networks can learn associations for already established linguistic features but it would be equally interesting to investigate whether such models could be used to discover new features, which could then be verified in experimental and corpus work, potentially providing a model-driven approach to experimental and formal pragmatics.

#### Acknowledgements

We thank the anonymous reviewers for their thoughtful feedback. We also gratefully acknowledge Leyla Kursat for collecting the no-context inference strength ratings, and we thank Jesse Mu, Shyamal Buch, Peng Qi, Marie-Catherine de Marneffe, Tal Linzen, and the members of the ALPS lab and the JHU Computational Psycholinguistics group for helpful discussions.

### References

- Jacob Andreas and Dan Klein. 2016. Reasoning about pragmatics with neural listeners and speakers. In Proceedings of the 2016 Conference on Empirical Methods in Natural Language Processing (EMNLP 2016), pages 1173–1182.
- Jon Barwise and Robin Cooper. 1981. Generalized quantifiers and natural language. *Linguistics and Philosophy*, 4(2):159–219.
- Leon Bergen and Daniel J. Grodner. 2012. Speaker knowledge influences the comprehension of pragmatic inferences. *Journal of Experimental Psychology: Learning, Memory, and Cognition*, 38(5):1450– 60.
- Jean-François Bonnefon, Aidan Feeney, and Gaëlle Villejoubert. 2009. When some is actually all: Scalar inferences in face-threatening contexts. *Cognition*, 112(2):249–258.
- Samuel R. Bowman, Gabor Angeli, Christopher Potts, and Christopher D. Manning. 2015. A large annotated corpus for learning natural language inference. *Proceedings of the 2015 Conference on Empirical Methods in Natural Language Processing (EMNLP* 2015), pages 632–642.
- Paul-Christian Bürkner. 2017. brms: An R package for Bayesian multilevel models using Stan. *Journal of Statistical Software*, 80(1):1–28.
- Greg N. Carlson. 1977. A unified analysis of the english bare plural. *Linguistics and Philosophy*, 1(3):413–456.
- Bob Carpenter, Andrew Gelman, Matthew D. Hoffman, Daniel Lee, Ben Goodrich, Michael Betancourt, Marcus Brubaker, Jiqiang Guo, Peter Li, and Allen Riddell. 2017. Stan: A probabilistic programming language. *Journal of Statistical Software*, 76(1).
- Danqi Chen. 2018. Neural Reading Comprehension and Beyond. Ph.D. thesis, Stanford University.
- Shammur Absar Chowdhury and Roberto Zamparelli. 2018. RNN simulations of grammaticality judgments on long-distance dependencies. In *Proceedings of the 27th International Conference on Computational Linguistics (COLING 2018)*, pages 133– 144.
- Herbert H Clark. 1992. Arenas of language use. University of Chicago Press.
- Reuben Cohn-Gordon, Noah D. Goodman, and Christopher Potts. 2018. Pragmatically informative image captioning with character-level inference. In Proceedings of the 2018 Conference of the North American Chapter of the Association for Computational Linguistics: Human Language Technologies (NAACL 2018), pages 439–443.

- Alexis Conneau, Guillaume Lample, Ruty Rinott, Holger Schwenk, Ves Stoyanov, Adina Williams, and Samuel R. Bowman. 2018. XNLI: Evaluating crosslingual sentence representations. In Proceedings of the 2018 Conference on Empirical Methods in Natural Language Processing (EMNLP 2018), pages 2475–2485.
- Judith Degen. 2015. Investigating the distribution of some (but not all) implicatures using corpora and web-based methods. *Semantics and Pragmatics*, 8:11–1.
- Judith Degen, Michael Henry Tessler, and Noah D. Goodman. 2015. Wonky worlds: Listeners revise world knowledge when utterances are odd. In *Proceedings of the 37th Annual Conference of the Cognitive Science Society (CogSci 2015)*, pages 548– 553.
- Jacob Devlin, Ming-Wei Chang, Kenton Lee, and Kristina Toutanova. 2019. BERT: Pre-training of deep bidirectional transformers for language understanding. In Proceedings of the 2019 Conference of the North American Chapter of the Association for Computational Linguistics: Human Language Technologies (NAACL 2019), pages 4171–4186.
- Yanzhuo Ding, Yang Liu, Huanbo Luan, and Maosong Sun. 2017. Visualizing and understanding neural machine translation. In Proceedings of the 55th Annual Meeting of the Association for Computational Linguistics (ACL 2017), pages 1150–1159.
- Ryan Doran, Gregory Ward, Meredith Larson, Yaron McNabb, and Rachel E. Baker. 2012. A novel experimental paradigm for distinguishing between what is said and what is implicated. *Language*, 88(1):124– 154.
- Jeffrey L. Elman. 1990. Finding structure in time. Cognitive Science, 14(2):179–211.
- Allyson Ettinger, Ahmed Elgohary, Colin Phillips, and Philip Resnik. 2018. Assessing composition in sentence vector representations. In *Proceedings of the 27th International Conference on Computational Linguistics (COLING 2018)*, pages 1790–1801.
- Michael Franke and Gerhard Jäger. 2016. Probabilistic pragmatics, or why Bayes' rule is probably important for pragmatics. *Zeitschrift für Sprachwissenschaft*, 35(1):3–44.
- Richard Futrell, Ethan Wilcox, Takashi Morita, Peng Qian, Miguel Ballesteros, and Roger Levy. 2019. Neural language models as psycholinguistic subjects: Representations of syntactic state. In Proceedings of the 2019 Conference of the North American Chapter of the Association for Computational Linguistics: Human Language Technologies (NAACL 2019), pages 32–42.
- Matt Gardner, Joel Grus, Mark Neumann, Oyvind Tafjord, Pradeep Dasigi, Nelson Liu, Matthew Peters, Michael Schmitz, and Luke Zettlemoyer. 2018.

AllenNLP: A deep semantic natural language processing platform. In *Proceedings of Workshop for NLP Open Source Software (NLP-OSS)*.

- Gerald Gazdar. 1979. Pragmatics: Implicature, Presupposition and Logical Form. Academic Press.
- John J. Godfrey, Edward C. Holliman, and Jane Mc-Daniel. 1992. SWITCHBOARD: Telephone speech corpus for research and development. In Proceedings of the 1992 IEEE International Conference on Acoustics, Speech, and Signal Processing (ICASSP 92).
- Noah D. Goodman and Michael C. Frank. 2016. Pragmatic language interpretation as probabilistic inference. *Trends in Cognitive Sciences*, 20(11):818– 829.
- Noah D. Goodman and Andreas Stuhlmüller. 2013. Knowledge and implicature: Modeling language understanding as social cognition. *Topics in Cognitive Science*, 5(1):173–184.
- Herbert P. Grice. 1975. Logic and conversation. In Peter Cole and Jerry L. Morgan, editors, *Syntax and Semantics, Vol. 3, Speech Acts*, pages 41–58. Academic Press, New York.
- Kristina Gulordava, Piotr Bojanowski, Edouard Grave, Tal Linzen, and Marco Baroni. 2018. Colorless green recurrent networks dream hierarchically. In Proceedings of the 2018 Conference of the North American Chapter of the Association for Computational Linguistics: Human Language Technologies (NAACL 2018), pages 1195–1205.
- Karl Moritz Hermann, Tomas Kocisky, Edward Grefenstette, Lasse Espeholt, Will Kay, Mustafa Suleyman, and Phil Blunsom. 2015. Teaching machines to read and comprehend. In Advances in Neural Information Processing Systems 28 (NeurIPS 2015).
- Sepp Hochreiter and Jürgen Schmidhuber. 1997. Long short-term memory. *Neural Computation*, 9(8):1735–1780.
- Laurence Horn. 1997. All John's children are as bald as the king of France: Existential import and the geometry of opposition. In CLS 33, pages 155–179.
- Laurence R. Horn. 1984. Toward a new taxonomy for pragmatic inference: Q-based and R-based implicature. In Deborah Schiffrin, editor, *Meaning*, *Form, and Use in Context: Linguistic Applications*, pages 11–4. Georgetown University Press, Washington, D.C.
- Sarthak Jain and Byron C. Wallace. 2019. Attention is not explanation. In Proceedings of the 2019 Conference of the North American Chapter of the Association for Computational Linguistics: Human Language Technologies (NAACL 2019), pages 3543– 3556.

- Paloma Jeretič, Alex Warstadt, Suvrat Bhooshan, and Adina Williams. 2020. Are natural language inference models IMPPRESsive? Learning IMPlicature and PRESupposition. In *Proceedings of the 58th Annual Meeting of the Association for Computational Linguistics (ACL 2020).*
- Nanjiang Jiang and Marie-Catherine de Marneffe. 2019a. Do you know that florence is packed with visitors? evaluating state-of-the-art models of speaker commitment. In *Proceedings of the 57th Conference of the Association for Computational Linguistics (ACL 2019)*, pages 4208–4213.
- Nanjiang Jiang and Marie-Catherine de Marneffe. 2019b. Evaluating BERT for natural language inference: A case study on the CommitmentBank. In Proceedings of the 2019 Conference on Empirical Methods in Natural Language Processing and the 9th International Joint Conference on Natural Language Processing (EMNLP-IJCNLP), pages 6085– 6090.
- Diederik P. Kingma and Jimmy Ba. 2015. Adam: A method for stochastic optimization. In Proceedings of the 5th International Conference on Learning Representations (ICLR 2015).
- Jaesong Lee, Joong-Hwi Shin, and Jun-Seok Kim. 2017. Interactive visualization and manipulation of attention-based neural machine translation. In Proceedings of the 2017 Conference on Empirical Methods in Natural Language Processing: System Demonstrations, pages 121–126.
- Stephen C. Levinson. 2000. Presumptive meanings: The theory of generalized conversational implicature. MIT press.
- Zhouhan Lin, Minwei Feng, Cicero Nogueira dos Santos, Mo Yu, Bing Xiang, Bowen Zhou, and Yoshua Bengio. 2017. A structured self-attentive sentence embedding. In *Proceedings of the 5th International Conference on Learning Representations* (ICLR 2017).
- Tal Linzen, Emmanuel Dupoux, and Yoav Goldberg. 2016. Assessing the ability of LSTMs to learn syntax-sensitive dependencies. *Transactions of the Association for Computational Linguistics*, 4:521–535.
- Nelson F. Liu, Matt Gardner, Yonatan Belinkov, Matthew E. Peters, and Noah A. Smith. 2019. Linguistic knowledge and transferability of contextual representations. In Proceedings of the Conference of the North American Chapter of the Association for Computational Linguistics: Human Language Technologies (NAACL 2019), pages 1073–1094.
- Rebecca Marvin and Tal Linzen. 2018. Targeted syntactic evaluation of language models. In Proceedings of the 2018 Conference on Empirical Methods in Natural Language Processing (EMNLP 2018), pages 1192–1202.

- Louise McNally and Veerle Van Geenhoven. 1998. Redefining the weak/strong distinction.
- Gary Milsark. 1974. *Existential sentences in English*. Ph.D. thesis, MIT.
- Will Monroe, Robert X.D. Hawkins, Noah D. Goodman, and Christopher Potts. 2017. Colors in context: A pragmatic neural model for grounded language understanding. *Transactions of the Association for Computational Linguistics*, 5:325–338.
- Adam Paszke, Sam Gross, Soumith Chintala, Gregory Chanan, Edward Yang, Zachary DeVito, Zeming Lin, Alban Desmaison, Luca Antiga, and Adam Lerer. 2017. Automatic differentiation in PyTorch. In *NeurIPS Autodiff Workshop 2017*.
- Jeffrey Pennington, Richard Socher, and Christopher D. Manning. 2014. GloVe: Global vectors for word representation. In Proceedings of the 2014 Conference on Empirical Methods in Natural Language Processing (EMNL 2014), pages 1532–1543.
- Matthew E. Peters, Mark Neumann, Mohit Iyyer, Matt Gardner, Christopher Clark, Kenton Lee, and Luke Zettlemoyer. 2018. Deep contextualized word representations. In Proceedings of the 2018 Conference of the North American Chapter of the Association for Computational Linguistics: Human Language Technologies (NAACL 2018), pages 2227–2237.
- Rachel Rudinger, Aaron Steven White, and Benjamin Van Durme. 2018. Neural models of factuality. In Proceedings of the 2018 Conference of the North American Chapter of the Association for Computational Linguistics (NAACL 2018), pages 731–744.
- Sofia Serrano and Noah A. Smith. 2019. Is attention interpretable? In *Proceedings of the 57th Annual Meeting of the Association for Computational Linguistics (ACL 2019)*, pages 2931–2951.
- Nitish Srivastava, Geoffrey Hinton, Alex Krizhevsky, Ilya Sutskever, and Ruslan Salakhutdinov. 2014. Dropout: A simple way to prevent neural networks from overfitting. *The Journal of Machine Learning Research*, 15(1):1929–1958.
- Bob van Tiel, Emiel van Miltenburg, Natalia Zevakhina, and Bart Geurts. 2016. Scalar diversity. *Journal of Semantics*, 33(1):137–175.
- Shikhar Vashishth, Shyam Upadhyay, Gaurav Singh Tomar, and Manaal Faruqui. 2019. Attention interpretability across NLP tasks. *arXiv preprint arXiv:1909.11218*.
- Alex Warstadt, Yu Cao, Ioana Grosu, Wei Peng, Hagen Blix, Yining Nie, Anna Alsop, Shikha Bordia, Haokun Liu, Alicia Parrish, Sheng-Fu Wang, Jason Phang, Anhad Mohananey, Phu Mon Htut, Paloma Jeretic, and Samuel R. Bowman. 2019a. Investigating BERT's knowledge of language: Five analysis methods with NPIs. In Proceedings of the

2019 Conference on Empirical Methods in Natural Language Processing and the 9th International Joint Conference on Natural Language Processing (EMNLP-IJCNLP 2019), pages 2877–2887.

- Alex Warstadt, Amanpreet Singh, and Samuel R. Bowman. 2019b. Neural network acceptability judgments. Transactions of the Association for Computational Linguistics, 7:625–641.
- Sarah Wiegreffe and Yuval Pinter. 2019. Attention is not not explanation. In *Proceedings of the 2019 Conference on Empirical Methods in Natural Language Processing (EMNLP 2019)*, pages 11–20.
- Ethan Wilcox, Roger Levy, and Richard Futrell. 2019. What syntactic structures block dependencies in RNN language models? In Proceedings of the 41st Annual Meeting of the Cognitive Science Society (CogSci 2019).
- Thomas Wolf, Lysandre Debut, Victor Sanh, Julien Chaumond, Clement Delangue, Anthony Moi, Pierric Cistac, Tim Rault, Rémi Louf, Morgan Funtowicz, and Jamie Brew. 2019. Huggingface's transformers: State-of-the-art natural language processing. arXiv preprint arXiv:1910.03771.
- Arjen Zondervan. 2010. Scalar Implicatures or Focus: An Experimental Approach. LOT Publications, Utrecht.

# A Hyperparameter tuning

Figure 6 shows the learning curves averaged over the 5 cross-validation tuning runs for models using different word embeddings. As these plots show, the attention layer improves predictions; contextual word embeddings lead to better results than the static GloVe embeddings; and including the conversational context does not improve predictions and in some cases even lowers prediction accuracy.

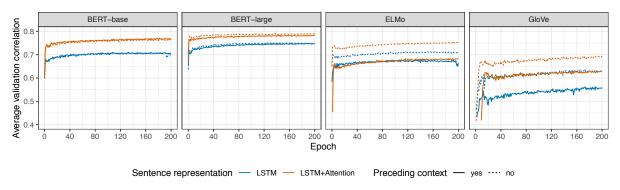


Figure 6: Correlation between each model's predictions on valuation set and empirical means, by training epoch.

# **B** Regression analysis on held-out test data

Figure 7 shows the estimates of the predictors in the original and extended Bayesian mixed-effects models estimated only on the held-out test data. We find the same qualitative effects as in Figure 4, but since these models were estimated on much less data (only 408 items), there is a lot of uncertainty in the estimates and therefore quantitative comparisons between the coefficients of the different models are less informative.

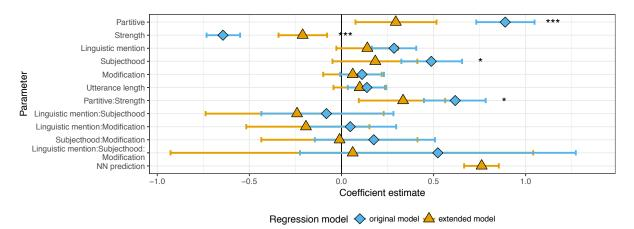


Figure 7: Maximum a posteriori estimates and 95%-credible intervals of coefficients for original and extended Bayesian mixed-effects regression models predicting the inference strength ratings on the held-out test set. \*/\*\*/\*\*\* indicate that the probability of the coefficient of the original model having a larger magnitude than the coefficient of the extended model is less than 0.05, 0.01, and 0.001, respectively.

# C List of manually constructed sentences

Tables 1 and 2 show the 25 manually created sentences for the analyses described in the minimal pairs analysis in Section 5. As described in the main text, we created 16 variants of the sentence with the *some*-NP in subject position (sentences in the left column), and 16 variants of the sentence with the *some*-NP in object position (sentences in the right column), yielding in total 800 examples.

| Some of the attentive weiters at the college open  | The attentive weiters at the collemy energine     |
|--|---|
| Some of the attentive waiters at the gallery open- | The attentive waiters at the gallery opening      |
| ing poured the white wine that my friend really    | poured some of the white wine that my friend      |
| likes.   | really likes.                                     |
| Some of the experienced lawyers in the firm ne-    | The experienced lawyers in the firm negotiated    |
| gotiated the important terms of the acquisition.   | some of the important terms of the acquisition.   |
| Some of the award-winning chefs at the sushi       | The award-winning chefs at the sushi restaurant   |
| restaurant cut the red salmon from Alaska.         | cut some of the red salmon from Alaska.           |
| Some of the brave soldiers who were conducting     | The brave soldiers who were conducting the mid-   |
| the midnight raid warned the decorated generals    | night raid warned some of the decorated generals  |
| who had served in a previous battle.               | who had served in a previous battle.              |
| Some of the eccentric scholars from the local      | The eccentric scholars from the local college re- |
| college returned the old books written by Camus.   | turned some of the old books written by Camus.    |
| Some of the entertaining magicians with top hats   | The entertaining magicians with top hats shuffled |
| shuffled the black cards with dots.                | some of the black cards with dots.                |
| Some of the convicted doctors from New York        | The convicted doctors from New York called        |
| called the former patients with epilepsy.          | some of the former patients with epilepsy.        |
| Some of the popular artists with multiple albums   | The popular artists with multiple albums per-     |
| performed the fast songs from their first album.   | formed some of the fast songs from their first    |
|  | album.  |
| Some of the angry senators from red states im-     | The angry senators from red states impeached      |
| peached the corrupt presidents from the Republi-   | some of the corrupt presidents from the Republi-  |
| can party.   | can party.  |
| Some of the underfunded researchers without        | The underfunded researchers without permanent     |
| permanent employment transcribed the recorded      | employment transcribed some of the recorded       |
| conversations that they collected while doing      | conversations that they collected while doing     |
| fieldwork.   | fieldwork.  |
| Some of the sharp psychoanalysts in training       | The sharp psychoanalysts in training hypnotized   |
| hypnotized the young clients with depression.      | some of the young clients with depression.        |
| Some of the harsh critics from the Washington      | The harsh critics from the Washington Post read   |
| Post read the early chapters of the novel.         | some of the early chapters of the novel.          |
| Some of the organic farmers in the mountains       | The organic farmers in the mountains milked       |
| milked the brown goats who graze on the mead-      | some of the brown goats who graze on the mead-    |
| OWS.   | ows.  |
| Some of the artisanal bakers who completed an      | The artisanal bakers who completed an appren-     |
| apprenticeship in France kneaded the gluten-free   | ticeship in France kneaded some of the gluten-    |
| dough made out of spelt.                           | free dough made out of spelt.                     |
| Some of the violent inmates in the high-security   | The violent inmates in the high-security prison   |
| prison reported the sleazy guards with a history   | reported some of the sleazy guards with a history |
| of rule violations.                                | of rule violations.                               |
|  | 1   |

Table 1: Manually constructed sentences used in the minimal pair analyses. Sentences in the left column have a *some*-NP in subject position; sentences on the right have a *some*-NP object position.

| Some of the eager managers in the company in-      | The eager managers in the company instructed      |
|--|---|
| structed the hard-working sales representatives    | some of the hard-working sales representatives    |
| in the steel division about the new project man-   | in the steel division about the new project man-  |
| agement tool.                                      | agement tool.                                     |
| Some of the brilliant chemists in the lab oxidized | The brilliant chemists in the lab oxidized some   |
| the shiny metals extracted from ores.              | of the shiny metals extracted from ores.          |
| Some of the adventurous pirates on the boat        | The adventurous pirates on the boat found some    |
| found the valuable treasure that had been buried   | of the valuable treasure that had been buried in  |
| in the sand.                                       | the sand.   |
| Some of the mischievous con artists at the casino  | The mischievous con artists at the casino tricked |
| tricked the elderly residents of the retirement    | some of the elderly residents of the retirement   |
| home.  | home.   |
| Some of the persistent recruiters at the confer-   | The persistent recruiters at the conference hired |
| ence hired the smart graduate students who just    | some of the smart graduate students who just      |
| started a PhD as interns.                          | started a PhD as interns.                         |
| Some of the established professors in the depart-  | The established professors in the department sup- |
| ment supported the controversial petitions that    | ported some of the controversial petitions that   |
| were drafted by the student union.                 | were drafted by the student union.                |
| Some of the muscular movers that were hired by     | The muscular movers that were hired by the        |
| the startup loaded the adjustable standing desks   | startup loaded some of the adjustable standing    |
| made out of oak onto the truck.                    | desks made out of oak onto the truck.             |
| Some of the careful secretaries at the headquarter | The careful secretaries at the headquarter mailed |
| mailed the confidential envelopes with the bank    | some of the confidential envelopes with the bank  |
| statements.  | statements.                                       |
| Some of the international stations in South Amer-  | The international stations in South America tele- |
| ica televised the early games of the soccer cup.   | vised some of the early games of the soccer cup.  |
| Some of the wealthy investors of the fund exces-   | The wealthy investors of the fund excessively re- |
| sively remunerated the successful brokers work-    | munerated some of the successful brokers work-    |
| ing at the large bank.                             | ing at the large bank.                            |
| -  | -   |

Table 2: Manually constructed sentences used in the minimal pair analyses (continued).

# **D** Results from no-context experiment

Figure 8 shows the correlation between the mean inference strength ratings for each item in the experiment from Degen (2015) and the mean strength ratings from the new no-context experiment, discussed in Section 6.

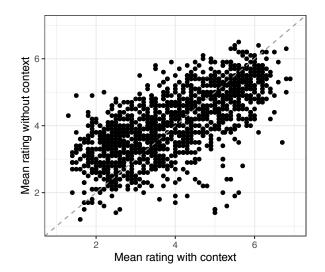


Figure 8: Mean inference strength ratings for items without context (new) against items with context (original), r = .68.