INJONGO: A Multicultural Intent Detection and Slot-filling Dataset for 16 African Languages

Hao Yu¹, Jesujoba O. Alabi^{3,*}, Andiswa Bukula^{4,*}, Jian Yun Zhuang⁵, En-Shiun Annie Lee⁶, Tadesse Kebede Guge*, Israel Abebe Azime³, Happy Buzaaba^{7,*}, Blessing Kudzaishe Sibanda*, Godson K. Kalipe*, Jonathan Mukiibi^{8,*}, Salomon Kabongo Kabenamualu^{9,*}, Mmasibidi Setaka⁴, Lolwethu Ndolela*, Nkiruka Odu*, Rooweither Mabuya^{4,*}, Shamsuddeen Hassan Muhammad^{10,*}, Salomey Osei¹¹, Sokhar Samb¹², Juliet W. Murage*, Dietrich Klakow³, David Ifeoluwa Adelani^{1,2,*}

*Masakhane NLP, ¹Mila - Quebec AI Institute & McGill University, Canada, ²Canada CIFAR AI Chair, ³Saarland University, Germany, ⁴SADiLaR, South Africa, ⁵University of Toronto, Canada, ⁶ OntarioTech University, Canada, ⁷Princeton University, USA, ⁸Makerere University, Uganda, ⁹L3S Research Center, Germany, ¹⁰Imperial College London, United Kingdom, ¹¹Universidad de Deusto, Spain, ¹²DAUST, Senegal.

Abstract

Slot-filling and intent detection are wellestablished tasks in Conversational AI. However, current large-scale benchmarks for these tasks often exclude evaluations of low-resource languages and rely on translations from English benchmarks, thereby predominantly reflecting Western-centric concepts. In this paper, we introduce INJONGO—a multicultural, open-source benchmark dataset for 16 African languages with utterances generated by native speakers across diverse domains, including banking, travel, home, and dining. Through extensive experiments, we benchmark the finetuning multilingual transformer models and the prompting large language models (LLMs), and show the advantage of leveraging Africancultural utterances over Western-centric utterances for improving cross-lingual transfer from the English language. Experimental results reveal that current LLMs struggle with the slotfilling task, with GPT-40 achieving an average performance of 26% F1-score. In contrast, intent detection performance is notably better, with an average accuracy of 70.6%, though it still falls behind the fine-tuning baselines. When compared to the English language, GPT-40 and fine-tuning baselines perform similarly on intent detection, achieving an accuracy of approximately 81%. Our findings suggest that the performance of LLMs is still behind for many low-resource African languages, and more work is needed to further improve their downstream performance.

1 Introduction

Intent detection and slot-filling are crucial components of the natural language understanding module in task-oriented dialogue systems (Hemphill et al., 1990; Coucke et al., 2018; Gupta et al., 2018). They

map a user's request to a predefined semantic category recognized by the dialogue manager, along with extracting specific entities (known as slots). This process facilitates generating an appropriate response for the end user. Despite their importance, only a few languages have labeled datasets available for these tasks across multiple domains (Larson and Leach, 2022).

Several efforts have been made to make datasets multilingual through human translation into other languages (Xu et al., 2020; Li et al., 2021; van der Goot et al., 2021; Ruder et al., 2023). However, these efforts face two key challenges: (1) the translationese effect, which makes utterances sound less natural in the target languages (Vanmassenhove et al., 2021; Bizzoni et al., 2020), and (2) the creation of utterances that are less culturally relevant. The Massive dataset (FitzGerald et al., 2023), which covers 51 languages, addresses the second challenge by encouraging translators to "localize", "translate", or "keep the slot unchanged". Despite improvements in the utterance generation process, MASSIVE includes only three African languages (Amharic, Afrikaans and Swahili), and many utterances remain culturally irrelevant to the target language communities.

In this paper, we develop INJONGO—the first large-scale *multicultural* intent detection and slot-filling dataset covering 16 African languages, and English language. We cover the following five domains: banking, home, travel, utility, and kitchen & dining. The data construction process starts with providing an annotator with sentences from the CLINC dataset (Larson et al., 2019a) with a specified *intent type*, and they are to come up with culturally-relevant similar sentences and relevant slot entities (see Figure 1). The utterance genera-

tion process is followed by slots annotation. IN-JONGO dataset covers 5 domains, 40 intents, 23 slots, and 3,200 instances per African language.

We performed several supervised fine-tuning experiments with multilingual encoders and prompting of Large Language Models (LLMs), both using INJONGO. Our result shows that fine-tuning baselines could reach an accuracy of 93.7% and F1-score of 85.6 for intent detection and slot-filling tasks respectively. While the best prompting of LLMs results (GPT-40) drops by -28% accuracy point and -52.6 F1 score. While slot-filling and named entity recognition tasks are often challenging for LLMs even for English (Yu et al., 2023), intent detection performance in English is similar performance whether we use fine-tuning baselines or prompt GPT-4o. Our findings suggest that LLMs performance is still behind for many low-resource African languages, and more work is needed to further improve their downstream performance. For reproducibility, we open-source our code¹ and dataset ² on GitHub. Dataset is released under CC BY 4.0 license. Fintuned best performance encoder models and decoder models are released on the HuggingFace³.

2 Related Work

African Benchmarks Limited available labeled datasets are one of the major challenges of AfricaNLP. Since 2021, there have been many grassroots efforts to create large-scale datasets for African languages covering several tasks such as machine translation (Adelani et al., 2022; Alabi et al., 2025), named entity recognition (Adelani et al., 2021, 2022), sentiment classification (Muhammad et al., 2023), hate speech (Muhammad et al., 2025), question answering (Ogundepo et al., 2023), topic classification (Adelani et al., 2023b,a) covering 10 to 57 languages. The closest benchmark to our task of slot-filling is MasakhaNER (Adelani et al., 2021, 2022) that covers 20 African languages but they focus on four entity types "personal names", "organization", "location", and "dates", which are not fine-grained and well adapted to several domains such as banking and travel that we cover in IN-JONGO.

¹Code: McGill-NLP/Injongo ²Dataset: Masakhane-NLU **Intent and Slot-filling Benchmarks** Most of the existing benchmarks for intent detection and slotfilling tasks are English-only. There are a few efforts to make them multilingual in two ways: (1) human generating the utterances in a particular domain, followed by intent and slot filling annotation. (2) through human translation of annotated data from English to other languages which introduces some cultural bias since Western entities are being propagated. While the first approach is the most ideal methodology, it is very cost-intensive when scaling to many languages. The Facebook dataset (Schuster et al., 2019) followed the first approach by creating labeled data in three domains (alarm, reminder and weather) for three languages: English, Spanish and Thai. However, most other approaches make use of the second approach, where English data are translated to other languages (Xu et al., 2020; van der Goot et al., 2021; Li et al., 2021; Winkler et al., 2024), however, they often do not include African languages. XTREME-UP benchmark expanded the MTOP dataset (Li et al., 2021) to five African languages (Amharic, Hausa, Yoruba, Swahili and Zulu), while MASSIVE (FitzGerald et al., 2023) perform human translation to 50 languages including three African languages (Afrikaans, Amharic, and Swahili). MASSIVE benchmark partially addresses this Western cultural bias by encouraging translators to replace entities with more culturally relevant ones, but Western entities are still prevalent in the dataset. Table 1 summarizes all existing related works. In our paper, we introduce INJONGO which is the largest intent detection and slot-filling dataset covering 16 African languages, and we ensured that the slot entities are more culturally relevant in the respective countries the languages are from.

3 Introducing INJONGO Dataset

INJONGO⁴ is a joint intent detection and slot-filling dataset (**ID-SF**) for typologically diverse Sub-Saharan African languages and English. The selected languages represent diverse linguistic families and are widely spoken in Africa. These languages come from the two dominant language families in Africa: 13 from Niger-Congo and three from Afro-Asiatic. The languages covered are spoken by a large population in Africa, ranging from Swahili with 98M speakers to Wolof with 5M speakers,

³Model: McGill-NLP /INJONGO Collection

⁴INJONGO means intent in isiXhosa language.

Dataset	# Domains	# Intents	# Slots	# utterances	# Languages	# African languages	Multi-cultural?
CLINC (Larson et al., 2019b)	10	150	0	23,700	1	0	yes
Facebook (Schuster et al., 2019)	3	12	11	57,000	3	0	yes
MultiATIS (Xu et al., 2020)	11	26	140	44,943	9	0	no
xSID (van der Goot et al., 2021)	7	16	33	10,000	13	0	no
MTOP (Li et al., 2021)	11	117	78	100,000	6	0	no
MTOP++ (Ruder et al., 2023)	11	117	78	144,243	20	5 (amh, hau, yor, swa, zul)	no
MASSIVE (FitzGerald et al., 2023)	18	60	55	995,571	51	3 (afr, amh, swa)	partial
Injongo (Ours)	5	40	23	52,979	17	16	yes

Table 1: Overview of important related works that intent detection and slot-filling tasks. We included the number of domains, intents, slots, languages, African languages and how multicultural are the utterances.

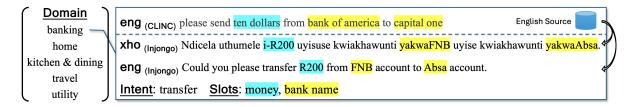


Figure 1: **Task description for Injongo dataset**. An example from one of the five domains. It shows the semantic-similar sentences along with intent and slot-filling labels.

Language	Code	Language Family	No. of Speakers
Amharic	amh	Afro-Asiatic/Semitic	60M
Ewe	ewe	Niger-Congo/Kwa	7M
Hausa	hau	Afro-Asiatic/Chadic	63M
Igbo	ibo	Niger-Congo/Volta-Niger	27M
Kinyarwanda	kin	Niger-Congo/Bantu	10M
Lingala	lin	Niger-Congo/Bantu	41M
Luganda	lug	Niger-Congo/Bantu	7M
Oromo	orm	Afro-Asiatic/Cushitic	46M
Shona	sna	Niger-Congo/Bantu	12M
Sesotho	sot	Niger-Congo/Bantu	7M
Swahili	swa	Niger-Congo/Bantu	98M
Twi	twi	Niger-Congo/Kwa	9M
Wolof	wol	Niger-Congo/Senegambia	5M
Xhosa	xho	Niger-Congo/Bantu	9M
Yoruba	yor	Niger-Congo/Volta-Niger	42M
Zulu	zul	Niger-Congo/Bantu	27M

Table 2: Overview of languages in the INJONGO dataset, including ISO 639-3 language codes, language families, and approximate number of speakers.

making the dataset particularly valuable for over 400 million African population. Table 2 shows the languages covered, their language family, and the number of speakers of the languages.

3.1 Data source and collection

Typical ID-SF data collection often requires large crowd-sourcing efforts to collect utterances, with additional labeling of intents and slots in various domains. Developing such a large crowd-sourcing effort is time-consuming and costly for several low-resource languages. To simplify the process while making the dataset cultural, we provide each annotator with sample sentences from the CLINC dataset (Larson et al., 2019a) with a specified *intent type*, say "transfer". Then, the dataset construction

follows two stages: (1) **Utterance elicitation** in an African language and (2) **Slot-filling annotation** of the generated utterance.

Figure 1 shows an example of an English utterance from the CLINC dataset in the banking domain: "please send ten dollars from bank of america to capital one". The corresponding intent label is "transfer", and the entities of slot filling are the amount of [money] (ten dollars), the source [bank] (bank of america), and the destination [bank] (capital one). A Xhosa annotator was asked to generate another utterance belonging to the same intent type but capturing the South African context where the language is spoken. Thus, the annotator used the R200 as "money" with currency Rand (R), and more familiar South African banks such as "FNB" and "Absa" for "bank name" slot. We provide more information about the two stages of data construction below.

Utterance generation The source data for our multilingual benchmark is from the CLINC English dataset—an intent detection with 150 intent classes across 10 domains (but without slot annotation) ⁵, we extracted 40 intents from five most suitable domains to the African contexts: Banking (e.g. "transfer", "pay bill"), Home (e.g. "play music", "calendar update"), Kitchen and Dining (e.g. "recipe", "confirm reservation"), Travel (e.g. "exchange rate", "book flight"), and Utility (e.g.

⁵The domains are: banking, work, meta, auto & commute, travel, home, utility, kitchen & dining, small talk, and credit cards

Lang.	Total	Avg.	Un. Fleiss' κ	Fleiss' κ	Δ
amh	10555	3.30	0.850	0.935	+0.085
ewe	11181	3.49	0.875	1.000	+0.125
hau	11491	3.59	0.892	0.997	+0.105
ibo	12246	3.82	0.812	0.973	+0.161
kin	10112	3.16	0.740	0.963	+0.224
lin	11025	3.44	0.823	0.990	+0.168
lug	11769	3.67	0.888	0.990	+0.102
orm	11958	3.74	0.849	0.992	+0.143
sna	15222	4.76	0.935	0.976	+0.041
sot	6468	2.02	0.694	0.997	+0.303
swa	14217	4.44	0.878	0.986	+0.107
twi	14325	4.48	0.916	0.986	+0.070
wol	10942	3.42	0.728	0.942	+0.213
xho	12475	3.90	0.825	0.938	+0.113
yor	13620	4.26	0.862	0.988	+0.126
zul	11911	3.73	0.640	0.913	+0.273

Table 3: Statistics of slot entity annotations across languages. For each language, we show the total number of annotated entities, average entities per sentence, and inter-annotator agreement measured by Fleiss' Kappa (κ) before (Un.) and after review. Δ shows the improvement in agreement after the review process.

"alarm", "make call"). Next, we conducted the tutorial on the utterance generation task and a practice session and asked every annotator to generate a sample English utterance per intent that culturally aligns with the African contexts (e.g. food type or language name). Per language, we recruited three annotators, and they generated 120 utterances (40 per annotator and intent). We aggregated the practice data as the INJONGO English dataset. Finally, for the full data collection, we asked the same three annotators to generate 80 utterances per intent, given a sample sentence from CLINC. Each annotator worked on different intents. In total, we collected 3,200 utterances with a balanced number of intent types. Appendix A.1 contains all the 40 intent types selected.

Slot-filling annotation Similar to the utterance generation phase, we first conducted a practice session in English to train annotators followed by the full data annotation. We manually analyzed each generated utterance to come up with the most relevant slot entities (about 26). However, after the practice session, annotators recommended the addition of new slots such as "airline", "airport name", "car type", and "supermarket name", which we adopted. After the practice session, we gave detailed feedback on the issues with the annotation, and annotators discussed with their language coordinator how to resolve issues. Finally, we asked

them to annotate the slot entities for the 3,200 utterances. Each utterance was annotated by three annotators so that we could check for agreement in the slot annotations. The annotation followed the named entity recognition setup on LabelStudio platform ⁶. Appendix A.2 contains all 34 slot types selected.

For both utterance elicitation and slot-filling annotation, all recruited participants received an appropriate remuneration based on the per-country rate decided by our logistics company in Kenya.⁷

3.2 Quality Control for Slot-filling

To ensure annotation quality and consistency, we follow a rigorous quality control process using a majority voting system with a minimum of three annotators per sentence to resolve disagreements. The annotation quality was evaluated using Fleiss' Kappa score (Fleiss, 1971), with scores presented in Table 3 comparing agreement levels before and after the review process. Initial Fleiss' Kappa scores revealed substantial variation across languages, ranging from 0.618 (Zulu) to 0.934 (Shona), indicating significant inter-annotator disagreement. Following the review process, agreement scores improved markedly across all languages, reaching 0.912-1.00. Notable improvements were observed in Sesotho (+0.327) and Zulu (+0.294), with other languages showing average improvements of approximately 0.1 in their Fless' Kappa scores.

3.3 Slot-filling label merging

On completion of the final annotation, we found that some slot entities are rarely used. We performed an analysis of entity frequency distribution across all languages. Figure 2 shows the result of our analysis, we decided to exclude slot entities appearing less than 500 times across all languages (after MUSIC GENRE in the figure). Consequently, nine infrequent slots from NATIONALITY through PLUG TYPE were eliminated. Examination of annotator feedback and comparative analysis between unreviewed and reviewed versions indicated that ambiguous slot types significantly impacted annotation quality and introduced unnecessary complexity. To enhance annotation clarity and maintain consistency, the following merging strategy was

⁶https://labelstud.io/

⁷Utterance elicitation rate ranges from \$1,555 to \$2,838 in USD per language depending on country rate, and slot-filling annotation ranges from \$388 to \$709 in USD.

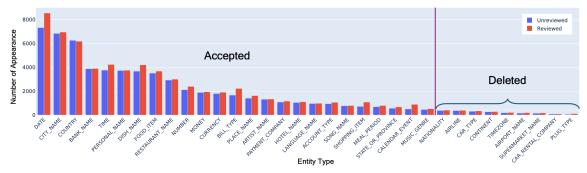


Figure 2: The distribution of slot entities appearances of all 16 African languages with Unreviewed and Reviewed versions. The slot entities are sorted from left to right by frequency in descending order.

	Injongo		CLINC
split	African	English	English
TRAIN DEV TEST	2,240 (56 per intent) 320 (8 per intent) 640 (16 per intent)	1,047 110 622	4,000 (100 per intent) 800 (20 per intent) 1,200 (30 per intent)

Table 4: **INJONGO dataset split**. The African data have an equal number of samples per intent while the English samples per intent vary.

implemented:

- Geographic entities: STATE OR PROVINCE and CITY NAME were consolidated into a unified CITY OR PROVINCE category to ensure consistent handling of geographic references.
- Food-Related Labels: DISH NAME and FOOD ITEM were unified under DISH OR FOOD to eliminate classification ambiguity.

This merging process resulted in a reduction from 34 to 23 slot types. The complete enumeration of original and consolidated labels, along with unmerged entity Fleiss' kappa scores, is provided in Appendix A.3.

3.4 Data split

Our final annotation resulted in 3,200 annotated utterances, with 80 utterances per intent for each of the 16 African languages. The dataset is partitioned following ratios of 70%, 10%, and 20% for train, dev, and test splits respectively, stratified by intent for each language. Additionally, we aggregated the practice utterances generated and the practice slot annotations as the English dataset, leading to 17 annotated languages. In total, the English consist of 1779 utterances. ⁸ Finally, we sampled 4000

CLINC intent-only dataset to compare westerncentric English dataset to our curated INJONGO dataset that captures the African contexts. Table 4 provides the comprehensive dataset statistics of the African languages and English splits.

4 Experiments Setup

4.1 Fine-tuning Multilingual Models

We evaluate three categories of models: encoder-only models such as XLM-RoBERTa Large (Conneau et al., 2019), AfroXLMR (Alabi et al., 2022), AfroXLMR-76L (Adelani et al., 2023a), AfriBERTa V2 (Oladipo, 2024), (2) encoder-decoder models such as mT5-Large (Xue et al., 2020), AfriTeVa V2 Large (Oladipo et al., 2023), and (3) a multilingual variant of LLM2Vec model (BehnamGhader et al., 2024) i.e. NLLB-LLM2Vec (Schmidt et al., 2024) that stack NLLB-encoder (NLLB Team et al., 2022) model with LLaMa 3.1 8B (Grattafiori et al., 2024) to develop a multilingual sentence transformer model. These models are fine-tuned using the AdamW optimizer for 20 epochs with early stopping. All results are averaged over five seeds. Learning rates are calibrated for each architecture and task as detailed in Appendix B.2. The languages covered in each pre-trained model are available in Appendix B.3.

4.2 LLM Prompting

First, we conduct **zero-shot prompting** using the following widely used LLMs for evaluation: GPT-4o,⁹ Gemini 1.5 Pro (Reid et al., 2024), Gemma 2 9B/27B Instruct (Team et al., 2024), Llama 3.1 8B/3.3 70B Instruct (Grattafiori et al., 2024), and Aya-101 (Üstün et al., 2024). We make use of five different prompts for each LLM. Second,

⁸Ideally, if each language completes 120 utterance generation, we ought to have 1920 utterances, however, some languages only did 80 in the practice, leading to a slightly lower English portion.

⁹https://platform.openai.com/docs/models# gpt-4o

Task	Model	eng	amh	ewe	hau	ibo	kin	lin	lug	orm	sna	sot	swa	twi	wol	xho	yor	zul	AVG
	In-language tra:	ining	91.5	77.3	94.6	92.9	83.7	91.3	83.3	73.3	92.6	80.2	95.8	85.3	91.6	95.8	90.9	82.4	87.7+4.1
	AfriTeVa V2 (T5)	81.6	93.2	84.4	98.9	95.7	87.8	91.6	86.8	86.6	94.6	85.7	96.8	87.1	94.0	97.3	97.0	89.2	$91.7_{\pm 2.7}$
	NLLB LLM2Vec	88.4 83.5	94.2 92.9	87.8 77.9	98.3 96.0	96.8 88.8	89.2 69.6	95.2 90.5	93.2 78.9	86.2 75.0	96.1 83.8	87.3 76.0	97.4 96.7	93.5 79.5	95.6 90.2	97.5 89.6	97.3 92.6	89.1 74.7	93.4 _{±2.3} 84.5 _{+4.9}
INTENT DETECTION	AfriBERTa V2 AfroXLMR	74.2 84.1	91.2 95.3	78.3	98.2	93.8	83.1	91.0 93.3	83.8	78.8	89.5	81.9	96.0	83.2	92.3	94.4	95.0	86.7	$88.6_{\pm 3.5}$
	AfroXLMR 76L	84.1	95.5 95.5	84.6 90.4	98.3 98.7	96.0 96.3	88.2 89.4	93.3	85.2 91.3	88.3 88.3	95.3 95.1	85.5 86.8	97.8 98.1	88.8 93.6	95.8 96.2	97.3 96.9	96.1 97.7	89.0 89.8	$92.2_{\pm 3.0}$ $93.7_{\pm 2.1}$
	Multi-lingual to AfroXLMR-76L	eainin 89.0	g 96.0	92.6	99.2	96.6	87.7	95.9	92.3	92.9	96.5	87.6	97.8	94.2	97.1	97.3	97.9	89.2	94.4 _{±2.0}
	In-language tra: mT5-Large AfriTeVa V2 (T5)	ining 73.7 73.6	80.9 80.9	71.6 74.5	89.4 93.8	80.5 79.9	74.2 76.6	82.6 87.1	78.9 85.2	72.1 79.0	81.1 82.1	74.7 77.5	88.1 88.9	79.0 84.0	76.9 79.0	88.4 90.0	78.9 87.2	68.3 71.2	79.1 _{±3.7} 82.3 _{±3.3}
SLOT FILLING	NLLB LLM2Vec XLM-RoBERTa AfriBERTa V2	74.6 77.9 70.7	82.4 84.8 82.2	80.5 79.9 77.9	93.6 93.9 93.7	78.1 76.6 78.3	70.1 69.3 73.8	84.8 86.3 84.4	86.6 83.8 84.1	80.8 83.8 81.0	81.4 79.3 81.8	74.8 71.7 73.5	85.7 88.7 87.6	85.7 84.2 81.9	78.3 79.3 78.3	88.0 89.1 88.5	85.0 83.9 86.2	78.3 79.4 79.6	$82.1_{\pm 3.1} \\ 82.1_{\pm 3.5} \\ 82.1_{\pm 2.9}$
	AfroXLMR AfroXLMR 76L	79.0 78.7	86.2 86.3	81.6 84.5	95.1 94.3	82.0 81.9	76.3 76.7	87.1 88.0	88.5 88.8	84.9 85.5	84.9 84.9	77. 5	90.2 90.2	85.5 89.8	81.7 81.3	91.1 90.5	87.3 88.1	82.5 81.3	85.2 _{±2.7} 85.6 _{±2.7}
	Multi-lingual to AfroXLMR 76L	rainin 82.4	g 88.2	87.0	96.3	84.0	79.3	90.3	89.2	87.2	86.1	80.4	90.5	90.3	83.3	91.8	90.2	83.3	87.3 _{±2.4}

Table 5: Intent detection and slot-filling results for supervised fine-tuned Small LMs on Injongo. Models are ranked by <u>accuracy</u> for <u>intent detection</u> and <u>F1-score</u> for <u>slot-filling</u>. The average performance and standard deviation across 16 African languages are reported. The best models are highlighted in **Gray** and **Cyan** colours.

we perform **few-shot evaluation** using the bestperforming zero-shot template for each task (see Appendix C). We employ two few-shot strategies (1) *5-examples*: prompting with any 5 samples from different domains (see Figure 1) i.e. one intent type is covered by domain (2) *One-shot* intent-type prompting i.e. one sample per intent type or 40 samples from different intent types. We used the same samples for both tasks. Finally, we extend to 4 shots —acceptable maximum context length (CL) for Gemma 2, Aya-101 was excluded for small CL.

Finally, as an additional strong baseline for LLMs, we performed supervised fine-tuning (SFT) on Gemma 2 9B for 5 epochs using learning rates of $2\times 10^{-5}/2.5\times 10^{-5}$ for intent detection and slot filling. The dataset of SFT was obtained by aggregating all the training samples of the 17 languages in INJONGO i.e. "Combined INJONGO", with randomly sampled prompts from a pool of 5. The evaluations of LLMs use 5 different prompting templates and a temperature of 0.5. We provide all the prompts used in Appendix C.

4.3 Cross-lingual Transfer Analysis

To investigate how well our dataset facilitates cross-lingual learning and transfer capabilities across languages, we tested two settings (1) **zero-shot transfer** from the English split of INJONGO, and evaluated on African languages. (2) **Translate-Test** where we evaluate on the machine-translated sentence test sets from an African language to English. We leveraged the NLLB-200-3.3B (NLLB

Team et al., 2022) machine translation model for the Translate-test setting. We compare the results with LLM prompting.

Hyper-parameters and Prompts used Experiments of the baselines and cross-lingual transfer runs make use of five fixed random seeds. Detailed experiments setup, training configuration and prompts are in Appendix B.

5 Results

5.1 Fine-tuned Multilingual Encoders

Table 5 summarizes the results of the multilingual encoders fine-tuned INJONGO dataset. Overall, AfroXLMR-76L achieves the best performance on both ID-SF tasks, with an average accuracy of 93.7% and an F1 score of 85.6%, respectively. We attribute the success of this model to the coverage of all languages in INJONGO during its pre-training (see Appendix Table 11). AfroXLMR, the earlier version of AfroXLMR-76L, follows closely with an average accuracy of 92.2% and an F1 score of 85.2%. However, this model was not pre-trained on some of the languages such as ewe, twi, lin, and wol leading to a significant drop in performance of -5.8, -4.8, -1.3, -0.4 for intent detection when compared to AfroXLMR-76L. This shows that multilingual encoders for African languages can significantly improve the performance over massively multilingual encoders covering more than 100 languages such as XLM-R and NLLB LLM2Vec. While NLLB LLM2Vec covers all languages in

Task	Model	eng	amh	ewe	hau	ibo	kin	lin	lug	orm	sna	sot	swa	twi	wol	xho	yor	zul	AVG
	Llama 3.1 8B	27.6	1.9	2.1	4.8	5.5	3.3	5.3	2.4	1.6	2.8	2.9	14.1	2.6	4.0	3.2	3.5	2.8	$3.9_{\pm 2.4}$
	Gemma 2 9B	77.6	49.2	6.1	40.8	31.5	23.8	22.2	23.2	7.7	29.7	19.9	70.0	21.0	13.8	40.1	32.2	36.3	$29.2_{\pm 8.7}$
INTENT	Aya-101 13B	65.3	62.9	13.4	57.8	56.9	40.4	27.8	33.9	20.8	51.2	43.9	65.9	27.2	19.7	58.1	45.9	53.2	$42.4_{\pm 9.1}$
DETECTION	Gemma 2 27B	79.5	47.2	6.3	46.5	36.9	26.7	27.5	26.1	5.8	36.7	25.6	75.5	21.2	16.4	50.2	34.8	44.3	$33.0_{\pm 9.6}$
	Llama 3.3 70B	81.1	56.2	9.5	52.3	52.4	35.0	37.5	37.7	12.4	32.3	30.5	80.6	29.3	20.9	43.5	41.4	43.9	$38.5_{\pm 9.5}$
	Gemini 1.5 Pro	81.8	77.9	24.3	74.8	65.4	61.5	54.6	59.3	39.3	68.6	51.6	83.2	47.2	25.6	76.2	66.8	68.7	59.1 _{±9.6}
	GPT-4o (Aug)	80.9	76.0	15.1	80.7	71.8	64.7	56.4	68.2	59.3	75.5	59.7	84.5	58.6	43.7	79.6	77.0	71.2	65.1 _{±9.3}
	Llama 3.1 8B	25.0	3.7	5.6	11.1	12.6	8.5	9.1	10.1	2.8	9.9	11.5	17.3	11.2	9.2	2.6	11.0	9.0	$9.1_{\pm 2.2}$
	Gemma 2 IT 9B	34.1	4.5	0.3	7.4	10.6	5.0	6.0	5.6	0.1	7.3	10.8	21.2	2.4	2.6	2.2	5.2	8.2	$6.2_{\pm 2.9}$
SLOT	Aya-101 13B	21.4	8.2	7.9	11.8	14.6	12.2	9.4	15.5	3.6	15.0	17.0	16.2	13.8	14.0	2.8	9.6	10.6	$11.4_{\pm 2.4}$
FILLING	Gemma 2 IT 27B	49.8	15.7	9.5	24.1	25.2	21.7	15.2	28.4	2.6	29.8	28.0	40.2	24.3	23.3	4.5	28.1	31.0	$22.0_{\pm 5.8}$
	Llama 3.3 70B Instruct	52.6	26.3	22.0	29.5	35.0	31.4	25.0	30.4	9.3	29.5	36.4	40.7	35.6	36.4	6.9	34.2	31.9	$28.8_{\pm 5.2}$
	Gemini 1.5 Pro	52.8	15.2	18.7	31.9	35.8	34.4	34.9	34.4	12.2	36.8	43.0	37.5	34.5	34.2	6.9	33.2	38.6	30.1 _{±6.1}
	GPT-4o (Aug)	55.4	22.8	19.4	37.8	38.9	36.4	33.5	35.3	13.0	40.2	40.9	46.5	40.1	37.9	10.0	42.4	37.6	$33.3_{\pm 6.0}$

Table 6: **Zero-Shot performance of LLMs on Intent Detection (ID) and Slot Filling (SF)**. Evaluation is based on accuracy and F1-score for ID and SF tasks. Average computed on five templates, and on only African languages.

our dataset and is very effective for intent detection, it leads to -3.5 on slot-filling when compared to the performance of AfroXLMR-76L. In general, T5-based models such as mT5 and AfriTeVa V2 performed worse on both tasks compared to the BERT-based models, however, we still observe better performance of the African-centric T5-model, AfriTeVa V2 which gave decent results comparable to other models except AfroXLMR (-76L) models.

Finally, we find that multilingual training of AfroXLMR-76L over all languages gave better overall performance than in-language training leading to +0.7 and +1.7 boost in performance on intent detection and slot-filling tasks respectively. This highlights the additional benefit of joint training of several languages, resulting in a single checkpoint and better overall performance because they benefited from cross-lingual transfer learning among the languages. The languages that benefited the most are Oromo (orm) and English (eng) with +4.6 and +4.5 improvement respectively for intent detection. The large boost for English is because the training data is twice smaller than the remaining African languages (1,047 vs. 2,240). Similarly, for slot-filling, the benefit of multilingual training is more obvious since all languages consistently improved in performance. We see that joint training benefited both high-resourced and low-resourced languages.

5.2 LLMs Prompting Results

Table 6 shows the zero-shot LLM evaluation of five open models and two closed models. Our key findings are below:

Slot-filling task is difficult for all LLMs including on English The highest average performance achieved by the LLMs is 33.3% for GPT-40, al-

though much better than the open model at 28.8. We attribute this to the difficulty of LLMs on the named entity recognition task as reported by other researchers (Yu et al., 2023; Ojo et al., 2023). In comparison to the best-finetuned model, there is a large drop in performance of -53.2. This shows that having training data is still relevant for this task even in the LLM era, especially for low-resource languages.

Large gap in the performance of closed and open models For intent detection, we find that all open models achieved below 50% on the relatively easy task of intent detection. The poor performance may be attributed to either a lack of exposure to many African languages or the large label space (i.e. 40) for the classification task. The closed models result are better, with GPT-40 and Gemini 1.5 Pro achieving more than +20 points than the best open model, Llama 3.3 70B. However, if we compare the results in the English language, open models such as Gemma 2 27B and Llama 3.3 70B are competitive with closed models. This shows that open models are more biased toward high-resource languages. This implies that there is a continuous need to keep improving the capabilities of models for low-resource languages.

Intent detection performance varies by languages The performance of some African languages is often higher than others, this is probably connected to the amount of monolingual data available on the web. For example, Swahili (swa) with over 1 billion monolingual data (Kudugunta et al., 2023) has 80.6 accuracy point that is comparable performance to English performance (81.1) with Llama 3.3 70B, while other languages have much lower performance. Similarly, GPT-40 has more

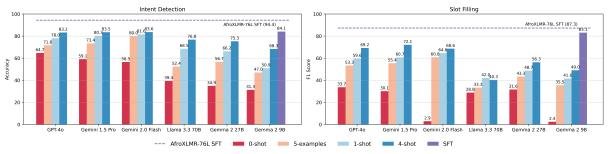


Figure 3: Performance of cross-lingual transfer across different shot settings and supervised fine-tuning (SFT) on the merged 17 languages INJONGO dataset.

than 70 accuracy points for Amharic, Hausa, Igbo, Shona, Swahili, Xhosa, Yorùbá, and Zulu. These languages also have larger monolingual data on the web than the ones with lower than 70% accuracy.

5.3 Few-shot Performance

Figure 3 shows the result of the various few-shot setups: 5-examples, 1-shot (40 examples, one from each intent type), and 4-shots (160 examples). Our result shows a big boost in performance with only 5-examples, especially for the slot-filling task and some LLMs: GPT-4o and Gemini 1.5 Pro improved the most by more than +19 points. Similarly, Gemma 2 9B improved from 2.4 to 33.5 matching the performance of Llama 3.3 70B (with 5-examples). Additional samples from 1-shot and 4-shot consistently improved performance for all models except Llama 3.3 70B. Similarly, for intent detection, there is consistent improvement in performance with more examples used for few-shot evaluations. We find Gemini 1.5 Pro, Gemma 2 9B and Gemma 2 27B to benefit the most from 5examples, with an accuracy boost of +14.3, +15.7, and +21.8 respectively. Interestingly, while the zero-shot performance of Gemini 1.5 Pro is worse than GPT-40, the few-shot performance exceeds that of GPT-40 with +1.8 and +2.3 improvement in 5-examples and 1-shot. Our result shows the effectiveness of LLMs in adapting quickly to a new task in low-resource settings. We provide the results of individual languages in Appendix B.7.

Would Few-shot performance match Supervised fine-tuning (SFT)? While all LLMs improve performance with more shots, there is still a large gap with SFT. We performed SFT on Gemma 2 9B with all training samples and prompt templates, we found a large performance gap of +15.8 and +34.1 for intent detection and slot-filling respectively if we compare SFT (52k samples) to 4-shots (160 examples). However, for closed models, the gap

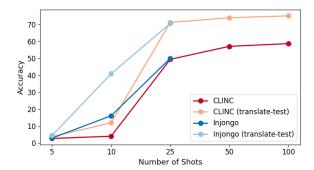


Figure 4: Cross-lingual transfer results from CLINC and INJONGO English data on intent detection task with AfroXLMR-76L.

of SFT on Gemma 2 9B to Gemini 1.5 Pro and GPT-40 is much smaller, especially for intent detection. In general, few-shots of LLMs are still worse than SFT but are very crucial and effective when training data are scarce.

5.4 Cross-lingual Transfer Results

Figure 4 shows our final experiments that compare cross-lingual transfer results from two English datasets: CLINC (Western-centric) and INJONGO (African-centric) on the intent detection task. At 5-shots, in both in-language and translate-test settings, the accuracy of all settings is quite similar, however as we increase the number of instances to 10-shots (400 examples), we find that the IN-JONGO in-language performance was better than the CLINC (16.1 vs. 4.0) that is more Westerncentric. Similarly, in translate-test setting, the gain in performance is much larger (+29), which implies that in a low-resource setting, leveraging a multicultural dataset with the African context is effective. However, with more samples (25-shots), there is no significant difference in whether the samples are Western-centric or not, and training data size seems to be more important.

6 Conclusion

We present INJONGO, a new benchmark dataset for evaluating intent detection and slot-filling for 16 African languages. INJONGO represents the first large-scale multicultural dataset focused on African language Conversation AI. Our experiments reveal that while fine-tuned multilingual models such as AfroXLMR-76L achieved strong performance LLMs still struggle with African languages, particularly in slot filling tasks. We hope INJONGO will accelerate the development of more effective and culturally-aware conversational AI systems for African languages.

Acknowledgment

We gratefully acknowledge the support of the Lacuna Fund, a collaborative initiative co-founded by The Rockefeller Foundation, Google.org, and Canada's International Development Research Centre (IDRC). We also extend our appreciation to IVADO and the Canada First Research Excellence Fund for their generous funding support that made this research possible. Finally, we are very grateful to OpenAI for granting API credits through their Researcher Access API program, which enabled the evaluation of GPT-40. We also appreciate Google's provision of GCP credits via the Gemma 2 Academic Program, supporting the Gemini-1.5-Pro inference.

Limitations

The scope of INJONGO is constrained by its coverage of only 5 domains and 40 intents, missing some other domains such as healthcare and education that are essential for real-world applications. Our language selection, while substantial, still represents only a fraction of Africa's linguistic diversity, particularly lacking representation from other language families such as Nilo-Saharan languages. The annotation process revealed inherent challenges in entity classification across languages, requiring two rounds of review to achieve consistent quality. Although significant for lowresource languages, the dataset size of 3,200 examples per language remains modest compared to high-resource benchmarks, potentially limiting model performance. Additionally, the fixed distribution of examples across intents may not accurately reflect the natural frequency of these interactions in real-world conversations.

References

David Adelani, Graham Neubig, Sebastian Ruder, Shruti Rijhwani, Michael Beukman, Chester Palen-Michel, Constantine Lignos, Jesujoba Alabi, Shamsuddeen Muhammad, Peter Nabende, Cheikh M. Bamba Dione, Andiswa Bukula, Rooweither Mabuya, Bonaventure F. P. Dossou, Blessing Sibanda, Happy Buzaaba, Jonathan Mukiibi, Godson Kalipe, Derguene Mbaye, Amelia Taylor, Fatoumata Kabore, Chris Chinenye Emezue, Anuoluwapo Aremu, Perez Ogayo, Catherine Gitau, Edwin Munkoh-Buabeng, Victoire Memdjokam Koagne, Allahsera Auguste Tapo, Tebogo Macucwa, Vukosi Marivate, Mboning Tchiaze Elvis, Tajuddeen Gwadabe, Tosin Adewumi, Orevaoghene Ahia, and Joyce Nakatumba-Nabende. 2022. MasakhaNER 2.0: Africa-centric transfer learning for named entity recognition. In Proceedings of the 2022 Conference on Empirical Methods in Natural Language Processing, pages 4488-4508, Abu Dhabi, United Arab Emirates. Association for Computational Linguistics.

David Ifeoluwa Adelani, Jade Abbott, Graham Neubig, Daniel D'souza, Julia Kreutzer, Constantine Lignos, Chester Palen-Michel, Happy Buzaaba, Shruti Rijhwani, Sebastian Ruder, Stephen Mayhew, Israel Abebe Azime, Shamsuddeen H. Muhammad, Chris Chinenye Emezue, Joyce Nakatumba-Nabende, Perez Ogayo, Aremu Anuoluwapo, Catherine Gitau, Derguene Mbaye, Jesujoba Alabi, Seid Muhie Yimam, Tajuddeen Rabiu Gwadabe, Ignatius Ezeani, Rubungo Andre Niyongabo, Jonathan Mukiibi, Verrah Otiende, Iroro Orife, Davis David, Samba Ngom, Tosin Adewumi, Paul Rayson, Mofetoluwa Adeyemi, Gerald Muriuki, Emmanuel Anebi, Chiamaka Chukwuneke, Nkiruka Odu, Eric Peter Wairagala, Samuel Oyerinde, Clemencia Siro, Tobius Saul Bateesa, Temilola Oloyede, Yvonne Wambui, Victor Akinode, Deborah Nabagereka, Maurice Katusiime, Ayodele Awokoya, Mouhamadane MBOUP, Dibora Gebreyohannes, Henok Tilaye, Kelechi Nwaike, Degaga Wolde, Abdoulaye Faye, Blessing Sibanda, Orevaoghene Ahia, Bonaventure F. P. Dossou, Kelechi Ogueji, Thierno Ibrahima DIOP, Abdoulaye Diallo, Adewale Akinfaderin, Tendai Marengereke, and Salomey Osei. 2021. MasakhaNER: Named entity recognition for African languages. Transactions of the Association for Computational Linguistics, 9:1116-1131.

David Ifeoluwa Adelani, Hannah Liu, Xiaoyu Shen, Nikita Vassilyev, Jesujoba O. Alabi, Yanke Mao, Haonan Gao, and Annie En-Shiun Lee. 2023a. Sib-200: A simple, inclusive, and big evaluation dataset for topic classification in 200+ languages and dialects. *Preprint*, arXiv:2309.07445.

David Ifeoluwa Adelani, Marek Masiak, Israel Abebe Azime, Jesujoba Alabi, Atnafu Lambebo Tonja, Christine Mwase, Odunayo Ogundepo, Bonaventure F. P. Dossou, Akintunde Oladipo, Doreen Nixdorf, Chris Chinenye Emezue, Sana Al-azzawi, Blessing Sibanda, Davis David, Lolwethu Ndolela, Jonathan Mukiibi, Tunde Ajayi, Tatiana Moteu, Brian Odhiambo, Abraham Owodunni, Nnaemeka Obiefuna, Muhidin Mohamed, Shamsuddeen Hassan Muhammad, Teshome Mulugeta Ababu, Saheed Abdullahi Salahudeen, Mesay Gemeda Yigezu, Tajuddeen Gwadabe, Idris Abdulmumin, Mahlet Taye, Oluwabusayo Awoyomi, Iyanuoluwa Shode, Tolulope Adelani, Habiba Abdulganiyu, Abdul-Hakeem Omotayo, Adetola Adeeko, Abeeb Afolabi, Anuoluwapo Aremu, Olanrewaju Samuel, Clemencia Siro, Wangari Kimotho, Onyekachi Ogbu, Chinedu Mbonu, Chiamaka Chukwuneke, Samuel Fanijo, Jessica Ojo, Oyinkansola Awosan, Tadesse Kebede, Toadoum Sari Sakayo, Pamela Nyatsine, Freedmore Sidume, Oreen Yousuf, Mardiyyah Oduwole, Kanda Tshinu, Ussen Kimanuka, Thina Diko, Siyanda Nxakama, Sinodos Nigusse, Abdulmejid Johar, Shafie Mohamed, Fuad Mire Hassan, Moges Ahmed Mehamed, Evrard Ngabire, Jules Jules, Ivan Ssenkungu, and Pontus Stenetorp. 2023b. MasakhaNEWS: News topic classification for African languages. In Proceedings of the 13th International Joint Conference on Natural Language Processing and the 3rd Conference of the Asia-Pacific Chapter of the Association for Computational Linguistics (Volume 1: Long Papers), pages 144-159, Nusa Dua, Bali. Association for Computational Linguistics.

- Jesujoba O. Alabi, David Ifeoluwa Adelani, Marius Mosbach, and Dietrich Klakow. 2022. Adapting pretrained language models to African languages via multilingual adaptive fine-tuning. In *Proceedings of the 29th International Conference on Computational Linguistics*, pages 4336–4349, Gyeongju, Republic of Korea. International Committee on Computational Linguistics.
- Jesujoba O. Alabi, Israel Abebe Azime, Miaoran Zhang, Cristina España-Bonet, Rachel Bawden, Dawei Zhu, David Ifeoluwa Adelani, Clement Oyeleke Odoje, Idris Akinade, Iffat Maab, Davis David, Shamsuddeen Hassan Muhammad, Neo Putini, David O. Ademuyiwa, Andrew Caines, and Dietrich Klakow. 2025. Afridoc-mt: Document-level mt corpus for african languages.
- Parishad BehnamGhader, Vaibhav Adlakha, Marius Mosbach, Dzmitry Bahdanau, Nicolas Chapados, and Siva Reddy. 2024. LLM2Vec: Large language models are secretly powerful text encoders. In *First Conference on Language Modeling*.
- Yuri Bizzoni, Tom S Juzek, Cristina España-Bonet, Koel Dutta Chowdhury, Josef van Genabith, and Elke Teich. 2020. How human is machine translationese? comparing human and machine translations of text and speech. In *Proceedings of the 17th International Conference on Spoken Language Translation*, pages 280–290, Online. Association for Computational Linguistics.
- Alexis Conneau, Kartikay Khandelwal, Naman Goyal, Vishrav Chaudhary, Guillaume Wenzek, Francisco

- Guzmán, Edouard Grave, Myle Ott, Luke Zettlemoyer, and Veselin Stoyanov. 2019. Unsupervised cross-lingual representation learning at scale.
- Alice Coucke, Alaa Saade, Adrien Ball, Théodore Bluche, Alexandre Caulier, David Leroy, Clément Doumouro, Thibault Gisselbrecht, Francesco Caltagirone, Thibaut Lavril, Maël Primet, and Joseph Dureau. 2018. Snips voice platform: an embedded spoken language understanding system for private-by-design voice interfaces. *ArXiv*, abs/1805.10190.
- Jack FitzGerald, Christopher Hench, Charith Peris, Scott Mackie, Kay Rottmann, Ana Sanchez, Aaron Nash, Liam Urbach, Vishesh Kakarala, Richa Singh, Swetha Ranganath, Laurie Crist, Misha Britan, Wouter Leeuwis, Gokhan Tur, and Prem Natarajan. 2023. MASSIVE: A 1M-example multilingual natural language understanding dataset with 51 typologically-diverse languages. In *Proceedings of the 61st Annual Meeting of the Association for Computational Linguistics (Volume 1: Long Papers)*, pages 4277–4302, Toronto, Canada. Association for Computational Linguistics.
- Joseph L Fleiss. 1971. Measuring nominal scale agreement among many raters. *Psychological bulletin*, 76(5):378.
- Aaron Grattafiori, Abhimanyu Dubey, Abhinav Jauhri, Abhinav Pandey, Abhishek Kadian, Ahmad Al-Dahle, Aiesha Letman, Akhil Mathur, Alan Schelten, Alex Vaughan, Amy Yang, Angela Fan, and ... Goyal. 2024. The llama 3 herd of models.
- Sonal Gupta, Rushin Shah, Mrinal Mohit, Anuj Kumar, and Mike Lewis. 2018. Semantic parsing for task oriented dialog using hierarchical representations. In *Proceedings of the 2018 Conference on Empirical Methods in Natural Language Processing*, pages 2787–2792, Brussels, Belgium. Association for Computational Linguistics.
- Charles T. Hemphill, John J. Godfrey, and George R. Doddington. 1990. The ATIS spoken language systems pilot corpus. In *Speech and Natural Language:* Proceedings of a Workshop Held at Hidden Valley, Pennsylvania, June 24-27,1990.
- Sneha Kudugunta, Isaac Rayburn Caswell, Biao Zhang, Xavier Garcia, Derrick Xin, Aditya Kusupati, Romi Stella, Ankur Bapna, and Orhan Firat. 2023. MADLAD-400: A multilingual and document-level large audited dataset. In *Thirty-seventh Conference on Neural Information Processing Systems Datasets and Benchmarks Track*.
- Woosuk Kwon, Zhuohan Li, Siyuan Zhuang, Ying Sheng, Lianmin Zheng, Cody Hao Yu, Joseph E. Gonzalez, Hao Zhang, and Ion Stoica. 2023. Efficient memory management for large language model serving with pagedattention. In *Proceedings of the ACM SIGOPS 29th Symposium on Operating Systems Principles*.

Stefan Larson and Kevin Leach. 2022. A survey of intent classification and slot-filling datasets for task-oriented dialog. *ArXiv*, abs/2207.13211.

Stefan Larson, Anish Mahendran, Joseph J. Peper, Christopher Clarke, Andrew Lee, Parker Hill, Jonathan K. Kummerfeld, Kevin Leach, Michael A. Laurenzano, Lingjia Tang, and Jason Mars. 2019a. An evaluation dataset for intent classification and out-of-scope prediction. In Proceedings of the 2019 Conference on Empirical Methods in Natural Language Processing and the 9th International Joint Conference on Natural Language Processing (EMNLP-IJCNLP), pages 1311–1316, Hong Kong, China. Association for Computational Linguistics.

Stefan Larson, Anish Mahendran, Joseph J. Peper, Christopher Clarke, Andrew Lee, Parker Hill, Jonathan K. Kummerfeld, Kevin Leach, Michael A. Laurenzano, Lingjia Tang, and Jason Mars. 2019b. An evaluation dataset for intent classification and out-of-scope prediction. In Proceedings of the 2019 Conference on Empirical Methods in Natural Language Processing and the 9th International Joint Conference on Natural Language Processing (EMNLP-IJCNLP).

Haoran Li, Abhinav Arora, Shuohui Chen, Anchit Gupta, Sonal Gupta, and Yashar Mehdad. 2021. MTOP: A comprehensive multilingual task-oriented semantic parsing benchmark. In Proceedings of the 16th Conference of the European Chapter of the Association for Computational Linguistics: Main Volume, pages 2950–2962, Online. Association for Computational Linguistics.

Shamsuddeen Muhammad, Idris Abdulmumin, Abinew Ayele, Nedjma Ousidhoum, David Adelani, Seid Yimam, Ibrahim Ahmad, Meriem Beloucif, Saif Mohammad, Sebastian Ruder, Oumaima Hourrane, Alipio Jorge, Pavel Brazdil, Felermino Ali, Davis David, Salomey Osei, Bello Shehu-Bello, Falalu Lawan, Tajuddeen Gwadabe, Samuel Rutunda, Tadesse Destaw Belay, Wendimu Messelle, Hailu Balcha, Sisay Chala, Hagos Gebremichael, Bernard Opoku, and Stephen Arthur. 2023. AfriSenti: A Twitter sentiment analysis benchmark for African languages. In *Proceedings of the 2023 Conference on Empirical Methods in Natural Language Processing*, pages 13968–13981, Singapore. Association for Computational Linguistics.

Shamsuddeen Hassan Muhammad, Idris Abdulmumin, Abinew Ali Ayele, David Ifeoluwa Adelani, Ibrahim Said Ahmad, Saminu Mohammad Aliyu, Nelson Odhiambo Onyango, Lilian D. A. Wanzare, Samuel Rutunda, Lukman Jibril Aliyu, Esubalew Alemneh, Oumaima Hourrane, Hagos Tesfahun Gebremichael, Elyas Abdi Ismail, Meriem Beloucif, Ebrahim Chekol Jibril, Andiswa Bukula, Rooweither Mabuya, Salomey Osei, Abigail Oppong, Tadesse Destaw Belay, Tadesse Kebede Guge, Tesfa Tegegne Asfaw, Chiamaka Ijeoma Chukwuneke, Paul Rottger, Seid Muhie Yimam, and Nedjma Djouhra Ousidhoum. 2025. Afrihate: A multilin-

gual collection of hate speech and abusive language datasets for african languages.

NLLB Team, Marta R. Costa-jussà, James Cross, Onur Çelebi, Maha Elbayad, Kenneth Heafield, Kevin Heffernan, Elahe Kalbassi, Janice Lam, Daniel Licht, Jean Maillard, Anna Sun, Skyler Wang, Guillaume Wenzek, Al Youngblood, Bapi Akula, Loic Barrault, Gabriel Mejia Gonzalez, Prangthip Hansanti, John Hoffman, Semarley Jarrett, Kaushik Ram Sadagopan, Dirk Rowe, Shannon Spruit, Chau Tran, Pierre Andrews, Necip Fazil Ayan, Shruti Bhosale, Sergey Edunov, Angela Fan, Cynthia Gao, Vedanuj Goswami, Francisco Guzmán, Philipp Koehn, Alexandre Mourachko, Christophe Ropers, Safiyyah Saleem, Holger Schwenk, and Jeff Wang. 2022. No language left behind: Scaling humancentered machine translation.

Odunayo Ogundepo, Tajuddeen Gwadabe, Clara Rivera, Jonathan Clark, Sebastian Ruder, David Adelani, Bonaventure Dossou, Abdou Diop, Claytone Sikasote, Gilles Hacheme, Happy Buzaaba, Ignatius Ezeani, Rooweither Mabuya, Salomey Osei, Chris Emezue, Albert Kahira, Shamsuddeen Muhammad, Akintunde Oladipo, Abraham Owodunni, Atnafu Tonja, Iyanuoluwa Shode, Akari Asai, Anuoluwapo Aremu, Ayodele Awokoya, Bernard Opoku, Chiamaka Chukwuneke, Christine Mwase, Clemencia Siro, Stephen Arthur, Tunde Ajayi, Verrah Otiende, Andre Rubungo, Boyd Sinkala, Daniel Ajisafe, Emeka Onwuegbuzia, Falalu Lawan, Ibrahim Ahmad, Jesujoba Alabi, Chinedu Mbonu, Mofetoluwa Adeyemi, Mofya Phiri, Orevaoghene Ahia, Ruqayya Iro, and Sonia Adhiambo. 2023. Cross-lingual openretrieval question answering for African languages. In Findings of the Association for Computational Linguistics: EMNLP 2023, pages 14957-14972, Singapore. Association for Computational Linguistics.

Jessica Ojo, Kelechi Ogueji, Pontus Stenetorp, and David Ifeoluwa Adelani. 2023. How good are large language models on african languages? *ArXiv*, abs/2311.07978.

Akintunde Oladipo. 2024. Scaling pre-training data and language models for african languages.

Akintunde Oladipo, Mofetoluwa Adeyemi, Orevaoghene Ahia, Abraham Owodunni, Odunayo Ogundepo, David Adelani, and Jimmy Lin. 2023. Better quality pre-training data and t5 models for African languages. In *Proceedings of the 2023 Conference on Empirical Methods in Natural Language Processing*, pages 158–168, Singapore. Association for Computational Linguistics.

Machel Reid, Nikolay Savinov, Denis Teplyashin, Dmitry Lepikhin, Timothy P. Lillicrap, Jean-Baptiste Alayrac, Radu Soricut, Angeliki Lazaridou, Orhan Firat, Julian Schrittwieser, Ioannis Antonoglou, Rohan Anil, Sebastian Borgeaud, Andrew M. Dai, and et al. 2024. Gemini 1.5: Unlocking multimodal understanding across millions of tokens of context. *ArXiv*, abs/2403.05530.

- Sebastian Ruder, Jonathan Clark, Alexander Gutkin, Mihir Kale, Min Ma, Massimo Nicosia, Shruti Rijhwani, Parker Riley, Jean-Michel Sarr, Xinyi Wang, John Wieting, Nitish Gupta, Anna Katanova, Christo Kirov, Dana Dickinson, Brian Roark, Bidisha Samanta, Connie Tao, David Adelani, Vera Axelrod, Isaac Caswell, Colin Cherry, Dan Garrette, Reeve Ingle, Melvin Johnson, Dmitry Panteleev, and Partha Talukdar. 2023. XTREME-UP: A user-centric scarce-data benchmark for under-represented languages. In *Findings of the Association for Computational Linguistics: EMNLP 2023*, pages 1856–1884, Singapore. Association for Computational Linguistics.
- Fabian David Schmidt, Philipp Borchert, Ivan Vulić, and Goran Glavaš. 2024. Self-distillation for model stacking unlocks cross-lingual nlu in 200+ languages.
- Sebastian Schuster, Sonal Gupta, Rushin Shah, and Mike Lewis. 2019. Cross-lingual transfer learning for multilingual task oriented dialog. In *Proceedings* of the 2019 Conference of the North American Chapter of the Association for Computational Linguistics: Human Language Technologies, Volume 1 (Long and Short Papers), pages 3795–3805, Minneapolis, Minnesota. Association for Computational Linguistics.
- Gemma Team, Morgane Riviere, Shreya Pathak, Pier Giuseppe Sessa, Cassidy Hardin, Surya Bhupatiraju, Léonard Hussenot, Thomas Mesnard, Bobak Shahriari, Alexandre Ramé, et al. 2024. Gemma 2: Improving open language models at a practical size. arXiv preprint arXiv:2408.00118.
- Rob van der Goot, Ibrahim Sharaf, Aizhan Imankulova, Ahmet Üstün, Marija Stepanović, Alan Ramponi, Siti Oryza Khairunnisa, Mamoru Komachi, and Barbara Plank. 2021. From masked language modeling to translation: Non-English auxiliary tasks improve zero-shot spoken language understanding. In *Proceedings of the 2021 Conference of the North American Chapter of the Association for Computational Linguistics: Human Language Technologies*, pages 2479–2497, Online. Association for Computational Linguistics.
- Eva Vanmassenhove, Dimitar Shterionov, and Matthew Gwilliam. 2021. Machine translationese: Effects of algorithmic bias on linguistic complexity in machine translation. In *Proceedings of the 16th Conference of the European Chapter of the Association for Computational Linguistics: Main Volume*, pages 2203–2213, Online. Association for Computational Linguistics.
- Miriam Winkler, Virginija Juozapaityte, Rob van der Goot, and Barbara Plank. 2024. Slot and intent detection resources for Bavarian and Lithuanian: Assessing translations vs natural queries to digital assistants. In *Proceedings of the 2024 Joint International Conference on Computational Linguistics, Language Resources and Evaluation (LREC-COLING 2024)*, pages 14898–14915, Torino, Italia. ELRA and ICCL.
- Weijia Xu, Batool Haider, and Saab Mansour. 2020. End-to-end slot alignment and recognition for crosslingual NLU. In *Proceedings of the 2020 Conference*

- on Empirical Methods in Natural Language Processing (EMNLP), pages 5052–5063, Online. Association for Computational Linguistics.
- Linting Xue, Noah Constant, Adam Roberts, Mihir Kale, Rami Al-Rfou, Aditya Siddhant, Aditya Barua, and Colin Raffel. 2020. mt5: A massively multilingual pre-trained text-to-text transformer.
- Hao Yu, Zachary Yang, Kellin Pelrine, Jean François Godbout, and Reihaneh Rabbany. 2023. Open, closed, or small language models for text classification? *ArXiv*, abs/2308.10092.
- Ahmet Üstün, Viraat Aryabumi, Zheng-Xin Yong, Wei-Yin Ko, Daniel D'souza, Gbemileke Onilude, Neel Bhandari, Shivalika Singh, Hui-Lee Ooi, Amr Kayid, Freddie Vargus, Phil Blunsom, Shayne Longpre, Niklas Muennighoff, Marzieh Fadaee, Julia Kreutzer, and Sara Hooker. 2024. Aya model: An instruction finetuned open-access multilingual language model. arXiv preprint arXiv:2402.07827.

A Injongo Dataset

A.1 Categories of Intent Detection

The following are the intent labels used in the IN-JONGO dataset. These are a total of 40 categories across 5 domains (Banking, Kitchen and Dining, Travel, Utility, and Home).

Domain	Intent
	freeze_account, pin_change, pay_bill, interest_rate,
Banking	min_payment, bill_balance, balance, spending_history,
	transactions, transfer
Kitchen	food_last, confirm_reservation, ingredients_list, cook_time,
and	restaurant_reviews, meal_suggestion, restaurant_suggestion,
Dining	restaurant_reservation, cancel_reservation, recipe
Home	play_music, calendar_update, update_playlist,
	shopping_list_update
	plug_type, travel_notification, translate, international_visa,
Travel	exchange_rate, travel_suggestion, book_flight, book_hotel,
	car_rental
Utility	weather, alarm, share_location, make_call, time, text

Table 7: Grouped intents categories by five domains.

A.2 Categories of Slot Filling

Table 9 shows the original slot types and their final status after merging similar or low-frequency types during preprocessing. The "Original Slot Type" are used during the dataset annotation phase, which contained 34 slot types. After merging similar or low-frequency types during data preprocessing in Section 3.3, it was reduced to 23 distinct slot types as shown in the "Final Merged Type" column.

A.3 Statistics of Corpus and Slot Entities

I	anguage	Corpus	Statistic	s in Token			S	lot Entities		
Code	Name	Total	Avg.	Unique	Total	Avg.	Unique	Un. Fleiss' κ	Fleiss' κ	δ
amh	Amharic	24233	7.573	5270	10748	3.36	33	0.836	0.933	+0.096
ewe	Ewe	33210	10.378	4422	11563	3.61	34	0.854	1.000	+0.146
hau	Hausa	32330	10.103	1896	11792	3.69	33	0.863	0.996	+0.133
ibo	Igbo	35036	10.928	3860	12639	3.94	33	0.798	0.973	+0.175
kin	Kinyarwanda	30216	9.443	6112	10753	3.36	34	0.712	0.959	+0.247
lin	Lingala	29571	9.241	2672	11400	3.56	33	0.798	0.990	+0.192
lug	Luganda	33368	10.418	6589	12262	3.83	33	0.864	0.990	+0.126
orm	Oromo	29429	9.197	5706	12570	3.93	33	0.844	0.992	+0.148
sna	Shona	32901	10.282	8206	15779	4.93	33	0.934	0.976	+0.042
sot	Sotho	29515	9.223	3323	6699	2.09	34	0.670	0.997	+0.327
swa	Swahili	38822	12.132	4603	14750	4.61	34	0.864	0.985	+0.121
twi	Twi	44303	13.845	4775	14881	4.65	34	0.913	0.986	+0.074
wol	Wolof	37120	11.600	3460	11265	3.52	33	0.726	0.941	+0.215
xho	Xhosa	26118	8.162	5086	12673	3.96	33	0.804	0.936	+0.132
yor	Yoruba	43319	13.537	3103	13886	4.34	34	0.847	0.988	+0.141
zul	Zulu	26496	8.285	7742	12330	3.86	34	0.618	0.912	+0.294
eng	English	20266	10.861	3097	-	-	-	-	-	-

Table 8: Statistics of the INJONGO dataset across 17 languages, including corpus statistics (token counts and distributions) and slot entity analysis (entity counts, averages, and inter-annotator agreement measures) with **unmerged** slot types.

B Experiments Setup

B.1 Training Configuration

To ensure equitable comparison across architectures, we implement a standardized training proto-

Original Slot Type	Status	Final Merged Type
account type	kept	account type
artist name	kept	artist name
bank name	kept	bank name
bill type	kept	bill type
calendar event	kept	calendar event
country	kept	country
currency	kept	currency
date	kept	date
hotel name	kept	hotel name
language name	kept	language name
meal period	kept	meal period
money	kept	money
music genre	kept	music genre
number	kept	number
payment company	kept	payment company
personal name	kept	personal name
place name	kept	place name
restaurant name	kept	restaurant name
shopping item	kept	shopping item
song name	kept	song name
time	kept	time
airline	deleted	-
airport name	deleted	_
car rental company	deleted	_
car type	deleted	_
continent	deleted	_
nationality	deleted	_
plug type	deleted	_
supermarket name	deleted	_
timezone	deleted	_
city name	merged	
state or province	merged	city or province
dish name	merged	
food item	merged	dish or food

Table 9: Original and final slot types in the INJONGO dataset. "kept" indicates the slot type was retained, while "deleted" indicates the slot type was removed. "merged" indicates the slot type was combined with another similar type.

col. All SLMs are finetuned using the AdamW optimizer in 20 epochs with a learning rate schedule incorporating 10% linear warmup steps followed by linear decay. Early stopping (patience=5) is adopted, and the dev set performance is monitored. Learning rates are carefully calibrated for each architecture type as detailed in Table 10. Our empirical investigations demonstrate that slot filling tasks consistently require higher learning rates compared to intent detection tasks specifically, encoderonly models utilize $1\times 10^{-5}/3\times 10^{-5}$ for intent detection/slot filling respectively, while encoderdecoder architectures necessitate elevated rates of $5\times 10^{-5}/1\times 10^{-4}$.

Given the computational constraints of finetuning LLMs, Fully Supervised Fine-Tuning (FSFT) is

exclusively performed on the Gemma 2 9B model with 5 epochs. Based on established SFT practices and task-specific requirements, we use learning rates of 2×10^{-5} and 2.5×10^{-5} for intent detection and slot filling respectively. Training data is constructed from the combined train splits of INJONGO dataset across all 17 languages, with prompts randomly sampled from a pool of 5 predefined templates.

All experiments are conducted using full precision (FP32) on NVIDIA H100/L40S GPUs with a consistent batch size of 32, achieved through gradient accumulation when necessary.

B.2 Learning Rate Choice

Before the final model training, we conducted a comprehensive analysis of learning rate variations to understand their effect on model performance across Intent Detection and Slot Filling tasks. This investigation helped determine optimal learning rates for different model architectures. Table 12 presents detailed results, extending the findings from Table 10.

Task	Encoder Only	Encoder-Decoder	NLLB LLM2Vec
Intent Detection Slot Filling	$\begin{array}{ c c c c }\hline 1 \times 10^{-5} \\ 3 \times 10^{-5} \\ \end{array}$	$\begin{array}{c} 5 \times 10^{-5} \\ 1 \times 10^{-4} \end{array}$	$\begin{array}{c} 1 \times 10^{-4} \\ 3 \times 10^{-4} \end{array}$

Table 10: Selected learning rates for different architectures of both tasks of intent detection and slot filling.

B.3 Language Coverage of Baselines

The table below briefly introduces the baseline models along with the languages they were trained on in the INJONGO dataset.

Model	Languages
AfroXLMR Large (550M)	amh, hau, ibo, kin, orm, sna, sot, swa, xho, yor, zul
AfroXLMR Large 76L (550M)	$\Big \ amh, ewe, hau, ibo, kin, lin, lug, orm, sna, sot, swa, twi, wol, xho, yor, zul$
XLM-RoBERTa Large (550M)	amh, orm, swa, xho
AfriBERTa V2 Large (187M)	amh, hau, ibo, sna, sot, swa, xho, yor
AfriTeVa V2 Large (1.2B)	amh, hau, ibo, sna, sot, swa, xho, yor
mT5-Large (1.2B)	amh, hau, ibo, sot, swa, yor, zul

Table 11: Baseline models with their corresponding language coverage in INJONGO.

B.4 Results of Multi-lingual Training

We selected the 4 top-performing models from the in-language training phase and evaluated them on the INJONGO test set, comparing the performance of the models when trained on individual languages and when trained on the combined dataset. The results are shown in Table 13.

B.5 Results of Cross-lingual Transfer

This section provides additional commentary on Table 14 which reports the cross-lingual transfer performance of AfroXLMR-76L on the Intent Detection task under different shot conditions. The table compares two datasets (CLINC and Injongo) in both their original in-language and translate-test settings. For each dataset, results are presented at multiple shot levels (e.g., 5, 10, 25, 50, and 100 shots), with the average performance and corresponding standard deviation indicated. Notably, the results illustrate how performance progressively improves as the number of shots increases, and how the transfer capability is affected by the linguistic diversity of the datasets.

B.6 Inference Setup of LLMs

For closed-source models (GPT-40 and Gemini 1.5 Pro), we utilize the API provided by the respective vendor for inference. For open-source models, inference is performed using vLLM (Kwon et al., 2023), except for Aya-101, where Text Generation Inference (TGI)¹⁰ is employed.

B.7 Results of LLMs prompting

Across 5 LLMs, we evaluated the performance of zero-shot and few-shot learning on the Intent Detection and Slot Filling tasks. The complete results are presented in Table 15. We only evaluate the performance of the models on the best prompt for each task. The 2nd prompt for Intent Detection and the 3rd prompt for Slot Filling are used for evaluation.

¹⁰Text Generation Inference

	Model	37.33	Learning Rate									
Task	Type	Model	1×10^{-5}	2×10^{-5}	3×10^{-5}	5×10^{-5}	1×10^{-4}	2×10^{-4}	3×10^{-4}	5×10^{-4}		
		AfriBERTa V2 Large	97.50	98.13	98.13	98.13	97.81	97.81	95.00	2.50		
		AfroXLMR-large	98.13	98.13	98.75	2.50	2.50	2.50	2.50	2.50		
	Encoder	AfroXLMR-large 76L	98.75	98.75	99.06	98.75	2.50	2.50	2.50	2.50		
		XLM-RoBERTa Large	98.75	2.50	13.44	6.25	2.50	2.50	4.06	2.50		
INTENT		Average	98.28	74.38	77.34	51.41	26.33	26.33	26.02	2.50		
DETECTION	Encoder-	AfriTeVa V2 Large	0.00	0.00	96.88	97.81	97.19	97.81	96.56	97.50		
	Decoder-	mT5-Large	0.00	95.31	95.94	97.50	97.50	97.50	98.13	97.50		
		Average	0.00	47.66	96.41	97.66	97.34	97.66	97.34	97.50		
	Other	NLLB LLM2Vec	97.19	97.50	96.88	95.94	98.44	97.81	98.44	97.19		
	Other	Average	97.19	97.50	96.88	95.94	98.44	97.81	98.44	97.19		
		AfriBERTa V2 Large	86.12	89.70	90.21	90.74	91.22	90.45	88.24	0.00		
		AfroXLMR-large	89.95	90.13	91.04	89.87	0.00	0.00	0.00	0.00		
	Encoder	AfroXLMR-large 76L	90.04	90.91	90.96	90.58	91.28	0.00	0.00	0.00		
		XLM-RoBERTa Large	88.55	89.72	91.63	89.52	88.10	0.00	0.00	0.00		
SLOT		Average	88.67	90.11	90.96	90.18	67.65	22.61	22.06	0.00		
FILLING	Encoder-	AfriTeVa V2 Large	39.07	83.47	83.47	89.63	90.51	81.59	88.11	88.44		
		mT5-Large	22.31	59.61	89.16	82.71	88.54	89.67	89.16	90.40		
	Decoder	Average	30.69	71.54	86.32	86.17	89.53	85.63	88.64	89.42		
	Other	NLLB LLM2Vec	81.13	84.84	85.33	85.69	85.57	84.44	87.02	86.12		
	Other	Average	81.13	84.84	85.33	85.69	85.57	84.44	87.02	86.12		

Table 12: Comparative analysis of model performance across different learning rates for Intent Detection and Slot Filling tasks. Results are shown for various model architectures including Encoder-only, Encoder-Decoder, and other approaches. Bold values indicate the best performance for each model type.

Task	Model	amh	ewe	hau	ibo	kin	lin	lug	orm	sna	sot	swa	twi	wol	xho	yor	zul	eng	AVG
	AfroXLMR-large 76L	96.0	92.6	99.2	96.6							97.8			, ,				94.4 $_{\pm 3.6}$
INTENT DETECTION	AfroXLMR-large	96.1	90.3	99.3	96.5	86.8	94.2	91.6	92.2	96.0	87.1	97.9	91.6	96.1	96.9	97.4	88.6	89.7	$93.7_{\pm 3.9}$
	NLLB LLM2Vec	95.8	90.2	98.7	96.5	86.2	95.4	92.6	87.9	96.9	86.8	97.3	93.9	95.5	96.9	97.2	88.6	89.1	$93.5_{\pm 4.1}$
	AfriTeVa V2 Large	94.6	85.8	99.2	96.5	87.3	93.6	90.8	88.6	95.9	85.3	98.0	89.6	94.4	97.3	97.6	88.3	89.7	$92.7_{\pm 4.6}$
	AfroXLMR-large 76L	88.2	87.0	96.3	84.0	79.3	90.3	89.2	87.2	86.1	80.4	90.5	90.3	83.3	91.8	90.2	83.3	82.4	87.3 _{±4.4}
SLOT	AfroXLMR-large	87.9	84.0	96.4	83.6	80.4	89.5	88.4	88.2	87.0	82.0	91.5	87.7	81.9	91.7	90.4	84.2	82.8	$87.2_{\pm 4.2}$
FILLING	NLLB LLM2Vec	84.3	82.0	94.6	80.3	72.3	86.9	85.1	81.9	82.0	77.2	87.3	85.8	80.0	90.4	87.1	79.9	80.8	$83.6_{\pm 5.2}$
	AfriTeVa V2 Large	78.9	72.6	92.0	80.0	75.7	85.3	81.8	76.0	79.8	77.0	88.2	81.7	76.5	86.7	86.3	66.7	78.9	$80.3_{\pm 6.3}$

Table 13: Multilingual Training: 4 model performance on Intent Detection and Slot Filling tasks across languages.

C Prompts for Large Language Models

We provide the prompts in Jinja format ¹¹ used for the Intent Detection and Slot Filling tasks in the zero-shot and few-shot learning experiments. The prompts are designed to guide the model to perform the specific task on the given input text. The prompts are language-specific and tailored to the task requirements.

The variables in the prompts are replaced with the actual input text during the model evaluation. Here is the list of variables used in the prompts:

- shot_count: The number of examples provided to the model, if shot_count is 0 zero, means zero-shot.
- examples: A list of examples provided to the model for few-shot learning.
- text: The sentence for which the model needs to predict the intent or slot.

C.1 Intent Detection

Prompt I

Classify the given sentence by

- $_{\rightarrow}$ identifying its intent and
- \hookrightarrow selecting the most appropriate

Steps

- 1. Analyze the sentence to understand
- → its primary intention or purpose.
- 2. Compare the identified intention
- $\,\,\hookrightarrow\,\,$ against the possible intent
- \hookrightarrow categories.
- 3. Select the category that best
- $\mbox{\ }\mbox{\ }\$

Output Format

- Return the only one matching intent
- No additional text or punctuation
- \hookrightarrow should be included in the output.

¹¹Jinjia: A fast, expressive, extensible templating engine.

# of Shots	amh	ewe	hau	ibo	kin	lin	lug	orm	sna	sot	swa	twi	wol	xho	yor	zul	AVG
CLINC Dataset																	
5	3.1	2.7	2.5	2.6	2.5	3.2	2.6	2.4	2.9	2.9	3.6	1.9	2.8	2.3	2.7	3.0	$2.7_{\pm 0.5}$
10	6.7	2.8	5.5	4.1	3.5	5.1	3.2	3.2	3.1	4.2	7.0	2.7	3.1	2.6	3.4	3.6	$4.0_{\pm 1.0}$
25	80.3	24.4	69.6	51.9	49.9	57.2	37.6	29.8	53.0	42.9	78.0	38.4	26.4	59.6	35.6	55.1	$49.4_{\pm 9.4}$
50	83.8	36.1	78.4	61.9	55.3	63.4	45.7	39.4	59.8	50.3	82.6	47.1	34.9	65.3	48.7	60.0	$57.1_{\pm 8.4}$
100	84.7	37.8	80.9	62.6	55.7	65.2	47.2	39.6	63.2	50.9	85.2	48.8	36.0	66.7	52.5	62.1	$58.7_{\pm 8.5}$
Injongo Dataset																	
5	3.6	2.6	3.3	2.6	3.1	3.0	2.8	2.3	3.2	3.3	3.9	2.2	2.8	2.8	2.5	2.8	$2.9_{\pm 0.5}$
10	29.7	7.3	27.0	15.3	13.9	19.4	9.3	6.3	13.4	16.2	36.7	9.4	7.1	16.5	10.0	20.3	$16.1_{\pm 5.1}$
25	76.1	24.2	70.2	53.9	50.1	55.2	41.2	28.4	53.9	45.1	78.5	41.1	27.8	59.7	38.8	55.1	$50.0_{\pm 8.9}$
CLINC Da	CLINC Dataset (translate test)																
5	4.2	3.6	3.5	4.0	3.9	4.0	3.6	3.5	3.7	3.8	4.3	3.2	3.6	3.9	3.6	4.0	$3.8_{\pm 0.5}$
10	14.9	11.2	15.9	13.7	11.9	15.3	11.0	4.8	10.2	12.4	13.8	9.4	10.2	12.4	10.3	12.5	$11.9_{\pm 1.9}$
25	83.2	58.8	85.7	78.3	67.6	76.7	71.4	32.1	80.2	67.4	84.6	67.8	56.8	82.8	75.3	71.0	$71.2_{\pm 7.4}$
50	86.2	61.7	89.9	81.9	69.1	78.8	74.2	33.2	82.7	71.7	85.8	70.1	58.1	86.7	79.2	74.4	$74.0_{\pm 7.7}$
100	86.7	62.5	91.0	83.3	69.5	80.5	75.4	34.4	84.9	72.2	87.7	71.1	59.1	86.2	81.2	76.6	$\textbf{75.1}_{\pm 7.7}$
Injongo Dataset (translate test)																	
5	4.4	4.7	5.3	4.4	3.7	5.0	4.4	2.7	4.5	4.5	4.7	3.8	4.2	5.1	5.3	3.6	4.4 ± 0.6
10	45.4	32.2	52.0	44.7	39.7	43.9	42.8	16.3	44.2	38.6	50.6	37.1	32.7	48.0	45.3	40.8	40.9 ± 4.9
25	80.5	59.0	86.0	77.5	66.4	74.2	72.7	31.7	77.9	68.1	84.1	66.6	55.9	82.4	76.8	69.7	70.6 ± 7.3

Table 14: AfroXLMR-76L Intent Detection performance under varying shot conditions.

					ewe	hau	ibo	kin	lin	lug	orm	sna	sot	swa	twi	wol	xho	yor	zul	Avg
		0 shot	81.2	76.2	14.5	80.8	71.6	64.4	55.9	68.1	58.6	75.6	58.6	85.2	58.3	43.1	78.6	76.1	70.3	64.7 _{±16.8}
GP	GPT-40	5 examples	81.8	75.9	21.2	85.3	76.6	69.8	74.8	74.7	69.1	80.8	69.2	82.2	68.9	63.3	82.0	78.4	72.7	$71.6_{\pm 14.2}$
Or Or		1 shot	82.6	83.0	37.8	88.8	82.0	76.2	82.2	83.3	78.6	85.0	71.2	85.8	76.7	72.6	85.2	82.0	77.3	$78.0_{\pm 11.4}$
		4 shots	83.3	85.2	64.5	91.7	86.7	79.4	85.0	85.3	83.3	89.7	75.0	87.8	82.2	81.1	87.2	87.7	79.2	$83.2_{\pm 6.4}$
		0 shot	82.3	80.2	26.9	78.8	69.5	66.2	58.1	64.4	42.8	71.4	55.5	85.0	50.5	27.9	79.4	71.6	71.9	$62.5_{\pm 17.2}$
Ge:	Gemini 1.5 Pro	5 examples	81.8	81.1	52.3	86.4	77.3	71.4	76.4	76.1	67.0	80.2	69.2	85.5	71.2	49.1	81.1	77.3	72.8	$73.4_{\pm 10.1}$
		1 shot	81.2	85.8	69.2	90.2	80.3	75.6	82.5	82.8	74.7	85.2	73.3	87.3	80.8	71.2	84.7	84.5	77.5	$80.3_{\pm 5.9}$
		4 shots	83.8	85.9	78.3	90.9	86.2	79.1	85.6	83.6	78.0	87.7	73.6	88.9	84.2	81.6	86.9	85.6	80.3	83.5 _{±4.5}
INTENT		0 shot	78.9	51.4	7.0	43.1	33.4	26.1	24.5	25.6	8.6	30.5	21.2	73.1	23.1	14.9	44.4	33.8	40.5	$31.3_{\pm 16.2}$
DETECTION Ger	emma 2 IT 9B	5 examples	79.1	58.3	13.4	71.2	58.9	44.1	41.6	40.0	18.3	54.1	41.4	79.1	39.2	29.8	61.1	48.4	53.3	$47.0_{\pm 17.0}$
		1 shot	78.9	54.7	15.5	76.7	58.8	43.3	50.3	42.2	28.4	54.7	43.1	82.0	46.7	30.3	68.3	60.5	58.8	$50.9_{\pm 16.9}$
<u></u>		4 shots	78.5	68.6	44.8	84.7	73.4	60.9	72.0	70.0	55.0	75.2	60.3	82.8	66.4	66.9	77.0	67.7	67.7	68.3 _{±9.7}
		0 shot	80.2	48.4	6.6	49.8	40.2	27.8	31.6	28.6	6.4	38.0	27.3	77.5	23.0	18.7	51.7	35.5	47.3	$34.9_{\pm 17.5}$
Ge:	Gemma 2 IT 27B	5 examples	78.3	59.5	13.6	80.0	70.0	52.2	55.5	52.5	22.5	68.3	55.3	84.7	54.5	37.0	73.9	63.3	64.2	$56.7_{\pm 18.5}$
		1 shot	80.5	61.6	26.2	85.2	74.2	59.8	68.3	65.9	49.2	77.8	59.5	86.7	63.7	58.4	77.0	75.9	68.8	$66.2_{\pm 14.3}$
		4 shots	81.5	76.4	57.7	87.7	80.6	65.9	78.1	74.1	65.3	83.4	68.1	85.3	74.7	70.9	81.2	80.2	75.0	$75.3_{\pm 7.9}$
	Llama 3.3 70B	0 shot	80.9	57.3	10.5	53.3	53.0	35.5	38.0	39.7	13.8	32.8	31.7	81.4	31.7	21.0	44.7	41.6	44.8	$39.4_{\pm 16.8}$
I 1a		5 examples	82.3	56.6	12.0	79.2	69.1	51.1	45.6	48.3	28.9	51.1	47.7	84.2	50.2	31.0	62.2	63.7	58.0	$52.4_{\pm 17.7}$
l Eiu		1 shot	82.2	75.3	37.0	84.7	77.8	59.2	59.7	72.8	54.1	72.3	61.3	86.7	69.8	60.3	76.4	77.8	70.3	$68.5_{\pm 12.2}$
		4 shots	83.3	81.4	57.0	88.1	83.6	69.7	75.8	77.7	65.8	81.4	68.6	88.0	77.0	74.5	80.3	84.8	74.8	$76.8_{\pm 8.1}$
	GPT-40	0 shot	55.1	23.8	20.3	38.8	38.9	37.3	33.6	37.9	12.7	41.4	42.6	44.5	39.0	41.3	9.1	41.7	36.9	$33.7_{\pm 10.7}$
GP		5 examples	63.9	39.3	43.5	60.8	59.8	46.8	61.0	51.0	36.6	60.6	58.8	62.4	61.8	58.5	50.7	59.4	40.8	$53.3_{\pm 8.8}$
l oi		1 shot	71.3	53.3	50.0	66.2	59.9	54.3	63.3	60.3	54.9	64.7	56.7	67.4	61.5	56.3	67.3	67.8	50.4	$59.6_{\pm 5.9}$
		4 shot	75.4	64.2	57.2	71.1	70.6	62.8	74.0	74.1	66.8	71.3	63.5	77.1	74.4	68.4	75.8	77.8	58.6	$69.2_{\pm 6.3}$
	Gemini 1.5 Pro	0 shot	48.4	20.3	18.0	30.2	34.5	33.3	33.2	34.7	14.4	33.8	40.4	33.7	34.3	33.1	7.9	35.9	36.5	$29.6_{\pm 8.9}$
Ge		5 examples	64.7	52.6	42.3	61.3	59.2	47.7	56.8	63.1	36.5	65.6	62.4	66.1	61.8	55.4	46.1	59.6	49.7	$55.4_{\pm 8.5}$
00.		1 shot	64.8	62.1	51.0	67.3	61.5	52.1	61.5	66.2	47.2	66.0	57.2	70.4	68.4	56.0	64.8	67.3	52.4	$60.7_{\pm 7.0}$
		4 shots	75.2	69.0	67.6	72.2	73.4	62.5	77.4	77.4	66.6	77.0	65.9	79.9	77.2	69.8	80.0	81.0	57.4	72.1 ±6.7
SLOT		0 shot	27.0	0.3	0.0	3.2	5.6	1.4	3.9	2.1	0.0	2.4	2.6	13.7	0.2	0.5	0.0	0.2	3.0	$2.4_{\pm 3.3}$
FILLING Ger	emma 2 IT 9B	5 examples	55.0	26.4	20.5	39.8	40.3	29.7	32.0	37.7	11.9	42.7	31.5	57.1	50.0	36.6	33.8	37.5	41.0	$35.5_{\pm 10.4}$
30		1 shot	55.6	37.5	26.2	50.6	44.0	38.4	34.2	44.8	20.5	46.4	37.6	59.3	47.1	41.3	50.2	49.7	38.2	$41.6_{\pm 9.3}$
		4 shots	59.6	45.1	38.8	61.3	51.1	41.8	47.8	51.4	32.2	56.2	37.9	65.6	51.6	49.4	58.7	54.5	41.0	$49.0_{\pm 8.9}$
		0 shot	54.0	24.1	21.9	34.8	38.3	32.4	25.6	37.6	5.2	37.8	42.1	44.7	37.8	38.2	5.9	39.4	39.4	$31.6_{\pm 11.6}$
Ge	emma 2 IT 27B	5 examples	58.4	37.4	32.3	54.1	53.6	37.2	39.2	48.0	22.0	52.2	21.8	64.6	51.9	48.3	40.2	49.5	40.5	$43.3_{\pm 11.3}$
000	Geinma 211 2/B	1 shot	41.7	21.8	37.4	60.8	58.6	45.3	45.9	54.8	27.1	55.5	46.0	67.0	56.0	49.3	48.4	58.4	47.1	$48.7_{\pm 11.6}$
		4 shots	69.8	47.2	45.0	64.4	61.5	46.8	58.3	60.8	38.8	64.5	48.6	70.8	62.2	56.2	69.3	63.3	42.7	$56.3_{\pm 9.7}$
		0 shot	55.2	28.7	24.2	28.2	35.6	30.9	22.7	32.0	11.4	29.2	31.5	43.2	34.3	37.2	7.3	33.2	30.7	$28.8_{\pm 8.7}$
110	ama 3.3 70B	5 examples	54.0	30.7	9.5	33.2	49.6	32.1	36.7	41.5	23.5	45.2	0.0	54.4	27.6	28.5	38.7	43.3	37.7	$33.3 {\scriptstyle \pm 13.5}$
Lia	uma 3.3 /0 D	1 shot	61.7	32.7	29.3	38.6	52.6	33.7	36.9	44.1	28.6	45.8	28.8	64.0	51.7	43.7	53.0	53.6	35.5	$42.0_{\pm 10.4}$
		4 shots	62.3	35.6	20.5	28.0	32.4	36.7	53.5	38.7	34.8	40.4	22.6	63.2	53.3	46.5	45.3	59.6	32.9	$40.3_{\pm 12.1}$

Table 15: Zero-shot and few-shot performance comparison across languages on and tasks. For Intent Detection, shots refer to examples per domain 5 examples, per (1 shot), and 4 examples per (4 shots). For Slot Filling, shots refer to examples per domain 5 examples, per slot type (1 shot), and 4 examples per slot type (4 shots).

Prompt II

Identify the intent of the provided

- → text by selecting the most suitable
- \hookrightarrow options.

Steps

- 1. Analyze the sentence to determine
- its primary purpose or intention.
- 2. Match the identified intention with
- \rightarrow the available intent categories.
- 3. Choose the category that best aligns
- → with the sentence's intent.

Output Format

- Return the selected intent category
- \hookrightarrow from the list above.
- Do not include any additional text or
- \hookrightarrow punctuation in the response.

Prompt III

Determine the intent of the provided

- \hookrightarrow text by selecting the most
- → appropriate category from the given
- \hookrightarrow options.

Steps

- 1. **Read the Text**: Carefully read
- \rightarrow the provided text to understand the
- $\ensuremath{\,\scriptscriptstyle{\hookrightarrow}\,}$ context and main message.
- 2. **Identify Key Elements**: Identify
- → relevant details that indicate the
- → overall purpose of the text.
- 3. **Consider Categories**: Review the
- → list of available categories and
- → matches the text's intent.
- 4. **Reasoning**: Consider why you
- \hookrightarrow believe the text fits a certain
- → identified key elements align with
- → the category's definition.
- 5. **Selection**: Select the category
- $\ \hookrightarrow \$ that most accurately represents the
- \hookrightarrow intent of the text.

Output Format

- Provide the selected category as a
- → plain text response.
- Don't include any justification.

Prompt IV

Identify the intent of the provided

- \rightarrow text by selecting the most suitable
- \hookrightarrow category from the list of available
- \hookrightarrow options.

Steps

- 1. Analyze the text to understand its
- → primary purpose and context.
- 2. Consider the range of possible
- \hookrightarrow intents that the text might
- → express, such as inquiry,
- statement, request, etc.
- 3. Match the text with the most
- → appropriate category based on its
- \rightarrow content and purpose.

Output Format

Provide the resulting intent category

- \rightarrow as a short, concise phrase or word
- \hookrightarrow that best represents the text's
- \rightarrow purpose from the available options.

Notes

- Carefully evaluate any subtleties in
- → the language to determine the
- → intent accurately.
- Consider edge cases where texts might
- → have multiple overlapping intents,
- \rightarrow and choose the most dominant one.

Prompt V

Identify the intent of the provided

- → text by selecting the most suitable
- → category from the list of available
- \hookrightarrow options.

Consider the subtleties in language and

- → any overlapping intents to
- \hookrightarrow determine the most dominant intent
- → category.

Steps

```
1. **Analyze the Text**: Thoroughly
→ read and understand the text to

→ grasp its primary purpose and

\hookrightarrow context.
2. **Consider Possible Intents**:
→ Reflect on the range of potential

→ intents the text could express,

→ such as inquiry, statement, or

→ request.
3. **Match with Category**: Align the
\rightarrow text with the most appropriate

→ category based on content, language

→ subtleties, and dominant purpose.

# Output Format
Provide the resulting intent category
→ as a short, concise phrase or word.
# Notes
```

Suffix for Zero-shot and Few-shot

- Evaluate texts with multiple intents,

→ prioritizing the most dominant one.

- Pay attention to context and

 \hookrightarrow subtleties in the text.

```
# Intent Categories
alarm, balance, bill_balance,
→ book_flight, book_hotel,

→ car_rental, confirm_reservation,

→ cook_time, exchange_rate, food_last,

    freeze_account, ingredients_list,

   interest_rate, international_visa,
→ make_call, meal_suggestion,

→ min_payment, pay_bill, pin_change,

→ play_music, plug_type, recipe,

→ restaurant_reservation,

   restaurant_reviews,

→ restaurant_suggestion,

→ share_location,

→ shopping_list_update,

→ spending_history, text, time,

→ timezone, transactions, transfer,

→ translate, travel_notification,

→ travel_suggestion, update_playlist,

→ weather
```

{% **if** shot_count == 0 -%}

```
{# Zero-shot Suffix #}
# Format Example:
Sentence: Can you tell me the weather
→ forecast for today?
Output: weather
{% else %}
{# Few-shot Suffix #}
{% for example in examples -%}
Sentence: {{ example.text }}
Output: {{ example.intent }}
{% endfor %}
Based on the example, consider the
→ following:
{% endif %}
Sentence: {{ text }}
Output:
C.2 Slot Filling
Prompt I
Identify all named entities in the

→ sentence provided according to the

 → available entity types. Use `$$` as
 → a separator between each pair of

→ identified named entity types and

→ corresponding content from the

→ sentence. Only return the listed

    named entities without providing
    any additional commentary.
# Output Format
```

- List all the named entities found in → the passage provided by the user. Separate the paired named entities → types and text using a `\$\$` symbol. - Only return the entity list, without \rightarrow any prefix or explanation.

Prompt II

```
Identify and extract named entities

→ from the provided sentence. Each

→ identified entity pair (including)

→ entity type and content from the

→ sentence) should be separated from

→ their content using the "$$"

   delimiter.
# Steps

    Analyze the sentence to identify

→ named entities.
```

- 2. Extract each identified named entity
- \rightarrow and its content.
- 3. Concatenate the named entity type
- $\ \ \ \rightarrow \ \$ and its content with space as one
- → pair.
- 4. Join all pairs of named entities
- using "\$\$" as a delimiter.

Prompt III

Extract named entities from the

- \hookrightarrow provided text and format the output
- → by placing \$\$ between each entity
- → type and its respective content.
- → Ensure the output contains only the
- \rightarrow extracted entities and their
- \hookrightarrow labels, with no additional
- \hookrightarrow commentary or information.

Steps

- 1. Analyze the provided text and
- \rightarrow identify named entities.
- 2. Categorize each identified entity by
- \hookrightarrow its correct type, careful to match
- \rightarrow the entity with the appropriate
- → label.
- 3. Format the output by placing the
- → entity type and its corresponding
- \hookrightarrow content, separated by \$\$.

Prompt IV

Identify named entities from the

- → provided text. Format each entity
- → and its content using \$\$ as a
- \hookrightarrow separator.

Steps

- 1. Parse the input text to identify all
- \hookrightarrow named entities. This includes
- → proper nouns like names of people,
- → places, organizations, dates, etc.
- 2. For each identified entity, extract
- → the specific text corresponding to
- \rightarrow the entity.
- 3. Concatenate the name of the entity
- $_{\,\hookrightarrow\,}$ type and the associated text using
- \hookrightarrow space.
- 4. Compile these formatted entries into
- \rightarrow a list with the \$\$ as a separator.

Output Format

- A string joined by a " \$\$ " for each
- \rightarrow pair of the entity type and
- → content, formatted as `EntityType

Prompt V

Detect named entities in the supplied

- → sentence. Use \$\$ as a separator
- \hookrightarrow between entities and their
- \hookrightarrow corresponding parts of the
- \hookrightarrow sentence. Limit the response
- \hookrightarrow strictly to the formatted list.

Output Format

- $\operatorname{Entities}$ and their parts separated by
- Return a plain list with no
- → additional context
- If no entities are present, return
- → `\$\$`

Suffix for Zero-shot and Few-shot

- # Named Entities Types to Identify
 ACCOUNT_TYPE, ARTIST_NAME, BANK_NAME,
- → BILL_TYPE, CALENDAR_EVENT,
- → DATE, DISH_OR_FOOD, HOTEL_NAME,
- → LANGUAGE_NAME, MEAL_PERIOD, MONEY,
- → MUSIC_GENRE, NUMBER,
- → PAYMENT_COMPANY, PERSONAL_NAME,
- → PLACE_NAME, RESTAURANT_NAME,
- → SHOPPING_ITEM, SONG_NAME, TIME

{% if shot_count == 0 -%} {# Zero-shot Suffix #}

Please ensure that the entities match

- \hookrightarrow the listed types and that unstated
- → entities should not be included in
- $\ensuremath{\,\hookrightarrow\,}$ the response if no entities are
- found, return `\$\$` only.

Format Example:

Sentence: John went to Paris and paid

 $_{\rm \hookrightarrow}~$ 100 dollars at an Awater restaurant.

Output: PERSONAL_NAME John \$\$

- → CITY_OR_PROVINCE Paris \$\$ MONEY 100
- → \$\$ RESTAURANT_NAME Awater
- {% else %}
- {# Few-shot Suffix #}

```
# Output Examples (Do not include in the

    response):
{% for example in examples -%}
Sentence: {{ example.text }}
Output: {{ example.slot }}

{% endfor %}
Based on the example, consider the

    following:
{% endif %}
Sentence: {{ text }}
Output:
```

D Instruction for Annotators

This section provides the complete annotation guide and instruction for annotators working for labeling all slots types.

A Slot Filling task is a natural

→ language processing (NLP) task that

→ involves extracting specific pieces

→ of information (slots) from a given

→ text. This task is commonly used in

→ dialogue systems and information

→ extraction applications where the

→ goal is to identify and fill

→ predefined categories or slots with

→ relevant information from user

LANGUAGE_NAME

inputs or text data.

Spanish: A Romance language that
 → originated in the Iberian Peninsula
 → and is now the primary language of
 → Spain and most Latin American
 → countries.
 Luganda: A Bantu language spoken

⇒ primarily in Uganda, particularly by
 ⇒ the Ganda people.
 French: A Romance language spoken as

3. French: A Romance language spoken as
 → a first language in France, parts of
 → Belgium, and Switzerland, and in
 → various communities worldwide.

ACCOUNT_TYPE

Savings Account: A bank account that
 ⇒ earns interest over time, typically
 ⇒ used for long-term savings.

2. Checking Account: A bank account used

 \rightarrow for everyday transactions, such as

 \hookrightarrow deposits and withdrawals.

3. Student Account: A bank account

→ designed for students, often with no

→ monthly fees and special benefits.

Not to be confused with payment company.

A credit card is NOT an account type.

MONEY

1. \$500: Five hundred dollars, often
 used to signify a substantial amount
 of money in various contexts.

3. \$1,000: One thousand dollars,
 indicating a significant sum,
 commonly used in transactions or
 savings.

CURRENCY

Dollar: The currency of several
 countries, including the United
 States, Canada, and Australia.
 Euro: The official currency of the

→ Eurozone, used by 19 of the 27
 → European Union member states.

3. Yen: The official currency of Japan.

CITY_NAME

London: The capital city of the
 United Kingdom, known for its
 historical landmarks and cultural
 diversity.

2. Kampala: The capital city of Uganda,→ known for its bustling markets and→ vibrant cultural scene.

3. New York: A major city in the United

→ States, known for its skyscrapers

→ and as a global financial and

→ cultural center.

If you are not sure if a place is a City

→ name (Town name) State/Province or

→ Village name, please refer to a

→ search engine for clarification.

FOOD_ITEM

Sugar: A sweet substance commonly
 → used in baking and cooking.

- 2. Orange: A citrus fruit known for its
- → sweet and tangy flavor and high
- → vitamin C content.

Not to be confused with Shopping item or → Dish name.

BANK_NAME

- 1. Ecobank: A pan-African banking
- → conglomerate with operations in 36
- \hookrightarrow African countries.
- 2. Wells Fargo: An American
- → multinational financial services
- → company headquartered in San
- → Francisco, California.
- 3. HSBC: A British multinational banking
- → and financial services organization
- → with global operations.

When annotating Bank names, you do not

- → need to include "bank" unless it is
- → attached to the bank name, like seen
- → above, with Ecobank.

RESTAURANT_NAME

- 1. KFC: An American fast-food restaurant
- $\ensuremath{\,\hookrightarrow\,}$ chain known for its fried chicken.
- 2. McDonald's: An American fast-food
- $\ensuremath{\hookrightarrow}$ company famous for its hamburgers,
- → fries, and other quick-serve meals.
- 3. Subway: An American fast-food
- franchise known for its submarine
- → sandwiches (subs) and salads.

DISH_NAME

- 1. Jollof Rice: A popular West African
- → dish made with rice, tomatoes,
- → onions, and various spices.
- 2. Paella: A Spanish rice dish
- → originally from Valencia, featuring
- \rightarrow saffron, meat, seafood, and
- \hookrightarrow vegetables.
- 3. Sushi: A Japanese dish consisting of
- → vinegared rice accompanied by
- → various ingredients such as raw fish
- \rightarrow and vegetables.

TIME

- 1. 2pm: A specific time in the
- $\,\,\hookrightarrow\,\,\,\text{afternoon.}$
- 2. Morning: The period from sunrise
- \hookrightarrow until noon.

- 3. Evening: The period of the day from
- \hookrightarrow the end of the afternoon to the
- → beginning of night.

Anything that is less than one day

- \rightarrow should be annotated as TIME and not
- \rightarrow DATE, as seen in the above examples.

TIMEZONE

- 1. Pacific Time (PT): A time zone
- → covering parts of western Canada,
- → the western United States, and
- → western Mexico.
- 2. West Africa Time (WAT): A time zone
- → used by countries in West Africa,
- \rightarrow one hour ahead of Coordinated
- → Universal Time (UTC+1).
- 3. Eastern Standard Time (EST): A time
- \rightarrow zone covering parts of the eastern
- → United States and parts of Canada,
- → five hours behind Coordinated
- → Universal Time (UTC-5).

DATE

- January: The first month of the year

 in the Gregorian calendar.
- 2. 2024: A specific year.
- 3. October: The tenth month of the year
- \hookrightarrow in the Gregorian calendar.

Anything that is more than one day must

- → be annotated as DATE and not time,
- \rightarrow as seen above

BILL_TYPE

- 1. Internet Fees: Charges for the
- \hookrightarrow provision of internet services.
- 2. School Fees: Costs associated with
- \rightarrow attending an educational
- \hookrightarrow institution.
- 3. Electricity Bill: Charges for the
- $\,\,\hookrightarrow\,\,$ consumption of electrical power.
- 4. Water Bill:

You include "bill" as part of the

 \hookrightarrow annotation.

PLUG_TYPE

- 1. Type A: A two-pronged plug commonly
- $\ensuremath{\,\,{\hookrightarrow}\,\,}$ used in North America and Japan.
- 2. Type C: A two-pin plug used in
- → Europe, South America, and Asia.
- 3. Type G: A three-pronged plug used in
- \hookrightarrow the United Kingdom and other
- \hookrightarrow countries.

Internet cable, extension cord are NOT
→ plug types.

COUNTRY

- 1. Germany: A country in Central Europe
- → known for its rich history and
- → economic strength.
- 2. Nigeria: A country in West Africa,
- → known for its diverse cultures and
- → large population.
- 3. Japan: An island nation in East Asia
- \hookrightarrow known for its technology and rich
- → cultural heritage.

PERSONAL_NAME

- 1. Dave: A common given name.
- 2. Maria: A common given name, often
- → used in Spanish and
- → Portuguese-speaking countries.
- 3. Akiko: A common Japanese given name.
- 4. Don't annotate titles as personal
- \hookrightarrow names e.g Mr., Dr., Mrs.

Mom, dad, aunt, sister is NOT a personal → names

MUSIC_GENRE

- 1. Fuji: A popular Nigerian musical
- → genre that originated from the
- → Yoruba people.
- 2. Gospel: A genre of Christian music.
- 3. Rock: A broad genre of popular music
- → that originated as "rock and roll"
- \hookrightarrow in the United States in the late
- \rightarrow 1940s and early 1950s.

Old songs are not genres- Do not

 \hookrightarrow annotate them

ARTIST_NAME

- 1. Fela: Refers to Fela Kuti, a Nigerian
- $\ensuremath{\,\scriptscriptstyle{\hookrightarrow}\,}$ multi-instrumentalist and pioneer of
- $\,\,\hookrightarrow\,\,\,\text{Afrobeat music}.$
- 2. Beyoncé: An American singer,
- → songwriter, and actress.
- 3. Mozart: Wolfgang Amadeus Mozart, an
- → influential classical composer from
- → Austria.

HOTEL_NAME

- 1. Radisson: A global hotel chain known
- \rightarrow for its upscale accommodations and
- \hookrightarrow services.

- 2. Marriott: A worldwide hospitality
- → company with a broad range of hotels
- \rightarrow and related services.
- 3. Hilton: A global brand of
- → full-service hotels and resorts.

You can annotate Radisson Hotel as a

 \rightarrow whole.

MEAL_PERIOD

- 1. Breakfast: The first meal of the day,
- → typically eaten in the morning.
- 2. Lunch: A meal eaten around midday.
- 3. Dinner: The main meal of the day,
- → usually eaten in the evening.

PAYMENT_COMPANY

- 1. Paypal: An American company operating
- → a worldwide online payments system.
- 2. Stripe: An Irish-American financial
- \hookrightarrow services and software as a service
- → (SaaS) company.
- 3. Visa: A multinational financial
- → services corporation known for its

Not to be confused with account type.

CONTINENT

- 1. Africa: The second-largest and
- second-most-populous continent on
- \rightarrow Earth.
- 2. Europe: A continent located entirely
- in the Northern Hemisphere and
- → mostly in the Eastern Hemisphere.
- 3. Asia: The largest and most populous
- → continent, located primarily in the
- → Eastern and Northern Hemispheres.

AIRPORT_NAME

- 1. Bole Addis Ababa International
- → gateway to Addis Ababa, Ethiopia.
- 2. Heathrow Airport: A major
- → international airport in London,
- → United Kingdom.
- 3. John F. Kennedy International
- → Airport: A major international
- → airport in New York City, United
- \hookrightarrow States.

SUPERMARKET

- 1. Shoprite: A leading food retailer in
- → Africa with stores in several
- → countries.
- 2. Walmart: A large multinational retail
- \rightarrow corporation operating a chain of
- → hypermarkets.
- 3. Tesco: A British multinational
- → groceries and general merchandise
- → retailer.

STATE/PROVINCE

- 1. Quebec Province: A province in
- \rightarrow eastern Canada, the largest in area
- \rightarrow and second-largest in population.
- 2. Ogun State: A state in southwestern
- → Nigeria.
- 3. California: A state in the western
- → United States, known for its diverse
- → geography and large economy.

NUMBER

- 1. 10: A numerical value, often used to
- $\mbox{\ }\mbox{\ }\mbox{\ }$ denote quantity or ranking.
- 2. 20: A numerical value, commonly used
- \rightarrow to signify quantity or sequence.
- 3. Fifty-four: non-numeric should be
- \hookrightarrow annotated as a number.

NATIONALITY

- 1. Nigerian: Pertaining to Nigeria or
- \hookrightarrow its people.
- 2. Kenyan: Pertaining to Kenya or its
- → people.
- 3. American: Pertaining to the United
- → States of America or its people.

CALENDAR_EVENT

- 1. Football Match: A scheduled
- \rightarrow competitive game of football
- \hookrightarrow (soccer).
- 2. Concert: A live music performance.
- 3. Wedding: A ceremony where two people
- → are united in marriage.

Christmas, Valentines day, birthdays,

 \rightarrow etc

SHOPPING_ITEM

- 1. Shoe: A covering for the foot,
- → sturdy sole and not reaching above
- \rightarrow the ankle.

- 2. Shirt: A piece of clothing worn on
- → the upper body, typically with
- \rightarrow sleeves and a collar.
- 3. Laptop: A portable personal computer
- → with a screen and alphanumeric
- → keyboard.

Not to be confused with Food items

SONG_NAME

- 1. African Queen: A popular song by
- \hookrightarrow Nigerian artist 2Baba.
- 2. Thriller: A song by Michael Jackson
- → from his album of the same name.
- 3. Shape of You: A song by Ed Sheeran.

CAR_TYPE

- 1. BMW: A German multinational company
- \rightarrow that produces luxury vehicles and
- \rightarrow motorcycles.
- 2. Sedan: A passenger car in a three-box
- \hookrightarrow configuration with separate
- \rightarrow compartments for the engine,
- \rightarrow passenger, and cargo.
- 3.SUV: A sport utility vehicle,
- → typically equipped with four-wheel
- → drive for on- or off-road ability.

Ambulance, Fire truck are not car

→ types.

PLACE

- 1. Tourist Attractions: Places of
- interest that draw visitors due to
- → their cultural, historical, natural,
- \rightarrow or recreational significance.
- → Examples include the Eiffel Tower in
- → Paris, a global cultural icon of
- → France, and the Grand Canyon in
- → Arizona, known for its immense size
- \hookrightarrow and its intricate and colorful
- \rightarrow landscape.
- 2. Museums: Institutions that collect,
- → preserve, and display objects of
- \hookrightarrow historical, cultural, artistic, or
- → scientific importance. Examples
- → include the Louvre Museum in Paris,
- \hookrightarrow which houses a vast collection of
- \rightarrow art, and the Smithsonian National
- → Museum of Natural History in
- \hookrightarrow Washington, D.C., known for its
- → exhibits on natural history and
- \rightarrow anthropology.

- 3. Mall: A large indoor shopping
- → complex featuring a variety of
- → retail stores, restaurants, and
- → entertainment facilities. Examples
- \rightarrow include the Mall of America in
- → Minnesota, which is one of the
- → largest malls in the United States,
- \rightarrow and the Dubai Mall in the UAE, known
- → for its luxury shops and attractions
- → like the Dubai Aquarium and
- → Underwater Zoo.
- 4. Park: A public area set aside for
- → recreation and enjoyment, often
- → featuring green spaces, playgrounds,
- \hookrightarrow and walking paths. Examples include
- → Central Park in New York City, a
- → vast urban park offering numerous
- → recreational activities, and Hyde
- → Park in London, known for its
- \rightarrow historical significance and open-air
- \hookrightarrow concerts.

With this entity, only annotate if

- → entity is named explicitly, e,g Name
- → of airport, museum or mall is not
- \rightarrow and nt just "mall", "airport" etc

PS: Do not skip any annotations, if

- \hookrightarrow there is nothing to annotate, submit
- \hookrightarrow and go to the next one.