

Tutorial 6:

Applications of Natural Language Processing in Clinical Research and Practice

Yanshan Wang¹, Ahmad P. Tafti¹, Sunghwan Sohn¹, Rui Zhang²

¹Department of Health Sciences Research, Mayo Clinic

²Department of Pharmaceutical Care & Health Systems, University of Minnesota



Overview of Natural Language Processing in Clinical Domain



ELECTRONIC HEALTH RECORDS Efficiency while Maintaining Patient Safety

HITECH Act law 2009 Data capture and sharing Advanced clinical processes Improved Outcome

MEANINGRE

USE



Motivation for Clinical NLP

20%

Structured Data

80%

Unstructured Data Demographics, Lab results, Medication, Diagnosis...

Clinical notes Patient provided information Family history Social history Radiology reports Pathology reports

. . .



The Nature of EHR Data

- Primary function is to record clinical events and facilitate billing and the communication among the care team.
- Significant dependence on narrative text, which is often the gold standard for clinical findings.
- Using administrative/billing structured data as a surrogate for clinical data is problematic
 - Variations in coding, miscoding, incomprehensive
 - Misleading



Speakers and Topics



Big Data Infrastructure for Large-scale Clinical NLP



Ahmad P. Tafti is a Research Associate at Mayo Clinic, with a deep passion for improving health informatics using diverse medical data sources combined with advanced computational methods. Dr. Tafti's major interests are AI, machine learning, and computational health informatics. Dr. Tafti has published over 20 first-author peer-reviewed publications in prestigious journals and conferences (e.g., CVPR, AMIA, ISVC, JMIR, PLOS, IEEE Big Data), addressing medical text and medical image analysis and understanding using advanced computational strategies.

- Big Data Social Media
- Harnessing Social Media; What and Why?
- Quantitative and Qualitative Analysis of Social Media
- How We Can Draw Demographic-Specific Disparities Using Social Media
 - Gender-Specific
 - Age-Specific
 - Ethnicity-Specific
- Case Study: Gender Disparity in Side Effects Reporting of Chronic Pain Medications





MAYO CLINIC

Rui Zhang is an Associate Professor and KcKnight Presidential Fellow in the College of Pharmacy and the Institute for Health Informatics (IHI), and also graduate faculty in Data Science at the University of Minnesota (UMN). He is the Leader of NLP Services in Clinical and Transnational Science Institution (CTSI) at the UMN. His work has been recognized on a national scale including Journal of Biomedical Informatics Editor's Choice, nominated for Distinguished paper in AMIA Annual Symposium and Marco Ramoni Distinguished Paper Award for Translational Bioinformatics, as well as highlighted by The Wall Street Journal.

- Background of NLP to Support Clinical Research
- NLP Systems and Tools for Clinical Research
- Use Case 1: NLP to Support Dietary Supplement Safety Research
- Use Case 2: NLP to Support Mental Health Research



Clinical Information Extraction



Sunghwan Sohn is an Associate Professor of Biomedical Informatics at Mayo Clinic. He has expertise in mining large-scale EHRs to unlock unstructured and hidden information using natural language processing and machine learning, thus creating new capacities for clinical research and practice in order to achieve better patient solutions. He has been involved in the development of cTAKES, the most popular NLP tool in the clinical domain. Dr. Sohn's research facilitates the best use of EHRs to solve clinical problems and improve public health.

- About EHR and its challenges
- Clinical information extraction (IE)
 - Methodology review (NLP techniques)
 - strength/weakness
- Clinical documentation variations and their effects on NLP tools
- NLP tool portability
 - Case study of NLP tool portability (asthma ascertainment)



Patient Cohort Retrieval using EHRs



Yanshan Wang is a Research Associate at Mayo Clinic. His current work is centered on developing novel NLP and artificial intelligence (AI) methodologies for facilitating clinical research and solving real-world clinical problems. Dr. Wang has extensive collaborative research experience with physicians, epidemiology researchers, and statisticians. Dr. Wang has published over 40 peer-reviewed articles at referred computational linguistic conferences (e.g., NAACL), and medical informatics journals and conference (e.g., JBI, JAMIA, JMIR and AMIA). He has served on program committees for EMNLP, NAACL, IEEE-ICHI, IEEE-BIBM.

Cohort retrieval

Approaches for cohort retrieval

- Medical concept embedding
- Information retrieval
- Deep patient representation

Case studies

Patient cohort retrieval for clinical trials accrual

Big Data Infrastructures for large-scale clinical NLP: Healthcare Social Media Mining

- Big Data Social Media
- Harnessing Social Media in Healthcare; What and Why?
- Quantitative and Qualitative Analysis of Social Media
- How We Can Draw Demographic-Specific Disparities Using Social Media
 - Gender-Specific
 - Age-Specific
 - Ethnicity-Specific

[Case Study: Gender Disparity in Side Effects Reporting of Chronic Pain Medications]


Ahmad Tafti, PhD

Division of Digital Health Sciences Mayo Clinic



Big Data Social Media

G





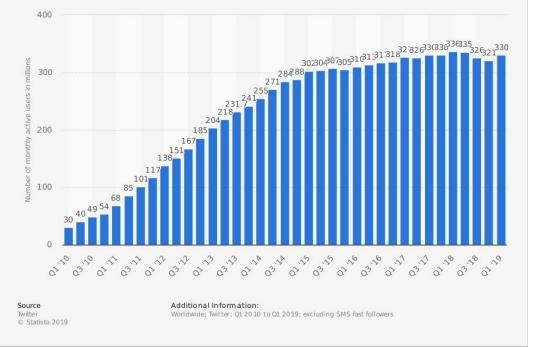
twitter



WebMD

Drugs.com

Number of monthly active Twitter users worldwide from 1st quarter 2010 to 1st quarter 2019 (in millions)

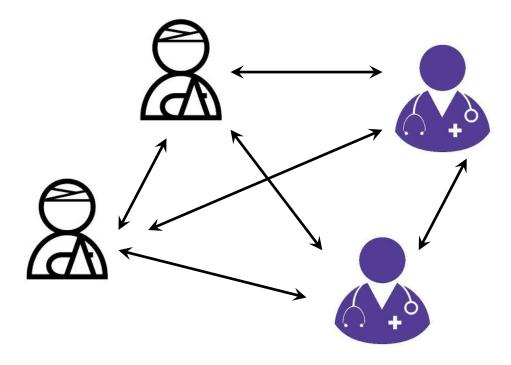


https://www.statista.com/statistics/282087/number-of-monthly-active-twitterusers/



The **rapid** and **extensive growth** of **social media** persuades an increasing number of patients to use this technology for health related reasons.

It has impacted the **communication style** that **patients** and **physicians** can take to discuss and share health related events, such as **disease diagnosis** and **treatment**, **symptoms**, **medications**, and **drug side effects**.



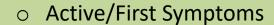




- Clinical Notes
- Radiology Reports
- Vital Signs
- Medical Images



• Patient-Generated Health Data



- o Pain
- Logistics

Ο

...

- Drug Reviews
- 0 ...



- Social media posts offer a unique opportunity to **capture information** about **patient experiences** with health events.
- Social media information can be used to develop **patient-centered decision support tools** that can be integrated with the EHR to facilitate discussions on treatment choices, risks, and benefits.

Benefits and Advantages

- Faster, Easier Communication
- Professional Networking
- Professional Education
- Organizational promotion
- Boost internal and external visibility
- Customer feedback
- Impress potential customers
- User-generated content
- Patient care
- Patient education

Challenges

- Unstructured data
- Garbage mixed with gold (information quality issues)
- Damage to Professional Image
- Breaches of Patient Privacy
- Legal and licensing Issues

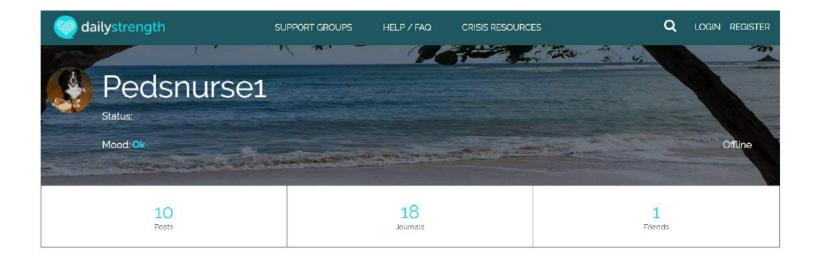
Advices and Guidelines on How to Use This Wealth Of Data

- Social Media Guidelines Issued by Health Care Institutions
- IRBs Protocols
- License agreements of the social media

Qualitative Analysis of Social Media

Source	Gender Availability	Age Availability	Ethnicity Availability	Location Availability
Twitter	No	No	No	Yes
Google+	Yes	Yes	No	Yes
Drugs.com	No	No	No	No
DailyStrength	Yes	Yes	No	Yes
WebMD	Yes	Yes	No	No
MedHelp	No	No	No	No
Patient.info	Yes	No	No	No

Qualitative Analysis of Social Media



About Me

Age: 61 Gender: Female

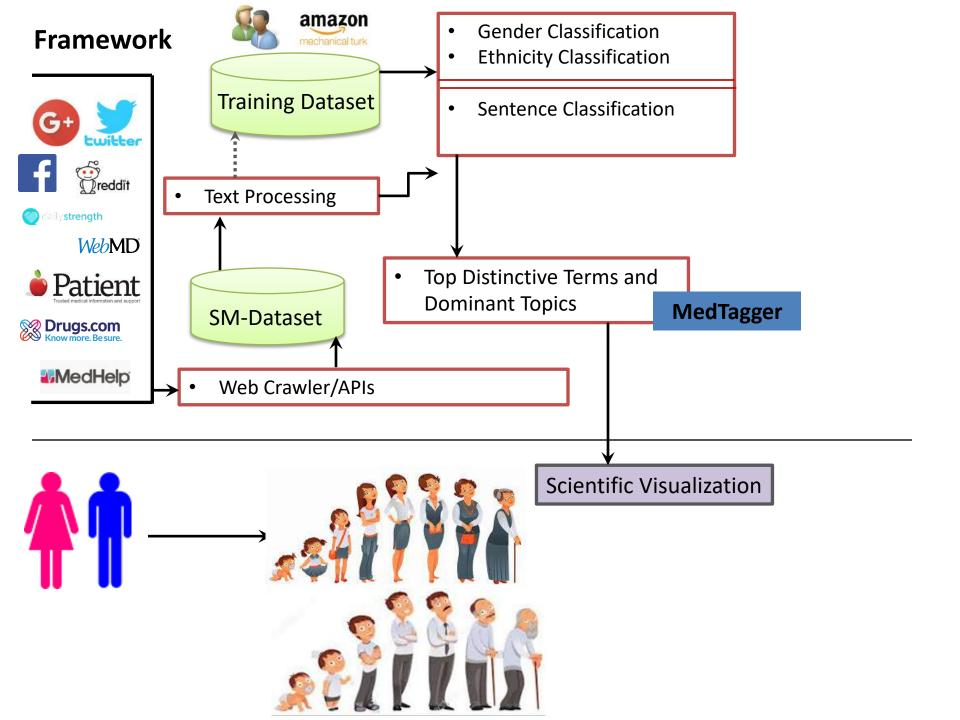
I have married to my best friend for 34 yrs. I have 1 son and 1 daughter. I love Bernese Mtn Dogs. I have been a nurse for 30+ yrs. I learned of my diagnosis the day I was scheduled to go Bridal Dress shopping with my daughter.

Pedsnurse1 06/16/2015

Hi

I had hoped I would lose weight on Levothyroxine but instead I am constantly hungry and <u>have gained 40 additional pounds in 4 years.</u> I am now considering weight loss surgery and wondered if others on this group have found that helpful





Gender Classification

Gender API: <u>https://gender-api.com</u> gender-guesser: <u>https://pypi.org/project/gender-guesser</u> genderize.io: <u>https://genderize.io</u> NameAPI: <u>https://www.nameapi.org</u> NamSor: <u>https://www.namsor.com</u>

Case Study: Gender Disparity in Side Effects Reporting of Chronic Pain Medications

We are filtering the posts using a list of **pain/chronic pain related keywords** and **health-related ones**. The **rationale of selecting the keywords** is to cover/pull the posts as much as we can. Here is the list based on our best practices:

- 1) Pain related keywords:
- 2) Pain Medications:

Filtering the data

3) Twitter Hashtags:

#pain#methadone#injury#arthritis#osteoarthritis, etc.

4) Disorders:

Asthma

Lupus

Irritable Bowel Syndrome (IBS)

Chronic Fatigue Syndrome

Filtering the data

5) Pharmaceuticals companies:

Novartis

Teva

AstraZeneca

Amgen Inc.

Eli Lilly

Gilead Sciences

Abbott

Bayer AG

AbbVie Inc.

Sanofi S.A.

Pfizer Inc.

Johnson & Johnson

Filtering the data

6) Insurance companies:

Aetna

Humana

HCSC

Cigna

Kaiser Permanente

United Healthcare

HealthPartners

An Example: Good Reviews

"I feel that drinking 25 mg of methadone has made way more difference in pain compared to 3 Norcos 10milligram. You cannot compare the difference. The methadone helps my pain much better."

10

cat (taken for 1 to 6 months) January 14, 2019

"Methadone has been helping me with my chronic back pain for over six years. This is one of only two medicine I find that help me. I was unemployed for over a year and this medicine not only helps control my back pain, but it is also affordable. This is one of the cheapest cost medicines I have ever had. Yet doctors don't want to let me keep using it. They cannot advise me are give me any alternatives that help with my back pain, but they are trying to wean me off of it. Now my back is hurting me more and they want me to stop taking the only thing that helps me. Why should I take a cheap pain medicine that works when we can take more expensive meds and go thru costly testing. I have nothing but good to say about methadone for pain, yet I am told because of all the worlds addiction and dying from overdoses it will no longer be allowed for me to take. Sad, because after six years of pain management, I will be back where I started with chronic back pain."

TMT (taken for 5 to 10 years) October 27, 2018

9.0

An Example: Good Reviews

"My experience with methadone has been a life saving one! I am on 80 mg for chronic back pain, and have stayed at this dose for 3 years and have never had the need to go up on my dose which is an amazing thing about this med: once you find the right dose for your pain needs, you can stay there. I did experience some side effects,But for me its completely worth it because it provides amazing pain relief, and its not expensive. It's a very effective pain medication!"

8.0

E (taken for 5 to 10 years) March 3, 2018

An Example: Bad Reviews

"When it was first prescribed I'd have given it a 10/10. I've tried almost everything to manage my pain and nothing worked as well with as few side effects as methadone. I took it for years, gradually needing more and more. My doctors assured me it was safe and that it wouldn't be like other opioids. Methadone has ruined my life, even taking it exactly as prescribed. I'm currently withdrawing from it because I refuse to be addicted to it anymore, and its pure HELL. Worse than anything else I've ever come off of in my entire life. Don't use long-term. Please, do yourself a favor and get off now."

1.0

AimlessMe January 29, 2018

"I have some bad news for all of you that are sooo happy to be on methadone. Eventually you will be taken off of the drug and when that time comes you will fully understand what an awful medication methadone is to get off of. The withdrawal from it is 3-5 times worse than any other opiate you have ever been on. Imagine severe oxycodone withdrawal or hydromorphone, oxycontin, hydrocodone, opana withdrawal. Methadone withdrawal is absolutely horrid and you will regret ever putting it in your body. The truth hurts and most don't want to hear it but its something the docs don't tell you. Goodluck!!!"

1.0

Col. Davis (taken for 2 to 5 years) December 20, 2017

Sentence Classification: ADEs vs Non-ADEs

Dataset ID	Learning method	Number of sentences	Accuracy (%)	Precision (%)	Recall (%)	Area under the receiver operating characteristic	Training time (min)
ADEs#1_Combined ^a	bigNN ^b system	7360	88.7	88.5	89.4	0.842	45.7
ADEs#1_Combined	$BoW^c + SVM^d$	7360	89.4	88.3	88.0	0.841	66.3
ADEs#1_Combined	BoW + decision tree	7360	84.0	83.7	82.1	0.775	49.5
ADEs#1_Combined	BoW + naïve Bayes	7360	83.7	82.1	83.5	0.763	48.9
ADEs#2_Combined	bigNN system	14,017	89.1	88.9	89.3	0.874	69.5
ADEs#2_Combined	BoW + SVM	14,017	89.5	88.0	89.7	0.875	88.9
ADEs#2_Combined	BoW + decision tree	14,017	85.5	84.9	84.5	0.861	75.2
ADEs#2_Combined	BoW + naïve Bayes	14,017	84.3	84.0	85.7	0.855	73.8
ADEs#3_Combined	bigNN system	21,843	92.7	93.6	93.0	0.905	121.7
ADEs#3_Combined	BoW + SVM	21,843	92.5	94.0	93.2	0.911	159.5
ADEs#3_Combined	BoW + decision tree	21,843	88.3	87.5	87.2	0.868	131.5
ADEs#3_Combined	BoW + naïve Bayes	21,843	87.5	86.2	85.8	0.851	135.3

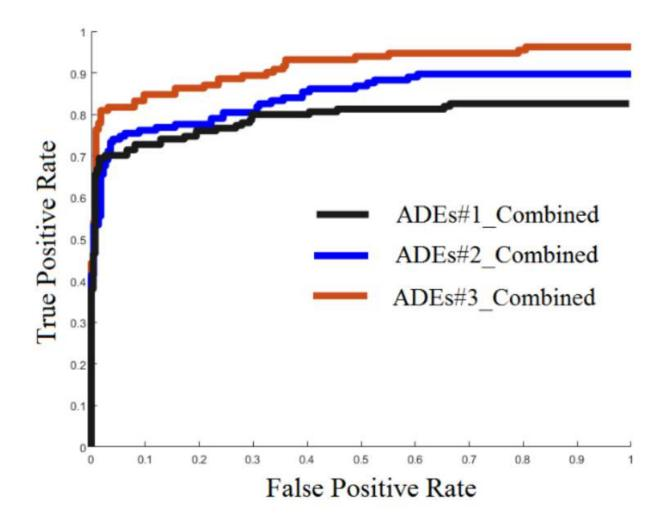
^aADEs: adverse drug events.

^bbigNN: big data neutral network.

^cBoW: bag-of-words.

^dSVM: support vector machine.

Sentence Classification: ADEs vs Non-ADEs



Visualization Results: An Example

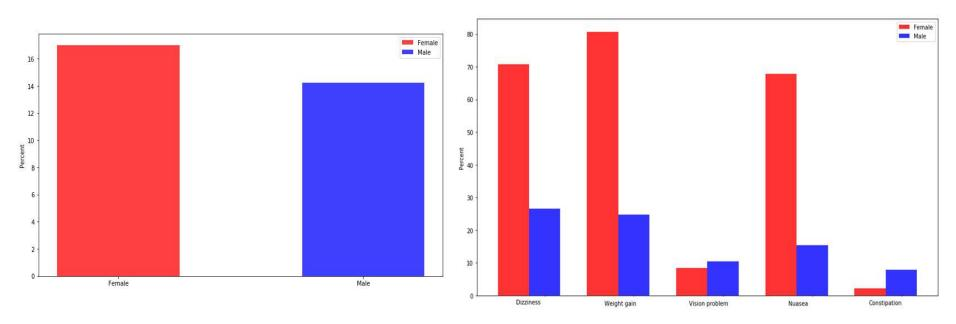


Figure 1. (Left) Women were more likely than men to report side effects from gabapentin. Women: 239 posts out of 1407 associated with gabapentin (including side effects, indication, and/or other topics)Men: it was 281 out of 1,973 posts.

(Right) Gender-specific comparative visualization across five different side effects of gabapentin.

**Note: all side effects identified in this exercise are previously reported side effects of gabapentin.

Visualization Results: An Example

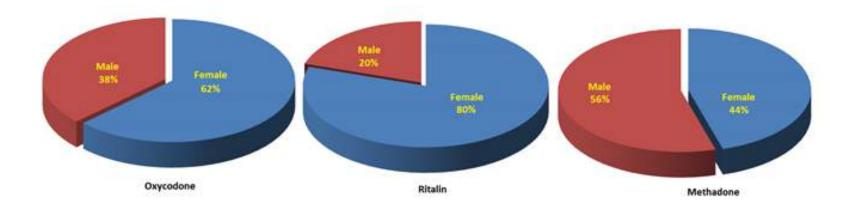


Figure 2. Percentwise proportion of women and men who did shared their pain-related experiences within three opioid class medications in Twitter, within last 30 days. One can see the number of Oxycodone and Ritalin tweets generated by women is greater than those generated by men. For Methadone, it shows men discussed the medication a little more than women.

Thank You!

Advances of Natural Language Processing in Clinical Research

Rui Zhang, Ph.D.

Associate Professor and McKnight Presidential Fellow,

Department of Pharmaceutical Care & Health Systems, and Institute for Health Informatics

University of Minnesota, Twin Cities



College of Pharmacy



Institute for Health Informatics



Clinical and Translational Science Institute

Outline

- Background of NLP to Support Clinical Research
- NLP Systems and Tools for Clinical Research
- Use Case 1: NLP to Support Dietary Supplement Safety Research
- Use Case 2: NLP to Support Mental Health Research

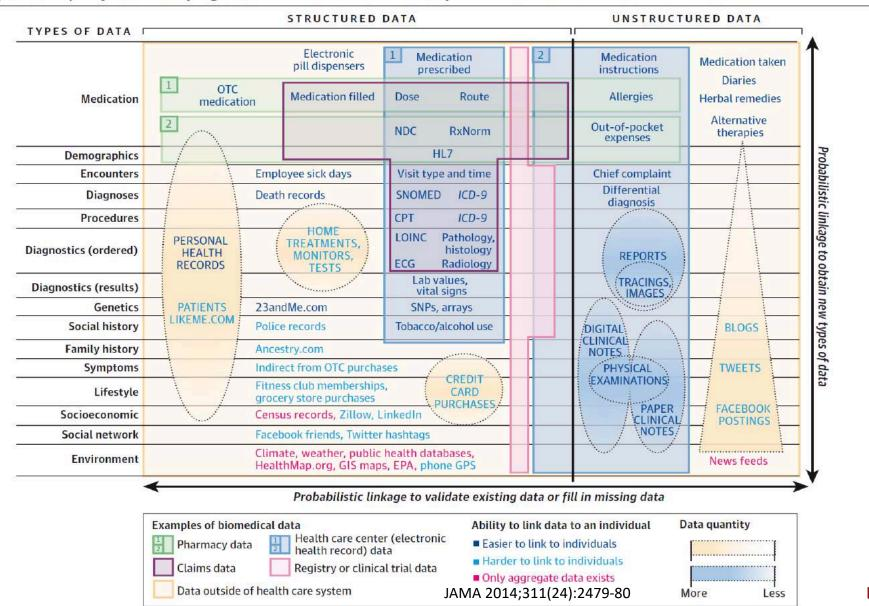
Clinical Research Informatics (CRI)

- CRI involves the use of informatics in the discovery and management of new knowledge relating to health and disease.
- It includes management of information related to clinical trials and also involves informatics related to secondary research use of clinical data.
- It involves approaches to collect, process, analyze, and display health care and biomedical data for research



Healthcare Big Data

Figure. The Tapestry of Potentially High-Value Information Sources That May be Linked to an Individual for Use in Health Care



Structured vs. Unstructured Data

Relational databases

NLP Tools Required

Diagn	osis c	odes		
Fake ID E		TRY_DAT	CODE	
34068	5/1	3/2001	41.85	
37660	8/6	/2002	79.99	
140680	8/3	1/2003	79.99	
23315	5/1	4/2003	112	
75936 7/9/2004		117.9		
		//2004	117.8	
Lab test	s			
Lab test	s	ENTRY_DAT		
Lab test	TEST			
Lab test	TEST	ENTRY_DAT	VALU	
Lab test Fake ID 3536 72921	rest pO2 LDL	ENTRY_DAT 1/23/1996	VALU 314	
Lab test Fake ID 3536 72921	rest pO2 LDL pCO2	ENTRY_DAT 1/23/1996 2/5/1996	VALU 314 34	

-			12-4	_
Pr	וםס	em	1151	s.

---- Known adverse and allergic drug reactions: Sulfa Drugs

---- known significant medical diagnoses: Seizure disorder Aneurysm Heartburn

---- Known significant operative and invasive procedures: 2003 Appendectomy 2005 Stents put in **DATE [Aug 29 05]

Clinical notes

EXAM: BILATERAL DIGITAL SCREENING MAMMOGRAM WITH CAD, **DATE[Mar 16 01]: COMPARISON: "DATE[Jul 01 01] TECHNIQUE: Standard CC and MLO views of both breasts were obtained, FINDINGS; The breast parenchyma is heterogeneously dense. The pattern is extremely complex with postsurgical change seen in the right upper outer quadrant and scattered benign-appearing calcification seen bilaterally. A possible asymmetry is seen in the superior aspect of the left breast. The parenchymal pattern otherwise remains stable bilaterally, with no new distortion or suspicious calcifications. IMPRESSION: RIGHT: No interval change. No current evidence of malignancy. LEFT: Possible developing asymmetry superior aspect left breast for which further evaluation by true lateral and spot compression views recommended. Ultrasound may also be needed.. RECOMMENDATION: Left diagnostic mammogram with additional imaging as outlined above.. A left breast ultrasound may also be needed. BI-RADS Category 0: Incomplete Assessment - Need additional imaging evaluation. IMPRESSION: RIGHT: No interval change. No current evidence of malignancy

Structured

Semi-structured





Structured vs. Unstructured Data

structured data

unstructured data

80% of all digital data is unstructured

Unstructured data is growing by 60% CAGR

Unstructured data resists utilization and reuse

Leveraging Natural Language Processing (NLP) to Unlock Unstructured Data

- A field of Artificial Intelligence (AI)
- Applications that automatically analyze natural language (English, Chinese)
- Computational linguistics + domain knowledge
- Tasks
 - Word sense disambiguation (WSD)
 - Named entity recognition (NER)
 - Relation extraction (RE)
 - Negation identification (Neglde)
 - Semantic role labelling (SRL)
 - Information extraction

Word Sense Disambiguation (WSD)

- Word sense: a meaning of a word.
- Acronym
 - "The patient underwent a left <u>BK</u> amputation."
 - Sense: below knee
 - "<u>BK</u> viremia in the past."
 Sense: BK (virus)
- Abbreviation
 - "CT of head showed old <u>CVA</u> on left side." Sense: cerebrovascular accident
 - Straight with no <u>CVA</u> tenderness."
 Sense: costovertebral angle

Named Entity Recognition (NER)

BRIEF HISTORY: The patient is an (XX)-year-old female with history of <problem> previous stroke </problem> ; <problem> hypertension </problem> ; <problem> COPD </problem> , stable ; <problem> renal carcinoma </problem> ; presenting after <problem> a fall </problem> and possible <problem> syncope </problem> . While walking , she accidentally fell to her knees and did hit <problem> her head on the ground </problem> , near <problem> her left eye </problem> .

<problem> Her fall </problem> was not observed , but the patient does not profess <problem> any loss of consciousness </problem> , recalling the entire event.

The patient does have a history of <problem> previous falls </problem> , one of which resulted in <problem> a hip fracture </problem> .

She has had <treatment> physical therapy </treatment> and recovered completely from that .

<test> Initial examination </test> showed <problem> bruising </problem> around the left eye , normal lung examination , normal heart examination , normal neurologic function with a baseline decreased mobility of <problem> her left arm </problem> .

The patient was admitted for <test> evaluation </test> of <problem> her fall </problem> and to rule out <problem> syncope </problem> and possible <problem> stroke </problem> with <problem> her positive histories </problem> .</problem> .</problem> DIAGNOSTIC STUDIES: All x-rays </test> including <problem> left foot , right knee , left shoulder and cervical spine </problem> showed no <problem> acute fractures </problem> .

<problem> The left shoulder did show old healed left humeral head and neck fracture </problem> with <problem> baseline anterior dislocation </problem> .

<test> CT of the brain </test> showed no <problem> acute changes </problem> , <problem> left periorbital soft tissue swelling </problem> .

<test> CT of the maxillofacial area </test> showed no <problem> facial bone fracture </problem> .

<test> Echocardiogram </test> showed normal left ventricular function , <test> ejection fraction </test> estimated greater than 65% .

http://text-machine.cs.uml.edu/cliner/

Relationship Extraction (RE)

 Determine relationships between entities or events

"We used <u>hemofiltration</u> to **treat** a <u>patient</u> with digoxin overdose that was complicated by refractory hyperkalemia." [PMID: 3718110]

Relationship: Hemofiltration-TREATS-Patients

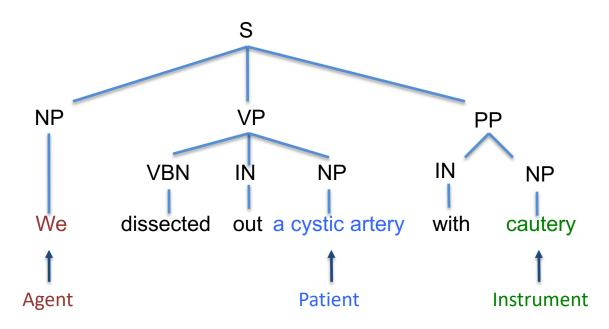
Negation Identification (Neglde)

- Identify pertinent Negatives from narrative clinical reports
 - "The chest X-ray showed no infiltrates..."
 - "The patient denied experiencing chest pain"
 - " no murmurs, rubs or gallops"
 - "murmurs, rubs and gallops are absent"

Journal of Biomedical Informatics 34, 301–310 (2001)

Semantic Role Labeling

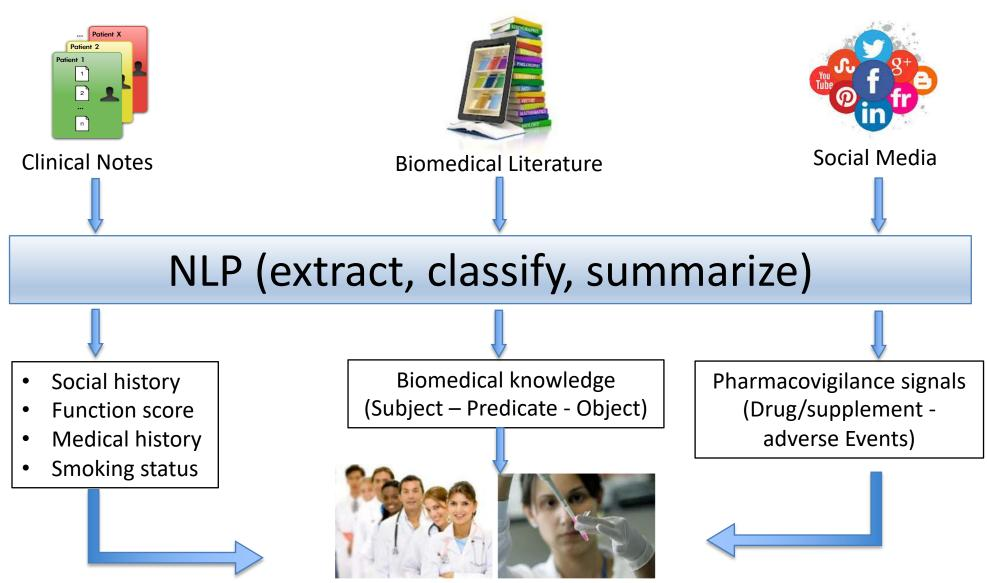
- Detect the semantic role played by each noun phrase associated with the verb of a sentence
 - > Agent: Noun Phrase (NP) before the verb
 - Patient: NP after the verb
 - Instrument: NP in a Prepositional Phrase (PP)



Information Extraction

- Automated extraction of family and observation predications from unstructured text
 - Supplied text: "Heart disease on the father side of the family. Mother has arthritis."
 - Extracted elements:
 - Constituent: family {FAMILY HISTORY: FAMMEMB}
 - Constituent: observation {Heart disease: C1576434}
 - Constituent: family {father side of the family: Paternal*}
 - Constituent: family {Mother: MTH}
 - Constituent: observation {arthritis: C1692886}
 - Predications:
 - Family Member{father side of the family}, Observation{Heart disease}, Negated{false}
 - Family Member{Mother}, Observation{arthritis}, Negated{false}

Leveraging NLP in Clinical Research



Clinical researchers

Leveraging Big Data for Pharmacovigilance

E LAG HIGH		AE from Published Journals AE from Real World Data
TIME	AE reported by Patients to Pharma (US)	AE reported by Physicians
ľ	AE reported by Patients in Social Media	
_	LO W R E L I A E	HIGH



https://knowledgent.com/whitepaper/big-data-enabling-better-pharmacovigilance/

Shared NLP Tasks

- Challenges
 - Lack of shared resources and evaluation (de-identification, recognition of medical concepts, semantic modifies, temporal information)
- Shared tasks
 - Informatics for Integrating Biology and the Bedside (i2b2) challenges
 - Conference and Labs of the evaluation Forum (CLEF) eHealth challenges
 - Semantic Evaluation (SemEval) challenges

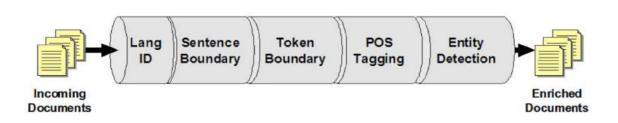
Open source NLP Systems

System	Description	Institute (PI)
MedLEE	An expert-based NLP system for unlocking clinical information from narratives	Columbia U (Friedman)
cTAKES	A UIMA pipeline built around openNLP, Lucene, and LVG for extracting disorders, drugs, anatomical sites, and procedures information from clinical notes	Mayo Clinic (Chute)
MedEX	A semantic-based medication extraction system designed to extract medication names and prescription information	U Texas Houston (Xu)
HITEX	An NLP system distributed through i2b2	Harvard U (Zeng)
MedTagger	A machine learning based name entity detection system utilizing existing terminologies	Mayo Clinic (Liu)
BioMedICUS	A UIMA pipeline system designed for researchers for extracting and summarizing information from unstructured text of clinical reports	U Minnesota (Pakhomov)

Chaining NLP Tasks: Pipelines

- Any practical NLP task must perform sub-tasks (lowlevel tasks must execute sequentially)
- Pipelined system enables applications to be decomposed into components
- Each component does the actual work of analyzing the unstructured information
- Unstructured information management architecture (UIMA)





Evaluation of Clinical Research and NLP

- The goal of clinical research (trial, cohort study):
 - To assess the association between a risk factor or intervention with an clinical outcome
 - Internal validation: measured on the original study sample
 - External validation: measured on a different sample
- The goal of NLP method development
 - > To produce computational solutions to special problem
 - Intrinsic: measuring on attaining its immediate objective
 - Extrinsic: evaluating its usefulness in an overarching goal where NLP is part of a more complex process

Evaluation of Clinical Research and NLP

- NLP development mainly focuses on intrinsic evaluation
 - Document (patient status, report type)
 - Documents section (current med, past med history, discharge summary)
 - Named entities and concepts (diagnosis, symptoms, treatments)
 - Semantic attributes (negation, severity, temporality)
- Intrinsic evaluation may not be informative when they apply on higher level problem (patient level) or new data
 - In clinical practice, any >0% error rate (the misclassification of a drug or a history of severe allergy) is unacceptable
 - True negative are rarely considered in NLP evaluation, but is key factor in clinical research (medical screening)
- It is unclear how best to incorporate and interpret NLP performance when using outputs from NLP approaches in clinical research.

NLP-PIER (Patient Information Extraction for Research)

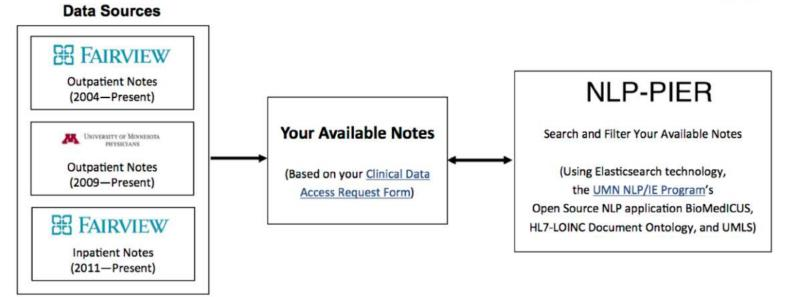
NLP-PIER

Login

Searching Clinical Notes for Research

A collaboration between the UMN NLP/IE Program, Clinical Translational Science Institute (CTSI), MN Supercomputing Institute (MSI), Academic Health Center-Information Services (AHC-IS), and Fairview Health Services Information Technology (FHS-IT)

Search +





NLP-PIER

- A clinical notes processing platform including an NLP query and search engine for clinical and translational researchers
- System is secured by an authentication and authorization layer
- System was designed to give clinical researchers access to NLP capabilities for searching clinical notes in an environment that is compliant for accessing protected health information (PHI)



http://athena.ahc.umn.edu/nlppier/

NLP-PIER

- Users only have access to sets of notes that are defined externally and configured in the Elasticsearch engine
- Access granted through CTSI-BPIC
- Provide researchers direct access to patient data in free text of **170 million** clinical notes for >**2.9** million patients (as of May 2019)

NLP-PIER Search Capabilities

- Keyword searching
- Advanced query syntax
 - > NOT, AND, OR
 - Grouping
 - Distance syntax
- Identified UMLS concepts
 - Historical, negated modifiers
- Word vector based query expansion
 - Misspellings
 - Contextually related terms

Other Capabilities

- Personalized filters
- Set export settings
- Save and share queries
- Query expansion
- Patient/encounter counts

Query Help Options

Query string syntax

NLP-PIER leverages elasticsearch for indexing unstructured EMR notes. Queries utilize the Lucene query syntax, a powerful and flexible syntax for finding that surgical needle in the clinical notes haystack. Commonly used query types are listed below. Examples can be pasted as templates into the search box by clicking on the example itself. Modify as necessary according to your needs.

Example Queries (NLP-PIER defaults to logical AND queries; case of logical operator matters) heart failure

Find notes containing both heart and failure; relative position does not matter

"heart failure"

Find where the terms heart and failure occur next to one another in the same note

heart AND failure

Select Query Template

Logical AND query; same as heart failure, default search behavior

heart OR failure

Logical OR query; find notes containing either heart or failure

heart NOT failure

Logical NOT query; find notes containing heart and missing (does not contain) failure

"heart failure"+female

Find notes containing the phrase "heart failure" and the term female; + and AND are equivalant operators

"heart irregular"~10

Find notes containing the terms heart and irregular within 10 terms of each other

mm:xxxxxxxxxxxxxxxx

Restrict results to the specified MRN. Can be used in combination with other terms, e.g., keywords and/or service_date(s)

service_date:[2018-07-07 TO 2018-07-14]

Restrict results to those with a service date within a range. Ranges using [] are inclusive; use {} for exclusive ranges; these can be used in combination. Wildcards can be used as upper or lower bounds, e.g., service_date:[* TO 2018-12-31]. Single service date values are also permitted, e.g., service_date:2012-06-02

cuis:C0033213

Find notes tagged with UMLS CUIs (Concept Unique Identifier). Can be combined using logical AND / OR operators, e.g., cuis:C0039796 OR cuis:C2137071

Query syntax pointers from elasticsearch. Or consult the Lucene reference query syntax documentation directly from the Lucene API site.

Settings Menu

Epic Categories	Filter category	Enabled	Filter values displayed	Description
	Department Id		5	CDR department identifier
	Encounter Center		5	Encounter center name in Epic
	Encounter Center Type		5	Encounter center type in Epic
	Encounter Clinic Type		5	Encounter Clinic type in Epic Change number of
	Encounter Department		5	Encounter department in Epic
	Encounter Department Specialty		5	Specialty name in Epic displayed filters here
	Encounter Id		5	Epic visit sumber
	Filing Date		5	Date note was filed
	Filing Datetime		5	Date/time note was had
	Mrn		5	Epic patient identifier
	Patient Id		5	CDR Patient ID Select type of filters
	Prov Id		າວາວາວ ອາອາອາອາອາອາອາອາອາອາອາອາອາອາອາອາອ	Provider ID in Enic
	Prov Name		5	Provider name in Epic that are enabled here
	Prov Type		5	Provider type in Epic name
	Provider Id		5	CDR department identifier
	Service Date		5	Date of Service
	Service Id		5	CDR encounter identifier
	Text Source Format		5	plain text, rich text, format of analyzed note
HL7 LOINC	Filter category	Enabled	Filter values displayed	Description
	Kod		5	Kind of Document axis in HL7-LOINC DO
	Role		5	Role axis in HL7-LOINC DO
	Setting		5	Setting axis in HL7-LOINC DO
	Smd		5	Subject Matter Domain in HL7-LOINC DO
	Tos		5	Subject Matter Domain in HL7-LOINC DO
NLP Annotations	Filter category	Enabled	Filter values displayed	Description
	Low Confidence Medical Concepts		10	UMLS CUIs identified by BioMedICUS NLP pipeline, lower confidence detection
	Medical Concepts		20	UMLS CUIs identified by BioMedICUS NLP pipeline

Query Expansion Word Vectors

plate (1)			
Selected expansion terms: palte			
Related misspellings	Find	Common	
plates 6,841 / 0.73 / 1		oellings Here	
 plated 288 0.43 1 plane 24,172 0.26 1 plate 18 -0.22 2 plaster 2,378 -0.25 2 blade 69,704 -0.30 2 planer 29 -0.32 2 			
Semantically related terms	Fir	nd Related Terms H	ere
 plates 6,841 /0.73 screw 29,278 / 0.72 screws 24,129 / 0.69 rod 19,416 / 0.64 synthes 4,137 / 0.61 titanium 3,595 / 0.60 fragment 13,290 / 0.57 plating 3,561 / 0.56 drilled 1,842 / 0.55 portion 122,757 / 0.54 tightrope 616 / 0.54 hardware 54,501 / 0.53 arthrex 2,867 / 0.53 osteotome 954 / 0.53 steinmann 362 / 0.52 	<pre>reamer 1,318 0.52 talus 5,792 0.52 pin 28,757 0.51 cancellous 3,090 0.51 washers 213 0.51 tibia 52,479 0.50 unicottical 88 0.50 accutrak 22 0.50 outrigger 174 0.50 osteotomes 654 0.50 transfix 11 0.49 reamings 84 0.49 variax 232 0.49 drill 7,268 0.49</pre>	 pinned 2,755/0.49 overdrilling 14/0.49 stryker 5,495/0.49 bioabsorbable 84/0.49 synfix 93/0.49 interfrag 117/0.48 construct 2,083/0.48 pyramid 687/0.48 strut 1,319/0.48 acumed 175/0.48 osteotomy 26,213/0.48 piece 63,168/0.47 cement 12,849/0.47 osteomed 62/0.47 	 struts 215/0.47 transfixion 164/0.47 transfixing 26/0.47 trinica 5/0.47 affixus 12/0.47

EMERSE (Electronic Medical Record Search Engine)

- Enables users to search clinical notes (dictated or typed) from our electronic medical record (CareWeb and MiChart) for terms.
- EMERSE aids in cohort identification, eligibility determination and data abstraction in a variety of research, clinical, and operational settings
- Similar to PIER search engine
- Expert curated Synonyms



Search with Synonyms

Patients Demo	List (new) (12 Patients)			User: emerse	EMERSE -
Dates All Da	tes: 02/15/2008 through	09/28/2011			
Terms "liver	cancer"				
Overview	Quick Terms	Term Bundles	Advanced Search		
Name/Description	Add/Upload Terms	View Terms Shi	ring Cliest/Dolote		
All terms will be sea The entire collection With a Quick Term The current screen the colors of the ter For more control ov	arched using the OR open n of patients in the Patien ssearch, EMERSE assig looks similar to a Term E ms yourself.	rator, regardless of the tt List will be searched ins the colors to the terr Bundle screen, but bec terms, use a Term Bu	and if any search term in any document is found it will be highlighted. Is. Upload Terms use it is based on a Quick Terms search, you can add Synonyms but you cannot adjust Idle.		
Search Option		uch as combining Book	an operators, use the Advanced Search feature. Click individual terms to highlight or de-highlight Vertical	View ×	
Terms to include Click on the ter	m to edit		Synonyms (28) ca of liver ca of the liver cancer of liver cancer of the liver carcinoma of liver carcinoma of the liver gastrointestinal tract cancer Hi	00	
"liver cancer"		Synonyms	HCCA hepatic ca hepatic cancer hepatic cancers hepatic tumor hepatic tumors hepatoblastoma hepatocarcinoma hepatocellular		
			hepatocellular ca hepatocellular cancer hepatocellular carcinoma hepatoma liver ca liver cancers liver neoplasm liver tumor liver tumor malignant hepatoma Highlight All De-Highlight All Add Highlighted Terms V		

Visualization with NER

	15/2008 through 09/28/2011					User: emerse	EMERSE +
Terms barl barled Overview	barfer barting barts "blowing chunks" "dry	y heave" "dry heaved" "dry hea	wee" "dry heaving" emetic	emetics emetogenic emetogeni	icity heave heaved	heaves heaving hurl hurled	More
Overview Sorted By: Insert Order	Ascending			Numbers Grayscale Mosaic			
MRN	Patient Name	Careweb	Radiology	Pathology	•		
100000049	Bloom, Harrison						
100000047	Patel, Joshua						
100000036	SCOUTTEN, MARILYN						
100000073	Errazuriz, Alberto			100			
100000048	Fay, Pat						
100000040	Chen, John						
100000035	LUCCHESSI, VINCENZO						
100000075	Sarchand, Nandita						

Cohort Identification

 Patients
 All (2,273,703)

 Dates
 All Dates: 01/01/1900 through 09/25/2017

 Terms
 "gait instability"

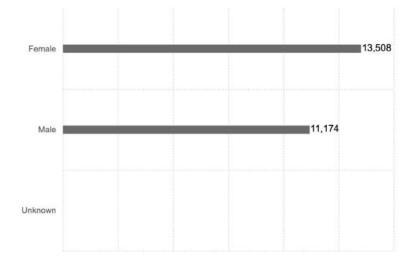
24,123 patients matched the search criteria

100 top-ranked document summaries are shown. To review these patients in more detail, move them to a Quick Patients List and then run the search again.

Move patients to Quick Patients List

Revise Terms

Gender



Summary

...neurology evaluation for gait instability. She is recommended... ...not think that her gait instability was compatible withstill having a lot of gait instability and the primidone in the past more gait instability with a higher doseIMPRESSION: Tremor and gait instability. Her daughter will... ...place to minimize the gait instability. She agreed. I willcontinued difficulty with gait instability at home. C-spinedifficulties with tremors/gait instability, will likely needdisease given tremor, gait instability. Will likley consder... Gait instability gait instability, evaluate for assistive REASON FOR VISIT: Gait instabilityclinic because of gait instability. He is accompanied unsure how long the gait instability has been, but hewho presents with gait instability. I will check a vitaminhim to discuss the gait instability with his psychiatrist REASON FOR VISIT: Gait instabilityclinic because of gait instability. He is accompaniedunsure how long the gait instability has been, but hewho presents with gait instability. I will check a vitamin... ...him to discuss the gait instability with his psychiatristdischarge summary states Gait instability as the principal... ... If the etiology of gait instability (i.e. due to Parkinson'splease document here: Gait instability due to, 1)Deconditioning bed due to prior gait instability. Intravenous anti-infectives... ... respiratory status and gait instability. P: Nursing Diagnosis:... ... respiratory status and gait instability .; PLAN: Continuecontinues to have some gait instability. She was walkingadmission for her gait instability the patient decidedheadache improved and gait instability of unclear etiologypresenting to clinic for gait instability. She presents todaynoted increasing gait instability, would like to get of PT at NHC for gait instability. Rx provided today ...

Use Case 1: NLP to Support Dietary Supplement Safety Research

- Expanding Supplement Terminology from Clinical Notes
- Detecting Supplement Use Status
- Detecting Safety Signals about Supplements in Clinical Notes
- Mining biomedical Literature to Discover DSIs
- Active Learning to Reduce Annotation Costs



Introduction to Dietary Supplements

- Dietary supplements
 - Herbs, vitamins, minerals, probiotics, amino acids, others.
- Use of supplements increasing
 - More than half of U.S. adults take dietary supplements (Center for Disease Control and Prevention)
 - One in six U.S. adults takes a supplement simultaneously with prescription medications
 - Sales over \$6 billion per year in U.S. (American Botanical Council, 2014)

https://nccih.nih.gov/health/supplements

Use of complementary and alternative medicine by children in Europe: Published data and expert perspectives. Complement Ther Med. 2013 4;21.

Kaufman, Kelly, JAMA. 2002;287(3):337-344.

Dietary Supplement Use Among U.S. Adults Has Increased Since NHANES III (1988–1994). 2014(Nov 4, 2014). CDC.



Safety of Dietary Supplements

- Doctors often poorly informed about supplements
 - ➢ 75.5% of 1,157 clinicians
- Supplements are NOT always safe
 - Averagely 23,000 annual emergency visits for supplements adverse events
 - Drug-supplement interactions (DSIs)
 - Concomitant administration of supplements and drugs increases risks of DSIs
 - Example: Docetaxel & St John's Wort (hyperforin component induces docetaxel metabolism via P450 3A4)



Regulation for Dietary Supplements

- Regulated by Dietary Supplement Health and Education Act of 1994 (DSHEA)
 - Different regulatory framework from prescription and over-thecounter drugs
 - Safety testing and FDA approval NOT required before marketing
 - Postmarketing reporting only required for serious adverse events (hospitalization, significant disability or death)

Department of Health and Human Services, Food and Drug Administration. New dietary ingredients in dietary supplements — background for industry. March 3, 2014 Dietary Supplement and Nonprescription Drug Consumer Protection Act. Public Law 109-462, 120 Stat 4500.



Limited Supplements Research

- Supplement safety research is limited
 - Not required for clinical trials
 - Not found until new supplement is on the market
 - Voluntary adverse events reporting underestimates the safety issues
 - Pharmacy studies only focuses on specific supplements
 - DSI documentation is limited due to less rigorous regulatory rules on supplements
 - No existing standard supplement terminology



Limited Supplements Research

- Limited knowledge on supplements ^{1,2}
 - Safety (adverse effects, interactions, precautions, etc.)
 - Efficacy
 - Mechanism of action
 - Bioavailability/dosing
 - Metabolism/excretion
 - Other essential data elements (naming, type, source, origin, etc.)

Institute of Medicine. Committee on the use of complementary and alternative medicine by the American . complementary and alternative medicine in the united states. National Academies P, editor. Washington, D.C: National Academies Press; 2005.
 Bent S. Herbal medicine in the United States: review of efficacy, safety, and regulation: grand rounds at University of California, San Francisco Medical Center. J Gen Intern Med. 2008;23(6):854-9



Informatics to Support Supplements Research

- Online resources
 - Provides DS knowledge across various resources
 - Need informatics method to standard and integrate knowledge
- Biomedical literature
 - Contains pharmacokinetics and pharmacodynamics knowledge
 - Discover undefined pathways for DSIs
 - Find potential DSIs by linking information
 - Limited studies to discover DSIs
- Electronic health records
 - EHR provides patient data for supplement use
 - Detailed supplements usage information documented in clinical notes
 - No studies investigating the supplements in clinical notes



Challenges

- Lexical variations of supplements in clinical notes
- Detailed usage information related to supplements
- No standardized and consistent DS knowledge representation



1.1. Expanding Supplement Terminology in Clinical Notes using Word Embeddings

- Thesaurus-based method (e.g., MeSH, SNOMED-CT)
- Distributional semantics
 - Word similarity is estimated based on the distribution of the words in the corpus
 - Traditional methods
 - Vector models (high dimensional; sparsity issue)
 - Word embeddings
 - Reveal hidden relationship between words (similarity and relatedness)
 - More efficient; can be trained a large amount of unannotated data

Mikolov T, Chen K, Corrado G, Dean J. Efficient estimation of word representations in vector space. arXiv preprint arXiv:1301.3781. 2013 Jan 16. Tang B, Cao H, Wang X, Chen Q, Xu H. Evaluating word representation features in biomedical named entity recognition tasks. BioMed research international. 2014;2014. Pakhomov SV, Finley G, McEwan R, Wang Y, Melton GB. Corpus domain effects on distributional semantic modeling of medical terms. Bioinformatics. 2016 Aug 16;32(23)



Objective

- To apply word embedding models to expand the terminology of DS from clinical notes: semantic variants, brand names, misspellings
 - Corpus size
 - Compare two word embedding models
 - Word2vec, GloVe

calcium	chamomile	cranberry	dandelion	flaxseed	garlic	ginger
ginkgo	ginseng	glucosamine	lavender	melatonin	turmeric	valerian

Method Overview

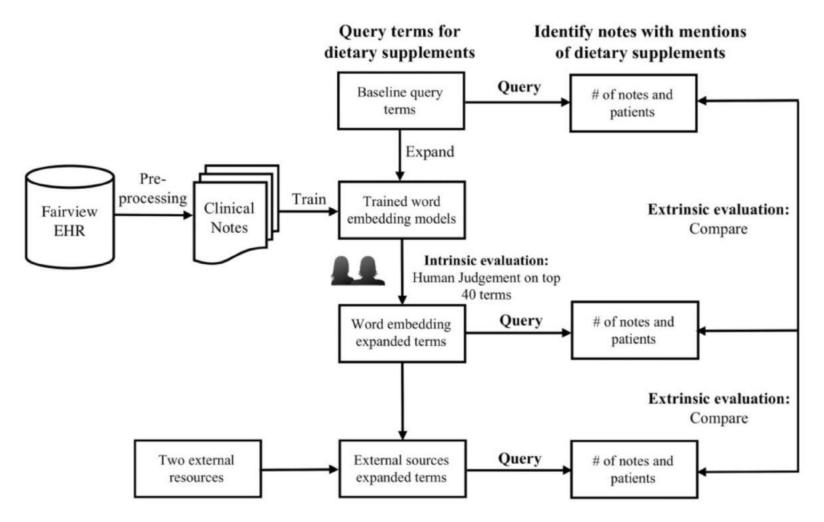


Figure 1. The overview and workflow of the method. EHR: electronic health record.

Model Training

• Corpus size

Table 1. The number of semantically similar terms identified by human experts based on 40 top-ranked terms by word2vec for each 14 DS from 7 corpora

	Time span of cl	Time span of clinical notes for 7 corpora										
	3 months	6 months	9 months	12 months	15 months	18 months	21 months					
Vocabulary size	214 948	312 557	388 891	454 459	520 127	577 362	635 176					
Semantic variants	12	14	13	13	11	10	9					
Brand names	7	9	8	9	6	7	5					
Misspellings	4	8	10	14	13	14	21					
Total	23	31	31	36	30	31	35					
MAP	0.313	0.294	0.356	0.247	0.242	0.280	0.263					

MAP: mean average precision; DS: dietary supplements.

• Hyperparameter tuning

- Window size (i.e., 4, 6, 8, 10, and 12)
- Vector size (i.e., 100, 150, 200, 250)
- Glove trained on the same corpus
 - Window size and vector size
- Optimal parameters were chosen based on human annotation (intrinsic evaluation)

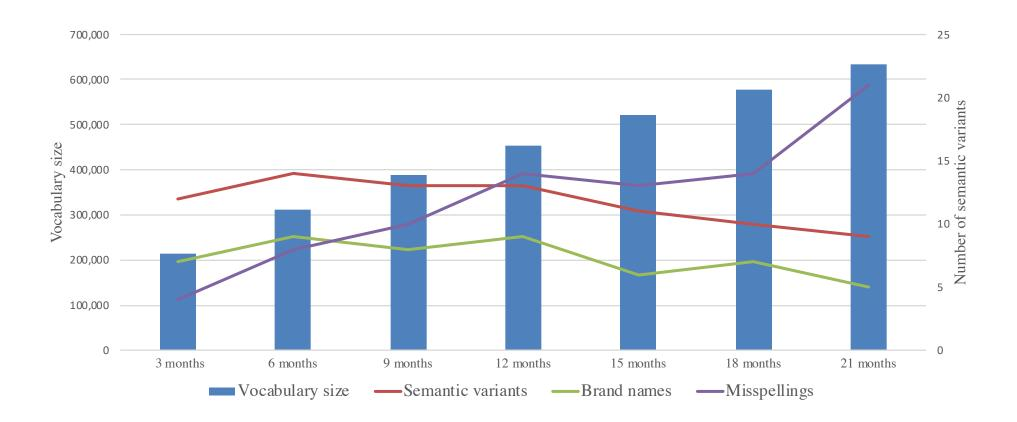


Figure 1. The number of semantic similar terms identified by human experts based on 40 top-ranked terms by word2vec for each DS from 7 corpora

Results: Query Expansion Examples

Initial Query	word2vec Expanded Query	Expanded Examples
Black cohosh	Misspelling: black kohosh, black kohash; Brand name: remifemin Estroven Estrovan estraven icool amberen amberin Estrovera EstroFactor	 Please try black cohash or Estroven for hot flashes. Pt has discontinued Remifemin but still has symptoms. Recommend Estroven trial for symptoms of menopause.
Turmeric	Misspelling: tumeric	 Pt emailed wondering about taking Tumeric Patient states that she sometimes takes the supplements Tumeric
Folic acid	Brand name: Folgard, Folbic Other name: Folate	Patient is willing to try Folgard if ok with provider.Patient is on folate and does not smoke.
Valerian	Misspelling : v <u>e</u> l <u>a</u> rian Brand name: myocalm pm, somnapure	 Taking Velarian root and benadryl as well I would recommend moving to 6mg dose first, then trying somnapure if still not helping.
Melatonin	Misspelling: Melantonin, melotonin Brand name: alteril, neuro sleep	 Can try melantonin for sleep aid. Try alteril - it is over the counter sleep aid Let me know if this is not better over the next few weeks



Results: Comparison of Base and Expanded Queries

Queries		Number of c	linical notes			Number o	of patients		
Dietary	Number of	Base query	Expanded	Additional	Percentage	Base	Expanded	Additional	Percentage
supplements	expanded terms		query	records found	increase (%)	query	query	patients found	increase (%)
Black cohosh	3	13,782	23,641	9,859	71.54	5,560	8,833	3,273	58.87
Calcium	10	7,024,626	7,053,856	29,230	0.42	950,282	950,992	710	0.07
Cranberry	3	187,586	189,239	1,653	0.88	71,860	72,499	639	0.89
Dandelion	2	4,316	4,375	59	1.37	2,155	2,191	36	1.67
Fish oil	1	1,305,996	1,311,777	5,781	0.44	192,326	195,015	2,689	1.40
Folic acid	3	839,710	1,058,627	218,917	26.07	107,897	159,768	51,871	48.07
Garlic	1	91,342	92,481	1,139	1.25	28,657	28,784	127	0.44
Ginger	0	88,870	88,870	0	0	53,867	53,867	0	0
Ginkgo	3	19,020	27,502	8,482	44.60	5,202	7,080	1,878	36.10
Ginseng	2	9,663	10,748	1,085	11.23	3,754	4,112	358	9.54
Glucosamine	5	468,774	469,925	1,151	0.25	68,013	68,106	93	0.14
Green tea	2	29,810	29,816	6	0.02	12,853	12,856	3	0.02
Melatonin	1	647,389	647,601	212	0.03	101,994	102,041	47	0.05
Milk thistle	1	18,930	19,298	368	1.94	3,245	3,279	34	1.05
Saw palmetto	1	38,934	38,947	13	0.03	6,708	6,709	1	0.01
Turmeric	3	25,172	37,959	12,787	50.80	6,583	10,758	4,175	63.42
Valerian	2	15,023	15,330	307	2.04	6,435	6,589	154	2.39
Vitamin E	0	384,072	384,072	0	0	68,284	68,284	0	0 47

Results: Comparison with External Source

Comparison between word embedding expanded queries and external source expanded queries (task 2) for 14 DS (selected examples)

			Number of clinical notes				Number of patients			
Dietary supplements	Number of external source terms	Number of word embedding expanded terms	External source query	Word embedding query	Additional records found	Percentage increase (%)	Base query	Word embedding query	Additional records found	Percentage increase (%)
Calcium	15	12	7453873	7543569	89696	1.20	1000906	1002211	1305	0.13
Cranberry	21	3	196944	198625	1681	0.85	76697	77327	630	0.82
Flaxseed	10	2	169349	169343	-6	0.00	45229	45222	-7	-0.02
Ginkgo	6	3	20275	28093	7818	38.56	5855	7791	1936	33.07
Turmeric	18	3	35719	48749	13030	36.48	8962	13486	4524	50.48

External sources: Natural Medicines Comprehensive Database (NMCD), Dietary Supplement Label Database (DSLD)

1.2. Extracting Supplements' Usage Information in Clinical Notes

To classify the use status of the supplements in clinical notes into four categories: Continuing, Discontinued, Started, and Unclassified



Results: Performance comparison

Type Features		Decision tree		Rando	Random forest Naïve		Naïve	aïve Bayes		SVM		Maximum Entropy				
		Р	R	F	Р	R	F	Ρ	R	F	Р	R	F	Р	R	F
Type 1	raw uni ^a	0.819	0.817	0.816	0.858	0.853	0.853	0.770	0.757	0.755	0.818	0.816	0.815	0.850	0.849	0.849
Type 2	uni	0.846	0.845	0.844	0.878	0.876	0.876	0.793	0.784	0.783	0.837	0.835	0.834	0.874	0.873	0.873
Type 3	tf-idf	0.862	0.857	0.857	0.862	0.857	0.857	0.763	0.704	0.701	0.844	0.839	0.839	0.840	0.831	0.831
Type 4	bi ^a	0.760	0.720	0.716	0.760	0.720	0.716	0.715	0.707	0.702	0.735	0.719	0.720	0.749	0.739	0.739
Type 5	uni + bi	0.872	0.864	0.863	0.872	0.864	0.863	0.815	0.808	0.807	0.881	0.877	0.876	0.890	0.888	0.887
Type 6	uni + bi+tri ^a	0.863	0.852	0.850	0.863	0.852	0.850	0.815	0.808	0.808	0.880	0.876	0.875	0.887	0.883	0.882
Type 7	indi ^a only	0.848	0.847	0.846	0.861	0.860	0.860	0.860	0.849	0.848	0.851	0.849	0.849	0.862	0.859	0.859
Type 8	uni + bi+indi	0.860	0.860	0.860	0.875	0.865	0.864	0.813	0.803	0.801	0.899	0.897	0.897	0.895	0.903	0.902
Type 9	uni + bi+tri + indi	0.860	0.857	0.857	0.872	0.861	0.860	0.813	0.803	0.801	0.899	0.897	0.897	0.905	0.903	0.902

^auni: unigrams; bi: bigrams; tri: trigrams; indi: indicators

*P: precision, R: recall, F: F-measure

70% training, 30% testing

Type 1: raw unigrams without normalization; Type 2: unigrams (normalized);

Type 3: TF-IDF (term frequency – inversed document frequency) for unigrams;

Type 4: bigrams; Type 5: unigrams + bigrams; Type 6: unigrams + bigrams + trigrams; Type 7: indicator words only;

Type 8: unigrams + bigrams + indicator words with distance (window size);

Type 9: unigrams + bigrams + trigrams + indicator words with distance



Performance comparison

The Performance of Maximum Entropy with Type 8 in Test Set

Status	Number	Precision	Recall	F-measure
Continuing	233	0.86	0.95	0.90
Discontinued	166	0.94	0.89	0.92
Started	178	0.92	0.91	0.91
Unclassified	173	0.92	0.84	0.88
Total (weighted)	750	0.91	0.90	0.90

The Performance of Classifier on 25 dietary supplements

Dietary Supplement	Number	Precision	Recall	F-measure
Alfalfa	30	0.904	0.900	0.900
Biotin	30	0.927	0.900	0.904
Black cohosh	30	0.937	0.933	0.933
Coenzyme Q10	30	0.809	0.800	0.799
Cranberry	30	0.945	0.933	0.934
Dandelion	30	0.939	0.933	0.926
Echinacea	30	0.913	0.900	0.902
Fish oil	30	0.938	0.933	0.933
Flax seed	30	0.900	0.900	0.900
Folic acid	30	0.911	0.900	0.900
Garlic	30	0.919	0.900	0.903
Ginger	30	0.893	0.867	0.861
Ginkgo	30	0.943	0.933	0.932
Ginseng	30	0.947	0.933	0.935
Glucosamine	30	0.936	0.933	0.933
Glutamine	30	0.938	0.933	0.934
Kava kava	30	0.913	0.900	0.902
Lecithin	30	0.939	0.933	0.934
Melatonin	30	0.806	0.800	0.801
Milk thistle	30	0.787	0.767	0.751
Saw palmetto	30	0.907	0.900	0.900
St. John's Wort	30	0.910	0.900	0.900
Turmeric	30	0.927	0.900	0.886
Valerian	30	0.944	0.933	0.928 51
Vitamin E	30	1.000	1.000	1.000

Fan Y, et al., BMC Medical Informatics & Clinical Decision. 2018, 18(Suppl 2): 51.

Deep Learning Text Classification Methods

- Word-level CNN
 - Filter size: [1, 2, 3, 4, 5, 6], number of filters: 256
- Bi-LSTM
 - Hidden units: 256
- Stacked Bi-LSTM
 - Layers: 2, Hidden units: 128

Models	Precision	Recall	F-measure (weighted)
Word-CNN	0.808	0.804	0.803
Bi-LSTM	0.882	0.880	0.879
Stacked Bi-LSTM	0.918	0.916	0.916

1.3. Mining Biomedical Literature to Discovery Drug-Supplement Interactions (DSIs)



Home World Politics Economy Business Tech Markets Opinion Life Real Estate



LIFE | HEALTH | THE INFORMED PATIENT

How Your Supplements Interact With Prescription Drugs

St. John's Wort, lavender, garlic and others can alter drug potency, cause side effects



Millions of people consume supplements that may impact the way the prescription drugs they also take are metabolized b PHOTO: GETTY IMAGES

Researchers at the University of Minnesota in Minneapolis are exploring interactions between cancer drugs and dietary supplements, based on data extracted from 23 million scientific publications, according to lead author Rui Zhang, a clinical assistant professor in health informatics. In a study published last year by a conference of the American Medical Informatics Association, he says, they identified some that were previously unknown.

Rui Zhang * WSJ+ SearchQ

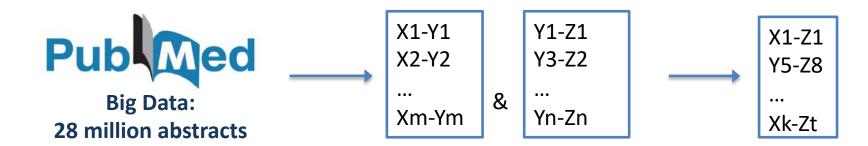
MEDICATIONS

What you should know about how supplements interact with prescription drugs

http://www.wsj.com/articles/what-you-should-know-about-how-your-supplements-interact-with-prescription-drugs-1456777548 http://www.foxnews.com/health/2016/03/01/what-should-know-about-how-supplements-interact-with-prescription-drugs.html



Literature-based Discovery



We have shown that <u>ECHINACEA</u> preparations and some common alkylamides weakly *inhibit* several <u>cytochrome P450</u> (<u>CYP</u>) isoforms, with considerable variation in potency. (**19790031**) <u>Tamoxifen</u> and toremifene are *metabolised* by the <u>cytochrome p450</u> enzyme system, and raloxifene is metabolised by glucuronide conjugation. (**12648026**)

Named entity recognition (NER), Relationship extraction

Echinacea - INHIBITS - CYP450

& CYP450 - INTERACTS_WITH - Toremifene

Echinacea - <Potentially Interacts With> - Toremifene



Results: Selected Interactions

Drug/Supplement	Predicate	Gene/Gene Class	Predicate	Supplement/Dru g	Known	
Echinacea	INH	CYP450	INT	Docetaxel	Y	1
Echinacea	INH	CYP450	INT	Toremifene	N	1
Echinacea	STI	CYP1A1	INT	Exemestane	N	ļ
Grape seed extract	INH	CYP3A4	INT	Docetaxel	N	1
Kava preparation	STI	CYP3A4	INT	Docetaxel	Y	ļ

INH, INHIBITS; STI, STIMULATES; INT, INTERACTS_WITH

Echinacea: fights the common cold and viral infections Grape seed extract: cardiac conditions Kava: treat sleep problems, relieve anxiety and stress



Results: Selected Predications

Semantic predication	Citations						
Echinacea INHIBITS CYP450	We have shown that <u>ECHINACEA</u> preparations and some common alkylamides weakly <i>inhibit</i> several <u>cytochrome P450 (CYP)</u> isoforms, with considerable variation in potency. (19790031)						
Grape seed extract INHIBITS CYP3A4	Four brands of <u>GSE</u> had no effect, while another five produced mild to noderate but variable <i>inhibition</i> of <u>CYP3A4</u> , ranging from 6.4% by Country Life GSE to 26.8% by Loma Linda Market brand. (19353999)						
Melatonin INHIBITS Cyclooxygenase-2	Moreover, Western blot analysis showed that <u>melatonin</u> <i>inhibited</i> LPS/IFN-gamma-induced expression of <u>COX-2</u> protein, but not that of constitutive cyclooxygenase. (18078452).						
CYP450 INTERACTS_WITH Toremifene	<u>Tamoxifen</u> and toremifene are <i>metabolised</i> by the <u>cytochrome p450</u> enzyme system, and raloxifene is metabolised by glucuronide conjugation. (12648026)						
CYP3A INHIBITS Docetaxel	Because <u>docetaxel</u> is <i>inactivated</i> by <u>CYP3A</u> , we studied the effects of the St. John's wort constituent hyperforin on docetaxel metabolism in a human hepatocyte model. (16203790)						

1.4. Active Learning to Reduce Annotation Costs for NLP Tasks

- NLP tasks requires human annotations
 Time consuming and labor intensive
- Active learning reduces annotation costs
 - Used in biomedical and clinical texts
 - Effectiveness varies across datasets and tasks



Objectives

- To assess the effectiveness of AL methods on filtering incorrect semantic predication
- To evaluate various query strategies and provide a comparative analysis of AL method through visualization



Method Overview

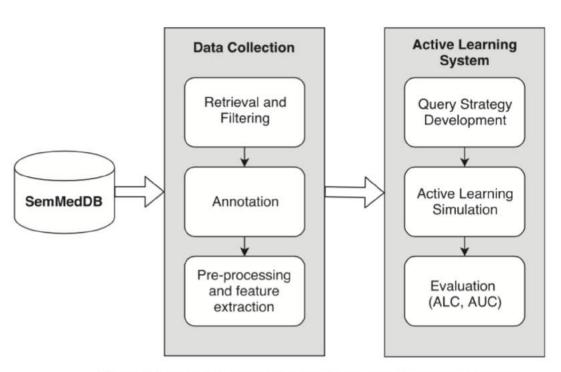


Figure 1. An overview of the active learning system development process.

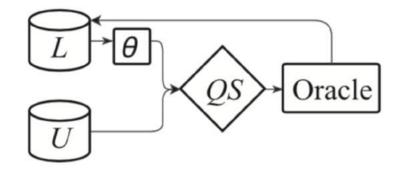


Figure 2. The active learning process. From an initial labeled set *L*, train the ML model θ , choose the most informative example from the unlabeled set *U* using the query strategy *QS* and the updated θ , query the oracle for its label, and update *L*.

Query strategies:

- Uncertainty sampling
- Representative sampling
- Combined sampling

Evaluation:

- 10-fold cross validation
- Training = 2700, L₀=270
- Testing = 300 using AUC



Datasets and Annotations

- Substance interaction (3,000):
 - INTERACTS_WITH, STIMULATES, or INHIBITS
- Clinical Medicine (3,000):
 - ADMINISTERED_TO, COEXISTS_WITH, COM- PLICATES, DIAGNOSES, MANIFESTATION_OF, PRE- CEDES, PREVENTS, PROCESS_OF, PRODUCES, TREATS, or USES
- Inter-rater agreement:
 - Kappa: 0.74 (SI), 0.72 (CM)
 - Percentage agreement: 87% (SI), 91% (CM)



Performance Comparison

Table 1. Area under the learning curve (ALC) and number of training examples required to reach target area under the ROC curve (AUC) of the uncertainty, representative, and combined query strategies evaluated on the substance interactions and clinical medicine datasets

Туре	Query strategy	Substa	ance interactions	Clinical medicine		
		ALC	L @ 0.80 AUC	ALC	L @ 0.80 AUC	
Baseline	Passive	0.590	1295	0.491	2473	
Uncertainty	SM	0.597	1218	0.541	2093	
Uncertainty	LC	0.606	1051	0.543	2043	
	LCB2	0.607	1060	0.542	2089	
	D2C	0.623	891	0.548	2166	
Representative	Density	0.622	905	0.547	2136	
	Min-Max	0.634	657	0.550	2127	
Combined	ID ($\beta = 0.01$)	0.626	771	0.534	2157	
	ID ($\beta = 1$)	0.642	546	0.542	2146	
	ID ($\beta = 100$)	0.635	653	0.550	2174	
	ID (dynamic β) ^a	0.641	587	0.549	2180	

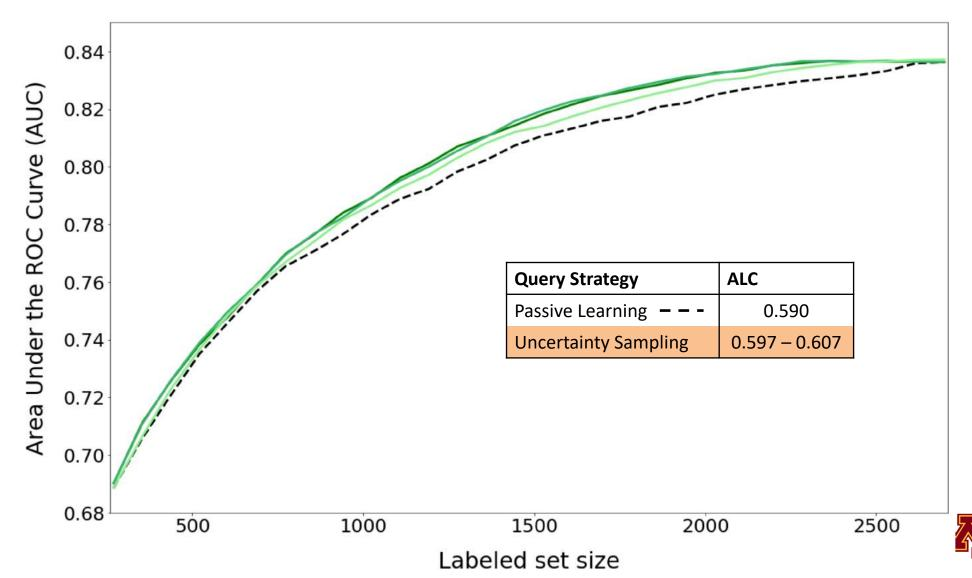
When L is small and U is large:

- it is unlikely that L is representative of U
- given that L is small and unrepresentative, the prediction model trained on L is likely to be poor.

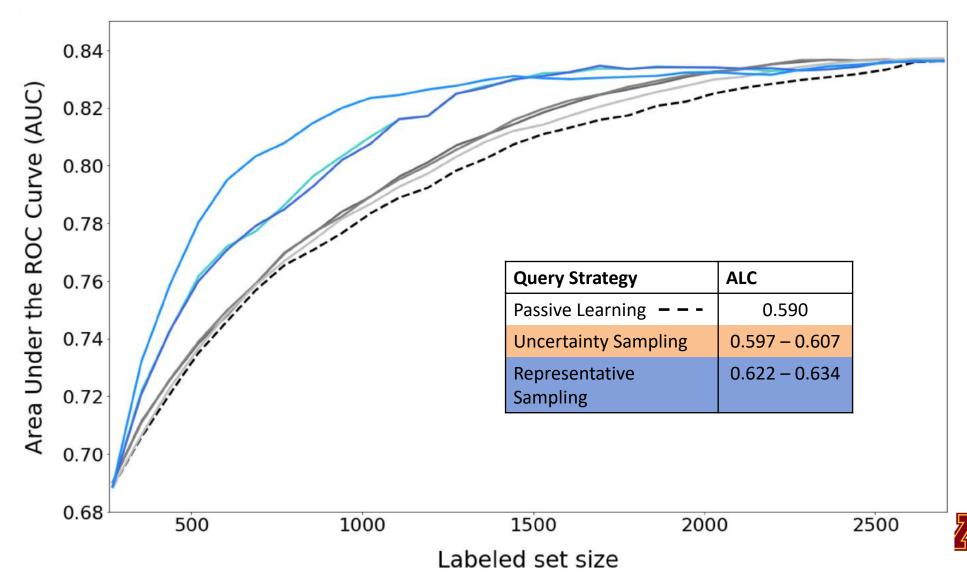
 $\beta = \frac{2|U|}{|L|} \qquad |U| \text{ is the size of the current unlabeled set} \\ |L| \text{ is the size of the current labeled set} \end{cases}$



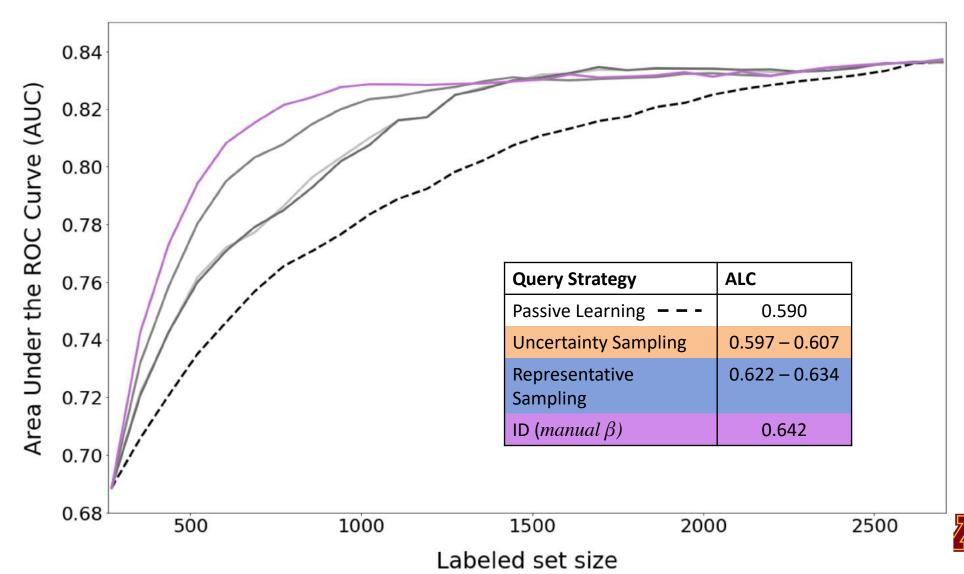
Uncertainty Sampling



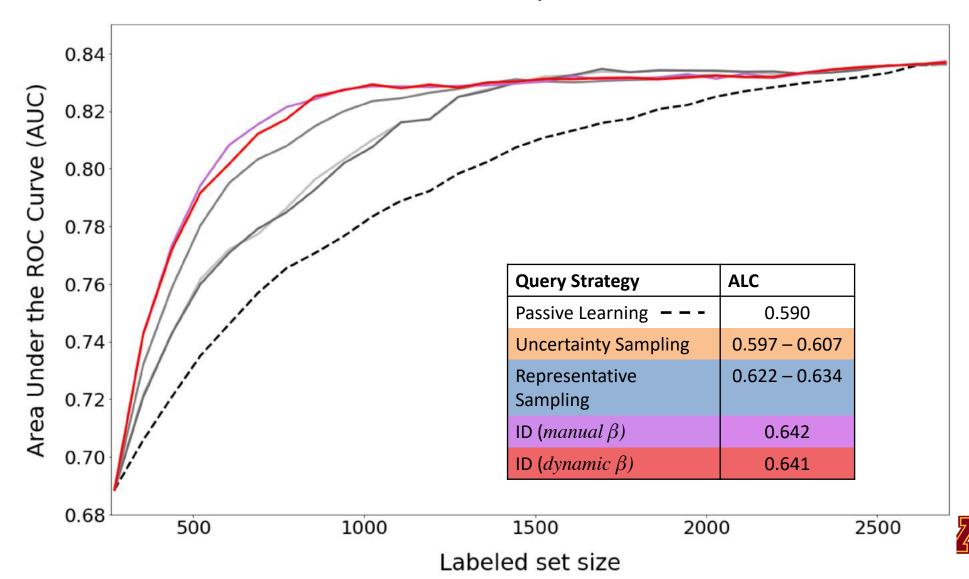
Representative Sampling



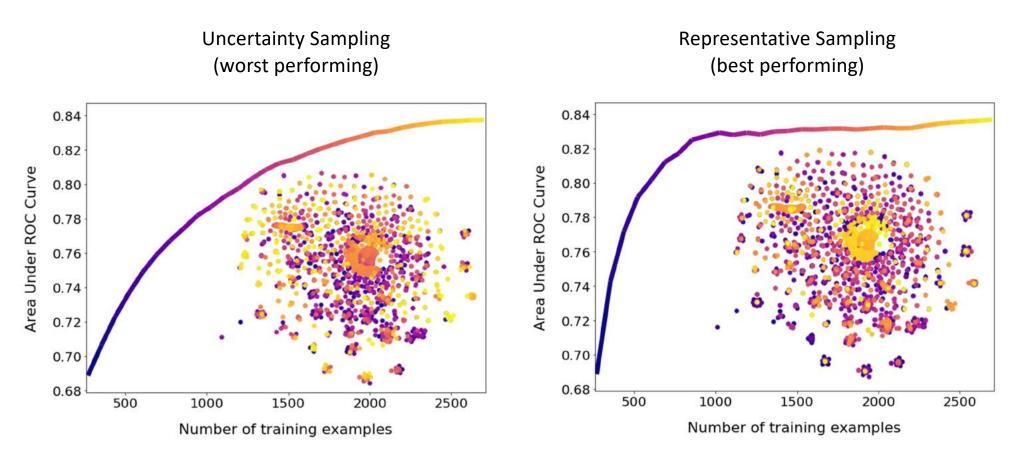
Combined Sampling



Dynamic β



Performance Analysis





Vasilakes J, Rizvi R, Melton G, Pakhomov S, Zhang R. J Am Med Info Assoc Open. 2018

Use Case 2: NLP in Mental Health Research



- NLP to Extract Symptoms of Severe Mental Illness (SMI) from Clinical Texts
- Deep Neural Network for Phenotyping Youth Depression

Introduction

- Mental illness is a condition that affects a person's thinking, feeling, and behavior
- There are five major categories of mental illnesses:
 - Anxiety disorders
 - Mood disorders
 - Schizophrenia and psychotic disorders
 - Dementia
 - Eating disorders

Mental Health Records

- Most salient information for research and clinical practice in text filed (70%)
 - Self-reported experience
 - Determining treatment initiation and outcome evaluation
 - 90 documents per patient (South London and Maudsley mental health trust)
- Most clinical researchers and clinicians collect data using standardized instrument
 - Beck Depression Inventory (BDI)
 - the Positive and Negative Syndrome Scale (PANNS)

2.1. Extract Symptoms of Severe Mental Illness (SMI) from Clinical Texts

Background

- SMI: schizophrenia, schizoaffective disorder and bipolar disorder
- Diagnoses (ICD or DSM) form semantically convenient unit
- Mental disorders have broad symptomatic manifestations
 - Schizophrenia (all, or few of associated symptoms)
- Symptomatology, compared to diagnoses, offer more objective patient grouping
- Objective:
 - develop NLP models to capture key symptoms of SMI to facilitate the secondary use of mental health data in research

Method

- Data:
 - EHR from a large mental health providing serving 1.2 million residents in UK
 - 3.5 million documents
- NLP task
 - Sentence classification
 - Symptom keywords
 - Clinical relevant modifier terms (product subclassification)

SMI Keywords and Modifiers

Table 1 Symptom instance definitions

SMI concept	Keyword strings	Modifier strings	Lax or strict modifiers	SNOMED-CT (SCTID)†
Aggression Agitation Anhedonia Apathy Arousal Blunted or flat affect Catalepsy Catatonic syndrome Circumstantial speech Deficient abstract thinking Delusions Derailment of speech Diminished eye contact	aggress* agitat* anhedon* apath* arous* Affect catalep* catatoni* circumstan* Concrete delusion* derail* eye contact	blunt*, flat*, restrict*	Optional	61372001 106126000 28669007 20602000 (none) 6140007/932006/39370001 247917007 247917007 18343006 71573006 2073000 65135009 412786000
Disturbed sleep	Sleep	not, poor*, interrupt*, nightmare*, disturb*, inadequat*, disorder*, prevent*, stop*, problem*, difficult*, reduced*, less*, impair*, erratic*, unable*, worse*, depriv*	Optional	26677001

Information Extraction

- TextHunter
 - Built around ConText algorithm* and GATE framework
 - Matching keywords using regular expression
 - Providing annotation interface
 - Construct SVM model for the concept and evaluate
 - Uses bag-of-word features and knowledge engineering features from ConText

* The ConText algorithm provides context -whether the event occurred (Negation: affirmed or negated), who experienced it (Experiencer: patient or other), and when it occurred (Temporality: historical, recent, not particular) - for a given event from a sentence. [BioNLP Workshop of the Association for Computational Linguistics; June 29, 2007]

Performance Comparison

 Annotated 50 symptoms with 37211 instances (Cohen's κ of 0.83)

Table 4Comparison of the hybrid approach and contextalone across all symptoms (excluding catalepsy,echopraxia and mutism in SMI cohort)

Statistic	Model	P%	R%	F1	
Mean	ConText + ML	83	78	0.80	
	ConText	71	97	0.79	
Median	ConText + ML	90	85	0.88	
*	ConText	84	98	0.91	
SMI, severe mental illness.					

2.2. Deep Neural Network for Phenotyping Youth Depression

- Background
 - EHR analysis can support recruitment in clinical research
 - Diagnosis codes are frequently missing
 - NLP can detect features in clinical notes and outperformed features by experts
 - NLP outperformed diagnosis for classifying mood state (ROC: 0.85–0.88 vs 0.54–0.55)
- Objective
 - To identify individuals who meet inclusion criteria as well as unsuitable patients who would require exclusion

Data

- Phenotype of youth depression
 - Inclusion: Ages 12-18 with DSM defined Major
 Depressive Disorder or Dysthymic Disorder
 - Exclusion: schizophrenia, bipolar disorder, autism, epilepsy, personality disorder, developmental delay and traumatic brain injury
- Data:

- 366 patients with 861 physician documents

Dictionary-based Method

- Brute force
 - Positive dictionary (inclusion)
 - Negative dictionary (exclusion)

Box 1 Positive dictionary: a dictionary of terms to help identify depression

- ► Major depressive disorder
- Major depression
- Double depression
- Dysthymic disorder
- Persistent depressive disorder
- Depressive disorder
- Depression
- MDD

Box 2 Negative dictionary: terms that would indicate that someone is not suitable

- Bipolar disorder
- Schizophrenia
- Bipolar II
- Bipolar I
- Traumatic brain injury
- Developmental delay
- Personality disorder
- Borderline personality disorder
- Hypomanic
- Autism
- Epilepsy

Deep Neural Network

- Training: 748 docs, 101 suitable and 657 unsuitable pts
- Test: 103 docs, 25 suitable, 78 unsuitable pts
- Implemented in H2O.ai R package
- Two models (DL0 and DL1)
- Construct an aggregate predictor (DL1+0)

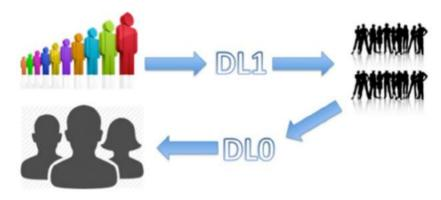


Figure 1 The more sensitive DL1 method was initially applied. Following DL1, the more specific DL0 model was then used on the documents selected with DL1. DL, deep learning paradigm.

Performance Comparison

Table 2	Performance of DL0 considering	Table 3	Performance of DL1 considering a fivefold cross-validation		
	Predicted 0s	Predicted 1s	-	Predicted Os	Predicted 1s
True Os	639	18	True Os	47	53
True 1s	56	45	True 1s	11	90
				80%: specificity 53%	

Sensitivity 44.5%; specificity 97%.

ensitivity 09%, specificity 55%.


Table 5 Performance of DL1+0 considering a fivefold cross-validation				
	Predicted Os	Predicted 1s		
True Os	73	5		
True 1s	8	17		

Sensitivity 93.5%; specificity 68%; positive predictive value (precision) 77%.

- Demonstrate the potential for this approach for patient recruitment purposes
- A larger sample size is required to build a truly reliable recommendation system

Challenges from NLP Perspective

- Large and labeled datasets are not available for many NLP methods (e.g., neural network)
- Evaluation is still performed based on intrinsic criteria, not for a specific clinical problem
 - Timely detection of suicidal behavior risk
 - Suicidal behavior is relatively rare (low precision)
 - Ensure an appropriate sample to provide interpretable NLP output
- NLP tasks are more complex
 - From simply NER to ascertain novel and complex entities (makers of socioeconomic status, life experience)
 - From single institution to a multi-site application



Rui Zhang, Ph.D. Email: <u>zhan1386@umn.edu</u> Research Lab: <u>http://ruizhang.umn.edu/</u>





Clinical Information Extraction

Sunghwan Sohn, PhD Division of Digital Health Sciences, Mayo Clinic

Learning Objects

- 1) Understand challenges of EHRs <
- 2) Know clinical information extraction
 - Methodology review (high-level) technology
- 3) Explore clinical documentation variations and IE-based NLP tool portability

challenges

 Case study of NLP tool portability (ascertainment)



Electronic Health Records

Structured Data



Pharmacy RXNORM













V Unified Medical Language System

Retrieve using query





Administrative

Unstructured Data

~80% of EHRs

 Often ungrammatical/fragment of text, use of abbreviations

 Clinical notes, radiology reports, operation notes, etc.





Challenges of EHR

- Volume
 - Much of EHR is free text
 - Requires natural language processing Clinical IE
- Variability
 - Clinical practice and workflow vary across institutions
 - Clinical language is not homogenous
 Clinical documentation variation
- Portability
 - Out-of-box NLP models don't work well NLP system portability



NLP can facilitate the extraction and mining of text for structured information and knowledge


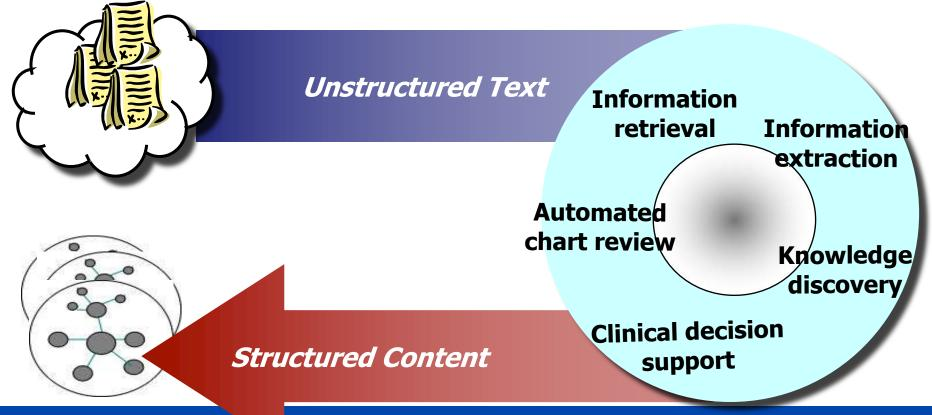


Image courtesy of National Institutes of Health







Contents lists available at ScienceDirect

Journal of Biomedical Informatics

journal homepage: www.elsevier.com/locate/yjbin

Methodological Review

Clinical information extraction applications: A literature review



Yanshan Wang, Liwei Wang, Majid Rastegar-Mojarad, Sungrim Moon, Feichen Shen, Naveed Afzal, Sijia Liu, Yuqun Zeng¹, Saeed Mehrabi², Sunghwan Sohn, Hongfang Liu*

Division of Biomedical Statistics and Informatics, Department of Health Sciences Research, Mayo Clinic, Rochester, MN, United States

ARTICLE INFO

Keywords Information extraction Natural language processing Application Clinical notes Electronic health records

ABSTRACT

Background: With the rapid adoption of electronic health records (EHRs), it is desirable to harvest information and knowledge from EHRs to support automated systems at the point of care and to enable secondary use of EHRs for clinical and translational research. One critical component used to facilitate the secondary use of EHR data is the information extraction (IE) task, which automatically extracts and encodes clinical information from text.

Objectives: In this literature review, we present a review of recent published research on clinical information extraction (E) applications.

Methods: A literature search was conducted for articles published from January 2009 to September 2016 based on Ovid MEDLINE In-Process & Other Non-Indexed Citations, Ovid MEDLINE, Ovid EMBASE, Scopus, Web of Science, and ACM Digital Library.

Results: A total of 1917 publications were identified for title and abstract screening. Of these publications, 263 articles were selected and discussed in this review in terms of publication venues and data sources, clinical IE tools, methods, and applications in the areas of disease- and drug-related studies, and clinical workflow optimizations.

Conclusions: Clinical IE has been used for a wide range of applications, however, there is a considerable gap between clinical studies using EHR data and studies using clinical IE. This study enabled us to gain a more concrete understanding of the gap and to provide potential solutions to bridge this gap.



Clinical IE - methodologies

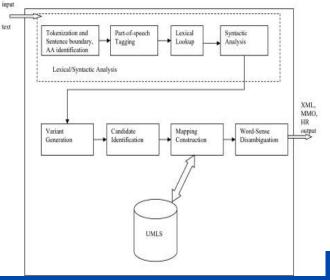
- 1) Dictionary lookup
- 2) Rule-based / expert system
- 3) Machine learning
- 4) Deep learning





Dictionary Lookup

- Map medical text to the concepts in dictionary
- Dictionary resources
 - Existing: UMLS, SNOMED-CT, RxNorm, etc.
 - Custom-built
- Predefined concepts (by medical experts)
- Can follow the standard when using (inter)national resources
 - Enable interoperability between computer systems
- Tools: MetaMap, cTAKES, MedTagger, MedXN

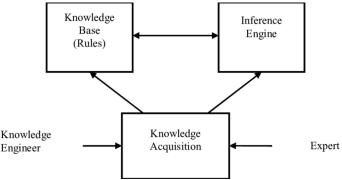




An overview of MetaMap: historical perspective and recer advances. J Am Med Inform Assoc, 2010 May-Jun

Rule-based (Expert System AI)

- Regular expression and rules
 - Flexible handling string and pattern variations
- Suitable to implement existing criteria, expert logics
- Interpretable, customizable
- Labor intensive
- Tools: UIMA Ruta, MedTaggerIE



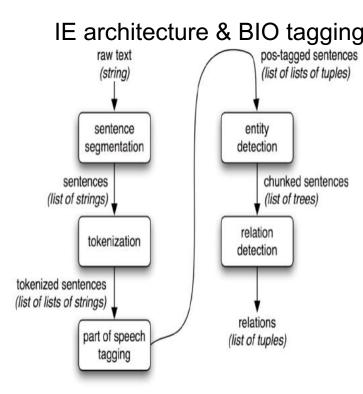
Chemical threats diagnosis expert system (CTDES) in <u>Advanced</u> <u>Materials Research</u> · November 2012



Machine Learning AI

- Suitable for problems with no explicit criteria
- Require feature engineering
- Not interpretable
- Applications
 - named entity recognition, adverse drug reaction, disease prediction, relation extraction
- Popular techniques:
 - SVM, CRF, decision tree, Naïve Bayes, random forest





We	s a w	t h e	y e l l o w	d o g
PRP	VBD	DT	JJ	NN
B-NP	O	B-NP	I-NP	I-NP

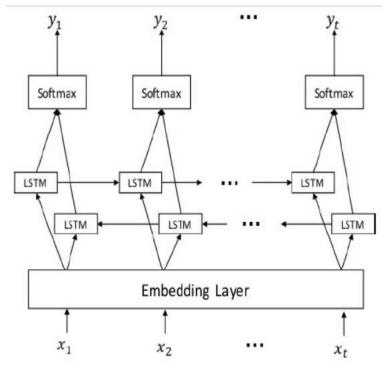
https://www.nltk.org

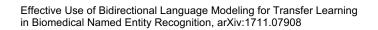


Deep Learning

- No feature engineering
- Popular techniques
 - RNN (based on LSTM), CNN
- Applications
 - named entity recognition, relation extraction
- DL Information extraction: Words a sequence of tokens embedding layer in RNN softmax to classify token's entity



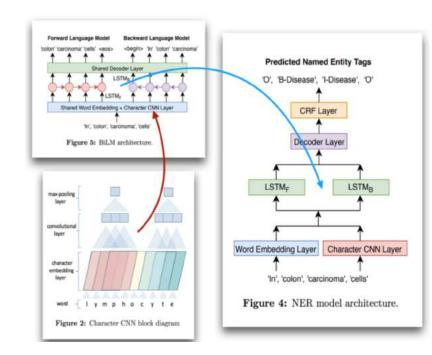






Deep Learning

- Require large training set
- Transfer learning to overcome the burden of large training data
 - use pre-train the model's weights for the main task



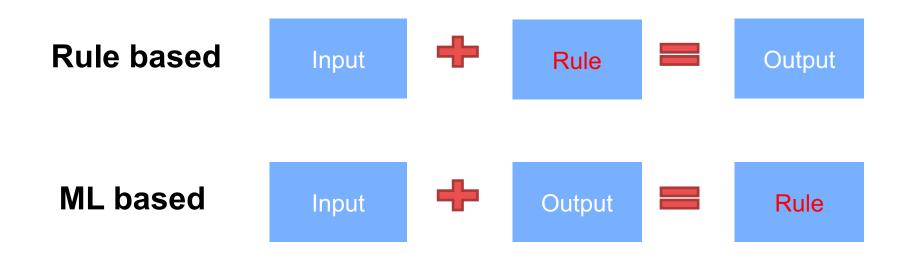
use language modeling (on PubMed abstracts) as a transfer learning approach to pretrain the NER model's weights.

Bidirectional Recurrent Neural Networks for Medical Event Detection in Electronic Health Records, arXiv:1606.07953



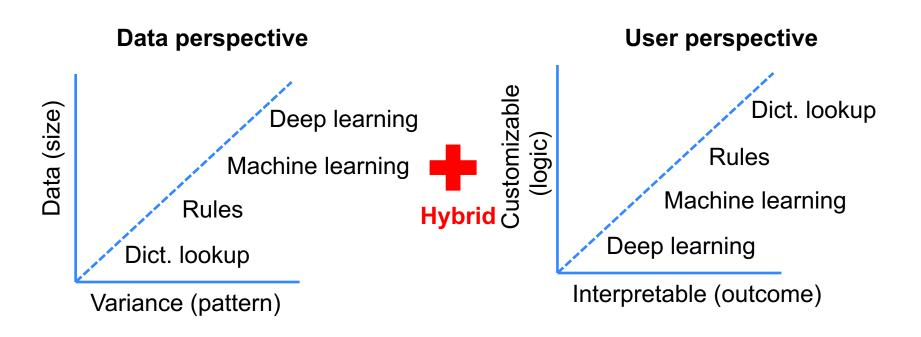
Right approach?

Not about selecting fancy technology, but about understanding the strengths / weaknesses and the nature of your project.





Right approach? Cont.





Clinical Documentation Variations & NLP System Portability

- The performance of a NLP system often varies across institutions and sources of data
- Whenever an NLP system developed in one corpus is applied to another corpus, there are questions:
 - How similar are these two corpora?
 - If two corpora differ "how does the difference affect the NLP system portability?"



What was known/not known - NLP system portability

- Known
 - Validity of portability by comparing the system performance
- Lacked
 - A systematic analysis of the heterogeneous EHR corpus (clinical documentation variations)
- Here
 - Types of clinical documentation variations
 - How they affect NLP system portability



Variations of Clinical Documentation

- Process variation
 - Due to various clinical practice and workflow across institutions
 - Eg) data format, section, note type
- Syntactic (lexical) variation
 - Clinical language is not homogeneous
 - Eg) different words/concepts in cardiology, orthopedics, ophthalmology
- Semantic variation
 - Concept representation
 - Eg) Asthma, destructive airway disease



Similarity Measure

- Create a "vector space model"
- Calculate "cosine similarity"

- 1) Corpus similarity
- 2) Medical concept similarity
- 3) Note type similarity



Corpus Similarity

- The entire corpus of each institution was compared as a whole using
 - tf-idf: each corpus was represented by a normalized *tf-idf* vector
 - tf-ipf: word distribution at a patient level
 - Topic: compare corpora by topic (LDA)
 - The topic z_k for the corpus C is defined as

$$p(z_k|C) = \sum_{d_i \in C} p(z_k|d_i, C)p(d_i|C) = \sum_{d_i \in C} \frac{p(z_k|d_i)}{N}$$



Medical Concept Similarity

- A vector representation of medical concepts for each corpus was created using the definition of
 - cf-idf (concept frequency-inverse document frequency)
 - cf-ipf (concept frequency-inverse patient frequency)



Note Type Similarity

- Clinical documents have various note types based on the event
 - e.g., admission, discharge, progression
- Among institutions
 - May have different note types
 - Same note type may contain heterogeneous topics
- Compare topic distributions of note types
 the topic q for the clinical note type. T is defined

 \succ the topic z_k for the clinical note type T is defined by

$$p(z_k|T) = \sum_{d_i \in T} \frac{p(z_k|d_i)}{N_T}$$

where N_T is the number of documents in the note type T

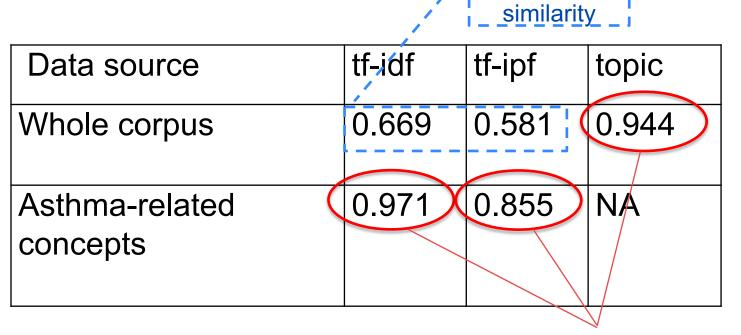


Case Study

- Between Mayo Clinic and Sanford Children's Hospital (SCH)
 - clinical documentation variations
 - performance of the NLP asthma ascertainment system
- EHR
 - Birth cohort
 - Mayo* GE-based vs. SCH EPIC



Similarities between Mayo and SCH



Message

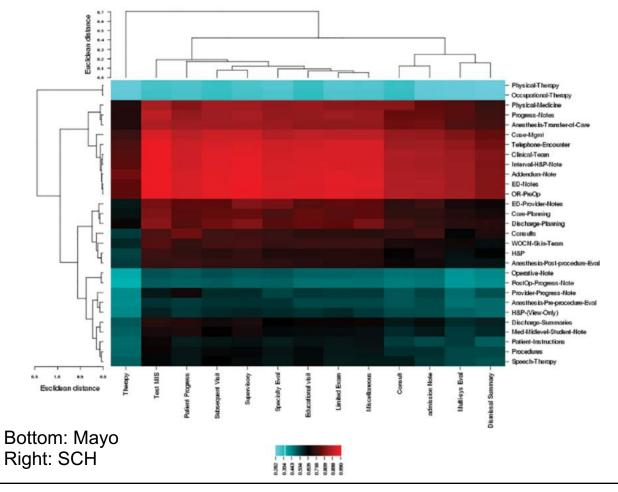
semantic similarity

word-level

- ✓ (Word level) Even though clinicians have heterogeneous clinical language that shows up in different EHR systems,
- ✓ (Concept level) Clinicians share common semantics to describe asthma episodes/events



A heat map of note type similarity (based on topics)



SCH "Telephone Encounter" <-> Mayo "Test MIS," "Supervisory," and "Miscellaneous"

SCH "Progress Note" <-> Mayo "Test MIS," "Supervisory," and "Limited Exam"

Clinical documentation variations and NLP system portability: a case study in asthma birth cohorts across institutions. J Am Med Inform Assoc. Published online November 30, 2017.



NLP Tool - Asthma Ascertainment

- Implements the predetermined asthma criteria (NLP-PAC)
 - based on presence/absence of asthma-related concepts

Patients were considered to have definite asthma if a physician had made a diagnosis of asthma and/or if each of the following three conditions were present, and they were considered to have probable asthma if only the first two conditions were present:

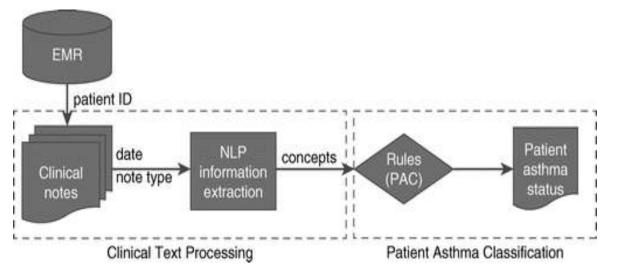
- 1. History of cough with wheezing, and/or dyspnea, OR history of cough and/or dyspnea plus wheezing on examination,
- 2. Substantial variability in symptoms from time to time or periods of weeks or more when symptoms were absent, and
- 3. Two or more of the following:
 - Sleep disturbance by nocturnal cough and wheeze
 - Nonsmoker (14 years or older)
 - Nasal polyps
 - Blood eosinophilia higher than 300/uL
 - Positive wheal and flare skin tests OR elevated serum IgE
 - History of hay fever or infantile eczema OR cough, dyspnea, and wheezing regularly on exposure to an antigen
 - Pulmonary function tests showing one FEV1 or FVC less than 70% predicted and another with at least 20% improvement to an FEV1 of higher than70% predicted OR methacholine challenge test showing 20% or greater decrease in FEV1
 - Favorable clinical response to bronchodilator

Clinical documentation variations and NLP system portability: a case study in asthma birth cohorts across institutions, J Am Med Inform Assoc. Published online November 30, 2017. doi:10.1093/jamia/ocx138



NLP-PAC

- Expert rule-based system
- Implemented into the MedTaggerIE
 - open source IE framework built under Apache UIMA

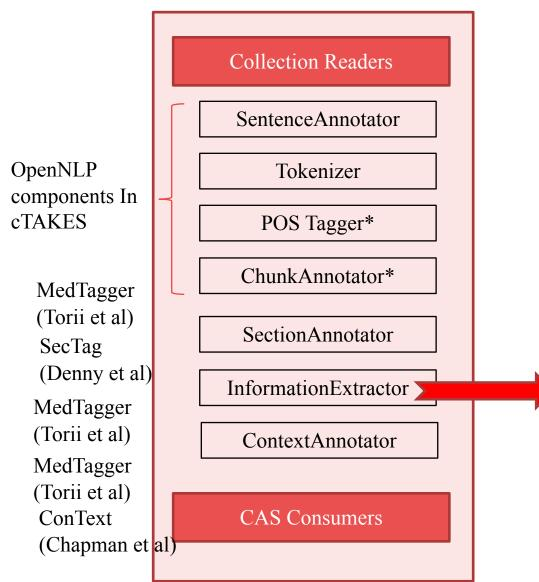


mcn|ASTHMA|2004****|PhD: C1:C2|<PhD>docname::2011 3::Asthma::#1 Asthma<C1>docname::2011 2::wheezing::Brief summary of clinical history and reason for ED eval:wheezing, respiratory distress and respiratory rate in the 90's.

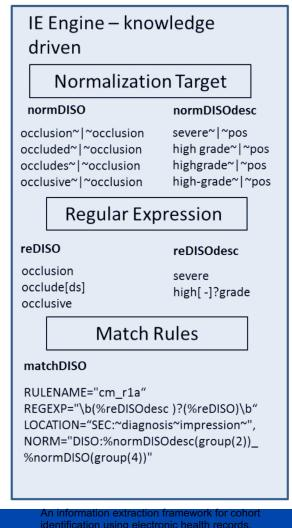
Application of a Natural Language Processing Algorithm to Asthma Ascertainment. An Automated Chart Review. Am J Respir Crit Care Med. 2017 Aug 15; 196 (4):430-437.



MedTagger



separates domain-specific NLP knowledge engineering from the generic NLP process





identification using electronic health records, AMIA Summits on Translational Science, 2013

MedTaggerIE

¹ · □ □ × ★ · 0 · 4 · #	
Package Explorer ¤ □ □]
🖻 😫 👘 🤨	្រៃ resources_regexp_reDiagAsthma.txt ន
	9 endogenous asthma
	10 infectious asthma
medtaggerieresources	11 reactive airways? disease
🗢 🗁 asthma	12 reactive airways? disorder
regexp	13 reactive airways? 14 recurrent bronchiolitis
✓ ≥ rules	15 spasmodic bronchitis
	16 spastic bronchitis
resources_rules_mat	17 exercise induced asthma
used_resources.txt	18 exercise-induced asthma
APE esthma_APE	resources rules matchrules.txt
🕨 🗁 asthma_API	
	1 RULENAME="cm_rDiagAsthma", REGEXP="\b(%reDiagAsthma)\b",LOCATION="NA",NORM="AS' 2 RULENAME="cm_rDiagBronchiolitis", REGEXP="\b(%reDiagBronchiolitis)\b",LOCATION=
asthma_Genentech	3//Ad-hoc: treat this the same as ASTHMA
🖻 🗁 breastbiopsy	4 RULENAME="cm_rDiagPossibleAsthma", REGEXP="\b(possible possibly suspicious lik
▷ 🗁 CI	5//added on 2016-3-22 asked by Dr Wi
	6 RULENAME="cm_rDiagHxOfAsthma", REGEXP="\b(history hx) of (%reDiagAsthma)\b", LO
▶ ⊵ Ipd	7 RULENAME="cm_rDiagPossibleBronchiolitis", REGEXP="\b(possible possibly suspici- 8 RULENAME="cm_rDiagBronchospasm", REGEXP="\b(%reDiagBronchospasm)\b", LOCATION="1
pad	9 RULENAME="cm_rDiagCOPD", REGEXP="\b(%reDiagCOPD)\b", LOCATION="NA", NORM="COPD"
🕨 🗁 pad Olson	10 RULENAME="cm rSSCough", REGEXP="\b(%reSSCough)\b", LOCATION="NA", NORM="COUGH"



NLP-PAC portability to SCH

1) Prototype NLP-PAC (stage 1)

- required adjustments to be able to run the Mayo NLP-PAC system on the SCH cohort
- deal with process variations eg) sentence parsing, section segmentation
- 2) Refined NLP-PAC (stage 2)
 - further reduces process variations and refine the algorithm

eg) note type to be excluded, assertion adjustment



NLP-PAC performance for asthma ascertainment

		Out-of-box	Refinement
Metrics	Мауо	SCH stage 1	SCH stage 2
	(N=497)	(prototype,	(refinement,
		N=298)	N=298)
sensitivity	0.972	0.840	0.920
specificity	0.957	0.924	0.964
PPV	0.905	0.788	0.896
NPV	0.988	0.945	0.973
F-score	0.937	0.813	0.908



NLP system portability

- Understand clinical documentation variations
- ✓ Out-of-box system produces considerably lower performance
 - deal with process variations to be technically operable
- ✓ Further refined system produced comparable performance (eg, negation sublanguage)



Summary

Right approach of clinical IE (Volume)

- need to understand strengths/weaknesses and nature of the problem
- EHR data are different among institutions (Variability)
 - exist various types of clinical documentation variations
- Document variations play different roles in assessing the NLP system application (Portability)
 - Need systematic adjustments to deal with the data heterogeneity and improve performance









Volume 25, Issue 3 March 2018

Clinical documentation variations and NLP system portability: a case study in asthma birth cohorts across institutions @

Sunghwan Sohn ™, Yanshan Wang, Chung-Il Wi, Elizabeth A Krusemark, Euijung Ryu, Mir H Ali, Young J Juhn, Hongfang Liu

Journal of the American Medical Informatics Association, Volume 25, Issue 3, March 2018, Pages 353–359, https://doi.org/10.1093/jamia/ocx138





Patient Cohort Retrieval using Electronic Health Records

Yanshan Wang

Research Associate Department of Health Sciences Research Mayo Clinic



Agenda

Introduction

Basic Concepts

 EHR, Phenotyping, Evidence-based Clinical Research, Knowledge Base, Common Data Model

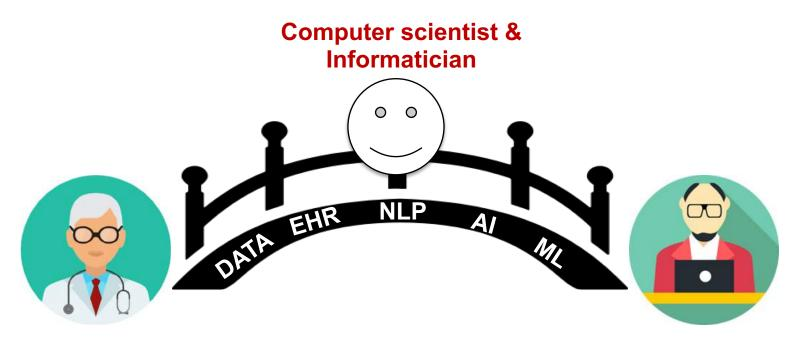
Patient Cohort Retrieval

- NLP Approaches for Cohort Retrieval
 - Medical Concept Embedding
 - Information Retrieval
 - Deep Patient Representation
- Case Study: clinical trials eligibility screening for gastroesophageal reflux disease (GERD)



Introduction

• What do we do?



• How can you contact me?

- Email: wang.yanshan@mayo.edu
- LinkedIn, Twitter (yanshan_wang)



Why take this tutorial?

- Patient cohort retrieval is still labor expensive today.
- Most information is embedded in unstructured EHRs.
- Natural language processing is underutilized for cohort retrieval.



Goal of this tutorial

- To get an understanding of basic concepts about cohort retrieval in clinical domain.
- To connect NLP theory with clinical knowledge.
- To get an introduction into clinical use cases of cohort retrieval.



Suggested reading

Books

Edward H. Shortliffe James J. Cimino Editors

Biomedical Informatics

Computer Applications in Health Care and Biomedicine

Fourth Edition

Springer

William Hersh

Information Retrieval

A Health and Biomedical Perspective



Third Edition HEALTH INFORMATICS SERIES



Suggested reading

• Papers

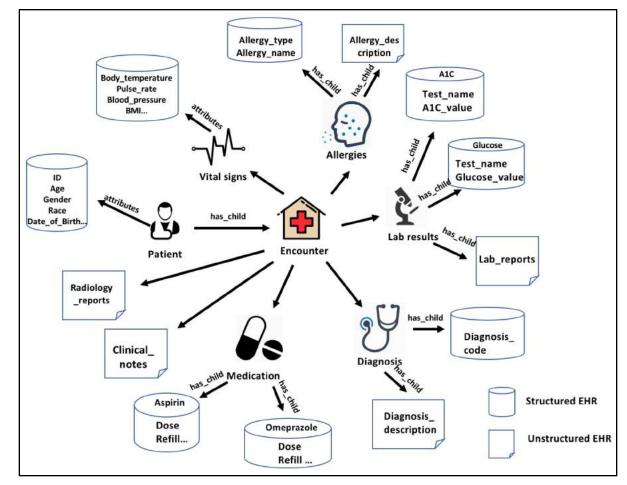
- <u>A review of approaches to identifying patient phenotype</u> <u>cohorts using electronic health records</u>. Shivade et al. 2013.
- <u>Case-based reasoning using electronic health records</u> <u>efficiently identifies eligible patients for clinical trials</u>. Miotto et al. 2015.
- <u>A survey of practices for the use of electronic health</u> records to support research recruitment. Obeid et al. 2017.
- <u>Clinical information extraction applications: a literature</u> <u>review</u>. Wang et al. 2018
- <u>Using clinical natural language processing for health</u> outcomes research: Overview and actionable suggestions for future advances. Velupillai et al. 2018.



- Electronic Health Record
- Phenotyping
- Evidence-based clinical research
- Knowledge bases
- Common Data Model



Electronic Health Record





Phenotyping

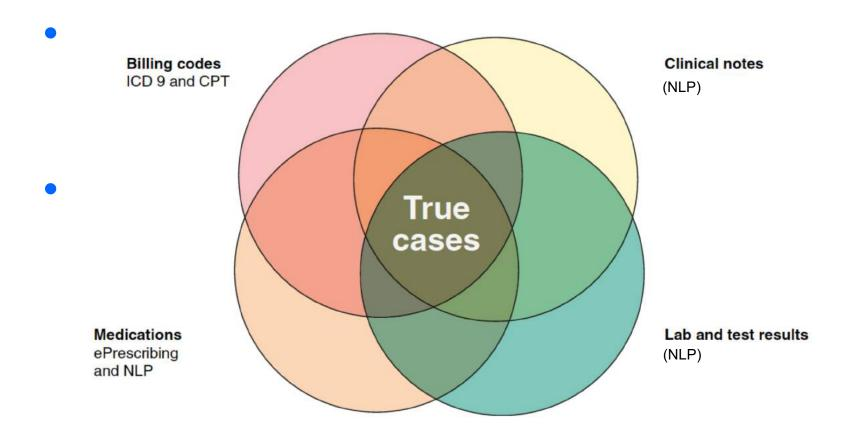
- The phenotype (as opposed to genotype, which is the set of genes in our DNA responsible for a particular trait) is the physical expression, or characteristics, of that trait.
- Phenotyping is the practice of developing algorithms designed to identify specific phenomic traits within an individual¹.

Digital phenotyping using EHRs

- Traditionally, clinical studies often use self-report questionnaires or clinical staff to obtain phenotypes from patients. (slow, expensive, could not scale).
- EHR data come in both structured and unstructured formats, and the use of both types of information can be essential for creating accurate phenotypes².

 eMERGE network.
 Wei, W. Q., & Denny, J. C. (2015). Extracting research-quality phenotypes from electronic health records to support precision medicine. Genome medicine, 7(1), 41.







Evidence-based clinical research

Observational studies

- Types of studies in epidemiology, such as the <u>cohort study</u> and the <u>case-control study</u>.
- The investigators retrospectively assess associations between the treatments given to participants and their health status.

Randomized control trials

 Clinical trials are prospective biomedical or behavioral research studies on <u>human participants</u> that are designed to answer specific questions about biomedical or behavioral interventions including new treatments, such as novel vaccines, drugs, and medical devices.



Cohort/Eligibility Criteria

- Inclusion criteria
- Exclusion criteria

Criteria

Inclusion Criteria:

- Alzheimer's disease (CDR 0.5, 1, & 2)
- · Active study partner
- BMI > 21
- · English speaking

Exclusion Criteria:

- BMI < 21
- Consume greater than 14 drinks of alcohol per week
- Insulin Dependent Diabetes Mellitus
- Diagnosis of active cancer
- Myocardial infarction or symptoms of coronary artery disease (e.g. angina) in last year

clinicaltrials.gov



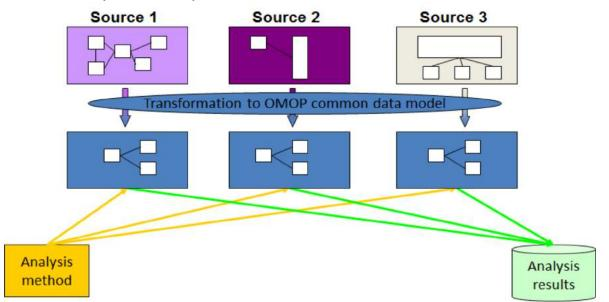
Knowledge Bases

- UMLS (Unified Medical Language System) (including the Metathesaurus, Semantic Network, the Specialist Lexicon)
 - Used as a knowledge base and resource for a lexicon. Metathesaurus provides the medical concept identifiers. Semantic Network specifies the semantic categories for the medical concepts.
- SNOMED-CT
 - Standardized vocabulary of clinical terminology.
- LOINC
 - Standardized vocabulary for identifying health measurements, observations, and documents.
- MeSH
 - NLM controlled vocabulary thesaurus used for indexing articles for PubMed articles.
- MedDRA
 - Terminologies specific to adverse event.
- RxNorm
 - Terminologies specific to medications



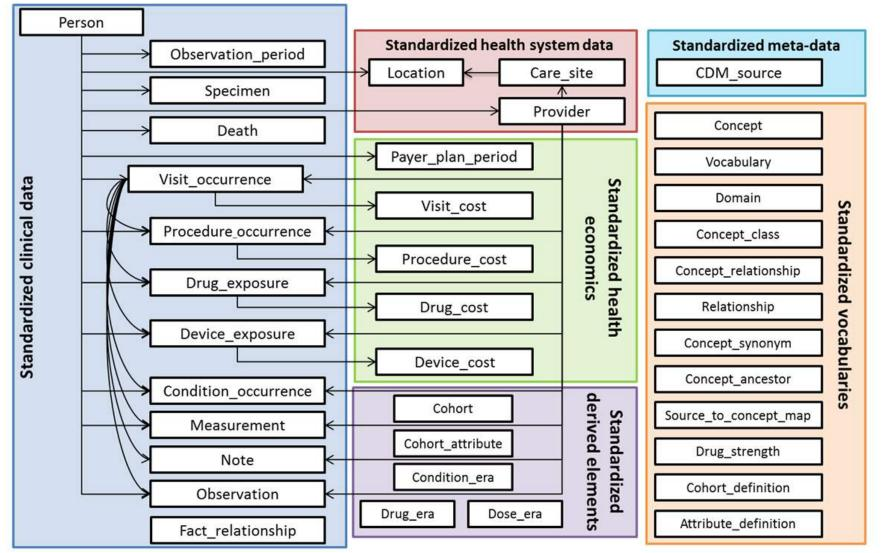
Common Data Model

- Common Data Model (CDM) is a specification that describes how data from multiple sources (e.g., multiple EHR systems) can be combined. Many CDMs use a relational database.
- Observational Medical Outcomes Partnership (OMOP) CDM by Observational Health Data Sciences and Informatics (OHDSI)





OMOP CDM v. 5.0



Source: https://www.ohdsi.org/data-standardization/the-common-data-model/



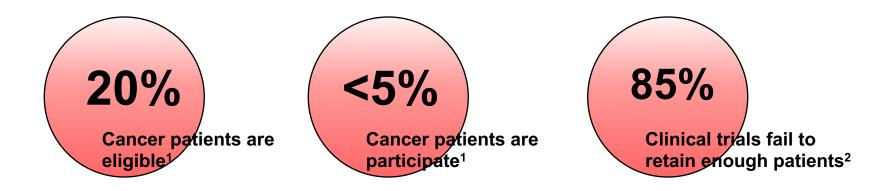
Patient Cohort Retrieval for Clinical Trials using NLP



Clinical Trials Eligibility Screening and Recruitment

Clinical trials recruitment

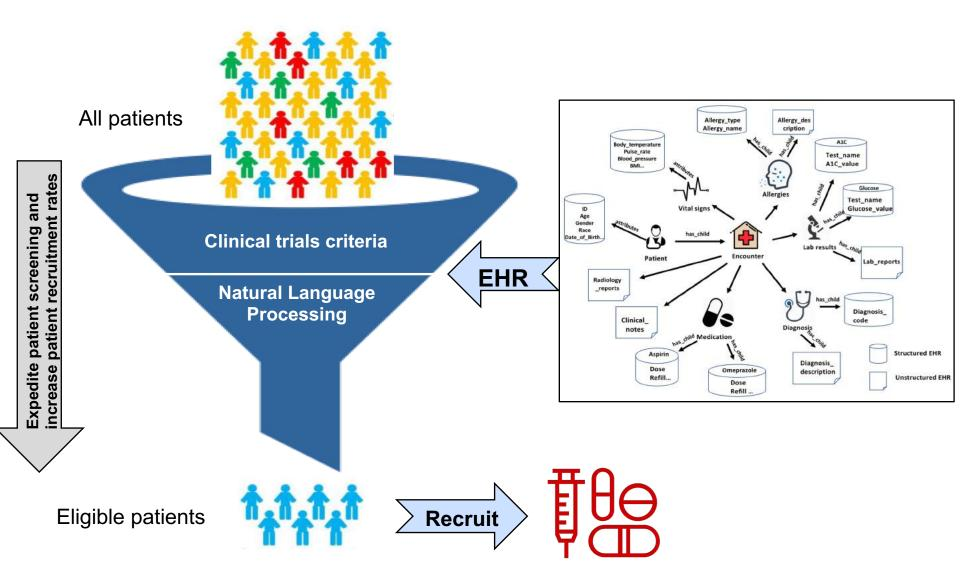
 Randomized clinical trials are fundamental to the advancement of medicine. However, patient recruitment for clinical trials remains the biggest barrier to clinical and translational research.



 Haddad TC, Helgeson J, Pomerleau K, Makey M, Lombardo P, Coverdill S, Urman A, Rammage M, Goetz MP, LaRusso N. Impact of a cognitive computing clinical trial matching system in an ambulatory oncology practice. American Society of Clinical Oncology; 2018.
 Cote DN. Minimizing Trial Costs by Accelerating and Improving Enrollment and Retention. Global Clinical Trials for Alzheimer's Disease: Elsevier; 2014. p. 197-

^{215.}





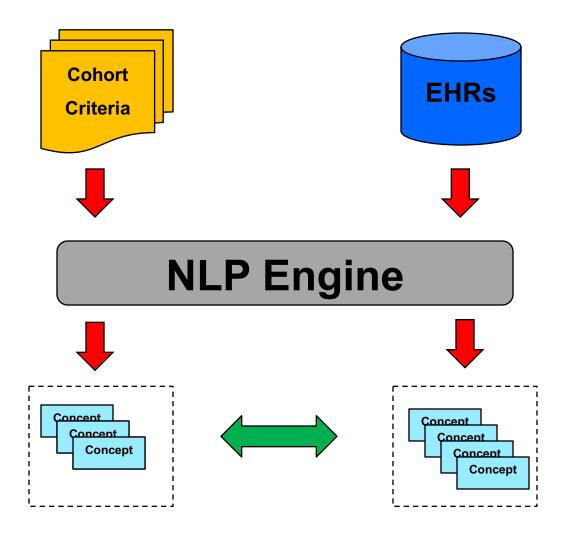


NLP Approaches for Cohort Retrieval

- Medical Concept Embedding
- Information Retrieval
- Deep Patient Representation

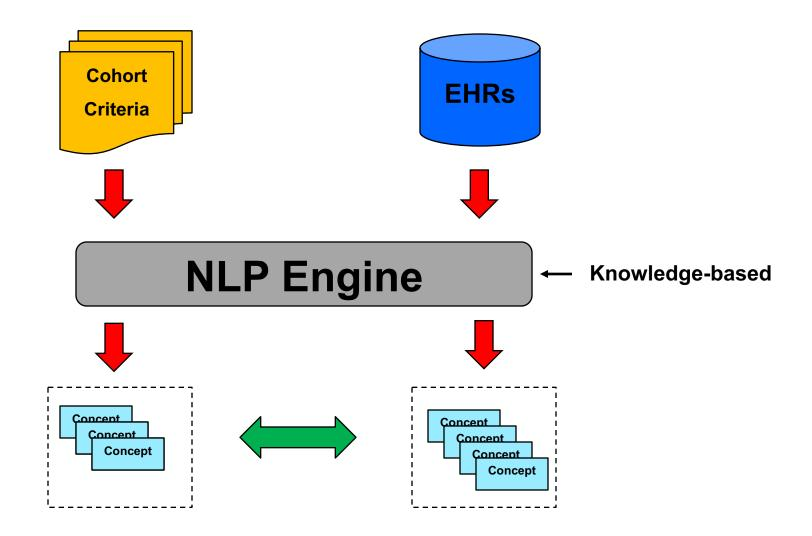


Medical Concept Embedding





Medical Concept Embedding





Medical Concept Extraction and Representation

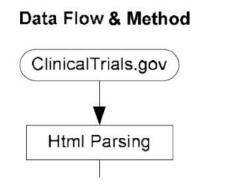
- Luo, Zhihui, et al. "<u>Corpus-based approach</u> to creating a semantic lexicon for clinical research eligibility criteria from UMLS." Summit on Translational Bioinformatics 2010 (2010): 26.
- Weng, Chunhua, et al. "<u>EliXR: an approach</u> to eligibility criteria extraction and <u>representation.</u>" Journal of the American Medical Informatics Association 18.Supplement_1 (2011): i116-i124.



Semantic Lexicon Extraction

UMLS-based lexicon discovery from text

• Retrieved 10,000 eligibility criteria sentences from clinicaltrials.gov.



Knowledge Resources

Stage 1: Corpus Development

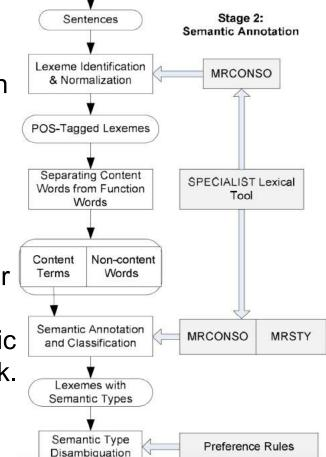


UMLS-based lexicon discovery from text

 Processed the corpus to identify UMLS-recognizable semantic units that matched the medical concepts in the MRCONSO table of the Metathesaurus of UMLS.

MAYO CLINIC

- Used the Stanford tagger and the Penn Treebank tag set for part-ofspeech (POS) tagging. All words tagged as nouns, verbs, adjectives or adverbs were considered content words, which potentially had semantic types in the UMLS Semantic Network.
- Used MRSTY table of the Metathesaurus and rules to find semantic terms.



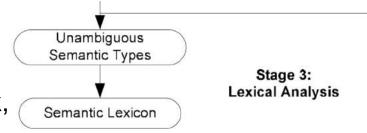
Luo, Zhihui, et al. "Corpus-based approach to creating a semantic lexicon for clinical research eligibility criteria from UMLS." Summit on Translational Bioinformatics 2010 (2010): 26.



Semantic Lexicon Extraction

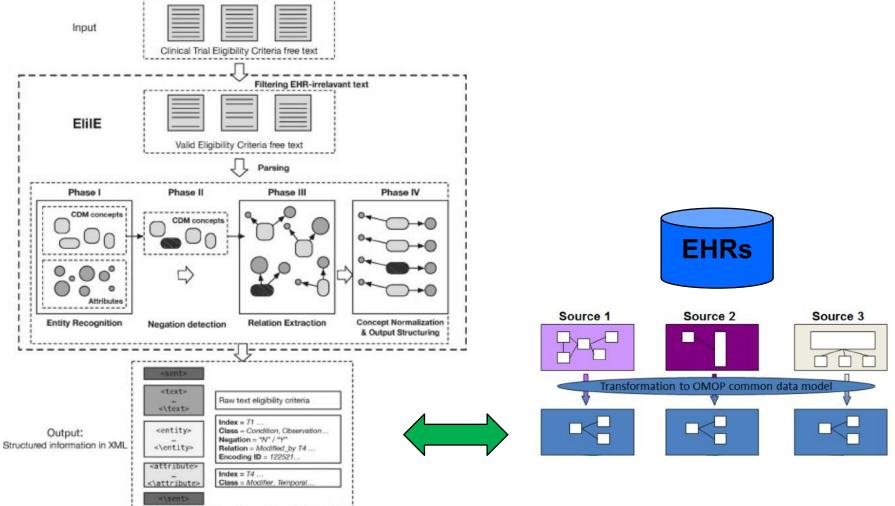
UMLS-based lexicon discovery from text

 Investigated the coverage of the sample corpus provided by annotation procedure, using the Metathesaurus, Semantic Network, and preference rules.





MAYO CLINIC



Kang, Tian, et al. "ElilE: An open-source information extraction system for clinical trial eligibility criteria." Journal of the American Medical Informatics Association 24.6 (2017): 1062-1071.



Limitations of Concept Embedding

- Accuracy of medical concept extraction
- Extensive annotation efforts
- Generalizability/Portability



Deep Patient Representation

- Miotto, Riccardo, et al. "<u>Deep patient: an unsupervised representation to predict the future of patients from the electronic health records</u>." Scientific reports 6 (2016): 26094.
- Rajkomar, Alvin, et al. "<u>Scalable and</u> <u>accurate deep learning with electronic</u> <u>health records.</u>" NPJ Digital Medicine 1.1 (2018): 18.

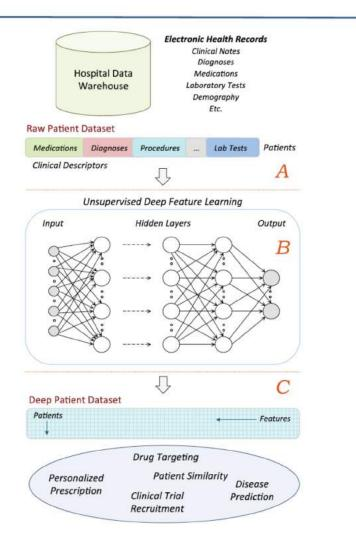


Deep Patient: Overall Framework

EHRs are extracted from the clinical data warehouse and are aggregated by patient

Unsupervised deep feature learning to derive the patient representations

Predict patient future events from the deep representations





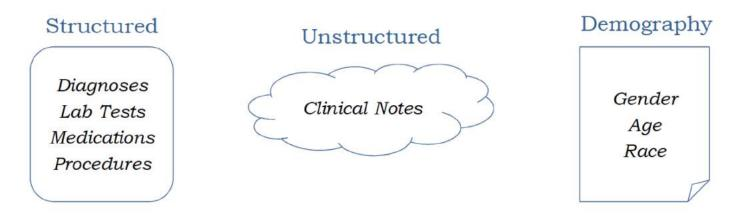
Deep Patient: Learning

- Multi-layer neural network
 - ✓ each layer of the network produces a higher-level representation of the observed patterns, based on the data it receives as input from the layer below, by optimizing a local unsupervised criterion
- Hierarchically combine the clinical descriptors into a more compact, non-redundant and unified representation through a sequence of non-linear transformations



Deep Patient: Data Processing

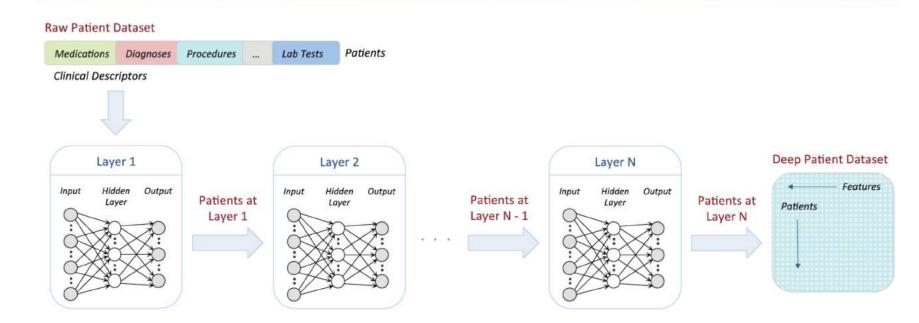
• Patients data available in the data warehouse



- Normalize the clinically relevant phenotypes
 - ✓ group together the similar concepts in the same clinical category to reduce information dispersion
- Aggregate data by patients in a vector form
 - ✓ bag of phenotypes



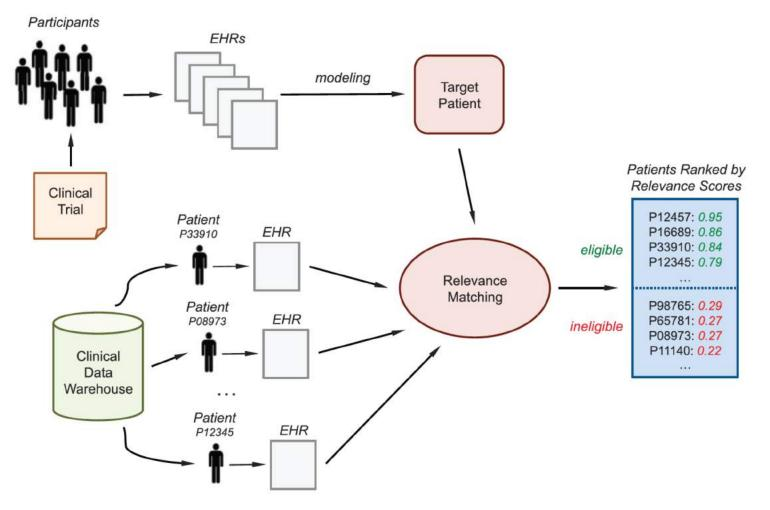
Deep Patient: Architecture



- The first layer receives as input the EHR bag of phenotypes
- Every intermediate level is fed with the output of the previous layer
- The last layer outputs the Deep Patient representations



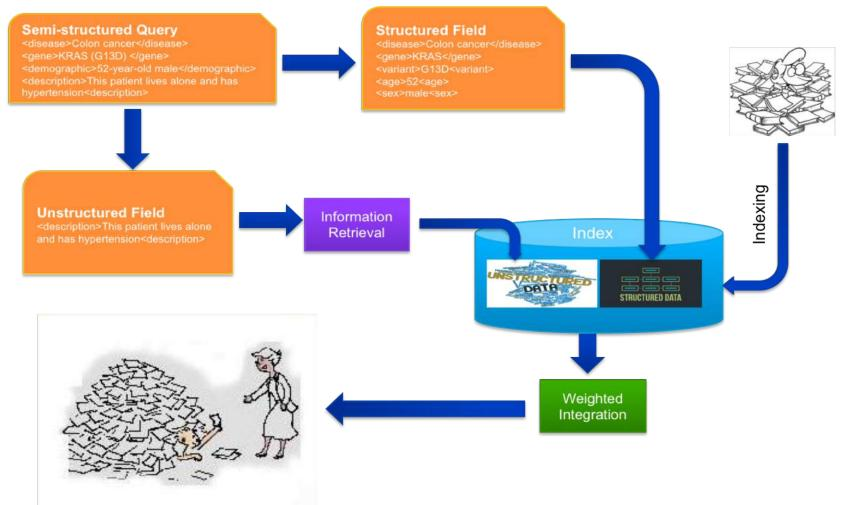
Deep Patient Representation for Cohort Retrieval



Miotto, Riccardo, and Chunhua Weng. "Case-based reasoning using electronic health records efficiently identifies eligible patients for clinical trials." Journal of the American Medical Informatics Association 22.e1 (2015): e141-e150.



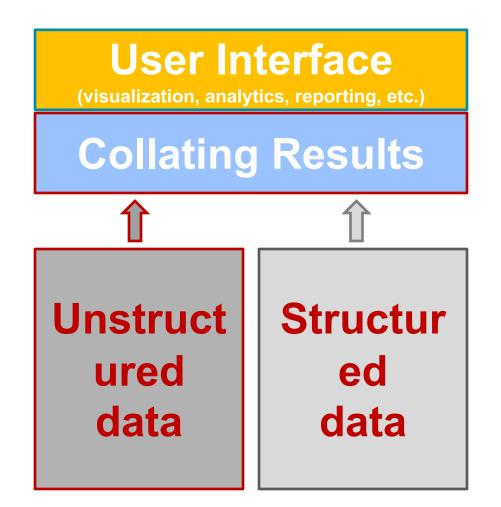
Information Retrieval for Cohort Retrieval



Wang et al. "Test Collections for EHR-based Clinical Information Retrieval." JAMIA Open. In press.

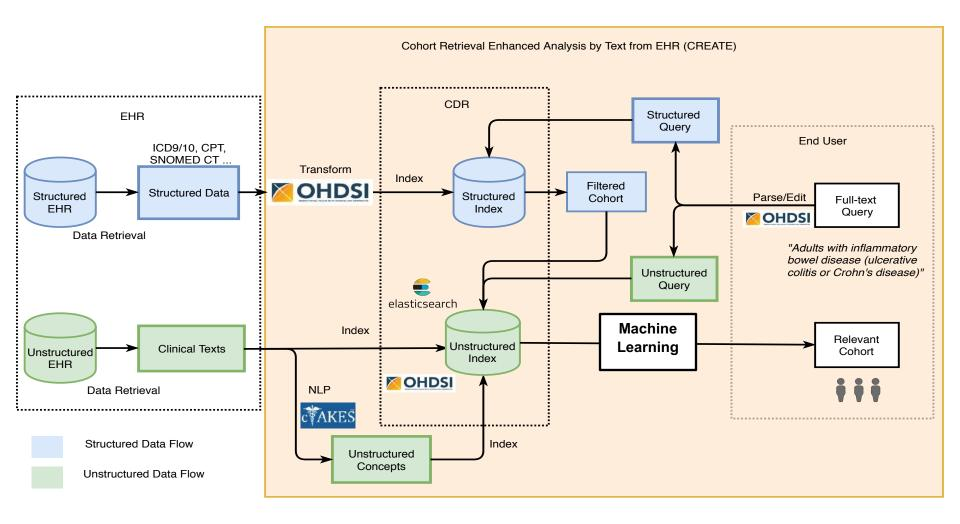


IR Tool for Cohort Retrieval





IR for Cohort Retrieval Prototype: CREATE



Liu, Sijia, et al. "CREATE: Cohort Retrieval Enhanced by Analysis of Text from Electronic Health Records using OMOP Common Data Model." arXiv preprint arXiv:1901.07601 (2019).

Start a New Search		
Text Adults with inflammatory bowel disease (ulcerative colitis or Crohn's disease), who have not had surgery of the intestine excision, asignity! Structured Data OHDSI CDM Objects	tines, rectum, or anus entailing	

Query Editor ×		Query Editor ×				
Text Structured Data	OHDSI CDM Objects	Text Structured Data OHDSI CDM Objects				
Syntax	Demographics					
Reference Boolean Logic	Must date_of_birth #R(1999-12-31) + -	condition_occurrence_OHDSI_text: Ulcerative colitis				
		condition_occurrence_raw: ulcerative colitis				
$(X \text{ OR } Y \text{ OR } Z) \Rightarrow [x, y, z]$ At least N of x,y,z \Rightarrow [x, y, z]^N		condition_occurrence_tui: T047				
Ranges	Encounter	condition_occurrence_SNOMEDCT_US_code: 64766004				
Range x to y, inclusive → R[x,		condition_occurrence_cui: C0009324				
y] Range x to y, exclusive \Rightarrow R(x,	Add new clause	end: 58				
Hange x to y, exclusive \Rightarrow H(x, y)		condition_occurrence_OHDSI_code: 81893				
$? > x \Rightarrow R(x_i)$ $? >= x \Rightarrow R(x_i)$	LabTest	begin: 40				
? < x ⇒ R(,x) ? <= x ⇒ R(,x] Dates		condition_occurrence_SNOMEDCT_US_text: Ulcerative Colitis				
	Add new clause	condition_occurrence_OHDSI_text: Crohn's disease				
Can be Represented Via		condition_occurrence_raw: Crohn's				
(YYYY-MM-DD) including the parentheses Can be used with range and boolean syntax	Diagnosis	condition_occurrence_tul: T047				
	Must \$ diagnosis_ICD9_code \$ [556, 556.0, 556.1, 556. + -	condition_occurrence_SNOMEDCT_US_code: 34000006				
		condition_occurrence_cul: C0010346				
		end: 69				
	Procedure	condition_occurrence_OHDSI_code: 201606				
		begin: 62				
	Must Not \$ procedure_CPT_code \$ 44140, 44141, 44143, • + -	condition_occurrence_SNOMEDCT_US_text: Crohn Disease				
Hide Query Syntax Reference		Reset from Text Query Add CDM Object -				
		Submit				

MAYO CLINIC

Case Study: clinical trials eligibility screening for gastroesophageal reflux disease (GERD)

Identify a cohort of patients with and without chronic reflux using the definitions spelled out below. We wish to test people with and without chronic reflux as our working hypothesis is that the prevalence of Barrett's esophagus is comparable between those with and without chronic reflux.

Inclusion criteria :

1. Age greater than 50 years.

2. Gastroesophageal reflux disease. This can be defined using ICD 9 or ICD 10 cords. Additional criteria which could be used to define GERD broadly are chronic (> 3 mo) use of a proton pump inhibitor (drug names include omeprazole, esomeprazole, pantoprazole, rabeprazole, dexlansoprazole, lansoprazole) or a H2 receptor blocker (ranitidine, famotidine, cimetidine). Prior endoscopic diagnosis of erosive esophagitis can also be used to make a diagnosis of GERD.

- 3. Male gender
- 4. Obesity defined as body mass index greater than equal to 30. This is a surrogate marker for central obesity.
- 5. Current or previous history of smoking
- 6. Family history of esophageal adenocarcinoma/cancer or Barrett's esophagus

Exclusion criteria

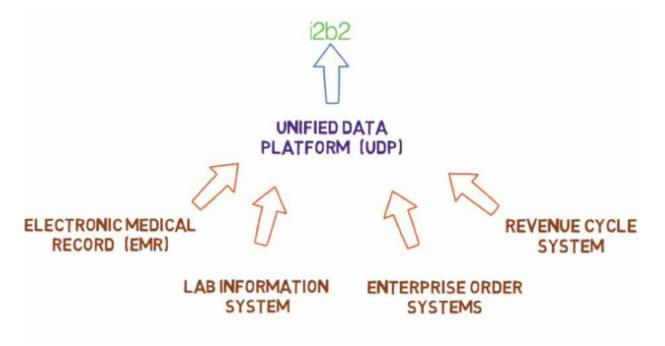
1. Previous history of esophageal adenocarcinoma/cancer or Barrett's esophagus, previous history of endoscopic ablation for Barrett's esophagus.

- 2. Previous history of esophageal squamous cancer or squamous dysplasia.
- 3. Treatment with oral anticoagulation including warfarin/Coumadin.
- 4. History of cirrhosis or esophageal varices
- 5. History of Barrett's esophagus : this can be defined with ICD 9/10 codes.
- 6. History of endoscopy (will need to use a procedure code for EGD) in the last 5 years.



i2b2 (informatics for integrating biology and bedside)

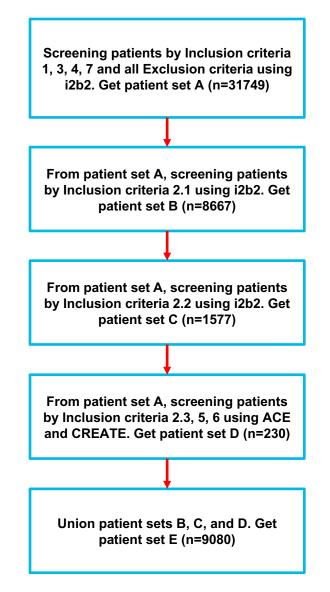
- Using ontology knowledge bases to represent EHR data.
- Standardized EHR data designed for multisite research and population health research.





Criteria		ICD 9	ICD 10	CPT 4	Medication	Addressed by I2B2	Addressed by ACE
Inclusion			•	•	•	•	
1. Age greater than 50 years.						Yes	
2. Gastroesophageal reflux disease (any of 2.1, 2.2, 2.3)	2.1 Gastroesophageal reflux disease defined by Dx	530.81	K21.9			Yes	
	2.2 Gastroesophageal reflux disease defined by drug, duration of use >= 3 months over the last 5 years				omeprazole, esomeprazole, pantoprazole, rabeprazole, dexlansoprazole, lansoprazole, ranitidine, famotidine, cimetidine	(duration of use >= 3 months?)	
	2.3 Gastroesophageal reflux disease defined by prior endoscopic diagnosis of erosive esophagitis	530.19	K21.0	Not able to find specific code for esophagitis		No	No
3. Male gender						Yes	
to 30.	nass index greater than equal					Yes	
5. Current or previous history of smoking						No	Partially
6. Family history of esophag or Barrett's esophagus	eal adenocarcinoma/cancer					No	Partially
7. Caucasian						Yes	
Exclusion					-		
1. Previous history of esophageal adenocarcinoma/cancer		150.9	C15.9			Yes	
2. previous history of endoso esophagus.				43229, 43270 43228 43258		Yes	
3. Previous history of esoph (included in 1)		150.9	C15.9			Yes	
4. Previous history of esopha		622.10	N87.9			Yes	
5. Current Treatment (drug) v warfarin	vith oral anticoagulation -				warfarin	Yes	
6. Current Treatment (drug) v Coumadin. (included in 5)	vith oral anticoagulation -				Coumadin	Yes	
7. History of cirrhosis		571.5	K74.60			Yes	
8. History of esophageal varie	ces	456.20	185.00			Yes	
9. History of Barrett's esopha		530.85	K22.7 K22.710 K22.711 K22.719			Yes	
10. History of endoscopy in the last 5 years				43235-43270		Yes	











Clinical NLP: Challenges and Opportunities











- HIPPA: the Health Insurance Portability & Accountability Act of 1996 public law
 - To ensure the privacy of Americans' personal health records by protecting the security and confidentiality of health care information – an Individual's Protected Health Information (PHI).



PHI

- Name_
- Postal addresses
- All elements of dates except year
- Telephone number
- Fax number
- Email address
- URL address
- IP addresses
- Social security number
- Account numbers
- License numbers

- Medical record number
- Health plan beneficiary number
- Device identifiers and their serial numbers
- Vehicle identifiers and serial number
- Biometric identifiers (finger and voice prints)
- Full face photos and other comparable images
- Any other unique identifying number, code, or characteristic



Is it true?





Public Corpora

Challenges Data

- i2b2 NLP Challenges data
- OHNLP Challenge data
- TREC 2011 and 2012 Medical Records track

• MIMIC II

> 40,000 de-identified intensive care unit stays

Mtsamples

publicly available transcribed medical reports

THYME corpus

de-identified clinical, pathology, and radiology records

Wang, Yanshan, et al. "Clinical information extraction applications: a literature review." Journal of biomedical informatics 77 (2018): 34-49.



Public Corpora

Challenges Data

- i2b2 NLP Change data *Available* Challenge data
 TRE Under a Data Use Agreement
 > 40,000 de-identified Intel Use Agreement
- - publicly available transcribed medical reports
- THYME corpus
 - de-identified clinical, pathology, and radiology records

Wang, Yanshan, et al. "Clinical information extraction applications: a literature review." Journal of biomedical informatics 77 (2018): 34-49.



Interpretation of Machine/Deep Learning



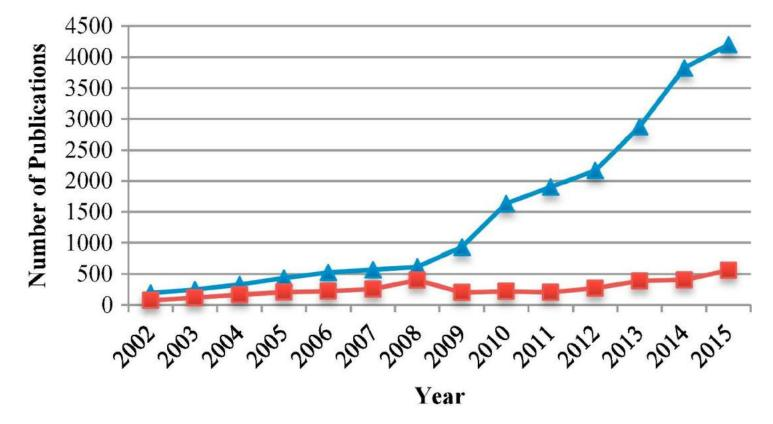
Why false positive?? Why false negative??







NLP is Still Under-utilized



The number of natural language processing (NLP)-related articles compared to the number of electronic health record (EHR) PubMed articles from 2002 through 2015.

Source: Wang, Yanshan, et al. "Clinical information extraction applications: a literature review." Journal of biomedical informatics 77 (2018): 34-49.



Thank you!

- Yanshan Wang
 - wang.yanshan@mayo.edu
- Ahmad P. Tafti
 - <u>tafti.ahmad@mayo.edu</u>
- Sunghwan Sohn
 - Sohn.sughwan@mayo.edu
- Rui Zhang
 - zhan1386@umn.edu