Word Sense Disambiguation Incorporating Lexical and Structural Semantic Information

Takaaki Tanaka[†] Francis Bond[◊] Timothy Baldwin[♠] Sanae Fujita[†] Chikara Hashimoto[♣]

[†] {takaaki, sanae}@cslab.kecl.ntt.co.jp $^{\Diamond}$ bond@nict.go.jp

tim@csse.unimelb.edu.au * ch@yz.yamagata-u.ac.jp

[†] NTT Communication Science Laboratories, Nippon Telegraph and Telephone Corporation [♦] National Institute of Information and Communications Technology

The University of Melbourne * Yamagata University

Abstract

We present results that show that incorporating lexical and structural semantic information is effective for word sense disambiguation. We evaluated the method by using precise information from a large treebank and an ontology automatically created from dictionary sentences. Exploiting rich semantic and structural information improves precision 2–3%. The most gains are seen with verbs, with an improvement of 5.7% over a model using only bag of words and n-gram features.

1 Introduction

Recently, significant improvements have been made in combining symbolic and statistical approaches to various natural language processing tasks. In parsing, for example, symbolic grammars are being combined with stochastic models (Riezler et al., 2002; Oepen et al., 2002; Malouf and van Noord, 2004). Statistical techniques have also been shown to be useful for word sense disambiguation (Stevenson, 2003). However, to date, there have been few combinations of sense information together with symbolic grammars and statistical models. Klein and Manning (2003) show that much of the gain in statistical parsing using lexicalized models comes from the use of a small set of function words. Features based on general relations provide little improvement, presumably because the data is too sparse: in the Penn treebank normally used to train and test statistical parsers stocks and skyrocket never appear together. They note that this should motivate the use of similarity and/or class based approaches:

the superordinate concepts *capital* (\supset *stocks*) and *move upward* (\supset *sky rocket*) frequently appear together. However, there has been little success in this area to date. For example, Xiong et al. (2005) use semantic knowledge to parse Chinese, but gain only a marginal improvement. Focusing on WSD, Stevenson (2003) and others have shown that the use of syntactic information (predicate-argument relations) improve the quality of word sense disambiguation (WSD). McCarthy and Carroll (2003) have shown the effectiveness of the selectional preference information for WSD. However, there is still little work on combining WSD and parse selection.

We hypothesize that one of the reasons for the lack of success is that there has been no resource annotated with both syntactic (or structural semantic information) and lexical semantic information. For English, there is the SemCor corpus (Fellbaum, 1998) which is annotated with parse trees and Word-Net senses, but it is fairly small, and does not explicitly include any structural semantic information. Therefore, we decided to construct and use a treebank with both syntactic information (e.g. HPSG parses) and lexical semantic information (e.g. sense tags): the Hinoki treebank (Bond et al., 2004). This can be used to train word sense disambiguation and parse ranking models using both syntactic and lexical semantic features. In this paper, we discuss only word sense disambiguation. Parse ranking is discussed in Fujita et al. (2007).

2 The Hinoki Corpus

The Hinoki corpus consists of the Lexeed Semantic Database of Japanese (Kasahara et al., 2004) and corpora annotated with syntactic and semantic information.

2.1 Lexeed

Lexeed is a database built from on a dictionary, which defines word senses used in the Hinoki corpus and has around 49,000 dictionary definition sentences and 46,000 example sentences which are syntactically and semantically annotated. Lexeed consists of all words with a familiarity greater than or equal to five on a scale of one to seven. This gives a fundamental vocabulary of 28,000 words, divided into 46,347 different senses. Each sense has a definition sentence and example sentence written using only these 28,000 familiar words (and some function words). Many senses have more than one sentence in the definition: there are 75,000 defining sentences in all.

A (simplified) example of the entry for 運転手 untenshu "chauffeur" is given in Figure 1. Each word contains the word itself, its part of speech (POS) and lexical type(s) in the grammar, and the familiarity score. Each sense then contains definition and example sentences, links to other senses in the lexicon (such as hypernym), and links to other resources, such as the Goi-Taikei (Ikehara et al., 1997) and WordNet (Fellbaum, 1998). Each content word in the definition and example sentences is annotated with sense tags from the same lexicon.

2.2 Lexical Semantics Annotation

Each word was annotated by five annotators. We use the majority choice in case of disagreements (Tanaka et al., 2006). Inter-annotator agreements among the five annotators range from 78.7% to 83.3%: the lowest agreement is for the Lexeed definition sentences and the highest is for Kyoto corpus (newspaper text). These agreements reflect the difficulties in disambiguating word sense over each corpus and can be considered as the upper bound of precision for WSD.

Table 1 shows the distribution of word senses according to the word familiarity in Lexeed.

| | | Poly- | | #Mono- | |
|-------|----------------|--------|-----|--------------|--|
| Fam | # Words | semous | #WS | semous(%) | |
| 6.5 - | 368 | 182 | 4.0 | 186 (50.5) | |
| 6.0 - | 4,445 | 1,902 | 3.4 | 2,543 (57.2) | |
| 5.5 - | 9,814 | 3,502 | 2.7 | 6,312 (64.3) | |
| 5.0 - | 11,430 | 3,457 | 2.5 | 7,973 (69.8) | |

Table 1: Word Senses in Lexeed

2.3 Ontology

The Hinoki corpus comes with an ontology semiautomatically constructed from the parse results of definitions in Lexeed (Nichols and Bond, 2005). The ontology includes more than 80 thousand relationships between word senses, e.g. synonym, hypernym, abbreviation, etc. The hypernym relation for $\overline{\mu} \ensuremath{\mathbb{F}} \ensuremath{\mathbb{F}} untenshu$ "chauffeur" is shown in Figure 1. Hypernym or synonym relations exist for almost all content words.

2.4 Thesaurus

As part of the ontology verification, all nominal and most verbal word senses in Lexeed were linked to semantic classes in the Japanese thesaurus, Nihongo Goi-Taikei (Ikehara et al., 1997). These were then hand verified. Goi-Taikei has about 400,000 words including proper nouns, most nouns are classified into about 2,700 semantic classes. These semantic classes are arranged in a hierarchical structure (11 levels). The Goi-Taikei Semantic Class for $\mathbbmm{x} = untenshu$ "chauffeur" is shown in Figure 1: $\langle C292:driver \rangle$ at level 9 which is subordinate to $\langle C4:person \rangle$.

2.5 Syntactic and Structural Semantics Annotation

Syntactic annotation is done by selecting the best parse (or parses) from the full analyses derived by a broad-coverage precision grammar. The grammar is an HPSG implementation (JACY: Siegel and Bender, 2002), which provides a high level of detail, marking not only dependency and constituent structure but also detailed semantic relations. As the grammar is based on a monostratal theory of grammar (HPSG: Pollard and Sag, 1994) it is possible to simultaneously annotate syntactic and semantic structure without overburdening the annotator. Using a grammar enforces treebank consistency — all sentences annotated are guaranteed to have well-

| INDEX | 運転手 untensh | <i>ш</i>] |
|-------------|-----------------|---|
| POS | noun | |
| LEX-TYPE | noun-lex | |
| FAMILIARITY | 6.2 [1−7] (≥ 5) | |
| | DEFINITION | $\begin{bmatrix} 電車_1 や 自動車_1 を 運転_1 する 人_4 a person who drives trains and cars \end{bmatrix}$ |
| Sense 1 | Example | $\begin{bmatrix} 大き <_5 なったら電車1 の運転手1 に成る6 のが夢3 です。 \\ I dream of growing up and becoming a train driver \end{bmatrix}$ |
| | Hypernym | 人4 <i>hito</i> "person" |
| | SEM. CLASS | $(292:driver) (\subset (4:person))$ |
| | WORDNET | motorman ₁ |

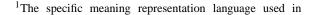
Figure 1: Dictionary Entry for 運転手1 untenshu "chauffeur"

formed parses. The flip side to this is that any sentences which the parser cannot parse remain unannotated, at least unless we were to fall back on full manual mark-up of their analyses. The actual annotation process uses the same tools as the Redwoods treebank of English (Oepen et al., 2002).

There were 4 parses for the definition sentence shown in Figure 1. The correct parse, shown as a phrase structure tree, is shown in Figure 2. The two sources of ambiguity are the conjunction and the relative clause. The parser also allows the conjunction to join to 雷重 densha and 人 hito. In Japanese, relative clauses can have gapped and non-gapped readings. In the gapped reading (selected here), 人 hito is the subject of 運転 unten "drive". In the nongapped reading there is some underspecified relation between the thing and the verb phrase. This is similar to the difference in the two readings of the day *he knew* in English: "the day that he knew about" (gapped) vs "the day on which he knew (something)" (non-gapped). Such semantic ambiguity is resolved by selecting the correct derivation tree that includes the applied rules in building the tree.

The parse results can be automatically given by the HPSG parser PET (Callmeier, 2000) with the Japanese grammar JACY. The current parse ranking model has an accuracy of 70%: the correct tree is ranked first 70% of the time (for Lexeed definition sentences) (Fujita et al., 2007).

The full parse is an HPSG sign, containing both syntactic and semantic information. A view of the semantic information is given in Figure 3^1 .



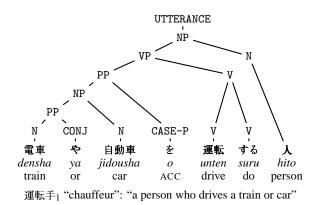


Figure 2: Syntactic View of the Definition of 運転 手1 *untenshu* "chauffeur"

The semantic view shows some ambiguity has been resolved that is not visible in the purely syntactic view.

The semantic view can be further simplified into a dependency representation, further abstracting away from quantification, as shown in Figure 4. One of the advantages of the HPSG sign is that it contains all this information, making it possible to extract the particular view needed. In order to make linking to other resources (such as the sense annotation) easier, predicates are labeled with pointers back to their position in the original surface string. For example, the predicate densha_n_1 links to the surface characters between positions 0 and 3: 電車.

JACY is Minimal Recursion Semantics (Copestake et al., 2005).

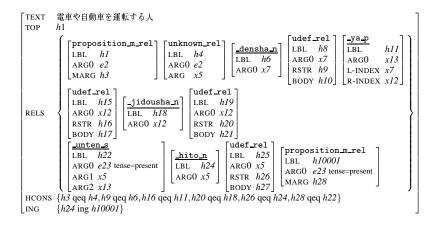


Figure 3: Semantic View of the Definition of 運転手1 untenshu "chauffeur"

```
_1:proposition_m<0:13>[MARG e2:unknown]
e2:unknown<0:13>[ARG x5:_hito_n]
x7:udef<0:3>[]
x7:densha_n_1<0:3>
x12:udef<4:7>[]
x12:_jidousha_n<4:7>
x13:_ya_p_conj<0:4>[L-INDEX x7:_densha_n_1, R-INDEX x12:_jidousha_n]
e23:_unten_s_2<8:10>[ARG1 x5:_hito_n, ARG2 x13:_ya_p_conj]
x5:udef<12:13>[]
_2:proposition_m<0:13>[MARG e23:_unten_s_2]
```

Figure 4: Dependency View of the Definition of 運転手1 untenshu "chauffeur"

3 Task

We define the task in this paper as "allocating the word sense tags for all content words included in Lexeed as headwords, in each input sentence". This task is a kind of all-words task, however, a unique point is that we focus on fundamental vocabulary (basic words) in Lexeed and ignore other words. We use Lexeed as the sense inventory. There are two problems in resolving the task: how to build the model and how to assign the word sense by using the model for disambiguating the senses. We describe the word sense selection model we use in section 4 and the method of word sense assignment in section 5.

4 Word Sense Selection Model

All content words (i.e. basic words) in Lexeed are classified into six groups by part-of-speech: noun, verb, verbal noun, adjective, adverb, others. We treat the first five groups as targets of disambiguating senses. We build five words sense models corresponding to these groups. A model contains senses for various words, however, features for a word are discriminated from those for other words so that the senses irrelevant to a target word are not selected. For example, an n-gram feature following a target word "has-a-tail" for *dog* is distinct from that for *cat*.

In the remainder of this section, we describe the features used in the word sense disambiguation. First we used simple n-gram collocations, then a bag of words of all words occurring in the sentence. This was then enhanced by using ontological information and predicate argument relations.

4.1 Word Collocations

Word collocations (WORD-Col) are basic and effective cues for WSD. They can be modelled by ngram and bag of words features, which are easily extracted from a corpus. We used all unigrams, bigrams and trigrams which precede and follow the target words (N-gram) and all content words in the sentences where the target words occur (BOW).

| # | sample features |
|----------|---|
| C2 C3 | $\langle \text{COLWS:} \downarrow_4 \rangle$ $\langle \text{COLWS}_{SC}: \text{C33:other person} \rangle$ $\langle \text{COLWS}_{HYP}: 人間_1 \rangle$ $\langle \text{COLWS}_{HYPSC}: \text{C5:person} \rangle$ |
| C2 C3 | $\begin{array}{l} \langle \text{COLWS:} @ \texttt{I}_1 \rangle \\ \langle \text{COLWS}_{SC} : \text{C988:land vehicle} \rangle \\ \langle \text{COLWS}_{HYP} : \texttt{I}_{\overline{M}_1} \rangle \\ \langle \text{COLWS}_{HYPSC} : \text{C988:land vehicle} \rangle \end{array}$ |
| C2 C3 | $\begin{array}{l} \langle \text{COLWS:} \texttt{l}\texttt{b}\texttt{m}\texttt{1} \rangle \\ \langle \text{COLWS}_{\text{SC}} \texttt{:} \texttt{C988:} \texttt{l}\texttt{a}\texttt{n}\texttt{d} \texttt{ vehicle} \rangle \\ \langle \text{COLWS}_{\text{HYP}} \texttt{:} \texttt{m}\texttt{2} \rangle \\ \langle \text{COLWS}_{\text{HYPSC}} \texttt{:} \texttt{C988:} \texttt{l}\texttt{a}\texttt{n}\texttt{d} \texttt{ vehicle} \rangle \end{array}$ |

Table 2: Example semantic collocation features (SEM-Col) extracted from the word sense tagged corpus and the dictionary (Lexeed and GoiTaikei) and the ontology which have the word senses and the semantic classes linked to the semantic tags. The first column numbers the feature template corresponding to each example.

4.2 Semantic Features

We use the semantic information (sense tags and ontologies) in two ways. One is to enhance the collocations and the other is to enhance dependency relations.

4.2.1 Semantic Collocations

Word surface features like N-gram and BOW inevitably suffer from data sparseness, therefore, we generalize them to more abstract words or concepts and also consider words having the same mean-We used the ontology described in Secings. tion 2.3 to get hypernyms and synonyms and the Goi-Taikei thesaurus to abstract the words to the semantic classes. The superordinate classes at level 3, 4 and 5 are also added in addition to the original semantic class. For example, 電車 densha "train" and 自動車 jidousha "automobile" are both generalized to the semantic class (C988:land vehicle) (level 7). The superordinate classes are also used: (C706:inanimate) (level 3), (C760:artifact) (level 4) and $\langle C986:vehicle \rangle$ (level 5).

4.2.2 Semantic Dependencies

The semantic dependency features are based on a predicate and its arguments taken from the elementary dependencies. For example, consider the semantic dependency representation for *densha ya*

| # | sample features for 運転する」 |
|------------|--|
| D1 | 〈PRED:運転する, ARG1:人〉 |
| D1 | 〈PRED:運転する, ARG2:電車〉 |
| D1 | 〈PRED:運転する, ARG2:自動車〉 |
| D2 | $\langle PRED:$ 運転する, ARG1: $\mathcal{L}_4 \rangle$ |
| D2 | $\langle PRED:$ 運転する, ARG2:電車 $_1 \rangle$ |
| D2 | $\langle PRED:$ 運転する, ARG2:自動車 $_1 \rangle$ |
| D3 | 〈PRED:運転する, ARG1 _{SC} :C33〉 |
| D3 | 〈PRED:運転する, ARG2 _{SC} :C988〉 |
| D4 | $\langle PRED$:運転する, $ARG2_{SYN}$:モーターカー $_1 \rangle$ |
| D5 | 〈PRED:運転する, ARG1 _{HYP} :人間1〉 |
| D5 | 〈PRED:運転する, ARG2 _{HYP} :車両1〉 |
| D5 | 〈PRED:運転する, ARG2 _{HYP} :車2〉 |
| D6 | 〈PRED:運転する, ARG1 _{HYPSC} :C5〉 |
| D6 | 〈PRED:運転する, ARG2 _{HYPSC} :C988〉 |
| D11 | 〈PRED:運転する, ARG1:人, ARG2:電車〉 |
| D22 | 〈PRED:運転する, ARG1:人4, ARG2:電車1〉 |
| D23 | 〈PRED:運転する, ARG1:人4, ARG2:C1460 〉 |
| D24 | $\langle PRED:$ 運転する, ARG1: \mathcal{K}_4 , ARG2 _{SYN} :モーターカー $_1 \rangle$ |
| D32 D33 | $\langle PRED:$ 運転する, ARG1:C5, ARG2:電車 $_1 angle$ $\langle PRED:$ 運転する, ARG1:C5, ARG2:C988 $ angle$ |
| D55 | $\langle PRED:$ 運転する, $ARG1_{HYP}:$ 人間4, $ARG2_{HYP}:$ 車両1) |
| D56 | $\langle PRED:$ 運転する, $ARG1_{HYP}:$ 人間4, $ARG2_{HYPSC}:$ C988) |
| D65 | $\langle PRED:$ 運転する, $ARG1_{HYPSC}:$ C5, $ARG2_{HYP}:$ 車両1) |
| D322 | 〈PRED:C2003, ARG1:人4, ARG2:電車 $_1$ 〉 |

Table 3: Example semantic features extracted from the dependency tree in Figure 4. The first column numbers the feature template corresponding to each example.

jidousha-wo unten suru hito "a person who drives a train or car" given in Figure 4. The predicate *unten* "drive", has two arguments: ARG1 *hito* "person" and ARG2 *ya* "or". The coordinate conjunction is expanded out into its children, giving ARG2 *densha* "train" and *jidousha* "automobile".

From these, we produce several features, a sample of them are shown in Table 3. One has all arguments and their labels (D11). We also produce various back offs, for example the predicate with only one argument at a time (D1-D3). Each combination of predicate and its related argument(s) becomes a feature.

For the next class of features, we used the sense information from the corpus combined with the semantic classes in the dictionary to replace each predicate by its disambiguated sense, its hypernym, its synonym (if any) and its semantic class. The semantic classes for 電車1 and 自動車1 are both (988:1and vehicle), while 運転1 is (2003:motion) and λ_4 is (4:human). We also expand 自動車1 into its synonym $\mathcal{E} - \mathcal{P} - \mathcal{I} - \frac{1}{m \bar{o} t \bar{a} k \bar{a}}$ "motor car".

The semantic class features provide a semantic smoothing, as words are binned into the 2,700 classes. The hypernym/synonym features provide even more smoothing. Both have the effect of making more training data available for the disambiguator.

4.3 Domain

Domain information is a simple and sometimes strong cue for disambiguating the target words (Gliozzo et al., 2005). For instance, the sense of the word "*record*" is likey to be different in the musical context, which is recalled by domain-specific words like "*orchestra*", "guitar", than in the sporting context. We use 12 domain categories like "culture/art", "sport", etc. which are similar to ones used in directory search web sites. About 6,000 words are automatically classified into one of 12 domain categories by distributions in web sites (Hashimoto and Kurohashi, 2007) and 10% of them are manually checked. Polysemous words which belong to multiple domains and neutral words are not classified into any domain.

5 Search Algorithm

The conditional probability of the word sense for each word is given by the word sense selection model described in Section 4. In the initial state, some of the semantic features, e.g. semantic collocations (SEM-Col) and word sense extensions for semantic dependencies (SEM-Dep) are not available, since no word senses for polysemous words have been determined. It is not practical to count all combinations of word senses for target words, therefore, we first try to decide the sense for that word which is most plausible among all the ambiguous words, then, disambiguate the next word by using the sense.

We use the beam search algorithm, which is similar to that used for decoder in statistical machine translation (Watanabe, 2004), for finding the plausible combination of word sense tags. The algorithm is described as follows. For a polysemous word set in an input sentence $\{w_1, \ldots, w_n\}$, t_{w_ik} is the *k*-th word sense of word w_i , *W* is a set having words to be disambiguated, *T* is a list of resolved word senses. A search node *N* is defined as [W, T] and a score of a node *N*, s(N) is defined as the probability that the word sense set *T* occurs in the context. The beam search can be done as follows (beam width is *b*):

- 1. Create an initial node $N_0 = [T_0, W_0]$ ($T_0 = \{\}, W_0 = \{\}$) and insert the node into an initial queue Q_0 .
- 2. For each node *N* in the queue *Q*, do the following steps.
 - For each w_i (∈ W), create W'_i by picking out w_i from W
 - Create new lists T'₁,...,T'_l by adding one of word sense candidates t_{wi1},...,t_{wil} for w_i to T
 - Create new nodes $[W'_i, T'_0], \dots, [W'_i, T'_l]$ and insert them into the queue Q'
- 3. Sort the nodes in Q' by the score s(N)
- 4. If the top node W in the queue Q' is empty, adopt T as the combination of word senses and terminate. Otherwise, pick out the top b nodes from Q' and insert them into new queue Q, then go back to 2

6 Evaluation

We trained and tested on the Lexeed Dictionary Definition (LXD-DEF) and Example sections (LXD-EX) of the Hinoki corpus (Bond et al., 2007). These have about 75,000 definition and 46,000 example sentences respectively. Some 54,000 and 36,000 sentences of them are treebanked, i.e., they have the syntactic trees and structural semantic information. We used these sentences with the complete information and selected 1,000 sentences out of each sentence class as test sets (LXD-DEF_{test}, LXD-EX_{test}), and the remainder is combined and used as a training set (LXD-ALL). We also tested 1,000 sentences from the Kyoto Corpus of newspaper text (KYOTO_{test}). These sentences have between $3.4 (LXD-EX_{test}) - 5.2$ (KYOTO_{test}) polysemous words per sentence on average.

We use a *maximum entropy* / *minimum divergence* (MEMD) modeler to train the word sense selection model. We use the open-source Maximun Entropy Modeling Toolkit² for training, determining best-performing convergence thresholds and prior sizes experimentally. The models for five different POSs were trained with each training sets: the base model is word collocation model (WORD-Col), and the semantic models built by semantic collocation (SEM-Col), semantic dependency (SEM-Dep) or domain with WORD-Col (+SEM-Col, +SEM-Dep and +DOMAIN).

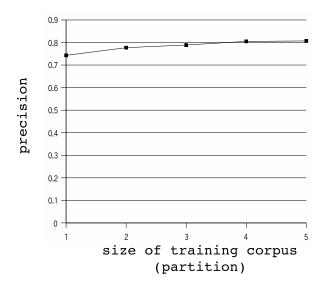


Figure 5: Learning Curve

7 Results and Discussion

Table 4 shows the precision as the results of the word sense disambiguation on the combination of LXD-DEF and LXD-EX (LXD-ALL). The baseline method selects the senses occurring most frequently in the training corpus. Each row indicates the results using the baseline, word collocation (WORD-Col), the combinations of WORD-Col and one of the semantic features (+SEM-Col, +SEM-Dep and +DOMAIN), e.g, +SEM-Col gives the results using WORD-Col and SEM-Col, and all features (FULL).

There are significant improvements over the baseline and the other results on all corpora. Basic word collocation features (WORD-Col) give a vast improvement. Extending this by using the ontological information (+SEM-Col) gives a further improvement over the WORD-Col. Adding the predicate-argument relationships (+SEM-Dep) improves the results even more.

Table 6 shows the statistics of the target corpora. The best result of LXD-DEF_{test} (80.7%) surpasses the inter-annotator agreement (78.7%) in building the Hinoki Sensebank. However, there is a wide gap between the best results of KYOTO_{test} (60.4%) and the inter-annotator agreement (83.3%), this suggests other information such as the semantic classes for named entities (including proper nouns and multi-word expressions (MWE)) and broader contexts are required. However, a model built on dictionary sentences lacks these features. Even, so there is some improvement.

The domain features (+DOMAIN) give small contribution to the precision, since only intra-sentence context is counted in this experiment. Unfortunately dictiory definition and example sentences do not really have a useful context. We expect broader context should make the domain features more effective for the newspaper text (e.g. as in Stevenson (2003)),

Table 5 shows comparison of results of different POSs. The semantic features (+SEM-Col and +SEM-Dep) are particularly effective for verb and also give moderate improvements on the results of the other POSs.

Figure 5 shows the precisions of LXD-DEF_{test} in changing the size of a training corpus, which is divided into five partitions. The precision is saturated in using four partitions (264,000 tokens).

These results of the dictionary sentences are close to the best published results for the SENSEVAL-2 task (79.3% by Murata et al. (2003) using a combination of simple Bayes learners). However, we are using a different sense inventory (Lexeed not Iwanami (Nishio et al., 1994)) and testing over a different corpus, so the results are not directly comparable. In future work, we will test over SENSEVAL-2 data so that we can compare directly.

None of the SENSEVAL-2 systems used ontological information, despite the fact that the dictionary definition sentences were made available, and there are several algorithms describing how to extract such information from MRDs (Tsurumaru

²http://homepages.inf.ed.ac.uk/s0450736/ maxent_toolkit.html

| Model | Test | Baseline | WORD-Col | +SEM-Col | +SEM-Dep | +DOMAIN | FULL |
|---------|-------------------------|----------|----------|----------|----------|---------|------|
| LXD-ALL | LXD-DEF _{test} | 72.8 | 78.4 | 79.8 | 80.2 | 78.1 | 80.7 |
| | LXD-EX _{test} | 70.4 | 75.6 | 78.7 | 77.9 | 76.0 | 78.8 |
| | KYOTO _{test} | 55.6 | 58.5 | 60.0 | 58.8 | 59.8 | 60.4 |

Table 4: The Precision of WSD

| POS | Baseline | WORD-Col | +SEM-Col | +SEM-Dep | +DOMAIN | FULL |
|------|----------|----------|----------|----------|---------|------|
| Noun | 65.5 | 68.7 | 69.6 | 69.4 | 68.9 | 69.8 |
| Verb | 60.3 | 66.9 | 71.0 | 70.6 | 67.7 | 72.6 |
| VN | 72.6 | 76.2 | 77.7 | 74.6 | 77.6 | 77.5 |
| Adj | 59.9 | 67.2 | 69.5 | 68.9 | 68.9 | 69.5 |
| Adv | 74.4 | 78.6 | 79.8 | 79.2 | 78.6 | 79.8 |

et al., 1991; Wilkes et al., 1996; Nichols et al., 2005). We hypothesize that this is partly due to the way the task is presented: there was not enough time to extract and debug an ontology as well as build a disambiguation system, and there was no ontology distributed. The CRL system (Murata et al., 2003) used a syntactic dependency parser as one source of features (KNP: Kurohashi and Nagao (2003)), removing it decreased performance by around 0.6%.

8 Conclusions

We used the Hinoki corpus to test the importance of lexical and structural information in word sense disambiguation. We found that basic n-gram features and collocations provided a great deal of useful information, but that better results could be gained by using ontological information and semantic dependencies.

Acknowledgements

We would like to thank the other members of the NTT Natural Language Research Group NTT Communication Science laboratories for their support. We would also like to express gratitude to the reviewers for their valuable comments and Professor Zeng Guangping, Wang Daliang and Shen Bin of the University of Science and Technology Beijing (USTB) for building the demo system.

References

Francis Bond, Sanae Fujita, Chikara Hashimoto, Kaname Kasahara, Shigeko Nariyama, Eric Nichols, Akira Ohtani, Takaaki Tanaka, and Shigeaki Amano. 2004. The Hinoki treebank: A treebank for text understanding. In Proceedings of the First International Joint Conference on Natural Language Processing (IJCNLP-04), pages 554–559. Hainan Island.

- Francis Bond, Sanae Fujita, and Takaaki Tanaka. 2007. The Hinoki syntactic and semantic treebank of Japanese. *Language Resources and Evaluation*. (Special issue on Asian language technology).
- Ulrich Callmeier. 2000. PET a platform for experimentation with efficient HPSG processing techniques. *Natural Language Engineering*, 6(1):99–108.
- Ann Copestake, Dan Flickinger, Carl Pollard, and Ivan A. Sag. 2005. Minimal Recursion Semantics. An introduction. *Research on Language and Computation*, 3(4):281–332.
- Christine Fellbaum, editor. 1998. WordNet: An Electronic Lexical Database. MIT Press.
- Sanae Fujita, Francis Bond, Stephan Oepen, and Takaaki Tanaka. 2007. Exploiting semantic information for HPSG parse selection. In ACL 2007 Workshop on Deep Linguistic Processing, pages 25–32. Prague, Czech Republic.
- Alfio Massimiliano Gliozzo, Claudio Giuliano, and Carlo Strapparava. 2005. Domain kernels for word sense disambiguation. In *Proceedings of the 43rd Annual Meeting of the Association for Computational Linguistics (ACL 2005)*. Ann Arbor, U.S.
- Chikara Hashimoto and Sadao Kurohashi. 2007. Construction of domain dictionary for fundamental vocaburalry. In *Proceedings of the ACL 2007 Main Conference Poster Sessions*. Association for Computational Linguistics, Prague, Czech Republic.
- Satoru Ikehara, Masahiro Miyazaki, Satoshi Shirai, Akio Yokoo, Hiromi Nakaiwa, Kentaro Ogura, Yoshifumi Ooyama, and Yoshihiko Hayashi. 1997. *Goi-Taikei — A Japanese Lexicon*. Iwanami Shoten, Tokyo. 5 volumes/CDROM.
- Kaname Kasahara, Hiroshi Sato, Francis Bond, Takaaki Tanaka, Sanae Fujita, Tomoko Kanasugi, and Shigeaki Amano. 2004. Construction of a Japanese semantic lexicon: Lexeed. In *IPSG SIG: 2004-NLC-159*, pages 75–82. Tokyo. (in Japanese).
- Dan Klein and Christopher D. Manning. 2003. Accurate unlexicalized parsing. In Erhard Hinrichs and Dan Roth, editors, *Proceedings of the 41st Annual Meeting of the Association for Computational Linguistics*, pages 423–430. URL http://www.aclweb.org/anthology/P03-1054.pdf.

| | Annotated | | Agreement | | | | |
|---------|-----------|------|--------------|--------------|----------|------|--------------|
| Corpus | Tokens | #WS | token (type) | %Other Sense | %Homonym | %MWE | %Proper Noun |
| LXD-DEF | 199,268 | 5.18 | .787 (.850) | 4.2 | 0.084 | 1.5 | 0.046 |
| LXD-EX | 126,966 | 5.00 | .820 (.871) | 2.3 | 0.035 | 0.4 | 0.0018 |
| KYOTO | 268,597 | 3.93 | .833 (.828) | 9.8 | 3.3 | 7.9 | 5.5 |

Table 6: Corpus Statistics

- Sadao Kurohashi and Makoto Nagao. 2003. Building a Japanese parsed corpus — while improving the parsing system. In Anne Abeillé, editor, *Treebanks: Building and Using Parsed Corpora*, chapter 14, pages 249–260. Kluwer Academic Publishers.
- Robert Malouf and Gertjan van Noord. 2004. Wide coverage parsing with stochastic attribute value grammars. In *IJCNLP-04 Workshop: Beyond shallow analyses - Formalisms and statistical modeling for deep analyses.* JST CREST. URL http://www-tsujii.is.s.u-tokyo.ac. jp/bsa/papers/malouf.pdf.
- Diana McCarthy and John Carroll. 2003. Disambiguating nouns, verbs and adjectives using automatically acquired selectional preferences. *Computational Linguistics*, 29(4):639–654.
- Masaaki Murata, Masao Utiyama, Kiyotaka Uchimoto, Qing Ma, and HItoshi Isahara. 2003. CRL at Japanese dictionarybased task of SENSEVAL-2. *Journal of Natural Language Processing*, 10(3):115–143. (in Japanese).
- Eric Nichols and Francis Bond. 2005. Acquiring ontologies using deep and shallow processing. In 11th Annual Meeting of the Association for Natural Language Processing, pages 494–498. Takamatsu.
- Eric Nichols, Francis Bond, and Daniel Flickinger. 2005. Robust ontology acquisition from machine-readable dictionaries. In Proceedings of the International Joint Conference on Artificial Intelligence IJCAI-2005, pages 1111–1116. Edinburgh.
- Minoru Nishio, Etsutaro Iwabuchi, and Shizuo Mizutani. 1994. Iwanami Kokugo Jiten Dai Go Han [Iwanami Japanese Dictionary Edition 5]. Iwanami Shoten, Tokyo. (in Japanese).
- Stephan Oepen, Kristina Toutanova, Stuart Shieber, Christoper D. Manning, Dan Flickinger, and Thorsten Brant. 2002. The LinGO redwoods treebank: Motivation and preliminary applications. In 19th International Conference on Computational Linguistics: COLING-2002, pages 1253–7. Taipei, Taiwan.
- Carl Pollard and Ivan A. Sag. 1994. *Head Driven Phrase Structure Grammar*. University of Chicago Press, Chicago.
- Stefan Riezler, Tracy H. King, Ronald M. Kaplan, Richard Crouch, John T. Maxwell, and Mark Johnson. 2002. Parsing the Wall Street Journal using a Lexical-Functional Grammar and discriminative estimation techniques. In 41st Annual Meeting of the Association for Computational Linguistics: ACL-2003, pages 271–278.
- Melanie Siegel and Emily M. Bender. 2002. Efficient deep processing of Japanese. In Proceedings of the 3rd Workshop on Asian Language Resources and International Standardization at the 19th International Conference on Computational Linguistics, pages 1–8. Taipei.

- Mark Stevenson. 2003. Word Sense Disambiguation. CSLI Publications.
- Takaaki Tanaka, Francis Bond, and Sanae Fujita. 2006. The Hinoki sensebank a large-scale word sense tagged corpus of Japanese —. In Proceedings of the Workshop on Frontiers in Linguistically Annotated Corpora 2006, pages 62–69. Sydney. URL http://www.aclweb.org/anthology/W/W06/W06-0608, (ACL Workshop).
- Hiroaki Tsurumaru, Katsunori Takesita, Itami Katsuki, Toshihide Yanagawa, and Sho Yoshida. 1991. An approach to thesaurus construction from Japanese language dictionary. In *IPSJ SIGNotes Natural Language*, volume 83-16, pages 121–128. (in Japanese).
- Taro Watanabe. 2004. *Example-based Statistical Machine Translation*. Ph.D. thesis, Kyoto University.
- Yorick A. Wilkes, Brian M. Slator, and Louise M. Guthrie. 1996. *Electric Words*. MIT Press.
- Deyi Xiong, Qun Liu Shuanglong Li and, Shouxun Lin, and Yueliang Qian. 2005. Parsing the Penn Chinese treebank with semantic knowledge. In Robert Dale, Jian Su Kam-Fai Wong and, and Oi Yee Kwong, editors, *Natural Language Processing — IJCNLP 005: Second International Joint Conference Proceedings*, pages 70–81. Springer-Verlag.