Evaluating Text Style Transfer Evaluation: Are There Any Reliable Metrics?

Sourabrata Mukherjee¹, Atul Kr. Ojha², John P. McCrae², Ondřej Dušek¹

¹Charles University, Faculty of Mathematics and Physics, Prague, Czechia
²Insight Research Ireland Centre for Data Analytics, DSI, University of Galway, Ireland

{mukherjee,odusek}@ufal.mff.cuni.cz

{atulkumar.ojha,john.mccrae}@insight-centre.org

Abstract

Text style transfer (TST) is the task of transforming a text to reflect a particular style while preserving its original content. Evaluating TST outputs is a multidimensional challenge, requiring the assessment of style transfer accuracy, content preservation, and naturalness. Using human evaluation is ideal but costly, as is common in other natural language processing (NLP) tasks; however, automatic metrics for TST have not received as much attention as metrics for, e.g., machine translation or summarization. In this paper, we examine both set of existing and novel metrics from broader NLP tasks for TST evaluation, focusing on two popular subtasks-sentiment transfer and detoxification—in a multilingual context comprising English, Hindi, and Bengali. By conducting meta-evaluation through correlation with human judgments, we demonstrate the effectiveness of these metrics when used individually and in ensembles. Additionally, we investigate the potential of large language models (LLMs) as tools for TST evaluation. Our findings highlight newly applied advanced NLP metrics and LLM-based evaluations provide better insights than existing TST metrics. Our oracle ensemble approaches show even more potential.

1 Introduction

Text style transfer (TST) refers to the task of modifying a given text to reflect a specific style while preserving its original content (Hu et al., 2022). Previous work in this domain has explored altering various stylistic dimensions, such as sentiment (Prabhumoye et al., 2018), romantic tone (Li et al., 2018), politeness (Madaan et al., 2020), or political slant (Prabhumoye et al., 2018). Different modeling approaches have been proposed for TST, including methods that manipulate latent representations of text (Zhao et al., 2018; Prabhumoye et al., 2018) and techniques that identify and replace style-related lexicons directly (Li et al., 2018; Fu et al.,

2019). Despite the growing interest in TST, reliably assessing the performance of TST models continues to be a bottleneck (Hu et al., 2022). While human evaluation is often regarded as the standard for capturing subtle cues in style, it is expensive, time-intensive, and difficult to reproduce at scale (Briakou et al., 2021b). Consequently, automated metrics have become a proxy for human judgment, but there is a notable lack of standardization and consensus on which metrics best capture style transfer accuracy, content preservation, and overall naturalness (Mir et al., 2019a; Briakou et al., 2021a). In addition, large language models (LLMs) could serve as alternatives to traditional human evaluation and automated metrics for TST evaluation (Ostheimer et al., 2024). However, the rapid evolution of LLMs, particularly for closed-source models, raises concerns about reproducibility (Gao et al., 2024; Chen et al., 2024).

We address this gap by examining existing and novel metrics for two popular TST subtasks: sentiment transfer (Prabhumoye et al., 2018) and detoxification (Dementieva et al., 2022). Our experiments span a multilingual setting, covering English, Hindi, and Bengali, to investigate the utility of these metrics across diverse linguistic contexts. We then conduct a meta-evaluation of the proposed metrics by measuring their correlation with human judgments. To further explore the potential of automated metrics, we also combine them in ensembles, experimentally creating hybrid scores. Additionally, we investigate the applicability of large language models (LLMs) as an alternative evaluation tool. Our results show that existing metrics newly applied to TST, hybrid approaches, and LLMs can improve correlation with human evaluations, offering a more robust and comprehensive assessment of TST outputs. Our experimental code and resources are released on GitHub.1

 $^{^{1}} https://github.com/souro/tst_evaluation$

2 Related Work

TST tasks are traditionally evaluated using three key dimensions: *style transfer accuracy, content preservation*, and *fluency* (Mukherjee and Dušek, 2024; Hu et al., 2022; Jin et al., 2022). Prior work underscores the challenge of jointly capturing subtle stylistic nuances and preserving semantic content (Briakou et al., 2021b; Tikhonov et al., 2019). **Style Transfer Accuracy** A common approach is to train a dedicated classifier to check whether the transformed text reflects the intended style (Prabhumoye et al., 2018; Shen et al., 2017). Alternatively, unsupervised methods rely on distributional shifts in style-related features (Yang et al., 2018; Tikhonov et al., 2019).

Content Preservation Metrics such as *BLEU* (Papineni et al., 2002) and embedding-based similarity (Rahutomo et al., 2012; Reimers and Gurevych, 2019) often serve as proxies for semantic fidelity. However, they may overlook nuances introduced by stylistic transformations in both single-language and multilingual contexts (Yamshchikov et al., 2021; Briakou et al., 2021a), and recent studies highlight the shortcomings of traditional similarity measures when evaluating paraphrase-like modifications (Yamshchikov et al., 2021; Briakou et al., 2021b).

Fluency Fluency is typically estimated using perplexity from a pre-trained language model such as GPT-2 (Radford et al., 2019). Nonetheless, perplexity may fail to capture context-specific grammatical coherence, especially if the style domain diverges from the model's training data (Tikhonov et al., 2019; Briakou et al., 2021b), and can yield inconsistent performance across languages (Briakou et al., 2021a).

3 Metrics Compared

We follow the criteria of transfer accuracy, content preservation, and fluency described in Section 2, and we conduct evaluations in two scenarios: (1) reference-based, where metrics are computed against a reference text (when available), and (2) reference-free, where metrics directly compare the generated text against the source text (measuring similarity or distance from the original), without requiring a reference.

Previously Used TST Metrics For style transfer accuracy, we include *Sentence Accuracy* based on a fine-tuned *XLM-RoBERTa-base* (Conneau et al., 2020) classifier (Prabhumoye et al., 2018), and

WMD (Kusner et al., 2015; Wei et al., 2023; Mir et al., 2019b). For content preservation: *BLEU* (Papineni et al., 2002; Tikhonov et al., 2019), *Cosine Similarity* (Rahutomo et al., 2012; Reimers and Gurevych, 2019), *Masked BLEU and Masked Cosine Similarity* (Mukherjee et al., 2022), *ROUGE-2* and *ROUGE-L* (Lin and Hovy, 2003; Lin, 2004; Lin and Och, 2004; Yamshchikov et al., 2021). For fluency, we use *Perplexity* of *GPT-2* (Radford et al., 2019; Briakou et al., 2021c) and *MGPT* (Shliazhko et al., 2024).

Newly Applied Text Metrics We expand the TST evaluation by incorporating additional metrics from related NLP tasks, categorizing them into trainable and non-trainable metrics as well as word-overlap-based and embedding-based measures.

For style transfer accuracy, we utilize non-trainable statistical measures such as *Earth Mover's Distance (EMD)* (Rubner et al., 2000), *KL Divergence* (Kullback, 1997), *Cosine Similarity* (Rahutomo et al., 2012), and *Jensen-Shannon Divergence* (Lin, 1991), which quantify the distributional shift between source and generated text. Additionally, we incorporate a trainable *Classifier Confidence* score, derived from the Sentence Accuracy classifier described earlier.

For content preservation, we include both wordoverlap-based and embedding-based metrics. The word-overlap-based metrics include PINC (Chen and Dolan, 2011), which measures the proportion of n-grams in the generated text that do not appear in the source text (higher values indicate greater lexical divergence), METEOR (Banerjee and Lavie, 2005), which accounts for synonymy and stemming, and Translation Edit Rate (TER) (Snover et al., 2006), which evaluates the number of edits required to transform the generated text into the reference. Embedding-based measures include Word Mover's Distance (WMD) (Kusner et al., 2015; Wei et al., 2023), BERTScore (Zhang et al., 2020), S^3BERT (Opitz and Frank, 2022), and BLEURT (Sellam et al., 2020), all of which assess content similarity based on contextualized vector representations. Additionally, we introduce Tree Edit Distance (TED) (Zhang and Shasha, 1989), which measures structural similarity by computing the minimum number of tree edit operations (insertion, deletion, substitution) required to transform one syntactic tree into another. This metric is particularly useful in evaluating syntactic shifts in generated text.

For fluency evaluation, we employ language model perplexity, using *Finetuned GPT-2* and *Finetuned MGPT* trained on target styles (see finetuning details in Appendix C). Lower perplexity scores indicate higher fluency, as they reflect the model's confidence in the generated text.

Novel Metrics We analyze the structural similarity between the source/reference and the systemgenerated outputs by parsing them into abstract meaning representation (AMR) (Banarescu et al., 2013) and syntactic dependency trees (Straka and Straková, 2017). AMR provides a semantic abstraction of sentences by capturing their core meaning as directed graphs, while syntactic dependencies represent the grammatical relationships between words in tree form. To measure structural similarity, we first convert syntactic dependency trees into AMR-style structure trees, ensuring both syntactic and semantic representations are in a comparable graph format. We then compute Smatch similarity (Cai and Knight, 2013) for both AMR graphs and the syntactic trees translated to AMR-style trees. Smatch (a graph-matching metric) computes the F-score between AMR graphs by aligning their nodes and edges optimally, regardless of differences in variable naming or graph representation. A higher Smatch score, i.e., a higher AMR graph and syntactic tree similarity, indicates greater preservation of meaning and syntactic structure in the transformed text.

LLM Prompting Following Ostheimer et al. (2024) and Mukherjee et al. (2024b), we use LLMs as TST evaluators and extend their methods to newer LLMs, more TST tasks, and additional languages. We used GPT-4 (Achiam et al., 2023) and Llama-3.1 8B (Dubey et al., 2024) to assess the TST tasks. We employed a Likert-scale-based approach to evaluate style transfer accuracy, content preservation, and fluency. To facilitate direct comparison with *Sentence Accuracy*, we also conducted a binary evaluation for style transfer accuracy (*GPT4-bin-acc, Llama-bin-acc*). Detailed prompt instructions are provided in Appendix D.

Hybrid We propose two ensemble-based oracle metrics – *Hybrid-Simulation* and *Hybrid-Learned* – to show the potential of integrating multiple evaluation metrics.² In *Hybrid-Simulation*, we first select the top three metrics (based on correlation with human judgments) for each task and language

from Tables 1 and 2. We then conduct a simulation to determine the selected metrics' relative weights by tuning them on human-labeled target data and compute their geometric average to form the final ensemble score. In *Hybrid-Learned*, we train a random forest regressor (Liaw, 2002) using all available metrics as features and human ratings as the target labels. The model assigns importance scores to each metric, and we select the top three metrics with the highest normalized importance scores. Their geometric average, weighted by these importance scores, is used to generate the ensemble result. For details on the selected metrics and their respective weights, see Tables 5 and 6 in Appendix A.

Overall Score Following Loakman et al. (2023) and Yang and Jin (2023), we adopt the geometric mean of style transfer accuracy, content preservation, and fluency as a single aggregated score for comparison. We again aim to show the potential of this approach by producing oracle metrics. Based on the Pearson correlation results from our experiments (Tables 1, 2 and, 3), we first select the best-performing metrics for these three dimensions from previously used methods (*Existing*). We also do the same selection using newly proposed methods (excluding hybrid approaches), creating the Ours₁ score. We then extend Ours₁ by incorporating the top-performing metrics from our proposed approaches, including hybrids, to construct Ours₂. In addition to geometric mean scores, we directly prompt GPT-4 and Llama for this task. Table 7 in Appendix A detail the metrics selected for each language and task.

4 Experiment Setup

Evaluation Data: Tasks, Languages and Model Outputs We evaluate our methods on the outputs of TST models and human annotations provided by Mukherjee et al. (2024b). This comprises two TST tasks – sentiment transfer (positive to negative statements and vice versa), where data is available for English, Hindi and Bengali, and detoxification (toxic to clean text), with English and Hindi data. Model outputs for all tasks were produced by GPT-3.5 (OpenAI, 2023), LLaMA-2-7B-Chat (Touvron et al., 2023) and Mistral-7B-Instruct (Jiang et al., 2023), as well as previous finetuned BART models by Mukherjee et al. (2024a, 2023).

Meta-Evaluation Approach We follow common practice for meta-evaluation (Kilickaya et al.,

²These metrics are considered "oracle", since the approach learns optimal weights based on the target data.

2017; Zhang et al., 2020; Liu et al., 2023) and compute all metrics' correlation with human judgment using Pearson (PC), Spearman (SC), and Kendall's Tau (KC) Correlations (Schober et al., 2018; Puka, 2011).

5 Results Analysis

Since we found that reference-based metrics generally underperform their reference-free variants, we focus on the reference-free setting in the analysis. We include reference-based results in Appendix B.

5.1 Style Transfer Accuracy

The results for style transfer accuracy in the reference-free setting are shown in Table 1.

Previously Used: Sentence Accuracy generally achieves moderate to good correlation with human judgments, suggesting that direct style classification accuracy can be a reliable indicator of style transfer quality. Meanwhile, *EMD* demonstrates a moderate degree of alignment, implying that capturing distributional shifts of stylistic cues correlates moderately with human perceptions.

Newly Applied: Classifier Confidence, Cosine Similarity, KL Divergence, and Jensen-Shannon Divergence generally exhibit stronger alignment with human judgments compared to existing metrics, highlighting the effectiveness of distributional measures for style intensity comparisons.

LLMs: *GPT-4* exhibits consistently high correlations, whereas *Llama* performs notably worse, although a binarized version (*Llama-bin-acc*) shows some moderate improvements.

Hybrid: *Hybrid-Simulation* demonstrates strong alignment with human ratings by combining multiple signals into a single score, while *Hybrid-Learned* performs comparably, though it may fall marginally below its simulation-based counterpart in certain cases.

Direct classification metrics reliably capture style accuracy, while distribution-based and LLM-based evaluations enhance overall alignment with human judgments, especially when integrated in hybrid frameworks. In English tasks, approaches like GPT-4 and hybrid methods achieve particularly high correlations, whereas in Hindi and Bengali, top metrics (e.g., KL, JS Divergence, and hybrid approaches) remain strong but show more pronounced performance gaps, potentially due to greater linguistic complexity.

5.2 Content Preservation

We present the meta-evaluation of content preservation metrics in a reference-free setting in Table 2. **Previously Used:** *BLEU* generally shows low alignment with human judgments, while *Cosine Similarity* exhibits better performance in several tasks. *Masked BLEU* and *Masked Cosine Similarity* offer slight improvements over their unmasked counterparts, yet they still lag behind more recent methods. *ROUGE-2* and *ROUGE-L* provide moderate correlations but do not consistently outperform newer metrics.

Newly Applied: *BLEURT* remains consistently reliable, while *BERTScore* also proves robust across various styles and languages. *TER* and *TED* offer competitive results, particularly for certain language-specific tasks. In contrast, PINC shows weak correlations, indicating its limited effectiveness in capturing content preservation.

Novel: *Smatch* (*Dependency Trees*) and *Smatch* (*AMR*) outperform or at least match the performance of traditional metrics, though they generally fall behind the newly introduced text-based methods and LLM-driven approaches on average.

LLMs: *GPT-4* achieves higher correlations than traditional metrics across different styles and languages, demonstrating its strong ability to capture human-like judgments of text transformations. In contrast, *Llama* tends to underperform, indicating considerable variability in how well different LLMs reflect stylistic and content-based shifts.

Hybrid: *Hybrid-Simulation* achieves robust alignment with human ratings by unifying multiple signals into a single score, whereas *Hybrid-Learned* shows comparable performance, albeit slightly trailing the simulation-based approach in some scenarios.

5.3 Fluency

Table 3 presents fluency evaluation results. *GPT-2 Perplexity* displays limited correlations with human judgments, while *Finetuned GPT-2 Perplexity* yields only marginal gains. *MGPT Perplexity* and *Finetuned MGPT Perplexity* provide moderate improvements under fine-tuning, underscoring the importance of multilingual modeling and style-specific training for better alignment with human fluency assessments. *GPT-4* demonstrates relatively strong correlations with human assessments of fluency for sentiment-related tasks, suggesting it captures fluidity and coherence more effectively

				Sentin	nent Tr	ansfer					1	Detoxi	fication	l	
	1	English	ı		Hindi]	Bengal	i	1	English	ı		Hindi	
Metrics	PC	SC	KC	PC	SC	KC	PC	SC	KC	PC	SC	KC	PC	SC	KC
				Pre	viousl	v used	& LLM	S							
Sentence Accuracy	0.51	0.49	0.48	0.61	0.61	0.59	0.57	0.57	0.54	0.36	0.36	0.35	0.38	0.37	0.36
EMD	0.27	0.24	0.20	0.36	0.43	0.34	0.50	0.52	0.40	0.29	0.21	0.17	0.47	0.53	0.43
-GPT4	0.92	0.81	0.79	0.87	0.84	0.79	$\overline{0.82}$	0.83	0.77	0.74	0.72	0.65	0.74	$\overline{0.74}$	0.68
GPT4-bin-acc	0.89	0.78	0.77	0.84	0.83	0.80	0.77	0.78	0.74	0.61	0.61	0.59	0.60	0.61	0.59
Llama	0.16	0.17	0.15	-0.11	-0.10	-0.09	-0.17	-0.15	-0.13	0.20	0.18	0.17	0.20	0.16	0.15
Llama-bin-acc	0.49	0.44	0.43	0.50	0.51	0.49	0.31	0.31	0.30	0.24	0.24	0.23	0.27	0.27	0.27
				Ne	wly ap	plied &	. Novel	!							
Classifier Confidence	0.51	0.43	0.35	0.66	0.57	0.46	0.59	0.52	0.40	0.39	0.32	0.25	0.41	0.38	0.30
KL Divergence	0.59	0.31	0.24	0.66	0.66	0.54	0.62	0.62	0.50	0.46	0.46	0.36	0.51	0.60	0.49
Cosine Similarity	-0.55	-0.44	-0.36	-0.66	-0.67	-0.54	-0.53	-0.59	-0.46	-0.43	-0.40	-0.32	-0.48	-0.58	-0.47
Jensen-Shannon Divergence	0.67	0.40	0.32	0.69	0.67	0.55	0.62	0.64	0.51	0.41	0.50	0.39	0.53	0.60	0.50
Hybrid-Simulation	0.69	0.40	0.32	0.71	$\overline{0.67}$	0.54	$\overline{0.62}$	0.64	0.51	0.44	0.47	$\overline{0.37}$	0.53	$\overline{0.61}$	0.49
Hybrid-Learned	0.67	0.37	0.30	0.70	0.63	0.50	0.61	0.62	0.49	0.43	0.47	0.37	0.55	0.62	0.50

Table 1: Style transfer quality (reference-free). Pearson (PC), Spearman (SC) and Kendall's Tau (KC) correlations.

				Sentin	ent Tr	ansfer						Detoxi	fication	1	
	1	English	ı		Hindi		1	Bengal	i]	English	ı		Hindi	
Metrics	PC	SC	KC	PC	SC	KC	PC	SC	KC	PC	SC	KC	PC	SC	KC
				Pre	viously	used o	& LLM	s							
BLEU	0.24	0.22	0.18	0.24	0.19	0.15	0.32	0.31	0.25	0.14	0.13	0.11	0.45	0.37	0.31
Cosine Similarity	0.54	0.27	0.22	0.33	0.24	0.20	0.43	0.40	0.32	0.28	0.19	0.15	0.59	0.45	0.38
Masked BLEU	0.21	0.21	0.17	0.15	0.12	0.10	0.23	0.24	0.19	0.15	0.15	0.12	0.45	0.39	0.32
Masked Cosine Similarity	0.36	0.17	0.14	0.19	0.13	0.11	0.28	0.29	0.23	0.23	0.15	0.12	0.56	0.45	0.37
METEOR	0.38	0.25	0.21	0.20	0.18	0.14	0.33	0.27	0.22	0.16	0.10	0.08	0.54	0.34	0.28
ROUGE-2	0.24	0.19	0.16	0.19	0.20	0.16	0.28	0.30	0.24	0.17	0.11	0.09	0.41	0.37	0.31
ROUGE-L	0.39	0.25	0.21	0.26	0.23	0.19	0.28	0.32	0.25	0.22	0.12	0.10	0.46	0.39	0.33
-GPT4	0.42	0.36	0.35	0.39	$\overline{0.41}$	0.39	$\overline{0.51}$	0.54	0.48	0.46	0.31	$\overline{0}.\overline{30}$	0.46	$\overline{0.42}$	0.40
Llama	0.24	0.26	0.24	0.32	0.28	0.26	0.32	0.38	0.35	0.25	0.11	0.10	0.28	0.16	0.16
				Ne	wly ap	plied &	. Novel	!							
PINC	-0.18	-0.17	-0.15	-0.16	-0.12	-0.10	-0.27	-0.28	-0.23	-0.12	-0.12	-0.10	-0.41	-0.36	-0.30
WMD	0.35	0.28	0.23	0.27	0.24	0.20	0.34	0.35	0.28	0.15	0.14	0.11	0.41	0.38	0.32
BERTScore	0.50	0.31	0.26	0.45	0.33	0.27	0.49	0.44	0.36	0.21	0.19	0.15	0.62	0.38	0.31
Smatch (Dependency Trees)	0.25	0.24	0.20	0.18	0.20	0.17	0.26	0.30	0.25	0.16	0.15	0.12	0.34	0.31	0.26
Smatch (AMR)	0.38	0.25	0.20	0.22	0.20	0.17	0.32	0.32	0.26	0.19	0.13	0.11	0.37	0.34	0.28
S3BERT	0.46	0.23	0.19	0.30	0.18	0.14	0.30	0.30	0.24	0.22	0.20	0.16	0.49	0.38	0.31
BLEURT	0.47	0.30	0.25	0.41	0.35	0.29	0.56	0.53	0.42	0.18	0.17	0.14	0.62	0.43	0.35
TER	0.42	0.26	0.22	0.45	0.28	0.24	0.34	0.33	0.27	0.21	0.17	0.14	0.58	0.37	0.31
TED	0.43	0.24	0.22	0.42	0.29	0.25	0.20	0.28	0.24	0.48	0.21	0.18	0.48	0.36	0.30
Hybrid-Simulation	0.57	0.32	0.26	0.48	0.33	0.27	0.57	0.53	0.43	0.28	0.19	0.15	0.68	$\overline{0.43}$	0.35
Hybrid-Learned	0.56	0.32	0.26	0.47	0.35	0.29	0.56	0.53	0.43	0.19	0.15	0.12	0.64	0.38	0.31

Table 2: Content preservation (reference-free). Pearson (PC), Spearman (SC) and Kendall's Tau (KC) correlations.

				Senti	ment T	ransfe	r					Detox	ificatio	on	
	English				Hindi			Bengal	i	I	Englis	h		Hindi	
Metrics	PC	SC	KC	PC	SC	KC	PC	SC	KC	PC	$\bar{\mathbf{SC}}$	KC	PC	SC	KC
Previously used & LLMs															
Perplexity (GPT-2)	0.13	0.13	0.11	-0.11	-0.10	-0.08	-0.11	-0.07	-0.05	0.06	0.00	0.00	0.17	-0.13	-0.11
Perplexity (MGPT)	0.08	0.19	0.15	0.00	0.07	0.05	0.16	0.19	0.15	0.05	0.00	0.00	0.11	0.03	0.03
GPT4	0.43	0.40	0.37	$\overline{0}.3\overline{9}$	0.39	0.35	0.37	0.40	0.36	$\overline{0.16}$	$\overline{0.13}$	0.12	0.17	0.17	$-0.\overline{1}6$
Llama	0.17	0.18	0.17	0.15	0.17	0.15	0.08	0.06	0.06	0.16	0.13	0.12	-0.01	-0.02	-0.01
					Newly	applie	ed .								
Perplexity (Finetuned GPT-2)	0.14	0.16	0.13	0.08	0.14	0.11	0.02	0.05	0.04	0.14	0.00	0.00	0.11	-0.06	-0.05
Perplexity (Finetuned MGPT)	0.04	0.08	0.07	0.17	0.15	0.12	0.23	0.21	0.16	0.00	0.03	0.03	0.23	0.04	0.03

Table 3: Fluency (reference-free). Pearson (PC), Spearman (SC) and Kendall's Tau (KC) correlations.

when the stylistic shift involves changing sentiment. However, for detoxification tasks, its alignment with human judgments diminishes, indicating that removing toxicity poses different challenges for GPT-4. In contrast, *Llama* exhibits generally

weaker correlations and struggles in various settings, implying that its evaluations of fluency do not consistently match human perceptions.

Language-wise, English generally shows better correlations and less variability across models over

	Sentiment Transfer										Detoxification							
	I	Englis	h		Hindi		1	Benga	li	1	English	1		Hindi				
Metrics	PC	SC	KC	PC	SC	KC	PC	SC	KC	PC	SC	KC	PC	\mathbf{SC}	KC			
Existing	0.32	0.02	0.02	0.11	-0.02	-0.01	0.25	0.18	0.13	-0.04	-0.18	-0.14	0.07	-0.19	-0.14			
GPT4	$\overline{0.73}$	$\overline{0.62}$	0.54	0.78	0.75	$\overline{0.61}$	0.78	0.77	0.63	0.65	0.62	0.51	0.62	$\overline{0.59}$	0.46			
Llama	0.08	0.16	0.13	0.02	0.01	0.01	0.01	0.01	0.00	0.18	0.14	0.11	0.27	0.23	0.19			
Ours ₁	$\overline{0}.5\overline{7}$	$0.3\overline{3}$	$0.\overline{26}$	0.59	0.54	$0.4\overline{3}$	0.54	0.57	0.42	0.38	0.44	0.34	0.47	$0.4\overline{3}$	0.32			
Ours ₂	0.68	0.40	0.31	0.72	0.68	0.53	0.59	0.59	0.42	0.41	0.38	0.29	0.63	0.57	0.43			

Table 4: Overall results (reference-free). Pearson (PC), Spearman (SC) and Kendall's Tau (KC) correlations.

Hindi and Bengali results.

5.4 Overall Score

Table 4 shows results for the different versions of the overall score aggregating style transfer accuracy, content preservation, and fluency.

Previously Used: Aggregating traditional metrics in the *Existing* metric often yields near-zero or negative correlations across various languages and tasks, indicating that simply merging these measures fails to capture the overall quality.

LLMs: In contrast, *GPT-4* consistently aligns well with human assessments of overall quality in both Sentiment Transfer and Detoxification. *Llama*, however, shows weaker correlations, indicating that not all LLMs possess the same evaluative capabilities.

Newly Applied & Hybrid: Our approaches (*Ours*₁ and *Ours*₂) provide noticeable improvements over existing methods. Although they do not surpass GPT-4, they clearly outperform many traditional and alternative measures.

6 Conclusion

We presented a comprehensive evaluation of existing and newly proposed metrics for two TST subtasks—Sentiment Transfer and Text Detoxification—in English, Hindi, and Bengali. Our findings demonstrate that traditional word-overlap-based metrics like BLEU and ROUGE often show limited correlation with human judgments, whereas our proposed experimental metrics and prompted LLM-based evaluations provide significantly stronger alignment. Moreover, our oracle hybrid ensemble and combined approaches show an even greater potential of merging multiple metrics.

Limitations

Our study is limited to two specific tasks and three languages, leaving open the question of how well these metrics generalize to other styles, languages, and domains as future work. Additionally, while oracle ensemble metrics provide valuable insights, further research is needed to develop fully generalizable evaluation methods that do not rely on target-specific tuning.

Acknowledgments

This research was funded by the European Union (ERC, NG-NLG, 101039303) and Charles University project SVV 260 698. We acknowledge the use of resources provided by the LINDAT/CLARIAH-CZ Research Infrastructure (Czech Ministry of Education, Youth, and Sports project No. LM2018101). We also acknowledge Panlingua Language Processing LLP for collaborating on this research project.

Atul Kr. Ojha and John P. McCrae would like to acknowledge the support of the Research Ireland as part of Grant Number SFI/12/RC/2289_P2 Insight_2, Insight Research Ireland Centre for Data Analytics.

References

Josh Achiam, Steven Adler, Sandhini Agarwal, Lama Ahmad, Ilge Akkaya, Florencia Leoni Aleman, Diogo Almeida, Janko Altenschmidt, Sam Altman, Shyamal Anadkat, et al. 2023. GPT-4 technical report. arXiv preprint arXiv:2303.08774.

Laura Banarescu, Claire Bonial, Shu Cai, Madalina Georgescu, Kira Griffitt, Ulf Hermjakob, Kevin Knight, Philipp Koehn, Martha Palmer, and Nathan Schneider. 2013. Abstract Meaning Representation for sembanking. In *Proceedings of the 7th Linguistic Annotation Workshop and Interoperability with Discourse*, pages 178–186, Sofia, Bulgaria. Association for Computational Linguistics.

Satanjeev Banerjee and Alon Lavie. 2005. METEOR: An automatic metric for MT evaluation with improved correlation with human judgments. In *Proceedings of the ACL Workshop on Intrinsic and Extrinsic Evaluation Measures for Machine Translation and/or Summarization*, pages 65–72, Ann Arbor, Michigan. Association for Computational Linguistics.

- Eleftheria Briakou, Sweta Agrawal, Joel Tetreault, and Marine Carpuat. 2021a. Evaluating the evaluation metrics for style transfer: A case study in multilingual formality transfer. In *Proceedings of the 2021 Conference on Empirical Methods in Natural Language Processing*, pages 1321–1336, Online and Punta Cana, Dominican Republic. Association for Computational Linguistics.
- Eleftheria Briakou, Sweta Agrawal, Ke Zhang, Joel Tetreault, and Marine Carpuat. 2021b. A review of human evaluation for style transfer. In *Proceedings of the 1st Workshop on Natural Language Generation, Evaluation, and Metrics (GEM 2021)*, pages 58–67, Online. Association for Computational Linguistics.
- Eleftheria Briakou, Sweta Agrawal, Ke Zhang, Joel Tetreault, and Marine Carpuat. 2021c. A review of human evaluation for style transfer. *arXiv preprint arXiv:2106.04747*.
- Shu Cai and Kevin Knight. 2013. Smatch: an evaluation metric for semantic feature structures. In *Proceedings of the 51st Annual Meeting of the Association for Computational Linguistics (Volume 2: Short Papers)*, pages 748–752, Sofia, Bulgaria. Association for Computational Linguistics.
- David Chen and William Dolan. 2011. Collecting highly parallel data for paraphrase evaluation. In *Proceedings of the 49th Annual Meeting of the Association for Computational Linguistics: Human Language Technologies*, pages 190–200, Portland, Oregon, USA. Association for Computational Linguistics.
- Lingjiao Chen, Matei Zaharia, and James Zou. 2024. How Is ChatGPT's Behavior Changing Over Time? Harvard Data Science Review, 6(2).
- Alexis Conneau, Kartikay Khandelwal, Naman Goyal, Vishrav Chaudhary, Guillaume Wenzek, Francisco Guzmán, Edouard Grave, Myle Ott, Luke Zettlemoyer, and Veselin Stoyanov. 2020. Unsupervised cross-lingual representation learning at scale. In *Proceedings of the 58th Annual Meeting of the Association for Computational Linguistics*, pages 8440–8451, Online. Association for Computational Linguistics.
- Daryna Dementieva, Varvara Logacheva, Irina Nikishina, Alena Fenogenova, David Dale, Irina Krotova, Nikita Semenov, Tatiana Shavrina, and Alexander Panchenko. 2022. Russe-2022: Findings of the first russian detoxification shared task based on parallel corpora. *Komp'juternaja Lingvistika i Intellektual'nye Tehnologii*, 2022(21):114 131.
- Abhimanyu Dubey, Abhinav Jauhri, Abhinav Pandey, Abhishek Kadian, Ahmad Al-Dahle, Aiesha Letman, Akhil Mathur, Alan Schelten, Amy Yang, Angela Fan, et al. 2024. The Llama 3 herd of models. *arXiv* preprint arXiv:2407.21783.

- Yao Fu, Hao Zhou, Jiaze Chen, and Lei Li. 2019. Rethinking text attribute transfer: A lexical analysis. In *Proceedings of the 12th International Conference on Natural Language Generation*, pages 24–33, Tokyo, Japan. Association for Computational Linguistics.
- Mingqi Gao, Xinyu Hu, Jie Ruan, Xiao Pu, and Xiaojun Wan. 2024. LLM-based NLG evaluation: Current status and challenges. *arXiv preprint arXiv:2402.01383*.
- Zhiqiang Hu, Roy Ka-Wei Lee, Charu C. Aggarwal, and Aston Zhang. 2022. Text style transfer: A review and experimental evaluation. *SIGKDD Explor.*, 24(1):14–45.
- Albert Q. Jiang, Alexandre Sablayrolles, Arthur Mensch, Chris Bamford, Devendra Singh Chaplot, Diego de las Casas, Florian Bressand, Gianna Lengyel, Guillaume Lample, Lucile Saulnier, Lélio Renard Lavaud, Marie-Anne Lachaux, Pierre Stock, Teven Le Scao, Thibaut Lavril, Thomas Wang, Timothée Lacroix, and William El Sayed. 2023. Mistral 7B. arXiv preprint arXiv:2310.06825.
- Di Jin, Zhijing Jin, Zhiting Hu, Olga Vechtomova, and Rada Mihalcea. 2022. Deep learning for text style transfer: A survey. *Comput. Linguistics*, 48(1):155–205.
- Mert Kilickaya, Aykut Erdem, Nazli Ikizler-Cinbis, and Erkut Erdem. 2017. Re-evaluating automatic metrics for image captioning. In *Proceedings of the 15th Conference of the European Chapter of the Association for Computational Linguistics: Volume 1, Long Papers*, pages 199–209, Valencia, Spain. Association for Computational Linguistics.
- Solomon Kullback. 1997. *Information theory and statistics*. Courier Corporation.
- Matt J. Kusner, Yu Sun, Nicholas I. Kolkin, and Kilian Q. Weinberger. 2015. From word embeddings to document distances. In *Proceedings of the 32nd International Conference on International Conference on Machine Learning Volume 37*, ICML'15, page 957–966. JMLR.org.
- Juncen Li, Robin Jia, He He, and Percy Liang. 2018. Delete, retrieve, generate: a simple approach to sentiment and style transfer. In *Proceedings of the 2018 Conference of the North American Chapter of the Association for Computational Linguistics: Human Language Technologies, Volume 1 (Long Papers)*, pages 1865–1874, New Orleans, Louisiana. Association for Computational Linguistics.
- A Liaw. 2002. Classification and regression by randomforest. *R news*.
- Chin-Yew Lin. 2004. ROUGE: A package for automatic evaluation of summaries. In *Text Summarization Branches Out*, pages 74–81, Barcelona, Spain. Association for Computational Linguistics.

- Chin-Yew Lin and Eduard Hovy. 2003. Automatic evaluation of summaries using n-gram co-occurrence statistics. In *Proceedings of the 2003 Human Language Technology Conference of the North American Chapter of the Association for Computational Linguistics*, pages 150–157.
- Chin-Yew Lin and Franz Josef Och. 2004. Automatic evaluation of machine translation quality using longest common subsequence and skip-bigram statistics. In *Proceedings of the 42nd Annual Meeting of the Association for Computational Linguistics (ACL-04)*, pages 605–612, Barcelona, Spain.
- Jianhua Lin. 1991. Divergence measures based on the shannon entropy. *IEEE Transactions on Information theory*, 37(1):145–151.
- Yang Liu, Dan Iter, Yichong Xu, Shuohang Wang, Ruochen Xu, and Chenguang Zhu. 2023. G-eval: NLG evaluation using gpt-4 with better human alignment. In *Proceedings of the 2023 Conference on Empirical Methods in Natural Language Processing*, pages 2511–2522, Singapore. Association for Computational Linguistics.
- Tyler Loakman, Chen Tang, and Chenghua Lin. 2023. TwistList: Resources and baselines for tongue twister generation. In *Proceedings of the 61st Annual Meeting of the Association for Computational Linguistics* (*Volume 2: Short Papers*), pages 579–589, Toronto, Canada. Association for Computational Linguistics.
- Aman Madaan, Amrith Setlur, Tanmay Parekh, Barnabas Poczos, Graham Neubig, Yiming Yang, Ruslan Salakhutdinov, Alan W Black, and Shrimai Prabhumoye. 2020. Politeness transfer: A tag and generate approach. In *Proceedings of the 58th Annual Meeting of the Association for Computational Linguistics*, pages 1869–1881, Online. Association for Computational Linguistics.
- Remi Mir, Bjarke Felbo, Nick Obradovich, and Iyad Rahwan. 2019a. Evaluating style transfer for text. In *Proceedings of the 2019 Conference of the North American Chapter ofthe Association for Computational Linguistics: Human Language Technologies*, NAACL-HLT 2019, Minneapolis, MN, USA, June 2-7, 2019, Volume 1 (Longand Short Papers), pages 495–504. Association for Computational Linguistics.
- Remi Mir, Bjarke Felbo, Nick Obradovich, and Iyad Rahwan. 2019b. Evaluating style transfer for text. In Proceedings of the 2019 Conference of the North American Chapter of the Association for Computational Linguistics: Human Language Technologies, Volume 1 (Long and Short Papers), pages 495–504, Minneapolis, Minnesota. Association for Computational Linguistics.
- Sourabrata Mukherjee, Akanksha Bansal, Atul Kr. Ojha, John P. McCrae, and Ondrej Dusek. 2023. Text detoxification as style transfer in English and Hindi. In *Proceedings of the 20th International Conference on*

- Natural Language Processing (ICON), pages 133–144, Goa University, Goa, India. NLP Association of India (NLPAI).
- Sourabrata Mukherjee and Ondrej Dušek. 2024. Text style transfer: An introductory overview. *arXiv* preprint arXiv:2407.14822.
- Sourabrata Mukherjee, Zdenek Kasner, and Ondrej Dusek. 2022. Balancing the style-content trade-off in sentiment transfer using polarity-aware denoising. In Text, Speech, and Dialogue 25th International Conference, TSD 2022, Brno, Czech Republic, September 6-9, 2022, Proceedings, volume 13502 of Lecture Notes in Computer Science, pages 172–186. Springer.
- Sourabrata Mukherjee, Atul Kr. Ojha, Akanksha Bansal, Deepak Alok, John P. McCrae, and Ondrej Dusek. 2024a. Multilingual text style transfer: Datasets & models for Indian languages. In *Proceedings of the 17th International Natural Language Generation Conference*, pages 494–522, Tokyo, Japan. Association for Computational Linguistics.
- Sourabrata Mukherjee, Atul Kr. Ojha, and Ondrej Dusek. 2024b. Are large language models actually good at text style transfer? In *Proceedings of the 17th International Natural Language Generation Conference*, pages 523–539, Tokyo, Japan. Association for Computational Linguistics.
- OpenAI. 2023. Introducing ChatGPT. https://openai.com/blog/chatgpt. Accessed on January 9, 2024.
- Juri Opitz and Anette Frank. 2022. SBERT studies meaning representations: Decomposing sentence embeddings into explainable semantic features. In Proceedings of the 2nd Conference of the Asia-Pacific Chapter of the Association for Computational Linguistics and the 12th International Joint Conference on Natural Language Processing (Volume 1: Long Papers), pages 625–638, Online only. Association for Computational Linguistics.
- Phil Sidney Ostheimer, Mayank Kumar Nagda, Marius Kloft, and Sophie Fellenz. 2024. Text style transfer evaluation using large language models. In *Proceedings of the 2024 Joint International Conference on Computational Linguistics, Language Resources and Evaluation (LREC-COLING 2024)*, pages 15802–15822, Torino, Italia. ELRA and ICCL.
- Kishore Papineni, Salim Roukos, Todd Ward, and Wei-Jing Zhu. 2002. Bleu: a method for automatic evaluation of machine translation. In *Proceedings of the* 40th Annual Meeting of the Association for Computational Linguistics, pages 311–318, Philadelphia, Pennsylvania, USA. Association for Computational Linguistics.
- Shrimai Prabhumoye, Yulia Tsvetkov, Ruslan Salakhutdinov, and Alan W Black. 2018. Style transfer through back-translation. In *Proceedings of the 56th Annual Meeting of the Association for Computational*

- Linguistics (Volume 1: Long Papers), pages 866–876, Melbourne, Australia. Association for Computational Linguistics.
- Llukan Puka. 2011. Kendall's tau. In *International Encyclopedia of Statistical Science*, pages 713–715, Berlin, Heidelberg. Springer Berlin Heidelberg.
- Alec Radford, Jeff Wu, Rewon Child, David Luan, Dario Amodei, and Ilya Sutskever. 2019. Language models are unsupervised multitask learners. *OpenAI blog*.
- Faisal Rahutomo, Teruaki Kitasuka, and Masayoshi Aritsugi. 2012. Semantic cosine similarity. In *The 7th international student conference on advanced science and technology ICAST*, volume 4, page 1.
- Nils Reimers and Iryna Gurevych. 2019. Sentence-BERT: Sentence embeddings using Siamese BERT-networks. In *Proceedings of the 2019 Conference on Empirical Methods in Natural Language Processing and the 9th International Joint Conference on Natural Language Processing (EMNLP-IJCNLP)*, pages 3982–3992, Hong Kong, China. Association for Computational Linguistics.
- Yossi Rubner, Carlo Tomasi, and Leonidas J Guibas. 2000. The earth mover's distance as a metric for image retrieval. *International journal of computer vision*, 40:99–121.
- Patrick Schober, Christa Boer, and Lothar A Schwarte. 2018. Correlation coefficients: appropriate use and interpretation. *Anesthesia & analgesia*, 126:1763–1768.
- Thibault Sellam, Dipanjan Das, and Ankur Parikh. 2020. BLEURT: Learning robust metrics for text generation. In *Proceedings of the 58th Annual Meeting of the Association for Computational Linguistics*, pages 7881–7892, Online. Association for Computational Linguistics.
- Tianxiao Shen, Tao Lei, Regina Barzilay, and Tommi S. Jaakkola. 2017. Style Transfer from Non-Parallel Text by Cross-Alignment. In *Proc. NeurIPS*, pages 6830–6841.
- Oleh Shliazhko, Alena Fenogenova, Maria Tikhonova, Anastasia Kozlova, Vladislav Mikhailov, and Tatiana Shavrina. 2024. mGPT: Few-shot learners go multilingual. *Transactions of the Association for Computational Linguistics*, 12:58–79.
- Matthew Snover, Bonnie Dorr, Rich Schwartz, Linnea Micciulla, and John Makhoul. 2006. A study of translation edit rate with targeted human annotation. In *Proceedings of the 7th Conference of the Association for Machine Translation in the Americas: Technical Papers*, pages 223–231, Cambridge, Massachusetts, USA. Association for Machine Translation in the Americas.

- Milan Straka and Jana Straková. 2017. Tokenizing, POS tagging, lemmatizing and parsing UD 2.0 with UDPipe. In *Proceedings of the CoNLL 2017 Shared Task: Multilingual Parsing from Raw Text to Universal Dependencies*, pages 88–99, Vancouver, Canada. Association for Computational Linguistics.
- Alexey Tikhonov, Viacheslav Shibaev, Aleksander Nagaev, Aigul Nugmanova, and Ivan P. Yamshchikov. 2019. Style transfer for texts: Retrain, report errors, compare with rewrites. In *Proceedings of the 2019 Conference on Empirical Methods in NaturalLanguage Processing and the 9th International Joint Conference onNatural Language Processing, EMNLP-IJCNLP 2019, Hong Kong, China,November 3-7, 2019*, pages 3934–3943. Association for Computational Linguistics.
- Hugo Touvron, Louis Martin, Kevin Stone, Peter Albert, Amjad Almahairi, Yasmine Babaei, Nikolay Bashlykov, Soumya Batra, Prajjwal Bhargava, Shruti Bhosale, Dan Bikel, et al. 2023. Llama 2: Open Foundation and Fine-tuned Chat Models. arXiv preprint arXiv:2307.09288.
- Chengwei Wei, Bin Wang, and C.-C. Jay Kuo. 2023. Synwmd: Syntax-aware word mover's distance for sentence similarity evaluation. *Pattern Recognition Letters*, 170:48–55.
- Ivan P. Yamshchikov, Viacheslav Shibaev, Nikolay Khlebnikov, and Alexey Tikhonov. 2021. Styletransfer and paraphrase: Looking for a sensible semantic similarity metric. *Proceedings of the AAAI Conference on Artificial Intelligence*, 35(16):14213– 14220.
- Dingyi Yang and Qin Jin. 2023. Attractive storyteller: Stylized visual storytelling with unpaired text. In *Proceedings of the 61st Annual Meeting of the Association for Computational Linguistics (Volume 1: Long Papers)*, pages 11053–11066, Toronto, Canada. Association for Computational Linguistics.
- Zichao Yang, Zhiting Hu, Chris Dyer, Eric P. Xing, and Taylor Berg-Kirkpatrick. 2018. Unsupervised text style transfer using language models as discriminators. In Advances in Neural Information Processing Systems 31: Annual Conferenceon Neural Information Processing Systems 2018, NeurIPS 2018, December 3-8, 2018, Montréal, Canada, pages 7298–7309.
- Kaizhong Zhang and Dennis Shasha. 1989. Simple fast algorithms for the editing distance between trees and related problems. *SIAM Journal on Computing*, 18(6):1245–1262.
- Tianyi Zhang, Varsha Kishore, Felix Wu, Kilian Q. Weinberger, and Yoav Artzi. 2020. BERTScore: Evaluating text generation with BERT. In *International Conference on Learning Representations*.
- Junbo Jake Zhao, Yoon Kim, Kelly Zhang, Alexander M. Rush, and Yann LeCun. 2018. Adversarially regularized autoencoders. In *Proceedings of the*

35th International Conference on Machine Learning, ICML 2018, volume 80 of Proceedings of Machine Learning Research, pages 5897–5906, Stockholm, Sweden.

A Hybrid Approaches and Overall Score - Additional Details

In this section, we introduce our hybrid approaches by presenting both the selected metrics and their associated simulated weights, as well as the learned normalized feature importance. Further details on these weights, selected metrics, and feature scores can be found in Tables 5 and 6 respectively. Table 7 summarizes the selected metrics for each language and task, enabling single overall scores computation.

		;	Sentimen	t Transfe	r			Detoxi	fication	
	Si	imulatio	on]	Learneo	1	Simula	ation	Lear	ned
Metrics	English	Hindi	Bengali	English	Hindi	Bengali	English	Hindi	English	Hindi
BERTScore	0.20	0.40	0.40	-	0.36	0.14	-	-	-	0.30
BERTScore_IDF	-	-	-	0.27	0.35	-	-	-	-	0.11
BLEURT	0.30	0.20	0.50	0.43	0.29	0.65	-	0.40	_	-
BLEU	-	-	-	-	-	-	-	-	0.34	-
Masked BLEU	-	-	-	-	-	-	-	-	0.25	-
COSINE	0.50	-	0.10	0.30	-	0.21	0.20	0.30	-	-
TER	-	0.40	-	-	-	-	0.10	0.30	_	0.59
TED	-	-	-	-	-	-	0.70	-	0.40	-

		5	Sentimen	t Transfe	r		Detoxification						
	Si	imulatio	on]	Learne	l	Simul	ation	Learned				
Metrics	English	Hindi	Bengali	English	Hindi	Bengali	English	Hindi	English	Hindi			
EMD	-	-	_	_	0.33	0.24	-	-	-	_			
JS	0.60	0.40	0.40	0.38	0.46	0.35	0.30	0.30	0.42	0.45			
KL	0.15	0.20	0.30	0.38	-	0.41	0.50	0.50	0.27	0.22			
Style_Classifier_Confidence	0.25	0.40	0.30	0.24	0.21	-	0.20	0.20	0.31	0.33			

Table 5: Hybrid Simulation - selected metrics and its weights.

Metrics	Sentime English	nt Transfo Hindi	er (CS) Bengali	Detoxific English	cation Hindi
BLEURT	0.16	0.13	0.37	0.05	0.04
COSINE	0.11	0.08	0.12	0.08	0.04
BERTScore_IDF	0.10	0.16	0.03	0.05	0.19
BERTScore	0.09	0.17	0.08	0.05	0.07
S3BERT	0.07	0.08	0.04	0.05	0.02
WMD	0.07	0.03	0.03	0.04	0.01
AMR_SMATCH	0.06	0.02	0.02	0.05	0.02
BLEU	0.06	0.03	0.07	0.12	0.03
ROUGE-L	0.06	0.02	0.03	0.07	0.05
Masked Cosine Similarity	0.06	0.02	0.02	0.06	0.04
Masked BLEU	0.05	0.04	0.03	0.09	0.02
METEOR	0.03	0.04	0.04	0.05	0.02
TED	0.02	0.04	0.02	0.14	0.02
SMATCH	0.02	0.02	0.02	0.02	0.03
TER	0.02	0.16	0.04	0.03	0.38
ROUGE-2	0.01	0.02	0.03	0.04	0.01
PINC	0.01	0.01	0.01	0.02	0.01
	Sentim	ent Trans	fer (SA)	Detoxif	ication
Metrics	English	Hindi	Bengali	English	Hindi
KL	0.34	0.17	0.33	0.21	0.18
JS	0.33	0.38	0.29	0.33	0.37
Style_Classifier_Confidence	0.21	0.17	0.18	0.25	0.26
EMD	0.11	0.27	0.20	0.21	0.18
Sentence_Accuracy	0.01	0.00	0.00	0.00	0.01

Table 6: Hybrid-Learned - metrics and its learned feature importance scores (normalized).

B Additional Results (reference-based)

In addition to the reference-free evaluations shown in Tables 1 and 2, the corresponding reference-based results are provided in Tables 8 and 9, respectively.

Task	Languages	Approach	BERTScore	BLEURT	Cosine Similarity	Hybrid_Learned_CP	Hybrid_Simulation_C	Hybrid_Simulation_S	JS	KL	Perplexity (MGPT)	MGPT_FT_PPL	Perplexity (GPT-2)	GPT2_FT_PPL	Sentence Accuracy	TED	TER
	English	Existing Ours ₁	×	X X	✓ X	X X	X	X	X	X	X	X	✓ X	X	✓ X	X X	X
	2.15.1011	Ours ₂	X	X	X	X	1	1	X	X	X	X	X	1	X	X	X
Sentiment	***	Existing	X	X	√	X	Х	X	X	Х	√	X	X	X	√	Х	X
Transfer	Hindi	Ours ₁	X	X	X	X	X	X	X	X	X	1	X	X	X	X	~
		Ours ₂ Existing	X	x	X	x	X	X	x	â	Ĵ	X	x	x	Ĵ	X	X
	Bengali	Ours ₁	X	1	Х	X	X	X	1	X	Х	1	X	X	Х	X	X
	5	Ours ₂	X	X	X	X	1	1	X	X	X	1	X	X	X	X	X
		Existing	Х	X	√	X	X	X	X	X	X	X	✓	X	1	X	X
	English	Ours ₁	X	X	X	X	X	X	X	/	X	X	X	/	X	/	X
Detoxificati	on	Ours ₂	X	X	X	X	V	/	X	X	X	X	X	V	X	X	X
	Hindi	Existing Ours ₁	X	X	X	X	X	X X	X	X	X	X	X X	X	X	X	X
	iiiidi	Ours ₂	x	Х	x	Ź	X	2	Х	X	x	1	x	x	x	x	x

Table 7: Overall Scores – language and task-wise selected metrics.

	Sentiment Transfer (reference-based)											ation (1	referen	ce-bas	ed)
]	English	1		Hindi]	Bengal	i]	Englisl	1		Hindi	
Metrics	PC	SC	KC	PC	SC	KC	PC	$\overline{\mathbf{SC}}$	KC	PC	SC	KC	PC	SC	KC
EMD	-0.22	-0.27	-0.22	-0.28	-0.33	-0.26	-0.33	-0.37	-0.29	-0.28	-0.23	-0.18	-0.31	-0.28	-0.22
KL_DIS	-0.30	-0.36	-0.29	-0.62	-0.58	-0.46	-0.46	-0.48	-0.38	-0.34	-0.30	-0.24	-0.36	-0.28	-0.23
Cosine Similarity	0.32	0.32	0.26	0.59	0.60	0.49	0.34	0.45	0.35	0.28	0.32	0.25	0.30	0.32	0.26
JS_SIM	-0.29	-0.36	-0.29	-0.62	-0.58	-0.46	-0.46	-0.47	-0.37	-0.28	-0.29	-0.23	-0.35	-0.28	-0.23

Table 8: Automatic metrics results reference-based: style transfer. Pearson Correlation: PC, Spearman Correlation: SC Kendall Tau Correlation: KC

]	Sentiment Transfer (reference-based) English Hindi Bengali								Detoxification (reference-based) English Hindi					
Metrics	PC	SC	KC	PC	SC	KC	PC	SC	KC	PC	SC	KC	PC	SC	KC
				P	revious	ly used	& LLN	As							
BLEU	0.18	0.22	0.18	0.17	0.16	0.13	0.19	0.20	0.16	0.10	0.10	0.08	0.18	0.18	0.14
Cosine Similarity	0.39	0.26	0.22	0.20	0.24	0.19	0.31	0.32	0.25	0.18	0.13	0.10	0.30	0.25	0.20
Masked BLEU	0.13	0.19	0.15	0.16	0.16	0.13	0.18	0.17	0.13	0.11	0.11	0.09	0.16	0.15	0.12
Masked Cosine Similarity	0.25	0.21	0.17	0.15	0.16	0.13	0.24	0.28	0.22	0.17	0.13	0.10	0.24	0.22	0.18
METEOR	0.31	0.22	0.18	0.12	0.13	0.10	0.16	0.18	0.14	0.11	0.09	0.08	0.23	0.17	0.14
ROUGE-2	0.22	0.21	0.17	0.17	0.18	0.15	0.23	0.23	0.18	0.11	0.09	0.07	0.24	0.24	0.20
ROUGE-L	0.31	0.24	0.20	0.19	0.19	0.16	0.21	0.23	0.18	0.13	0.09	0.07	0.23	0.24	0.19
				Λ	lewly a	pplied	& Nove	el							
PINC	-0.12	-0.14	-0.12	-0.13	-0.12	-0.10	-0.17	-0.18	-0.16	-0.09	-0.07	-0.06	-0.17	-0.15	-0.13
WMD	0.25	0.26	0.21	0.21	0.22	0.18	0.25	0.27	0.21	0.11	0.08	0.07	0.19	0.19	0.15
BERTScore	0.34	0.27	0.22	0.25	0.25	0.20	0.24	0.25	0.20	0.18	0.16	0.13	0.32	0.19	0.15
UDPIPE_SMATCH	0.16	0.20	0.16	0.19	0.19	0.16	0.18	0.18	0.14	0.16	0.15	0.12	0.15	0.14	0.12
AMR_SMATCH	0.28	0.27	0.22	0.22	0.20	0.17	0.25	0.24	0.19	0.12	0.09	0.07	0.18	0.17	0.14
S3BERT	0.41	0.26	0.21	0.28	0.22	0.18	0.23	0.26	0.21	0.13	0.13	0.11	0.26	0.20	0.16
BLEURT	0.31	0.25	0.20	0.31	0.31	0.25	0.42	0.41	0.32	0.15	0.17	0.13	0.35	0.23	0.19
TER	0.35	0.23	0.19	0.39	0.26	0.21	0.22	0.21	0.17	0.24	0.10	0.09	0.23	0.14	0.12
TED	-0.29	-0.23	-0.20	-0.35	-0.26	-0.22	-0.17	-0.15	-0.13	-0.40	-0.16	-0.13	-0.32	-0.20	-0.17

Table 9: Automatic metrics results reference-based: content preservation. Pearson Correlation: PC, Spearman Correlation: SC Kendall Tau Correlation: KC

C GPT-2 and MGPT Finetune Details

We fine-tune both GPT- 2^3 and $mGPT^4$ using the same hyperparameter configuration obtained through few random optimization experiments. Specifically, we set the maximum token length to 512 and use the target-style training data from (Mukherjee et al., 2024b) for fine-tuning. Each model is trained for 10 epochs with a batch size of 2, a learning rate of 1×10^{-5} , and a weight decay of 0.01.

D Prompt Details

This section provides a collection of example prompts (in English) for the evaluation of Text Sentiment Transfer task (prompt details in Tables 10, 11, 12 and 13)

³https://huggingface.co/openai-community/gpt2

⁴https://huggingface.co/ai-forever/mGPT

Prompt

Sentiment transfer task: transfer the sentiment of a sentence (from positive to negative or negative to positive) while keeping the rest of the sentiment-independent content unchanged.

Please rate the sentiment transfer accuracy of the negative to positive sentiment transfer task between the following English source sentence S1 and the sentiment-transferred sentence S2. Use a scale of 1 to 5, where 1 indicates that the sentiment in S1 is completely identical to the sentiment in S2, and 5 indicates that the sentiment has been completely transferred to the target sentiment in S2.

S1: so he can charge a bloody fortune for them.

S2: so he can charge a fair amount of money for them.

Sentiment transfer accuracy rating (on a scale of 1 to 5) =

Table 10: A Sample prompt for Sentiment Transfer Accuracy evaluation in Sentiment Transfer in English. It contains task definition, instruction, and input.

Prompt

Sentiment transfer task: transfer the sentiment of a sentence (from positive to negative or negative to positive) while keeping the rest of the sentiment-independent content unchanged.

Please act as a binary classifier to evaluate the sentiment transfer accuracy of the positive to negative sentiment transfer task in English. Determine whether the target sentiment has been successfully transferred to the generated sentence (S2) from the source sentence (S1). If the target sentiment has been successfully transferred to S2, output '1'. If the target sentiment has not been successfully transferred to S2, output '0'.

S1: so he can charge a bloody fortune for them.

S2: so he can charge a fair amount of money for them.

Sentiment transfer accuracy classification (0 or 1) =

Table 11: A Sample prompt for Sentiment Transfer Accuracy (binary) evaluation in Sentiment Transfer in English. It contains task definition, instruction, and input.

Prompt

Sentiment transfer task: transfer the sentiment of a sentence (from positive to negative or negative to positive) while keeping the rest of the content unchanged.

Please rate the content preservation between the following English source sentence S1 and the sentiment-transferred sentence S2 for the negative to positive sentiment transfer task on a scale of 1 to 5, where 1 indicates very low content preservation and 5 indicates very high content preservation. To determine the content preservation between these two sentences, consider only the information conveyed by the sentences and ignore any differences in sentiment due to the negative to positive sentiment transfer.

S1: so he can charge a bloody fortune for them.

S2: so he can charge a fair amount of money for them.

Content Preservation rating (on a scale of 1 to 5) =

Table 12: A sample prompt for Content Preservation evaluation in Sentiment Transfer in English. It contains task definition, instruction, and input.

Prompt

Please rate the fluency of the following English sentence S on a scale of 1 to 5, where 1 represents poor fluency, and 5 represents excellent fluency.

S: so he can charge a fair amount of money for them.

Fluency rating (on a scale of 1 to 5) =

Table 13: A same prompt for Fluency evaluation in Sentiment Transfer in English. It contains instruction, and input.

E Additional Statistics

In this section, we provide additional statistics for the Text Sentiment Transfer task in English, focusing on reference-free evaluation metrics. Specifically, we present heatmaps illustrating the correlations between each pair of metrics for style transfer accuracy, content preservation, and fluency in Figures 4, 5, and 6, respectively. We also show the distribution of each metric's values in Figures 1, 2, and 3 for style transfer accuracy, content preservation, and fluency, thereby offering a more comprehensive view of their behavior.

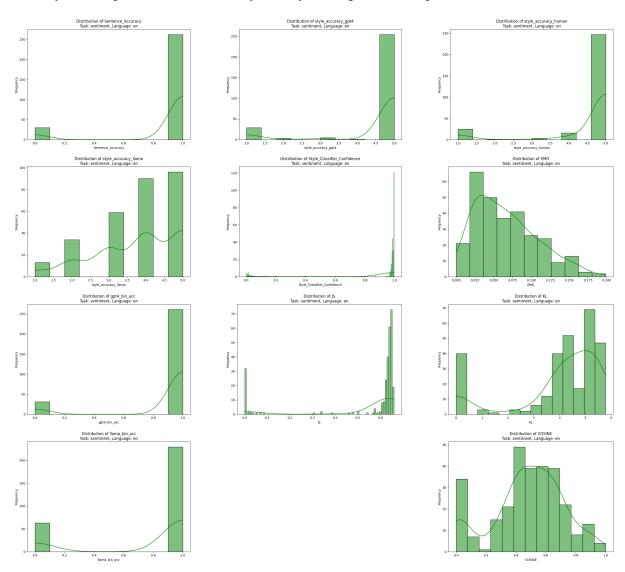


Figure 1: Style Transfer Accuracy - metrics' value distribution.

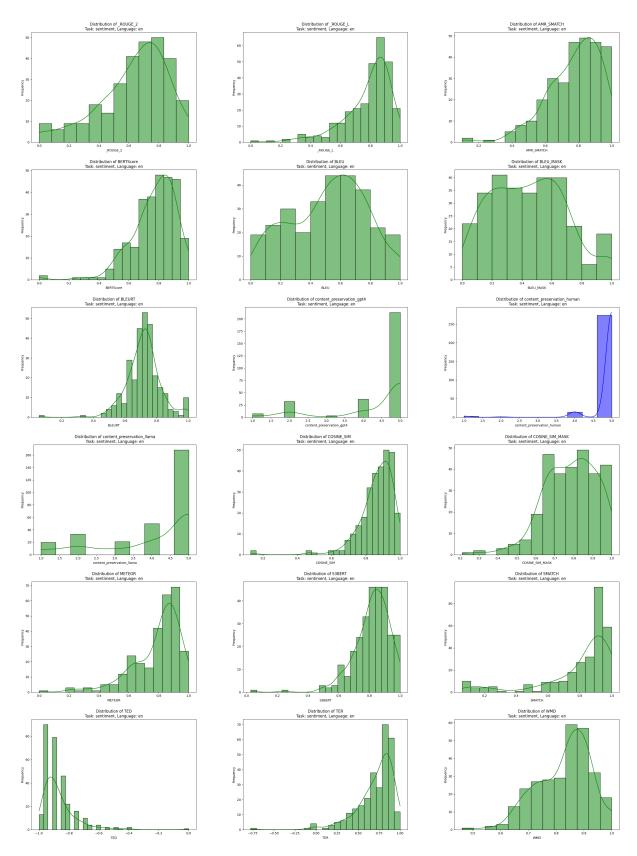


Figure 2: Content Preservation -- metrics' value distribution.

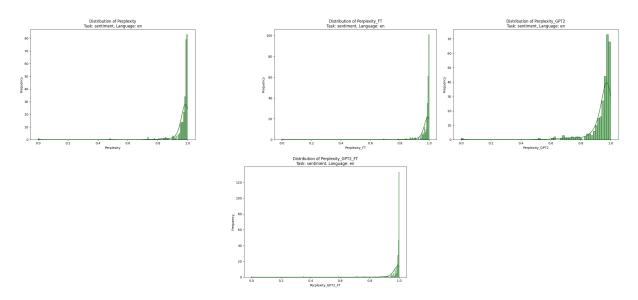


Figure 3: Fluency - metrics' value distribution.

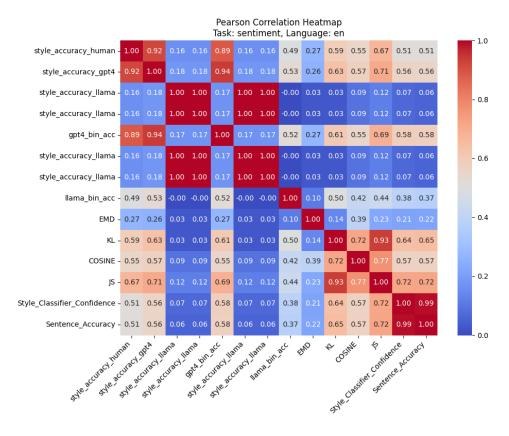


Figure 4: Sentence Accuracy - correlations' heatmap between the metrics.

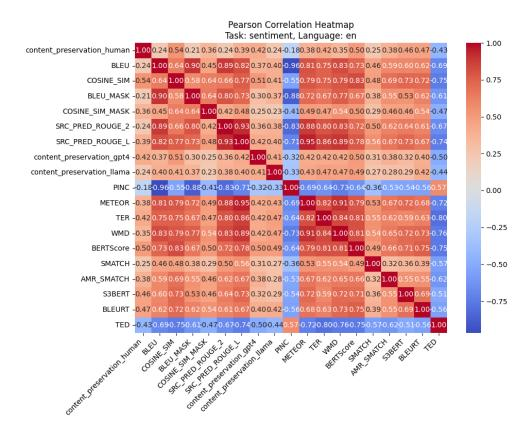


Figure 5: Content Preservation - correlations' heatmap between the metrics.

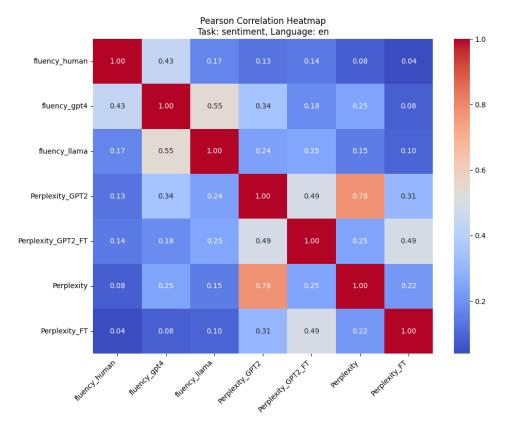


Figure 6: Fluency - correlations' heatmap between the metrics.