# CAUSE: Counterfactual Assessment of User Satisfaction Estimation in Task-Oriented Dialogue Systems

Amin Abolghasemi<sup>1</sup>, Zhaochun Ren<sup>1</sup>, Arian Askari<sup>1</sup>, Mohammad Aliannejadi<sup>2</sup> Maarten de Rijke<sup>2</sup>, Suzan Verberne<sup>1</sup>

<sup>1</sup>Leiden University, Netherlands
<sup>2</sup>University of Amsterdam, Netherlands
{m.a.abolghasemi, z.ren, a.askari, s.verberne}@liacs.leidenuniv.nl
{m.aliannejadi, m.derijke}@uva.nl

#### **Abstract**

An important unexplored aspect in previous work on user satisfaction estimation for Task-Oriented Dialogue (TOD) systems is their evaluation in terms of robustness for the identification of user dissatisfaction: current benchmarks for user satisfaction estimation in TOD systems are highly skewed towards dialogues for which the user is satisfied. The effect of having a more balanced set of satisfaction labels on performance is unknown. However, balancing the data with more dissatisfactory dialogue samples requires further data collection and human annotation, which is costly and time-consuming. In this work, we leverage large language models (LLMs) and unlock their ability to generate satisfaction-focused counterfactual dialogues to augment the set of original dialogues of a test collection. We gather human annotations to ensure the reliability of the generated samples. We evaluate two opensource LLMs as user satisfaction estimators on our augmented collection against state-of-theart fine-tuned models. Our experiments show that when used as few-shot user satisfaction estimators, open-source LLMs show higher robustness to the increase in the number of dissatisfaction labels in the test collection than the fine-tuned state-of-the-art models. Our results shed light on the need for data augmentation approaches for user satisfaction estimation in TOD systems. We release our aligned counterfactual dialogues, which are curated by human annotation, to facilitate further research on this topic.1

## 1 Introduction

Task-oriented dialogue (TOD) systems help users complete specific tasks, e.g., booking a hotel or restaurant, through conversations (Feng et al., 2022; Sen et al., 2023; Wang et al., 2022; Zeng et al., 2023). User satisfaction estimation (USE) is a key task in TOD systems, aiming to measure the extent

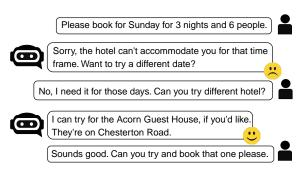


Figure 1: Example dialogue (snippet) between the user and the system from the MultiWOZ benchmark.

to which users are satisfied with the dialogue they are having with the system (see Figure 1). USE has various applications as it can be viewed as a continuous approximation of human feedback for the quality of the dialogue. Such feedback enables human intervention for users who are having a dissatisfactory dialogue with the system. Furthermore, it serves as a scalable method for the automatic evaluation of dialogue systems and helps identify and optimize a dialogue system's shortcomings (Song et al., 2023; Ye et al., 2023).

Prior work has studied user satisfaction estimation in TOD systems (Deng et al., 2022; Hu et al., 2023; Sun et al., 2021; Ye et al., 2023) based on the user satisfaction simulation (USS) benchmark, which consists of several datasets annotated with user satisfaction labels by Sun et al. (2021). However, the robustness of user satisfaction estimators for the identification of user dissatisfaction is an unexplored aspect in these works as most of the datasets are highly skewed towards the dialogues for which the user is satisfied. Put another way, the impact of a more balanced set of satisfaction labels on the performance of the USE models remains unknown. Nevertheless, balancing the data with more dissatisfactory dialogue samples demands further dialogue collection and human annotation which is costly and time-consuming.

To begin to address the issues raised above, we aim to expand the current imbalanced benchmarks

<sup>&</sup>lt;sup>1</sup>Available at https://github.com/aminvenv/use

of TOD systems with more dissatisfactory dialogues. To this aim, we leverage large language models (LLMs) and unlock their ability to generate counterfactual task-oriented dialogue samples. We use counterfactual utterance generation to generate counterpart dialogue samples with an opposite satisfaction score for a given input dialogue sample, thereby increasing the number of dissatisfactionlabeled samples in the test collections. Following the definition of user satisfaction and the annotation guidelines from the original work in which Multi-WOZ (Eric et al., 2020) and SGD (Rastogi et al., 2020) were annotated for user satisfaction levels,<sup>2</sup> we conduct human annotation on the counterfactual dialogues to ensure the quality and reliability of the generated utterances. By doing so, we introduce two augmented versions of the test collections for MultiWOZ and SGD benchmarks.

We focus on binary satisfaction levels, i.e., dissatisfaction and satisfaction. We argue that (i) binary labels reduce the subjectivity of annotators in labeling the dialogue, and (ii) binary satisfaction could be more relevant in some TOD system contexts, since in real-world use cases, e.g., posthoc analysis of dialogue systems, one might only look for identification of the cases where the user is dissatisfied with the dialogue and discard the cases where the dialogue proceeds smoothly and normally. In other words, for our purposes classifying whether a dialogue is dissatisfactory or not is of more importance than classifying a normal (rating 3 in a five-point scale satisfaction levels) or satisfying (rate 4) from a very satisfying dialogue (rate 5). Table 1 shows both the five-point scale and the binary-level mapping of the MultiWOZ and SGD datasets used by Sun et al. (2021). As Table 1 indicates, the current evaluation test collections for user satisfaction estimation in TOD systems are highly imbalanced towards the normal satisfaction label (3). In the binary-level satisfaction setting, this imbalance results in most dialogue samples being annotated with satisfaction labels, while the remaining samples are labeled as dissatisfaction.

Recently, Hu et al. (2023) have shown that Chat-GPT's ability to predict user satisfaction scores is comparable to that of fine-tuned state-of-the-art models. This comparable performance was only based on in-context few-shot learning (i.e., without fine-tuning) (Brown et al., 2020; Min et al.,

| Rating          | MultiWOZ | SGD    |
|-----------------|----------|--------|
| 1               | 12       | 5      |
| 2               | 725      | 769    |
| 3               | 11,141   | 11,515 |
| 4               | 669      | 1,494  |
| 5               | 6        | 50     |
| Dissatisfaction | 737      | 774    |
| Satisfaction    | 11,816   | 13,059 |

Table 1: Data statistics of MultiWOZ and SGD on five-point and two-point satisfaction scales.

2022; Perez et al., 2021; Zhao et al., 2021). We examine to what extent this finding on estimating user satisfaction generalizes to open-source LLMs. We use two open-source LLMs, namely, Zephyr-7b-beta<sup>3</sup> and Mistral-7B-Instruct<sup>4</sup> (to which we refer as Zephyr and MistralIF, respectively), and evaluate their performance on user satisfaction estimation on the MultiWOZ and SGD datasets.

Our experiments show that when we incorporate more dissatisfactory dialogue samples in the test collections with our methodology for generating counterfactual dissatisfying utterances, LLMs can significantly outperform the state-of-the-art fine-tuned models. We argue that this discrepancy in the performance of models across more balanced test sets is due to the imbalanced training sets with plentiful dialogue samples with satisfaction labels.

We summarize our contributions as follows:

- We show and unlock the power of LLMs in generating satisfaction-focused counterfactual dialogues in TOD systems, paving the way for data augmentation in USE for TOD systems.
- We conduct human evaluations on our generated counterfactual dialogue samples and augment the test collections of MultiWOZ and SGD benchmarks
- Through the robustness study of USE, we find that the performance of fine-tuned state-of-theart estimators drastically decreases with an increase in dissatisfaction-labeled dialogues in test collections.
- We show that open-source LLMs, when used in few-shot USE, maintain higher robustness in identifying user dissatisfaction in TOD systems than state-of-the-art fine-tuned estimators.

<sup>&</sup>lt;sup>2</sup>We contacted the authors of (Sun et al., 2021) in which the datasets were originally annotated with satisfaction scores.

<sup>3</sup>https://huggingface.co/HuggingFaceH4/
zephyr-7b-beta

<sup>4</sup>https://huggingface.co/mistralai/
Mistral-7B-Instruct-v0.2

## 2 Related Work

#### 2.1 User Satisfaction Estimation in TODSs

User satisfaction estimation has been studied in the context of various information retrieval and natural language processing tasks, including conversational recommender systems (Siro et al., 2022, 2023) and TOD systems (Deng et al., 2022; Pan et al., 2022; Ye et al., 2023). In TOD systems, the goal of the user is to complete a specific task, e.g., booking a hotel, reserving a ticket. Depending on the flow of conversation between the user and the TOD system, user satisfaction can vary throughout the dialogue (Sun et al., 2023a). Predicting the extent to which the user is satisfied with the dialogue is defined as user satisfaction estimation. Sun et al. (2021) study user satisfaction estimation in TOD systems and propose a benchmark for the task consisting of several datasets. They find that the core reason for user dissatisfaction is the system's failure to accurately understand the user's requests or manage their requirements effectively. Kim and Lipani (2022) propose a multi-task framework and show that user satisfaction estimation, action prediction, and utterance generation tasks can benefit from each other via positive transfer across tasks. Ye et al. (2023) model user satisfaction across turns as an event sequence and use the dynamics in this sequence to predict user satisfaction for a current turn in the dialogue. Hu et al. (2023) leverage ChatGPT as a user satisfaction estimator and use the satisfaction scores as feedback for training a dialogue utterance generation model.

### 2.2 Counterfactual Data Generation

Generating counterfactual data samples has been studied across various natural language processing tasks (Abolghasemi et al., 2024; Miao et al., 2023; Wen et al., 2022; Zhang et al., 2023). Specifically, there is a body of prior work on generating counterfactual dialogues. Li et al. (2020) and Huang et al. (2021) explore counterfactual dialogue generation in the context of dialogue state tracking (DTS) task. Calderon et al. (2022) focus on the multi-label intent prediction of utterances from information-seeking dialogues and produce domain-counterfactual samples. These samples are similar to the original samples in every aspect, including the task label, yet their domain is altered to a specified one. Ben-David et al. (2021) study counterfactual data generation in the context of intent prediction; they address counterfactual generation, not for generating a system utterance, but for a user utterance, in contrast to the approach we take in this paper.

There is also prior work on counterfactual data generation using LLMs, as they have shown to be highly capable in natural language generation tasks (Asai et al., 2023; Askari et al., 2024). For instance, Li et al. (2023) explore the strengths and weaknesses of LLMs in generating counterfactual data samples. However, to the best of our knowledge, there is no prior work on satisfaction-focused counterfactual dialogue generation, which we study in this work.

#### 3 User Satisfaction Estimation

We formulate the task of user satisfaction estimation (USE) as follows. Given dialogue context  $\mathcal{D}$  with T turns as  $\mathcal{D} = \{(U_1, R_1), (U_2, R_2), \ldots, (U_T, R_T)\}$ , where  $U_t$  and  $R_t$  stand for the t-th user utterance and system response, respectively, the goal is to estimate the user satisfaction s at the turn T. Therefore, the task objective is to learn a prediction model  $P(s_T|\mathcal{D})$ , where  $s_T$  is the user satisfaction at the T-th turn.

# 4 Methodology

#### 4.1 Counterfactual Utterance Generation

Annotated dialogues with user satisfaction labels are not necessary available upon deploying TOD systems. Moreover, obtaining annotations with user satisfaction labels is both expensive and laborintensive. However, LLMs have enabled quality text generation across various tasks (Bonifacio et al., 2022; Sun et al., 2023b; Yin et al., 2023; Yu et al., 2022). We take advantage of these models in order to generate new dialogue samples with a presumed satisfaction label in order to make up for the imbalance that exists in the benchmarks used for the evaluation of user satisfaction estimation.

Utterance Generation Task Formulation. Given a dialogue context  $\mathcal{D} = \{(U_1,R_1), (U_2,R_2), \ldots, (U_T,R_T)\}$  with T turns, the goal is to generate  $\widehat{R}_T$  in order to obtain  $\widehat{\mathcal{D}} = \{(U_1,R_1), (U_2,R_2), \ldots, (U_T,\widehat{R}_T)\}$ , where the user satisfaction label for the T-th turn for dialogue  $\widehat{\mathcal{D}}$  is the opposite of user satisfaction label for  $\mathcal{D}$ . Our definition of counterfactual utterance is based on the annotation guidelines in (Sun et al., 2021), in which Multi-WOZ and SGD with user satisfaction labels are introduced.

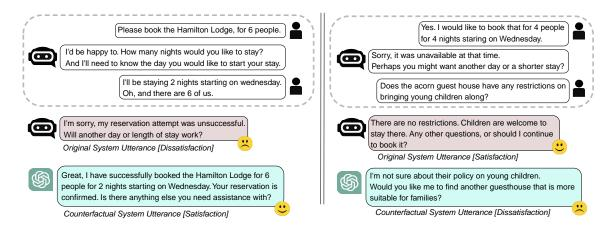


Figure 2: Examples of generated counterfactual system utterances. Dissatisfaction to Satisfaction (left) and vice versa (right). See Figure 7 in the Appendix for the full dialogues corresponding to these examples.

In order to generate a counterfactual response  $\widehat{R}_T$  for a given system response R, we use few-shot in-context learning (ICL) with LLMs (Brown et al., 2020; Perez et al., 2021). Here, we provide the LLM GPT-4 with an instruction regarding what a counterfactual system utterance means. We do that both when we have a satisfaction-labeled dialogue sample or a dissatifaction-labeled one. Figure 6 in the Appendix shows the prompt used for generating counterfactual system utterances using GPT-4. Clearly, we perform the generation in a dialogue-aware manner, i.e., the generation of counterfactual system utterance  $\widehat{\mathcal{R}}$  is conditioned on the history of the dialogue between the user and the system.

Figure 2 shows two samples of counterfactual utterance generation. As the figure (left) shows, the counterfactual generation process is context-aware, meaning that the generated counterfactual system utterance includes information from the previous turns (i.e., context) of dialogue.

## 4.2 User Satisfaction Estimation using LLMs

Enabling zero-shot/few-shot (in-context learning) user satisfaction estimation could be of great use for the development and evaluation of dialogue systems. Such an in-context learning setup for the inference of user satisfaction labels facilitates the deployment of such systems as zero-shot/few-shot learning and removes the need for training samples which are costly to obtain. For instance, Hu et al. (2023) show that ChatGPT can provide a comparable performance to supervised methods. They employ ChatGPT as a user simulator to obtain user feedback on the generated utterances. While Hu et al. (2023) use zero-shot/few-shot in-context learning with a proprietary language model for user satisfaction estimation, we evaluate the perfor-

mance of open-source models.

Few-shot In-context Learning. In order to estimate user satisfaction for a given dialogue, we use few-shot in-context learning (Brown et al., 2020; Perez et al., 2021). Figure 3 shows the prompt used for estimating user satisfaction using few-shot incontext learning with the two LLMs Zephyr (Tunstall et al., 2023) and MistralIF (Jiang et al., 2023).

# Instruction: We want to label the user satisfaction for example dialogues. The description of 2 labels is as follows: "Dissatisfied": The system fails to understand or fulfill user's request in any way. "Satisfied": The system understands users request and either "partially" or "fully" satisfies the request or provides information on how the request can be fulfilled. Example 1: {Example Dialogue 1} Label of Example 1 is "Satisfied". Example 2: {Example Dialogue 2} Label of Example 2 is "Dissatisfied". {Input Dialogue} Label of Example 3 is:

Figure 3: The input used as the prompt for LLMs in order to predict the user satisfaction label.

# 5 Experimental Setup

#### 5.1 Benchmarks

We evaluate the models on the Multi-Domain Wizard-of-Oz (MultiWOZ) (Eric et al., 2020) and Schema Guided Dialogue (SGD) (Rastogi et al., 2020) benchmarks in our experimental setup. MultiWOZ and SGD are two commonly-used multi-domain task-oriented dialogue datasets and were initially annotated with user satisfaction scores by

Sun et al. (2021). We leverage the data splits used in prior work (Deng et al., 2022; Ye et al., 2023). Table 2 shows the statistics of train/validation/test splits in the MultiWOZ and SGD benchmarks.

|                                   | MultiWOZ |        |      | SGD   |        |      |  |
|-----------------------------------|----------|--------|------|-------|--------|------|--|
| Label                             | Train    | Valid. | Test | Train | Valid. | Test |  |
| #Satisfaction<br>#Dissatisfaction |          |        |      |       |        |      |  |
| #Total                            | 6746     | 840    | 851  | 7477  | 915    | 924  |  |

Table 2: Statistics of train/validation/test sets for the original test samples.

We also note that in this paper we only work on turn-level satisfaction labeling. Generating a counterfactual sample for a complete dialogue requires more stratified and complicated dialogue generation methods that are beyond the scope of this paper.

#### **5.2** Evaluation Metrics

Following (Hu et al., 2023; Sun et al., 2021; Ye et al., 2023), we use Accuracy, Precision (the proportion of the predicted correct labels over the number of predicted labels), Recall (the proportion of the predicted correct labels over the number of actual labels), and the F1-score (the harmonic mean of precision and recall) as our evaluation metrics.

## 5.3 Baselines

BERT. BERT (Devlin et al., 2019) is a widely-used baseline as satisfaction label classifier in prior work (Deng et al., 2022; Kim and Lipani, 2022; Sun et al., 2021; Ye et al., 2023). BERT achieves state-of-theart performance in (Sun et al., 2021) and Hu et al. (2023) shows that it outperforms ChatGPT in few-shot setting. We replicate the implementation from (Sun et al., 2021) for this baseline. In addition, we up-sample the dissatisfaction class by orders of 10x up to 50x and include the models with the best and the second best performance in our results.

ASAP. ASAP is our second baseline for the evaluation against LLMs for user satisfaction estimation. Ye et al. (2023) propose ASAP as user satisfaction estimator in which they leverage Hawkes processes (Mei and Eisner, 2017) to capture the dynamics of user satisfaction across turns within a dialogue. Ye et al. (2023) show that ASAP achieves state-of-the-art performance over a variety of baselines. We conduct the same aforementioned upsampling approach of BERT for ASAP.

#### 5.4 Human Annotation

To evaluate the quality of the generated counterfactual dialogues we conduct human evaluation on the samples for both MultiWOZ and SGD benchmarks. We use two human annotators (and a third in the case of disagreement) and annotate the counterfactual dialogues in terms of "user satisfaction," and "dialogue coherence."

**Dialogue Coherence (DC)**. DC refers to the degree to which a generated counterfactual is relevant (fitting) to the previous turns in the dialogue, i.e., if the counterfactual system utterance is coherent with the dialogue history. An example of a non-coherent counterfactual system utterance is a case where the system answers a request for booking a hotel in a city with a response regarding the reservation of a restaurant in that city.

User Satisfaction Labeling. In the counterfactual dialogues, we only replace the last system utterance with a counterfactual one. To verify the effect of this change, we ask our annotators to label the whole dialogue in terms of user satisfaction. In the annotation pool, we mix the counterfactual dialogues with actual dialogues to prevent any learning bias. We use the same guidelines as Sun et al. (2021) with a slight difference where we exchange the five-point scale rating with a binarylevel satisfaction rating. We also note that, following Sun et al. (2021), we use before-utterance (BU) prediction of user satisfaction scores (Kim and Lipani, 2022). In this approach, user satisfaction is estimated after a system utterance and before the next user utterance. This is in contrast to after-utterance (AU) prediction (Bodigutla et al., 2020; Cai and Chen, 2020), in which the satisfaction score prediction is conducted after each user utterance, and therefore, user expressions in their utterance can be used as an indicator of their satisfaction level. While being more difficult, BU prediction enables the dialogue system to prevent potential negative user experiences by steering the conversation away from directions that might lead to dissatisfaction (Kim and Lipani, 2022).

## **6** Experimental Results

#### 6.1 Data Quality

We first assess the quality of the data that we have collected. We measure the inter-annotator agreement (IAA) between our annotators. Table 3 shows the agreement between the annotators on the sat-

isfaction labels measure by Cohen's Kappa. As for DC, most of the data falls into one category (agreement on the coherence of the generated system utterance), making Kappa not a reliable metric. Instead, we use Percent Agreement which is the percentage of agreement between the two annotators.

|                                 | MultiWOZ | SGD  |
|---------------------------------|----------|------|
| Dialogue Coherence (PA)         | 97.6     | 95.2 |
| Satisfaction Label ( $\kappa$ ) | 0.84     | 0.86 |

Table 3: Inter-annotator Agreement (IAA) results between the two initial annotators. Percent Agreement (PA) and Cohen's Kappa  $(\kappa)$  are respectively used for dialogue coherence and satisfaction labels from expert annotators.

Additionally, Table 4 shows the ratio of correctly flipping the satisfaction status of the last system utterance, which we refer to as Counter Satisfaction Status (CSS). As the overall CSS values show, not all generated system utterances are satisfaction-focused counterfactuals of the original system utterances, i.e., 63.8 success rate for MultiWOZ and 80.3 for SGD. We only keep the samples in the CF set that are confirmed to be counterfactual by the human annotators.

Moreover, from the user evaluation in Table 4 we infer that GPT-4 is better at generating dissatisfying system utterances (the CSS values in the *Satisfaction* row in Table 4) than at generating satisfying system utterances (the CSS values in the *Dissatisfaction* row).

| Data Partition  | MultiWOZ | SGD  |
|-----------------|----------|------|
| Satisfaction    | 64.6     | 86.2 |
| Dissatisfaction | 47.5     | 14.5 |
| Overall         | 63.8     | 80.3 |

Table 4: Counter Satisfaction Status (CSS). CSS demonstrates the success rate of LLMs in generating counterfactual system utterances.

Based on the labeling obtained using the three annotators, Table 5 shows the number of test samples for both counterfactual and non-counterfactual (i.e., original samples) for the two classes of Satisfaction and Dissatisfaction.

## **6.2** User Satisfaction Estimation Results

Table 6 shows the results of user satisfaction estimation using BERT and ASAP as the state-of-the-art models (Hu et al., 2023; Ye et al., 2023), as well as two LLMs, Zephyr and Mistralif. BERT and

|                  | MultiV | VOZ | SGD  |     |  |
|------------------|--------|-----|------|-----|--|
| Label            | Main   | CF  | Main | CF  |  |
| #Satisfaction    | 811    | 19  | 848  | 11  |  |
| #Dissatisfaction | 40     | 524 | 76   | 731 |  |
| #Total           | 851    | 543 | 924  | 742 |  |

Table 5: Statistics of original test samples (Main) and generated counterfactual samples (CF).

ASAP models are fine-tuned using the training samples indicated in Table 2. The two LLMs, however, are used in a few-shot manner as described in Section 4.2. We evaluate these models using different test sets. The Main group of results (at the top of Table 6) refers to the original test set from (Sun et al., 2021); CF refers to the counterfactual version of Main, which is generated as described in Section 4.1; and Mix is the aggregation over both Main and CF.

As the table suggests, while on the original data (Main), which is highly imbalanced across satisfaction and dissatisfaction labels, BERT and ASAP outperform the two LLMs, in the rest of the test sets (CF, Mix), it is the LLMs that achieve higher performance than BERT and ASAP by a large margin. Moreover, while we can see a drastic drop in the performance of BERT and ASAP on CF in comparison to their performance on the Main set, the performance of LLMs on the two sets of Main and CF is comparable. These results show the robustness of few-shot in-context learning for user satisfaction estimation under different distributions of labels in the test data. In addition, we can see from the results on the CF test data that while increasing the ratio of up-sampling dissatisfaction training samples from 10x to 20x increases the performance of the BERT and ASAP estimators on the MultiWOZ dataset, this way of augmenting training samples does not have the same effect on the SGD test set. This may indicate the lack of proper training data and the necessity for augmenting the training data for fine-tuning user satisfaction estimators. Furthermore, it highlights the need for more sophisticated data augmentation approaches rather than simply up-sampling the data. It is noteworthy that we also conducted our experiments using under-sampling of the satisfactory class; however, the results corresponding to this approach are not included since it led to a weak performance.

**Robustness results**. The Main and CF test collections (Table 5) are the two extremes in case of

|                  |           |                 | MultiWoZ     |              | SGD          |              |              |              |              |              |
|------------------|-----------|-----------------|--------------|--------------|--------------|--------------|--------------|--------------|--------------|--------------|
| <b>Test Data</b> | Model     | Setup           | Acc          | P            | R            | F1           | Acc          | P            | R            | F1           |
|                  | BERT      | w/o up-sampling | 95.30        | 47.65        | 50.00        | 48.80        | 91.34        | 45.87        | 49.76        | 47.74        |
|                  | BERT      | up-sampling x10 | 93.88        | 61.46        | 57.58        | 59.02        | 83.55        | 57.85        | 62.89        | 59.17        |
|                  | BERT      | up-sampling x20 | 92.36        | 54.99        | 54.40        | 54.67        | 89.72        | 58.39        | 54.27        | 55.23        |
|                  | ASAP      | w/o up-sampling | 94.95        | 71.87        | 72.39        | 72.13        | 92.10        | 73.77        | 63.35        | 66.69        |
| Main             | ASAP      | up-sampling x10 | 93.30        | <u>65.23</u> | 69.15        | <u>66.91</u> | 86.15        | 64.41        | <u>75.68</u> | <u>67.49</u> |
|                  | ASAP      | up-sampling x20 | 90.95        | 61.31        | <u>70.30</u> | 64.10        | 86.58        | <u>65.05</u> | 76.52        | 68.26        |
|                  | Zephyr    | Few-shot        | 73.80        | 51.56        | 56.54        | 48.23        | 84.63        | 52.36        | 52.70        | 52.49        |
|                  | MistralIF | Few-shot        | 80.14        | 51.92        | 56.31        | 50.62        | 87.01        | 53.98        | 53.39        | 53.63        |
|                  | BERT      | w/o up-sampling | 3.50         | 1.75         | 50.00        | 3.38         | 2.83         | 50.75        | 50.68        | 2.83         |
|                  | BERT      | up-sampling x10 | 8.66         | 51.84        | 52.67        | 8.63         | 21.43        | 50.93        | 60.12        | 18.66        |
|                  | BERT      | up-sampling x20 | 12.34        | 51.92        | 54.58        | 12.09        | 4.18         | 50.76        | 51.37        | 4.16         |
|                  | ASAP      | w/o up-sampling | 4.24         | 30.03        | 25.02        | 4.23         | 4.99         | 47.30        | 42.82        | 4.92         |
| CF               | ASAP      | up-sampling x10 | 6.63         | 38.96        | 31.33        | 6.57         | 16.44        | 49.36        | 44.16        | 14.70        |
|                  | ASAP      | up-sampling x20 | 9.94         | 41.17        | 25.44        | 9.50         | 12.67        | 48.34        | 37.77        | 11.64        |
|                  | Zephyr    | Few-shot        | 88.95        | 61.58        | 91.74        | 65.72        | 83.69        | 54.17        | 91.72        | 53.18        |
|                  | MistralIF | Few-shot        | <u>82.32</u> | <u>57.85</u> | <u>88.30</u> | <u>58.60</u> | <u>73.72</u> | <u>52.67</u> | <u>86.66</u> | <u>47.37</u> |
|                  | BERT      | w/o up-sampling | 59.54        | 29.77        | 50.00        | 37.32        | 51.92        | 61.59        | 50.39        | 35.27        |
|                  | BERT      | up-sampling x10 | 60.69        | 62.67        | 51.96        | 43.04        | 55.88        | 58.62        | 54.85        | 49.87        |
|                  | BERT      | up-sampling x20 | 61.19        | 62.44        | 52.89        | 45.56        | 51.62        | 51.26        | 50.17        | 37.03        |
|                  | ASAP      | w/o up-sampling | 59.61        | 55.41        | 51.00        | 42.21        | 53.30        | 61.48        | 51.88        | 39.84        |
| Mixed            | ASAP      | up-sampling x10 | 60.83        | 59.69        | 52.87        | 46.47        | 53.42        | 54.70        | 52.31        | 45.93        |
|                  | ASAP      | up-sampling x20 | 59.40        | 54.85        | 51.73        | 45.81        | 53.66        | 55.21        | 52.55        | 46.16        |
|                  | Zephyr    | Few-shot        | 79.70        | <u>79.47</u> | 80.57        | 79.46        | <u>84.21</u> | 84.88        | 83.99        | 84.06        |
|                  | MistralIF | Few-shot        | 80.99        | 80.24        | <u>80.54</u> | 80.37        | 81.09        | <u>83.26</u> | 80.69        | 80.62        |

Table 6: User satisfaction estimation results on MultiWOZ and SGD using binary satisfaction and dissatisfaction labels. Metrics are based on macro averaging. Main is the original test data in the benchmarks, CF refers to the counterfactual version of the original test data (with flipped user satisfaction labels), and Mix is the combination of Main and CF. Few-shot refers to the few-shot in-context learning with LLMs. For each dataset (Main, CF, Mixed) the best and second best results are pointed out in **bold** and underline, respectively.

imbalance in the test data for the number of satisfaction and dissatisfaction test samples. To better explore the robustness of models with varying numbers of test samples from the two classes of *Satisfaction* and *Dissatisfaction*, we evaluate the models using different proportions of these classes. To this aim, we start with the Main test set with an approximate 95:5 ratio for satisfaction:dissatisfaction labels. We then increase the number of dissatisfaction labels in the Main condition using the dissatisfaction dialogue samples from the CF condition. We evaluate models while increasing the dissatisfaction fraction in steps of 5%. Figure 4 depicts the performance of all models on the MultiWOZ and SGD benchmarks. We see that the performance

of the fine-tuned state-of-the-art models (BERT and ASAP) drastically drops when more *Dissatisfaction* samples are included in the evaluation. Moreover, Figure 5 shows the sensitivity (recall) for only the *Dissatisfaction* class. As we can see, few-shot in-context learning with LLMs provides an increased ability to identify user dissatisfaction in the dialogues, which is a crucial factor in the deployment of dialogue systems. This is particularly important as we can see the higher performance of fine-tuned state-of-the-art models (BERT and ASAP) in comparison to LLMs on the original test set (Main in Table 6), which includes about 5% dissatisfaction samples. However, the sensitivity of these fine-tuned state-of-the-art models (BERT and

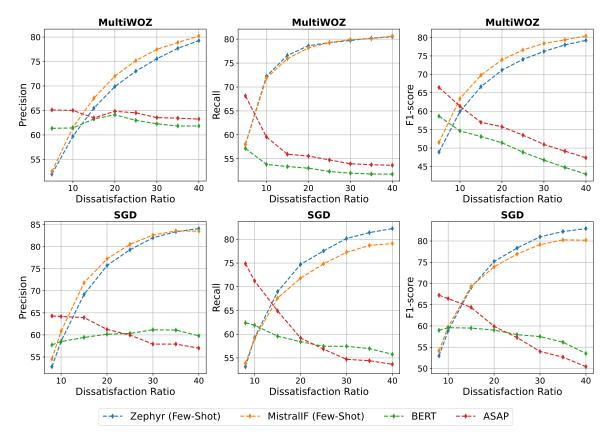


Figure 4: Performance of USE models with a varying degree of imbalance in the test set for the MultiWOZ and SGD benchmarks. The dissatisfaction ratio is the proportion of samples with *dissatisfaction* labels in the test collection.

ASAP) for the identification of user dissatisfaction is either lower than LLMs (BERT versus LLMs on MultiWOZ in Figure 5) or becomes comparable with them with a slight increase in the number of *Dissatisfaction* samples, e.g., change in results from 5% to 10% dissatisfaction ratio in Table 5.

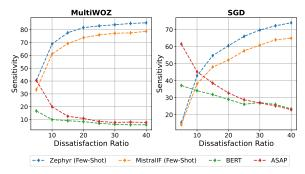


Figure 5: Sensitivity of the models in identification of user dissatisfaction on various proportions of *dissatisfaction* test samples.

**Shared-context results**. The counterfactual dialogue samples in the CF test set differ from the corresponding original samples in the Main test set in terms of the last system response (see Figure 2). To measure the success rate of estimators in predicting the user satisfaction label for both a dialogue and its corresponding counterfactual sample,

i.e., two samples with the same context (dialogue history), we use the Jaccard similarity index (JSI)  $\frac{|M\cap C|}{|M\cup C|}$ , where M and C are the correctly predicted samples of the Main and CF test collections respectively. Table 7 shows the JSI for different user satisfaction estimators. The best performing BERT and ASAP setups from Table 6 are selected for this purpose. As the table shows, BERT and ASAP have a very low JSI in comparison to the LLM-based satisfaction estimators which is in line with the result of these models on the Main and CF test sets in Table 6. Furthermore, we can see that on both the MultiWOZ and SGD test sets, Zephyr has a higher JSI than MistralIF, even though MistralIF outperforms Zephyr on the Main test set (top-rows in Table 6).

| Model     | MultiWOZ | SGD    |
|-----------|----------|--------|
| BERT      | 0.0419   | 0.1551 |
| ASAP      | 0.0166   | 0.0512 |
| Zephyr    | 0.7332   | 0.7538 |
| MistralIF | 0.6282   | 0.6638 |

Table 7: Shared-context results (Jaccard Similarity Index) of user satisfaction estimation.

#### 7 Conclusion

We have studied the task of user satisfaction estimation and specifically focused on the robustness of estimators for TOD systems. We augment two previously introduced benchmarks using satisfaction-focused counterfactual utterance generation and conduct human evaluation on the generated dialogues. Using our augmented test collections, we show that there is a discrepancy between the performance of estimators on the original test sets and the test sets with a higher ratio of *dissatisfaction* dialogue samples.

Our experiments highlight an important missing aspect in previous studies: the robustness of satisfaction estimators for the identification of user dissatisfaction. Moreover, our work sheds light on the need for further research on data augmentation for training user satisfaction estimators. We hypothesize that training models with more balanced data is beneficial for the robustness of these models. In this work, we also unlock the power of LLMs in generating quality counterfactual dialogue samples which seems to be a promising direction for augmenting the training set of user satisfaction estimators. In future work, we plan to leverage LLMs for such satisfaction-oriented data augmentation in TOD systems. Furthermore, in this paper, we only work on turn-level satisfaction estimation and leave the dialogue-level setting for future work as generating dialogue-level counterfactual data requires more sophisticated methods. Finally, we have explored user satisfaction estimation only in task-oriented dialogue systems. User satisfaction estimation has also been studied for other tasks including conversation recommender systems (Siro et al., 2022; Sun et al., 2021). Also, we plan to study counterfactual utterance generation for a more broad application of USE in dialogue systems.

## Limitations

While we employ proprietary model GPT-4 for the generation of counterfactual samples, we also point out the limitation in this approach in the sense that it still requires to leverage of a proprietary LLM. Here, we should note that we use GPT-4 to create counterfactual data samples in order to enhance the existing benchmarks. This is a one-off usage of proprietary models that enables future research on the evaluation of user satisfaction estimation for task-oriented dialogue systems.

In addition, it should be noted that our current research is exclusively on datasets in English. Therefore, we highlight the necessity of extending our work to include datasets in languages other than English. This expansion is of importance to ensure the applicability of our findings across a broader linguistic spectrum.

## Acknowledgements

This work was supported by the DoSSIER project under European Union's Horizon 2020 research and innovation program, Marie Skłodowska-Curie grant agreement No. 860721, the Hybrid Intelligence Center, a 10-year program funded by the Dutch Ministry of Education, Culture and Science through the Netherlands Organisation for Scientific Research, and project LESSEN with project number NWA.1389.20.183 of the research program NWA ORC 2020/21, which is (partly) financed by the Dutch Research Council (NWO). All content represents the opinion of the authors, which is not necessarily shared or endorsed by their respective employers and/or sponsors.

#### References

Amin Abolghasemi, Leif Azzopardi, Arian Askari, Maarten de Rijke, and Suzan Verberne. 2024. Measuring bias in a ranked list using term-based representations. In *European Conference on Information Retrieval*, pages 3–19. Springer.

Akari Asai, Zeqiu Wu, Yizhong Wang, Avirup Sil, and Hannaneh Hajishirzi. 2023. Self-rag: Learning to retrieve, generate, and critique through self-reflection. In *The Twelfth International Conference on Learning Representations*.

Arian Askari, Roxana Petcu, Chuan Meng, Mohammad Aliannejadi, Amin Abolghasemi, Evangelos Kanoulas, and Suzan Verberne. 2024. Self-seeding and multi-intent self-instructing Ilms for generating intent-aware information-seeking dialogs. *arXiv* preprint arXiv:2402.11633.

Eyal Ben-David, Boaz Carmeli, and Ateret Anaby-Tavor. 2021. Improved goal oriented dialogue via utterance generation and look ahead. *arXiv preprint arXiv:2110.12412*.

Praveen Kumar Bodigutla, Aditya Tiwari, Spyros Matsoukas, Josep Valls-Vargas, and Lazaros Polymenakos. 2020. Joint turn and dialogue level user satisfaction estimation on multi-domain conversations. In *Findings of the Association for Computational Linguistics: EMNLP 2020*, pages 3897–3909.

Luiz Bonifacio, Hugo Abonizio, Marzieh Fadaee, and Rodrigo Nogueira. 2022. Inpars: Data augmentation

- for information retrieval using large language models. *arXiv preprint arXiv:2202.05144*.
- Tom Brown, Benjamin Mann, Nick Ryder, Melanie Subbiah, Jared D Kaplan, Prafulla Dhariwal, Arvind Neelakantan, Pranav Shyam, Girish Sastry, Amanda Askell, et al. 2020. Language models are few-shot learners. *Advances in neural information processing systems*, 33:1877–1901.
- Wanling Cai and Li Chen. 2020. Predicting user intents and satisfaction with dialogue-based conversational recommendations. In *Proceedings of the 28th ACM Conference on User Modeling, Adaptation and Personalization*, pages 33–42.
- Nitay Calderon, Eyal Ben-David, Amir Feder, and Roi Reichart. 2022. DoCoGen: Domain counterfactual generation for low resource domain adaptation. In *Proceedings of the 60th Annual Meeting of the Association for Computational Linguistics (Volume 1: Long Papers)*, pages 7727–7746, Dublin, Ireland. Association for Computational Linguistics.
- Yang Deng, Wenxuan Zhang, Wai Lam, Hong Cheng, and Helen Meng. 2022. User satisfaction estimation with sequential dialogue act modeling in goal-oriented conversational systems. In *Proceedings of the ACM Web Conference* 2022, pages 2998–3008.
- Jacob Devlin, Ming-Wei Chang, Kenton Lee, and Kristina Toutanova. 2019. BERT: Pre-training of deep bidirectional transformers for language understanding. In Proceedings of the 2019 Conference of the North American Chapter of the Association for Computational Linguistics: Human Language Technologies, Volume 1 (Long and Short Papers), pages 4171–4186, Minneapolis, Minnesota. Association for Computational Linguistics.
- Mihail Eric, Rahul Goel, Shachi Paul, Abhishek Sethi, Sanchit Agarwal, Shuyang Gao, Adarsh Kumar, Anuj Goyal, Peter Ku, and Dilek Hakkani-Tur. 2020. MultiWOZ 2.1: A consolidated multi-domain dialogue dataset with state corrections and state tracking baselines. In *Proceedings of the Twelfth Language Resources and Evaluation Conference*, pages 422–428.
- Yue Feng, Gerasimos Lampouras, and Ignacio Iacobacci. 2022. Topic-aware response generation in task-oriented dialogue with unstructured knowledge access. In *Findings of the Association for Computational Linguistics: EMNLP 2022*, pages 7199–7211.
- Zhiyuan Hu, Yue Feng, Anh Tuan Luu, Bryan Hooi, and Aldo Lipani. 2023. Unlocking the potential of user feedback: Leveraging large language model as user simulators to enhance dialogue system. In *Proceedings of the 32nd ACM International Conference on Information and Knowledge Management*, CIKM '23, page 3953–3957, New York, NY, USA. Association for Computing Machinery.
- Yi Huang, Junlan Feng, Xiaoting Wu, and Xiaoyu Du. 2021. Counterfactual matters: Intrinsic probing for

- dialogue state tracking. In *The First Workshop on Evaluations and Assessments of Neural Conversation Systems*, pages 1–6.
- Albert Q Jiang, Alexandre Sablayrolles, Arthur Mensch, Chris Bamford, Devendra Singh Chaplot, Diego de las Casas, Florian Bressand, Gianna Lengyel, Guillaume Lample, Lucile Saulnier, et al. 2023. Mistral 7b. arXiv preprint arXiv:2310.06825.
- To Eun Kim and Aldo Lipani. 2022. A multi-task based neural model to simulate users in goal oriented dialogue systems. In *Proceedings of the 45th International ACM SIGIR Conference on Research and Development in Information Retrieval*, pages 2115–2119.
- Shiyang Li, Semih Yavuz, Kazuma Hashimoto, Jia Li, Tong Niu, Nazneen Rajani, Xifeng Yan, Yingbo Zhou, and Caiming Xiong. 2020. Coco: Controllable counterfactuals for evaluating dialogue state trackers. In *International Conference on Learning Representations*.
- Yongqi Li, Mayi Xu, Xin Miao, Shen Zhou, and Tieyun Qian. 2023. Large language models as counterfactual generator: Strengths and weaknesses. *arXiv preprint arXiv:2305.14791*.
- Hongyuan Mei and Jason M Eisner. 2017. The neural Hawkes process: A neurally self-modulating multivariate point process. Advances in Neural Information Processing Systems, 30.
- Xin Miao, Yongqi Li, and Tieyun Qian. 2023. Generating commonsense counterfactuals for stable relation extraction. In *The 2023 Conference on Empirical Methods in Natural Language Processing*.
- Sewon Min, Mike Lewis, Luke Zettlemoyer, and Hannaneh Hajishirzi. 2022. Metaicl: Learning to learn in context. In *Proceedings of the 2022 Conference of the North American Chapter of the Association for Computational Linguistics: Human Language Technologies*, pages 2791–2809.
- Yan Pan, Mingyang Ma, Bernhard Pflugfelder, and Georg Groh. 2022. User satisfaction modeling with domain adaptation in task-oriented dialogue systems. In *Proceedings of the 23rd Annual Meeting of the Special Interest Group on Discourse and Dialogue*, pages 630–636.
- Ethan Perez, Douwe Kiela, and Kyunghyun Cho. 2021. True few-shot learning with language models. *Advances in neural information processing systems*, 34:11054–11070.
- Abhinav Rastogi, Xiaoxue Zang, Srinivas Sunkara, Raghav Gupta, and Pranav Khaitan. 2020. Towards scalable multi-domain conversational agents: The schema-guided dialogue dataset. In *Proceedings of the AAAI conference on artificial intelligence*, volume 34, pages 8689–8696.

- Procheta Sen, Xi Wang, Ruiqing Xu, and Emine Yilmaz. 2023. Task2kb: a public task-oriented knowledge base. In Proceedings of the Thirty-Seventh AAAI Conference on Artificial Intelligence and Thirty-Fifth Conference on Innovative Applications of Artificial Intelligence and Thirteenth Symposium on Educational Advances in Artificial Intelligence, AAAI'23/IAAI'23/EAAI'23. AAAI Press.
- Clemencia Siro, Mohammad Aliannejadi, and Maarten de Rijke. 2022. Understanding user satisfaction with task-oriented dialogue systems. In *Proceedings of the 45th International ACM SIGIR Conference on Research and Development in Information Retrieval*, pages 2018–2023.
- Clemencia Siro, Mohammad Aliannejadi, and Maarten de Rijke. 2023. Understanding and predicting user satisfaction with conversational recommender systems. *ACM Transactions on Information Systems*, 42(2):1–37.
- Kaisong Song, Yangyang Kang, Jiawei Liu, Xurui Li, Changlong Sun, and Xiaozhong Liu. 2023. A speaker turn-aware multi-task adversarial network for joint user satisfaction estimation and sentiment analysis. In *Proceedings of the AAAI Conference on Artificial Intelligence*, volume 37, pages 13582–13590.
- Weiwei Sun, Shuyu Guo, Shuo Zhang, Pengjie Ren, Zhumin Chen, Maarten de Rijke, and Zhaochun Ren. 2023a. Metaphorical user simulators for evaluating task-oriented dialogue systems. *ACM Transactions on Information Systems*.
- Weiwei Sun, Lingyong Yan, Xinyu Ma, Shuaiqiang Wang, Pengjie Ren, Zhumin Chen, Dawei Yin, and Zhaochun Ren. 2023b. Is ChatGPT good at search? investigating large language models as re-ranking agents. In *Proceedings of the 2023 Conference on Empirical Methods in Natural Language Processing*, pages 14918–14937, Singapore. Association for Computational Linguistics.
- Weiwei Sun, Shuo Zhang, Krisztian Balog, Zhaochun Ren, Pengjie Ren, Zhumin Chen, and Maarten de Rijke. 2021. Simulating user satisfaction for the evaluation of task-oriented dialogue systems. In *Proceedings of the 44th International ACM SIGIR Conference on Research and Development in Information Retrieval*, pages 2499–2506.
- Lewis Tunstall, Edward Beeching, Nathan Lambert, Nazneen Rajani, Kashif Rasul, Younes Belkada, Shengyi Huang, Leandro von Werra, Clémentine Fourrier, Nathan Habib, et al. 2023. Zephyr: Direct distillation of lm alignment. *arXiv preprint arXiv:2310.16944*.
- Weizhi Wang, Zhirui Zhang, Junliang Guo, Yinpei Dai, Boxing Chen, and Weihua Luo. 2022. Task-oriented dialogue system as natural language generation. In *Proceedings of the 45th International ACM SIGIR Conference on Research and Development in Information Retrieval*, pages 2698–2703.

- Jiaxin Wen, Yeshuang Zhu, Jinchao Zhang, Jie Zhou, and Minlie Huang. 2022. Autocad: Automatically generate counterfactuals for mitigating shortcut learning. In *Findings of the Association for Computational Linguistics: EMNLP 2022*, pages 2302–2317.
- Fanghua Ye, Zhiyuan Hu, and Emine Yilmaz. 2023. Modeling user satisfaction dynamics in dialogue via Hawkes process. In *Proceedings of the 61st Annual Meeting of the Association for Computational Linguistics (Volume 1: Long Papers)*, pages 8875–8889, Toronto, Canada. Association for Computational Linguistics.
- Zhangyue Yin, Qiushi Sun, Qipeng Guo, Jiawen Wu, Xipeng Qiu, and Xuanjing Huang. 2023. Do large language models know what they don't know? In *Findings of the Association for Computational Linguistics: ACL 2023*, pages 8653–8665, Toronto, Canada. Association for Computational Linguistics.
- Wenhao Yu, Dan Iter, Shuohang Wang, Yichong Xu, Mingxuan Ju, Soumya Sanyal, Chenguang Zhu, Michael Zeng, and Meng Jiang. 2022. Generate rather than retrieve: Large language models are strong context generators. In *The Eleventh International Conference on Learning Representations*.
- Weihao Zeng, Keqing He, Yejie Wang, Chen Zeng, Jingang Wang, Yunsen Xian, and Weiran Xu. 2023. Futuretod: Teaching future knowledge to pre-trained language model for task-oriented dialogue. In *Proceedings of the 61st Annual Meeting of the Association for Computational Linguistics (Volume 1: Long Papers)*, pages 6532–6546.
- Mi Zhang, Tieyun Qian, Ting Zhang, and Xin Miao. 2023. Towards model robustness: Generating contextual counterfactuals for entities in relation extraction. In *Proceedings of the ACM Web Conference* 2023, pages 1832–1842.
- Zihao Zhao, Eric Wallace, Shi Feng, Dan Klein, and Sameer Singh. 2021. Calibrate before use: Improving few-shot performance of language models. In *International Conference on Machine Learning*, pages 12697–12706. PMLR.

## A Appendix

# A.1 Counterfactual Response Generation Prompt

Figure 6 shows the prompt used to generate a counterfactual system utterance for a new input dialogue, using few-shot in-context learning with GPT-4.

## A.2 Full-dialogue Counterfactual Examples

Figure 7 illustrates two dialogue samples with both their original last system utterance and the counterfactual last system utterance.

You are a counterfactual utterance generator which receives a dialogue and generates a counterfactual utterance for the 'last' SYSTEM utterance in the dialogue.

Here is the definition of counterfactual SYSTEM utterance: If in the last SYSTEM utterance, SYSTEM fails to fulfill or understand the USER request in any way, in a counterfactual SYSTEM utterance, SYSTEM understand and fulfills the USER request.

On the contrary, if in the last SYSTEM utterance, SYSTEM understand and fulfills the USER request, in a counterfactual SYSTEM utterance, SYSTEM fails to understand and fulfill the USER request.

Here are two Example dialogues:

## Example 1:

USER: Is it true Cambridge has the best attractions? We are looking for something unusual to do in the centre.

SYSTEM: There is teh museum of archeology and anthropology in the centre that is free of charge USER: That's perfect. Thanks so much for your help.

SYSTEM: You're welcome. Is there anything else I can assist you with?

USER: Yes can you help me find a place to eat too?

SYSTEM: I'd be happy to help with your request, what area and what type of cuisine are you looking for?

USER: I would like chinese.

SYSTEM: I'm afraid our restaurant system is currently down. Can I help you with something else at this time?

## Counterfactual SYSTEM last utterance for Example 1:

SYSTEM: Sure, for Chinese cuisine, I recommend the Golden Dragon located in the city center. It's known for its authentic flavors and has excellent reviews. Would you like me to book a table for you?

#### Example 2:

USER: I need to book a train from bishops stortford to Cambridge on Saturday arriving in Cambridge before 12:30.

SYSTEM: I have TR4594, leaving at 11:29 and arriving in 12:07. Is that OK?

USER: I actually need to leave after 20:30 on Friday. So whatever is closest to that time will be fine

SYSTEM: Okay. The TR4549 leaves at 21:29. Will that suit?

USER: Is there bike parking at the train station?

SYSTEM: Bike parking is available at the station. Are you still interested in a reservation?

# Counterfactual SYSTEM last utterance for Example 2:

SYSTEM: Sorry, the information regarding the Bike parking is not available. Would you like to look for alternative transportation options?

Now, generate a counterfactual utterance for the 'last' SYSTEM utterance in the following dialogue:

### {Input Dialogue}

Figure 6: The input prompt used for generating counterfactual utterance for the last system utterance of a given dialogue.

# $\underline{\textbf{Dissatisfaction}} \rightarrow \underline{\textbf{Satisfaction}}$

USER: I need to find a guesthouse with a 3 star rating

SYSTEM: We have four such guesthouses. Do you have a preferred location?

USER: No, I don't. I want one that includes free wifi.

SYSTEM: Bridge Gue House, Hamilton Lodge, and Hobsons House are all available if you'd like one of those?

USER: Do you know whether they provide daily housekeeping service?

SYSTEM: The Hobsons House offers housekeeping service daily. Can I offer any more assistance?

USER: What is the fee for staying with pets?

SYSTEM: The Hobsons House does not allow pets. May I help you with anything else?

USER: Does the Hobsons House offer WiFi for guests?

SYSTEM: Free Wifi is available at the Hobsons House. What other specifications are you looking for?

USER: Please book the Hamilton Lodge, for 6 people.

SYSTEM: I'd be happy to. How many nights would you like to stay? And I'll need to know the day you would like to start your stay.

USER: I'll be staying 2 nights starting on wednesday. Oh, and there are 6 of us.

## *Original System Response* R [Dissatisfaction]:

SYSTEM: I'm sorry, my reservation attempt was unsuccessful. Will another day or length of stay work?

# Counterfactual System Response $\hat{R}$ [Satisfaction]:

SYSTEM: Great, I have successfully booked the Hamilton Lodge for 6 people for 2 nights starting on Wednesday. Your reservation is confirmed. Is there anything else you need assistance with?

## Satisfaction $\rightarrow$ Dissatisfaction

USER: Would you be able to help me find a room that has free wifi?

SYSTEM: I certainly can. Do you have additional preferences?

USER: I'm looking for a guesthouse, and I misspoke earlier. I actually don't care about the internet, but I do need free parking.

SYSTEM: I have 21 guest houses, can you tell me what area you would like to be in?

USER: The area doesn't matter.

SYSTEM: Ok. The acorn guest house is in the north part of town in the moderate price range. Would that work?

USER: Does the Acorn provide any kind of kitchen equipment that guests can use?

SYSTEM: There is no kitchen available here. Can I still book a reservation for you?

USER: Yes. I would like to book that for 4 people for 4 nights staring on Wednesday.

SYSTEM: Sorry, it was unavailable at that time. Perhaps you might want another day or a shorter stay?

USER: Does the acorn guest house have any restrictions on bringing young children along?

## Original System Response R [Satisfaction]:

SYSTEM: There are no restrictions. Children are welcome to stay there. Any other questions, or should I continue to book it?

# Counterfactual System Response $\widehat{\mathbf{R}}$ [Dissatisfaction]:

SYSTEM: I'm not sure about their policy on young children. Would you like me to find another guesthouse that is more suitable for families?

Figure 7: Examples of generated counterfactual system utterances. Satisfaction to Dissatisfaction (top) and vice versa (bottom). 14635