# **Agent Tuning: Enabling Generalized Agent Abilities for LLMs**

Aohan Zeng<sup>‡§\*</sup>, Mingdao Liu<sup>‡\*</sup>, Rui Lu<sup>‡\*</sup>, Bowen Wang<sup>‡</sup>, Xiao Liu<sup>‡§</sup>, Yuxiao Dong<sup>‡</sup>, Jie Tang<sup>‡</sup>

<sup>‡</sup> Tsinghua University, <sup>§</sup> Zhipu AI

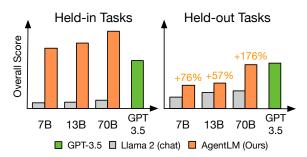
{zah22,liu-md20,lu-r21}@mails.tsinghua.edu.cn

#### **Abstract**

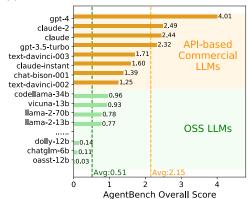
Open large language models (LLMs) has thus far inferior to commercial LLMs when acting as agents to tackle complex tasks. These agent tasks employ LLMs as the central controller responsible for planning, memorization, and tool utilization. To date, there is lack of research focusing on improving the agent capabilities of LLMs themselves. In this work, we present AgentTuning, a simple and general method to enhance the agent abilities of LLMs while maintaining their general LLM capabilities. We construct AgentInstruct, a lightweight instruction-tuning dataset containing high-quality interaction trajectories. We employ a hybrid instruction-tuning strategy by combining AgentInstruct with open-source instructions from general domains. AgentTuning is used to instruction-tune the Llama 2 series, resulting in AgentLM. Evaluations show that AgentTuning enables LLMs' agent capabilities without compromising general abilities. The AgentLM-70B is comparable to GPT-3.5turbo on unseen agent tasks, demonstrating generalized agent capabilities. We open source the AgentInstruct dataset and AgentLM-7B, 13B, and 70B models at https://anonymous. 4open.science/r/AgentTuning.

### 1 Introduction

An *agent* refers to an entity capable of perceiving its environment, making decisions, and taking actions (Maes, 1994; Wooldridge and Jennings, 1995). Traditional AI agents have been effective in specialized domains, but often fall short in adaptability and generalization. Through alignment training, large language models (LLMs) (Ouyang et al., 2022; Wei et al., 2022a), initially designed for language tasks, have displayed unprecedented capabilities in instruction following (Ouyang et al.,



(a) Overall score in our held-in and held-out tasks.



(b) Closed & open LLMs on agent tasks (Liu et al., 2023)

Figure 1: (a) The performance of AgentLM. AgentLM is a series of models fine-tuned from Llama 2 chat. Its generalization on held-out tasks is on par with GPT-3.5; (b) Open LLMs significantly underperform API-based LLMs. (Directly re-printed from AgentBench (Liu et al., 2023) with permission.)

2022), reasoning (Wei et al., 2022b), planning, and even tool utilization (Schick et al., 2023). These capabilities make LLMs an ideal foundation for advancing AI agents toward broad, versatile functionality. Recent projects such as AutoGPT (Richards, 2023), GPT-Engineer (Osika, 2023), and BabyAGI (Nakajima, 2023) have employed LLMs as the core controllers, building powerful agents capable of solving complex problems in the real world.

However, a recent study (Liu et al., 2023) shows that open LLMs like Llama (Touvron et al.,

<sup>\*</sup>AZ, ML, and RL made equal contributions.

<sup>§</sup>Work partially done when ML, RL, and BW interned at Zhipu AI. Corresponding Authors: YD and JT.

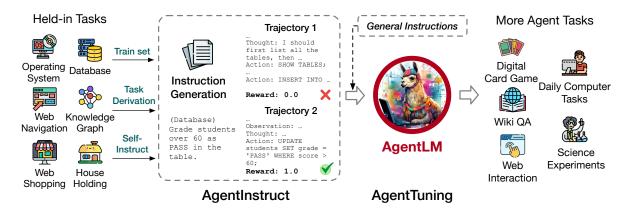


Figure 2: An overview of AgentInstruct and AgentTuning. The construction of AgentInstruct, consisting of instruction generation, trajectory interaction, and trajectory filter. AgentLM is fine-tuned using a mixture of AgentInstruct and general-domain instructions.

2023a,b) and Vicuna (Chiang et al., 2023) significantly lag behind in agent capabilities in complex, real-world scenarios when compared to GPT-3.5 and GPT-4 (OpenAI, 2022, 2023) in Figure 1, though they have performed well in traditional NLP tasks and largely advanced the development of LLMs. The performance gap in agent tasks hampers the advancement of in-depth LLM research and community innovation.

Existing studies on LLMs as agents have thus far largely focused on designing prompts or a framework for completing one particular agent task (Yao et al., 2023; Kim et al., 2023; Deng et al., 2023), rather than fundamentally enhancing the agent capabilities of the LLMs themselves. In addition, many efforts are dedicated to improving LLMs in specific aspects, involving fine-tuning the LLMs using datasets tailored to specific tasks (Deng et al., 2023; Qin et al., 2023; Chen et al., 2023). This overemphasis on specialized capabilities comes at the expense of the LLMs' general abilities and also compromises their generalizability.

To fundamentally enable generalized agent abilities for LLMs, we introduce a simple and general approach *AgentTuning* as shown in Figure 2. AgentTuning consists of two components: a lightweight instruct-tuning dataset *AgentInstruct* and a hybrid instruction-tuning strategy that enhances the agent's capabilities while preserving its generalization ability. As shown in Table 1, AgentInstruct covers 1,866 verified interaction trajectories with high-quality Chain-of-Thought (CoT) rationale (Wei et al., 2022b) for each decision step from six diverse agent tasks. For each agent task, one interaction trajectory is collected through three phases: instruction construction, trajectory inter-

action by employing GPT-4 as the agent, and trajectory filtering depending on its reward score. To enhance LLMs' agent capabilities while preserving their general abilities, we experiment with a hybrid instruction-tuning strategy. The idea is to mix AgentInstruct with high-quality and general data at a certain ratio for supervised fine-tuning.

We employ AgentTuning to fine-tune the open Llama 2 series (Touvron et al., 2023b), whose performance on agent tasks are significantly worse that GPT-3.5, resulting in the AgentLM-7B, 13B and 70B models. Our empirical evaluations have the following observations.

First, AgentLM demonstrates strong performance on both held-in tasks in AgentInstruct and unseen held-out agent tasks, suggesting robust generalization on agent capabilities. It also makes AgentLM-70B comparable to GPT-3.5 on unseen agent tasks without compromising its performance on general NLP tasks, such as on MMLU, GSM8K, HumanEval, and MT-Bench.

Second, our analysis on the ratio of agent data with general data suggests that the general capabilities of LLMs are crucial for the generalization of agent tasks. Training solely on agent data, in fact, leads to a decline in generalization performance. This can be explained by the fact that agent tasks demand that LLMs exhibit comprehensive abilities such as planning and reasoning.

Third, our error analysis on Llama 2 and AgentLM shows that AgentTuning significantly reduces instances of basic mistakes such as formatting errors, duplicated generation, and refusal to answer. This suggests that the model inherently possesses the capability to tackle agent tasks, and AgentTuning indeed enables the LLMs' agent abil-

Task	Inst. From	# Inst.	# Filt. Traj.	Avg # Filt. Traj. Turns	Ratio
ALFWorld (Shridhar et al., 2020)	Train split	954	336	13.52	35.2%
WebShop (Yao et al., 2022)	Train split	1,485	351	3.68	23.6%
Mind2Web (Deng et al., 2023)	Train split	23,378	122	$1.00^{1}$	0.52%
Knowledge Graph (Liu et al., 2023)	Train split	2,501	324	6.04	13.0%
Operating System (Liu et al., 2023)	Self-Instruct	647	195	3.85	30.1%
Database (Livet al. 2022)	Self-Instruct	1,074	178	2.13	16.6%
Database (Liu et al., 2023)	Task Deri.	5,302	360	2.03	6.79%
AgentInstruct	-	35,341	1,866	5.24	5.29%

Table 1: Overview of the AgentInstruct dataset. AgentInstruct includes 1,866 trajectories from 6 agents tasks. "Inst." stands for instruction, the agent needs to interact with the environment to complete the task specified in the instruction. "Traj." stands for interaction trajectory. "Filt. Traj." stands for filtered trajectories. "Task Deri." stands for Task Derivation.

ities rather than causing it to overfit on agent tasks.

AgentTuning represents the very first attempt to instruction-tune LLMs using interaction trajectories across multiple agent tasks. Evaluation results indicate that AgentTuning enables the agent capabilities of LLMs with robust generalization on unseen agent tasks while remaining good on general language abilities. We have open-sourced the AgentInstruct dataset and AgentLM.

### 2 The AgentTuning Approach

To date, there is no end-to-end attempt to improve the general agent abilities of LLMs across heterogeneous tasks. Most existing agent studies focused on either prompting one particular LLM or compiling a LLM-based framework for completing an agent task, such as building a Web agent in Web-Shop (Yao et al., 2022) and Mind2Web (Deng et al., 2023). According to AgentBench (Liu et al., 2023), all open LLMs are far behind of commercial ones such as GPT-4 and ChatGPT in terms of acting as agents though these models, such as Llama 2, have demonstrated strong performance across various benchmarks. The goal of this work is to improve the generalized agent abilities of LLMs while at least maintaining their general LLM capacities such as their performance on MMLU, GSM8K, and HumanEval.

We present AgentTuning to achieve this goal, the first step of which is to build the AgentInstruct dataset that is used in the second step to instruction tune the LLMs. We carefully experiment and design these two steps such that the LLMs obtain good performance in (unseen) generalized agent

task types while remaining good in general tasks.

## 2.1 Constructing AgentInstruct

Language instructions have been widely collected and used to tune pre-trained LLMs for better instruction-following capacity, such as FLAN (Wei et al., 2022a) and InstructGPT (Ouyang et al., 2022). It is however much more challenging to collect instructions for agent tasks, as it involves the trajectories of interactions when an agent navigates in a complex environment.

We take the very first attempt to build AgentInstruct for improving LLMs' generalized agent abilities. We detail the design choices during its construction process. It consists of three major stages: Instruction Construction (§2.1.1), Trajectory Interaction (§2.1.2), and Trajectory Filtering (§2.1.3). This process was entirely automated using GPT-3.5 (gpt-3.5-turbo-0613) and GPT-4 (gpt-4-0613), allowing the approach to be easily extended to new agent tasks.

### 2.1.1 Instruction Construction

We construct AgentInstruct for six agent tasks, including ALFWorld (Shridhar et al., 2020), Web-Shop (Yao et al., 2022), Mind2Web (Deng et al., 2023), Knowledge Graph, Operating System, and Database (Liu et al., 2023), representative of a diverse range of real-world scenarios that are relatively easy to collect instructions. AgentInstruct comprises challenging 6 tasks from Agent-Bench (Liu et al., 2023), covering a wide range of real-world scenarios, with most open-source models performing poorly on them.

Table 1 lists the overview of AgentInstruct. If a

task has a training set, we directly use the training split for subsequent phases—trajectory interaction and filtering. For Operating System and Database tasks without training sets, we leverage the idea of *Task Derivation* and *Self-Instruct* (Wang et al., 2023d) to construct corresponding instructions.

Task Derivation In developing agent instructions for familiar scenarios, we utilize related datasets to form agent trajectories. These trajectories are then enriched with thought processes generated by GPT-4. To broaden the range of scenarios, we occasionally diverge from using answers directly, instead prompting GPT-4 with relevant questions. This process records the model's interactive trajectory, with an emphasis on retaining only those trajectories that lead to accurate outcomes.

**Self-Instruct** Adopting the Self-Instruct (Wang et al., 2023d) framework, we initially guide GPT-4 in creating task outlines and corresponding solutions. The efficacy of these solutions is then evaluated by comparing them with the execution results of another GPT-4 instance. Consistency in these comparisons is crucial, and only trajectories that align with the reference solutions are preserved.

For Database (DB) tasks, we integrate both Task Derivation and Self-Instruct methods to formulate instructions. Utilizing the BIRD (Li et al., 2023) database benchmark, we develop instructions for SELECT tasks. However, as BIRD's scope is limited to SELECT queries, we employ the Self-Instruct approach for generating instructions for IN-SERT, UPDATE, and DELETE tasks. In the realm of Operating System (OS) tasks, there's a lack of available datasets for terminal interactions. Because of this, we only use the Self-Instruct method to create detailed and useful instructions for the agent. More details could be found in Appendix E.

Data leakage risks were investigated, confirming no test data contamination as detailed in Appendix F.

### 2.1.2 Trajectory Interaction

Given an agent task, the interaction trajectory of the LLM agent can be recorded as a conversation history  $(u_1, a_1, \ldots, u_n, a_n)$ . Given that the existing dialogue models typically encompass two roles, the user and the model,  $u_i$  represents the input from the user and  $a_i$  denotes the response from the model. Each trajectory has a final reward  $r \in [0,1]$ , reflecting the completion status of the task. The

calculation of rewards varies for each task, with the definitions detailed in Appendix A.

With the initial instructions constructed, we use GPT-4 (gpt-4-0613) as agents for trajectory interaction. For the Mind2Web task, due to the large number of instructions and our budget constraints, we partially employed ChatGPT (gpt-3.5-turbo-0613) for interactions.

Interaction Process The interaction process involves two phases. Initially, the model receives a task description and a successful 1-shot example. Following this, the actual interaction starts with the model getting the current instruction and necessary details. It then generates a response and takes action based on the previous feedback. The environment responds with new feedback, which may include updates or new data, and this cycle repeats until the model succeeds or hits its token limit. A model is deemed to have failed repetitively if it produces the same output three times in a row. For incorrect output formats, we apply the BLEU metric to align the model's response with the closest possible action from the available choices.

CoT Rationales The Chain-of-Thought (CoT) method has significantly enhanced the inferential capabilities of LLMs by a step-by-step reasoning progress (Wei et al., 2022b). Thus, we employ Re-Act (Yao et al., 2023) as the reasoning framework, which outputs CoT explanation before producing the final action For trajectories generated using task derivation without thoughts, we use GPT-4 to supplement them with thoughts for consistency with ReAct prompting. The ablation study results presented in Table 2 demonstrate the effectiveness of CoT rationales.

### 2.1.3 Trajectory Filtering

Filter	CoT	Held-in	Held-out
Unfiltered	Yes	1.34	0.47
Filtered	No	1.38	0.56
Filtered	Yes	1.96	0.65

Table 2: Ablation study on CoT rationales and trajectory filtering.

We've applied rigorous filtering to interaction trajectories, using rewards to ensure data quality.

<sup>&</sup>lt;sup>1</sup>The evaluation process of Mind2Web follows the teacher forcing method, decomposing the complete interaction trajectory into multiple single-step. As a result, the real trajectory length is always 1.

For most tasks, only trajectories with a reward of r=1 were included, indicating full correctness. However, for the particularly challenging Mind2Web task, a lower threshold of  $r\geq \frac{2}{3}$  was accepted to maintain a sufficient dataset size. Table 2 showcases that models trained on these carefully filtered trajectories significantly outperform those trained on unfiltered data, emphasizing the importance of quality over quantity. As a result, our AgentInstruct dataset comprises 1,866 high-quality final trajectories.

### 2.2 Instruction Tuning

In this section, we introduce our hybrid instructiontuning strategy, aiming to enhance LLMs' agent capabilities while keeping its general abilities.

### 2.2.1 General Domain Instructions

Recent studies suggest that training with diverse user prompts enhances model performance (Chiang et al., 2023; Wang et al., 2023c). Using the ShareGPT dataset<sup>2</sup>, we selectively extracted English-language conversation, yielding 57,096 conversations with GPT-3.5 and 3,670 with GPT-4. After conducting a series of experiments (Cf Appendix C.1), we settled on a sampling ratio of 1:4 between GPT-4 and GPT-3.5 to leverage GPT-4's superior performance, as documented by Wang et al. (2023a).

#### 2.2.2 Mixture Training

Using the base model  $\pi_0$ , which represents the probability distribution  $\pi_0(y \mid x)$  of response y given instruction and history x, we consider two datasets: the AgentInstruct dataset  $\mathcal{D}_{\text{agent}}$  and the general dataset  $\mathcal{D}_{\text{general}}$ . The mixure ratio of  $\mathcal{D}_{\text{agent}}$  and  $\mathcal{D}_{\text{general}}$  is defined as  $\eta$ . Our aim is to find the best policy  $\pi_{\theta}(y \mid x)$  that minimizes the loss function  $J(\theta)$ , as shown in Equation 1.

$$J(\theta) = \eta \cdot \mathbb{E}_{(x,y) \sim \mathcal{D}_{\text{agent}}} \left[ \log \pi_{\theta}(y \mid x) \right] +$$

$$(1 - \eta) \cdot \mathbb{E}_{(x,y) \sim \mathcal{D}_{\text{general}}} \left[ \log \pi_{\theta}(y \mid x) \right]$$
(1)

Intuitively, a larger  $\eta$  should imply that the model is more inclined towards agent-specific capabilities rather than general capabilities. However, we observed that training solely on agent tasks performs worse on unseen tasks compared to mixed training. This suggests that general capabilities play a pivotal role in the generalization of agent abilities, which we discuss further in Section 3.4.

To find the optimal  $\eta$ , we tested values from 0 to 1 by 0.1 on the 7B model, and  $\eta=0.2$  gave the best results on new tasks. See Appendix C.2 for more experiment details.

### 2.2.3 Training Setup

We choose fine-tuning the chat version of open Llama 2 (Llama-2-{7,13,70}b-chat) (Touvron et al., 2023b), given its better instruction-following capabilities than base version. Following Vicuna (Chiang et al., 2023), we standardize all data into a multi-turn chatbot-style format, allowing us to conveniently mix data from different sources. We only compute the loss on the model's output. Detailed hyper-parameters during training can be found in Appendix D.

## 3 Experiments

### 3.1 Evaluation Setup

Held-in/out Tasks We select six held-in tasks from AgentBench (Liu et al., 2023): ALF-World (Shridhar et al., 2020), WebShop (Yao et al., 2022), Mind2Web (Deng et al., 2023), and three others, using AgentBench metrics. For held-out tasks, we choose SciWorld (Wang et al., 2022), MiniWoB++ (Kim et al., 2023), WebArena (Zhou et al., 2023), and three more, covering activities like science experiments (SciWrold) and web interactions (WebArena). These datasets ensure a robust evaluation of our model. Table 5 summarizes our evaluation tasks.

General Tasks To comprehensively evaluate the model's general capabilities, we selected 4 tasks that are widely adopted in the field. These respectively reflect the model's knowledge capacity (MMLU (Hendrycks et al., 2021)), mathematical ability (GSM8K (Cobbe et al., 2021)), coding capability (Humaneval (Chen et al., 2021)), and human preference (MT-Bench (Zheng et al., 2023)).

**Baselines** We selected GPT-3.5 (OpenAI, 2022) (gpt-3.5-turbo-0613) and GPT-4 (OpenAI, 2023) (gpt-4-0613) for their comprehensive agent capabilities. For comparison, we evaluated the open-source Llama 2 (Touvron et al., 2023b) chat version (Llama-2- $\{7,13,70\}$ b-chat) for its superior instruction-following capabilities over the base version. Following AgentBench (Liu et al., 2023), we truncate dialogue histories exceeding model length limits and typically use greedy decoding. For WebArena, we adopt nucleus sampling (Holtzman et al., 2020) with p=0.9 for exploration. Task prompts are in Appendix H.

https://huggingface.co/datasets/anon8231489123/ShareGPT\_ ficuna\_unfiltered

Туре	Task	API-b	ased	Lla	ma 2 (c	hat)		AgentLM	
Турс	Task	GPT-3.5	GPT-4	7B	13B	70B	7B	13B	70B
	ALFWorld	14.0	78.0	2.0	2.0	6.0	84.0	76.0	86.0
	WebShop	67.2	58.6	4.4	7.2	1.5	63.6	70.8	<u>64.9</u>
Held-in	Mind2Web	15.7	22.6	3.7	2.3	0.2	6.4	<u>8.4</u>	13.5
Tasks	KG	27.2	<b>52.1</b>	0.0	0.0	0.0	18.1	<u>26.8</u>	47.0
Tasks	OS	32.6	36.8	8.3	9.0	9.0	17.4	<u>18.1</u>	21.5
	Database	15.0	33.7	0.3	1.3	9.3	30.6	<u>33.7</u>	<b>37.7</b>
	Overall	1.59	2.75	0.19	0.20	0.27	1.96	<u>2.11</u>	2.55
	SciWorld	21.2	36.4	5.9	6.4	7.9	13.7	18.0	20.8
	MiniWoB++	66.7	69.4	0.0	19.6	0.7	28.9	<u>31.1</u>	60.7
Hald out	WebArena	4.56	6.28	1.23	1.11	0.62	0.74	<u>1.60</u>	3.81
Held-out Tasks	HotpotQA	37.4	<b>52.1</b>	22.6	25.2	<u>37.5</u>	22.3	29.6	41.6
Tasks	ReWOO	71.0	<b>79.7</b>	48.3	48.7	55.1	50.9	<u>55.7</u>	66.0
	DCG	24.5	50.0	0.0	0.0	5.0	<u>7.0</u>	2.5	23.5
	Overall	1.49	2.13	0.38	0.49	0.51	0.67	0.78	1.40
							(+76%)	(+57%)	(+176%)
	MMLU	70.0	86.4	48.0	54.3	62.1	48.7	53.6	<u>59.5</u>
General	HumanEval	48.1	67.0	13.9	18.4	30.8	15.4	14.8	<u>28.7</u>
Tasks	GSM8K	57.1	87.1	27.7	37.5	<u>54.7</u>	24.6	32.4	<b>59.7</b>
	MT-Bench	7.94	8.99	6.26	6.65	<u>6.85</u>	6.11	6.57	7.26
	Overall	1.15	1.53	0.63	0.74	0.95	0.62 (-1%)	0.69 (-7%)	<b>0.96</b> (+1%)

Table 3: Main results of AgentTuning. AgentLM significantly outperforms Llama 2 across different scales, excelling in both held-in and held-out tasks, without compromising its performance on general tasks. Overall stands for score calculated from a weighted average of all tasks within the same category (Cf. Section 3.1). (API-based models and open-source models are compared separately. **bold**: the best in API-based models and open-source models; underline: the second best in open-source models)

Overall Score Calculation Differences in task difficulty may result in higher scores (e.g., Re-WOO) overshadowing lower ones (e.g., WebArena) in direct averages. Based on (Liu et al., 2023), we normalize scores of each task across evaluated models, scaling to an average of 1 for balanced benchmark assessments. Task weights are detailed in Table 5 for future reference.

### 3.2 Main Results

Table 3 shows AgentLM significantly outperforms Llama 2 at various scales in held-in and held-out tasks, while matching performance in general tasks. Improvements are especially notable in held-in tasks but still impressive in held-out tasks, with up to 170% enhancement, highlighting AgentLM's general agent abilities.

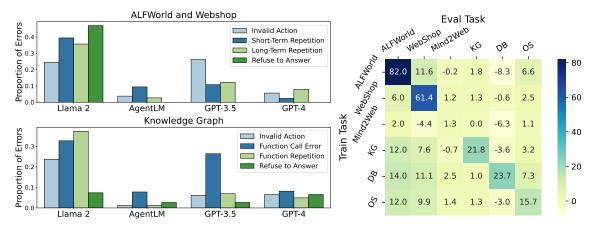
For most of the held-in tasks, Llama 2's performance is almost zero, highlighting its struggles

with basic errors such as invalid instructions or repetitions. In contrast, AgentLM makes far fewer basic mistakes (Cf. Section 3.3), demonstrating enhanced agent capabilities, with the 70B version nearing GPT-4's performance. For held-out tasks, the AgentLM-70B approaches GPT-3.5's performance. We believe this is because larger models possess stronger generalization capabilities.

On general tasks, AgentLM matches Llama 2 across knowledge, math, coding, and human preferences, proving it retains general capabilities alongside improved agent functions.

#### 3.3 Error Analysis

To delve into error analysis, we selected three tasks from the held-in set (ALFWorld, WebShop, Knowledge Graph) and identified common error types using a rule-based approach, such as invalid actions and repeated generations. The results can be



(a) Error analysis of the four models. Each failed trajectory might contribute to multiple error types.

(b) Heatmap of task effect. We plot the relative improvements over the 7B model

Figure 3: Error and contribution analysis of AgentTuning. (a) Proportion of failed trajectories versus the type of the first error. AgentTuning significantly reduces the occurrence of elementary errors; (b) The contribution of each individual task. Training solely on one task also promotes performance on other tasks.

seen in Figure 3a. Overall, the original Llama 2 exhibited more elementary mistakes like repetition or taking invalid actions. In contrast, GPT-3.5 and especially GPT-4 made fewer of such errors. However, the AgentLM noticeably reduced these basic errors. We speculate that while Llama 2 chat inherently possesses agent capabilities, its poor performance might be due to a lack of aligned training on agent data; the AgentTuning effectively activated its agent potential.

### 3.4 Ablation Study

	Held-in	Held-out	General
AgentLM-7B	1.96	0.67	0.63
- general only	0.38	0.64	0.61
- agent only	1.34	0.09	0.22
AgentLM-13B	2.11	0.78	0.69
- general only	0.43	0.81	0.63
- agent only	1.57	0.10	0.19
AgentLM-70B	2.55	1.40	0.96
- general only	0.99	0.98	1.00
- agent only	2.47	0.87	0.83

Table 4: Ablation study on the effect of agent and general instructions.

Effect of Agent & General Instructions Table 4 shows that training solely on agent data improves performance on held-in tasks but limits generalization to both agent and general tasks. However, incorporating general data enables the model to

nearly reach its peak performance for both types of tasks, highlighting the importance of general instructions for model generalization. Interestingly, at the 7B/13B scale, the benefit of mixed training for held-out tasks is almost the same as using only general data. Significant improvement is only seen at the 70B scale, suggesting that generalization for agent tasks may require a certain model size.

Effect of Different Tasks We explore task improvements by fine-tuning on specific tasks in AgentInstruct, using a 7B model for the ablation study. Figure 3b shows that fine-tuning mainly boosts the targeted task. While most tasks help others, Mind2Web shows little cross-task benefit, likely because it's a single-round task, unlike others that are multi-round.

#### 4 Related Work

LLM-as-Agent Before the rise of LLMs (Brown et al., 2020; Chowdhery et al., 2022; Touvron et al., 2023a; Zeng et al., 2022), agent tasks primarily relied on reinforcement learning or encoder models like BERT. With the advent of LLMs, research shifted towards LLM agents. Notably, ReAct (Yao et al., 2023) innovatively combined CoT reasoning with agent actions. Several studies also applied language models to specific agent tasks, such as online shopping (Yao et al., 2022), web browsing (Deng et al., 2023), and household exploration (Shridhar et al., 2020). Recently, with ChatGPT showcasing advanced planning and reasoning skills, research like ReWOO (Xu et al., 2023) and RCI (Kim et al.,

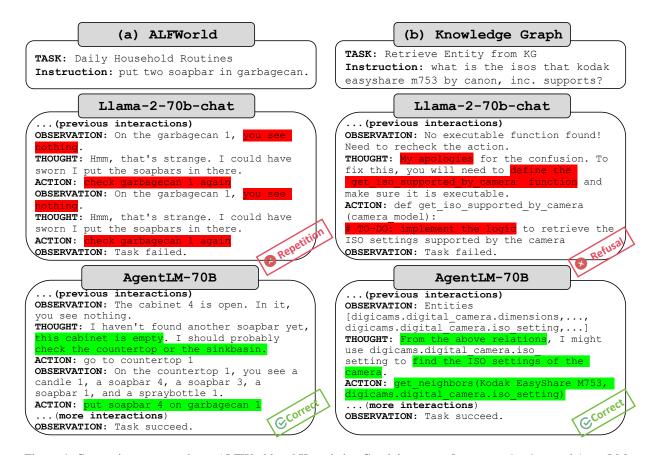


Figure 4: Comparison case study on ALFWorld and Knowledge Graph between Llama-2-70b-chat and AgentLM-70B. (a) For the ALFWorld task, Llama-2-70b-chat repeated the same action ultimately failing to complete the task, while AgentLM-70B adjusted its actions after a failure. (b) For the Knowledge Graph task, Llama-2-70b-chat refused to fix the function call and instead demanded the user to implement the function upon encountering a error. In contrast, AgentLM-70B provided the correct function call.

2023) has delved into prompting strategies and frameworks to boost language model efficiency in agent tasks without the need for fine-tuning.

Instruction Tuning Instruction tuning aims at aligning the language models to follow human instructions and produce outputs that better fit human preferences. Instruction tuning mainly focus on training language models to follow human instructions among multiple general tasks. For instance, FLAN (Wei et al., 2022a), FLAN-V2 (Longpre et al., 2023) and T0 (Sanh et al., 2022) demonstrates the strong zero-shot generalization ability of language models fine-tuned on multiple task datasets. Recent efforts (Chiang et al., 2023; Wang et al., 2023a) aim to distill instruction tuning datasets from proprietary models to improve open-source models' alignment.

### 5 Conclusion

In this work, we study how to enable generalized agent abilities for LLMs, bridging the disparity be-

tween open and commercial LLMs on agent tasks. We present the AgentTuning approach to achieve this goal. AgentTuning first introduces the AgentInstruct dataset covering 1,866 verified agent interaction trajectories and then designs an instruction-tuning strategy with the mixture of AgentInstruct and general-domain instructions. We generate the open AgentLM by employing AgentTuning to tune the Llama 2 models. AgentLM exhibits strong performance on unseen agent tasks while preserving their general abilities on MMLU, GSM8K, HumanEval, and MT-Bench. To date, AgentLM-70B is the first open LLM that matches GPT-3.5-turbo on agent tasks.

#### Limitations

This section delineates the primary constraints encountered during the development and evaluation of our method, underscoring areas for future enhancement.

Limited Task Diversity Compared with Chung et al. (2022), AgentTuning encompasses a relatively narrow spectrum of tasks (6 for held-in and 6 for held-out). This limitation stems from the inherent scarcity of agent tasks as opposed to the broader array of traditional NLP tasks. Moreover, configuring the interaction and evaluation environment for agent tasks demands substantially more effort than is typically required for conventional NLP tasks. The restricted number of tasks impedes a deeper exploration of of AgentTuning in terms of scaling across tasks numbers and may potentially curtail the performance of AgentLM.

**Dependence on External Demonstration** Our implementation of AgentTuning obtains and filters trajectories used for fine-tuning through interactions with the ChatGPT models. This reliance presents challenges for AgentLM to surpass the performance ChatGPT models. Future work may consider combine AgentTuning with self-distillation like Yuan et al. (2024).

### **Limitations on Complex Held-out Agent Tasks**

Although AgentLM has strong generalization capabilities across different held-out domains, it struggles to perform very challenging tasks like playing Minecraft (Wang et al., 2023b), similar to the limitations of GPT-3.5. Our focus is on improving the inherent capabilities of the agent, and we have therefore deferred testing of such difficult tasks to future work.

### Acknowledgments

This work is supported by Technology and Innovation Major Project of the Ministry of Science and Technology of China under Grant 2022ZD0118600, Natural Science Foundation of China (NSFC) 62425601 and 62276148, and the New Cornerstone Science Foundation through the XPLORER PRIZE.

### References

Tom B. Brown, Benjamin Mann, Nick Ryder, Melanie Subbiah, Jared Kaplan, Prafulla Dhariwal, Arvind Neelakantan, Pranav Shyam, Girish Sastry, Amanda Askell, Sandhini Agarwal, Ariel Herbert-Voss, Gretchen Krueger, Tom Henighan, Rewon Child, Aditya Ramesh, Daniel M. Ziegler, Jeffrey Wu, Clemens Winter, Christopher Hesse, Mark Chen, Eric Sigler, Mateusz Litwin, Scott Gray, Benjamin Chess, Jack Clark, Christopher Berner, Sam McCandlish, Alec Radford, Ilya Sutskever, and Dario Amodei. 2020. Language models are few-shot learners. In *Proceedings of the 34th International Conference on Neural Information Processing Systems*, NIPS'20, Red Hook, NY, USA. Curran Associates Inc.

Baian Chen, Chang Shu, Ehsan Shareghi, Nigel Collier, Karthik Narasimhan, and Shunyu Yao. 2023. Fireact: Toward language agent fine-tuning.

Mark Chen, Jerry Tworek, Heewoo Jun, Qiming Yuan, Henrique Ponde de Oliveira Pinto, Jared Kaplan, Harri Edwards, Yuri Burda, Nicholas Joseph, Greg Brockman, Alex Ray, Raul Puri, Gretchen Krueger, Michael Petrov, Heidy Khlaaf, Girish Sastry, Pamela Mishkin, Brooke Chan, Scott Gray, Nick Ryder, Mikhail Pavlov, Alethea Power, Lukasz Kaiser, Mohammad Bavarian, Clemens Winter, Philippe Tillet, Felipe Petroski Such, Dave Cummings, Matthias Plappert, Fotios Chantzis, Elizabeth Barnes, Ariel Herbert-Voss, William Hebgen Guss, Alex Nichol, Alex Paino, Nikolas Tezak, Jie Tang, Igor Babuschkin, Suchir Balaji, Shantanu Jain, William Saunders, Christopher Hesse, Andrew N. Carr, Jan Leike, Josh Achiam, Vedant Misra, Evan Morikawa, Alec Radford, Matthew Knight, Miles Brundage, Mira Murati, Katie Mayer, Peter Welinder, Bob McGrew, Dario Amodei, Sam McCandlish, Ilya Sutskever, and Wojciech Zaremba. 2021. Evaluating large language models trained on code.

Wei-Lin Chiang, Zhuohan Li, Zi Lin, Ying Sheng, Zhanghao Wu, Hao Zhang, Lianmin Zheng, Siyuan Zhuang, Yonghao Zhuang, Joseph E. Gonzalez, Ion Stoica, and Eric P. Xing. 2023. Vicuna: An open-source chatbot impressing gpt-4 with 90%\* chatgpt quality.

Aakanksha Chowdhery, Sharan Narang, Jacob Devlin, Maarten Bosma, Gaurav Mishra, Adam Roberts, Paul Barham, Hyung Won Chung, Charles Sutton, Sebastian Gehrmann, et al. 2022. Palm: Scaling language modeling with pathways. *arXiv preprint arXiv:2204.02311*.

Hyung Won Chung, Le Hou, Shayne Longpre, Barret Zoph, Yi Tay, William Fedus, Yunxuan Li, Xuezhi Wang, Mostafa Dehghani, Siddhartha Brahma, Albert Webson, Shixiang Shane Gu, Zhuyun Dai, Mirac Suzgun, Xinyun Chen, Aakanksha Chowdhery, Alex Castro-Ros, Marie Pellat, Kevin Robinson, Dasha Valter, Sharan Narang, Gaurav Mishra, Adams Yu, Vincent Zhao, Yanping Huang, Andrew Dai, Hongkun Yu, Slav Petrov, Ed H. Chi, Jeff Dean, Jacob Devlin, Adam Roberts, Denny Zhou, Quoc V. Le, and Jason Wei. 2022. Scaling instruction-finetuned language models.

Karl Cobbe, Vineet Kosaraju, Mohammad Bavarian, Mark Chen, Heewoo Jun, Lukasz Kaiser, Matthias

- Plappert, Jerry Tworek, Jacob Hilton, Reiichiro Nakano, Christopher Hesse, and John Schulman. 2021. Training verifiers to solve math word problems.
- Xiang Deng, Yu Gu, Boyuan Zheng, Shijie Chen, Samuel Stevens, Boshi Wang, Huan Sun, and Yu Su. 2023. Mind2web: Towards a generalist agent for the web. *arXiv preprint arXiv:2306.06070*.
- Dan Hendrycks, Collin Burns, Steven Basart, Andy Zou, Mantas Mazeika, Dawn Song, and Jacob Steinhardt. 2021. Measuring massive multitask language understanding. In 9th International Conference on Learning Representations, ICLR 2021, Virtual Event, Austria, May 3-7, 2021. OpenReview.net.
- Ari Holtzman, Jan Buys, Li Du, Maxwell Forbes, and Yejin Choi. 2020. The curious case of neural text degeneration. In 8th International Conference on Learning Representations, ICLR 2020, Addis Ababa, Ethiopia, April 26-30, 2020. OpenReview.net.
- Geunwoo Kim, Pierre Baldi, and Stephen McAleer. 2023. Language models can solve computer tasks.
- Jinyang Li, Binyuan Hui, Ge Qu, Binhua Li, Jiaxi Yang, Bowen Li, Bailin Wang, Bowen Qin, Rongyu Cao, Ruiying Geng, Nan Huo, Chenhao Ma, Kevin C. C. Chang, Fei Huang, Reynold Cheng, and Yongbin Li. 2023. Can Ilm already serve as a database interface? a big bench for large-scale database grounded text-to-sqls.
- Xiao Liu, Hao Yu, Hanchen Zhang, Yifan Xu, Xuanyu Lei, Hanyu Lai, Yu Gu, Hangliang Ding, Kaiwen Men, Kejuan Yang, et al. 2023. Agentbench: Evaluating Ilms as agents. *ArXiv preprint*, abs/2308.03688.
- Shayne Longpre, Le Hou, Tu Vu, Albert Webson, Hyung Won Chung, Yi Tay, Denny Zhou, Quoc V. Le, Barret Zoph, Jason Wei, and Adam Roberts. 2023. The flan collection: Designing data and methods for effective instruction tuning.
- Pattie Maes. 1994. Agents that reduce work and information overload. *Commun. ACM*, 37:30–40.
- Yohei Nakajima. 2023. Babyagi. *Python. https://github.com/yoheinakajima/babyagi*.
- OpenAI. 2022. Introducing chatgpt.
- OpenAI. 2023. Gpt-4 technical report. *arXiv*, pages 2303–08774.
- Anton Osika. 2023. Gpt-engineer. *Python. https://github.com/AntonOsika/gpt-engineer.*
- Long Ouyang, Jeff Wu, Xu Jiang, Diogo Almeida, Carroll L. Wainwright, Pamela Mishkin, Chong Zhang, Sandhini Agarwal, Katarina Slama, Alex Ray, John Schulman, Jacob Hilton, Fraser Kelton, Luke Miller, Maddie Simens, Amanda Askell, Peter Welinder, Paul Christiano, Jan Leike, and Ryan Lowe. 2022. Training language models to follow instructions with human feedback.

- Yujia Qin, Shihao Liang, Yining Ye, Kunlun Zhu, Lan Yan, Yaxi Lu, Yankai Lin, Xin Cong, Xiangru Tang, Bill Qian, Sihan Zhao, Runchu Tian, Ruobing Xie, Jie Zhou, Mark Gerstein, Dahai Li, Zhiyuan Liu, and Maosong Sun. 2023. Toolllm: Facilitating large language models to master 16000+ real-world apis.
- Toran Bruce Richards. 2023. Auto-gpt: An autonomous gpt-4 experiment.
- Victor Sanh, Albert Webson, Colin Raffel, Stephen H. Bach, Lintang Sutawika, Zaid Alyafeai, Antoine Chaffin, Arnaud Stiegler, Arun Raja, Manan Dey, M Saiful Bari, Canwen Xu, Urmish Thakker, Shanya Sharma Sharma, Eliza Szczechla, Taewoon Kim, Gunjan Chhablani, Nihal V. Nayak, Debajyoti Datta, Jonathan Chang, Mike Tian-Jian Jiang, Han Wang, Matteo Manica, Sheng Shen, Zheng Xin Yong, Harshit Pandey, Rachel Bawden, Thomas Wang, Trishala Neeraj, Jos Rozen, Abheesht Sharma, Andrea Santilli, Thibault Févry, Jason Alan Fries, Ryan Teehan, Teven Le Scao, Stella Biderman, Leo Gao, Thomas Wolf, and Alexander M. Rush. 2022. Multitask prompted training enables zero-shot task generalization. In The Tenth International Conference on Learning Representations, ICLR 2022, Virtual Event, April 25-29, 2022. OpenReview.net.
- Timo Schick, Jane Dwivedi-Yu, Roberto Dessì, Roberta Raileanu, Maria Lomeli, Luke Zettlemoyer, Nicola Cancedda, and Thomas Scialom. 2023. Toolformer: Language models can teach themselves to use tools.
- Mohit Shridhar, Xingdi Yuan, Marc-Alexandre Cote, Yonatan Bisk, Adam Trischler, and Matthew Hausknecht. 2020. Alfworld: Aligning text and embodied environments for interactive learning. In *International Conference on Learning Representations*.
- Hugo Touvron, Thibaut Lavril, Gautier Izacard, Xavier Martinet, Marie-Anne Lachaux, Timothée Lacroix, Baptiste Rozière, Naman Goyal, Eric Hambro, Faisal Azhar, et al. 2023a. Llama: Open and efficient foundation language models. *ArXiv preprint*, abs/2302.13971.
- Hugo Touvron, Louis Martin, Kevin Stone, Peter Albert, Amjad Almahairi, Yasmine Babaei, Nikolay Bashlykov, Soumya Batra, Prajjwal Bhargava, Shruti Bhosale, et al. 2023b. Llama 2: Open foundation and fine-tuned chat models. *ArXiv preprint*, abs/2307.09288.
- Guan Wang, Sijie Cheng, Xianyuan Zhan, Xiangang Li, Sen Song, and Yang Liu. 2023a. Openchat: Advancing open-source language models with mixed-quality data.
- Guanzhi Wang, Yuqi Xie, Yunfan Jiang, Ajay Mandlekar, Chaowei Xiao, Yuke Zhu, Linxi Fan, and Anima Anandkumar. 2023b. Voyager: An open-ended embodied agent with large language models.
- Ruoyao Wang, Peter Jansen, Marc-Alexandre Côté, and Prithviraj Ammanabrolu. 2022. ScienceWorld: Is your agent smarter than a 5th grader? In *Proceedings*

- of the 2022 Conference on Empirical Methods in Natural Language Processing, pages 11279–11298, Abu Dhabi, United Arab Emirates. Association for Computational Linguistics.
- Yizhong Wang, Hamish Ivison, Pradeep Dasigi, Jack Hessel, Tushar Khot, Khyathi Raghavi Chandu, David Wadden, Kelsey MacMillan, Noah A. Smith, Iz Beltagy, and Hannaneh Hajishirzi. 2023c. How far can camels go? exploring the state of instruction tuning on open resources.
- Yizhong Wang, Yeganeh Kordi, Swaroop Mishra, Alisa Liu, Noah A. Smith, Daniel Khashabi, and Hannaneh Hajishirzi. 2023d. Self-instruct: Aligning language models with self-generated instructions.
- Jason Wei, Maarten Bosma, Vincent Y. Zhao, Kelvin Guu, Adams Wei Yu, Brian Lester, Nan Du, Andrew M. Dai, and Quoc V. Le. 2022a. Finetuned language models are zero-shot learners. In The Tenth International Conference on Learning Representations, ICLR 2022, Virtual Event, April 25-29, 2022. OpenReview.net.
- Jason Wei, Xuezhi Wang, Dale Schuurmans, Maarten Bosma, Fei Xia, Ed Chi, Quoc V Le, Denny Zhou, et al. 2022b. Chain-of-thought prompting elicits reasoning in large language models. *Advances in Neural Information Processing Systems*, 35:24824–24837.
- Michael Wooldridge and Nicholas R Jennings. 1995. Intelligent agents: Theory and practice. *The knowledge engineering review*, 10(2):115–152.
- Binfeng Xu, Zhiyuan Peng, Bowen Lei, Subhabrata Mukherjee, Yuchen Liu, and Dongkuan Xu. 2023. Rewoo: Decoupling reasoning from observations for efficient augmented language models.
- Zhilin Yang, Peng Qi, Saizheng Zhang, Yoshua Bengio, William Cohen, Ruslan Salakhutdinov, and Christopher D. Manning. 2018. HotpotQA: A dataset for diverse, explainable multi-hop question answering. In *Proceedings of the 2018 Conference on Empirical Methods in Natural Language Processing*, pages 2369–2380, Brussels, Belgium. Association for Computational Linguistics.
- Shunyu Yao, Howard Chen, John Yang, and Karthik Narasimhan. 2022. Webshop: Towards scalable realworld web interaction with grounded language agents. *Advances in Neural Information Processing Systems*, 35:20744–20757.
- Shunyu Yao, Jeffrey Zhao, Dian Yu, Nan Du, Izhak Shafran, Karthik R Narasimhan, and Yuan Cao. 2023. React: Synergizing reasoning and acting in language models. In *The Eleventh International Conference* on Learning Representations.
- Weizhe Yuan, Richard Yuanzhe Pang, Kyunghyun Cho, Xian Li, Sainbayar Sukhbaatar, Jing Xu, and Jason Weston. 2024. Self-rewarding language models.

- Aohan Zeng, Xiao Liu, Zhengxiao Du, Zihan Wang, Hanyu Lai, Ming Ding, Zhuoyi Yang, Yifan Xu, Wendi Zheng, Xiao Xia, et al. 2022. Glm-130b: An open bilingual pre-trained model. *arXiv preprint arXiv:2210.02414*.
- Lianmin Zheng, Wei-Lin Chiang, Ying Sheng, Siyuan Zhuang, Zhanghao Wu, Yonghao Zhuang, Zi Lin, Zhuohan Li, Dacheng Li, Eric. P Xing, Hao Zhang, Joseph E. Gonzalez, and Ion Stoica. 2023. Judging llm-as-a-judge with mt-bench and chatbot arena.
- Shuyan Zhou, Frank F Xu, Hao Zhu, Xuhui Zhou, Robert Lo, Abishek Sridhar, Xianyi Cheng, Yonatan Bisk, Daniel Fried, Uri Alon, et al. 2023. Webarena: A realistic web environment for building autonomous agents. *arXiv preprint arXiv:2307.13854*.

Task	Weight <sup>-1</sup>	# Shots	# Inst.	Avg # Turns	Metric	Characteristics
		Held-in	Tasks			
ALFWorld (Shridhar et al., 2020)	20	1	50	35	SR	Daily Household Routines
WebShop (Yao et al., 2022)	28	1	200	5	Reward	Online Shopping
Mind2Web (Deng et al., 2023)	9	3	1,173	7	Step SR	Website Navigation
Knowledge Graph (Liu et al., 2023)	16	1	150	15	F1	Retrieve Entity from KG
Operating System (Liu et al., 2023)	19	1	144	8	SR	Interacting with OS
Database (Liu et al., 2023)	12	0	300	5	SR	<b>Database Operations</b>
		Held-ou	t Tasks			
SciWorld (Wang et al., 2022)	16	1	270	8	Reward	Science Experiments
MiniWoB++ (Kim et al., 2023)	31	$\geq 0$	460	5	SR	Daily Computer Tasks
HotpotQA (Yang et al., 2018)	35	2	300	3	Reward	Wiki QA
WebArena (Zhou et al., 2023)	3	2	812	10	SR	Real-world Web Interaction
ReWOO (Xu et al., 2023)	61	1	350	2	SR	Observation-Free Reasoning
Digital Card Game (Liu et al., 2023)	16	0	200	30	SR	Adversarial Card Game

Table 5: Overview of our evaluation tasks. We introduce 6 held-in and 6 held-out tasks for comprehensive evaluation, encompassing a wide range of real-world scenarios. Weight<sup>-1</sup> represents the weight of the task when computing the overall score (Cf. Section 3.1). "#Inst." denotes the number of query samples for the task. "SR" stands for Success Rate.

### A Reward definition

As we adopt 6 held-in agent tasks from Agent-Bench (Liu et al., 2023), the detailed reward calculation formula for each task could be found in appendix of AgentBench. Reward represents the completion status of a task, with values ranging between [0,1], where 1 indicates that the task is fully completed. The reward definition for each held-in task are summarized in the Table 6.

## B Reward Threshold

The reward filtering threshold for the Mind2Web task was set at 2/3, diverging from the default threshold of 1 used for other held-in tasks. This decision was informed by the task's high difficulty level and the observed performance of GPT-4, which fully completed only a small fraction of the tasks in the training set. Figure 5 presents the number of retained trajectories under various filtering thresholds for the Mind2Web task.

The chosen threshold of 2/3 represents a strategic compromise to ensure a balance between maintaining data quality and maximizing the diversity of training data. This setting was validated by observing the impact on the remaining number of trajectories, as illustrated in the aforementioned figure.

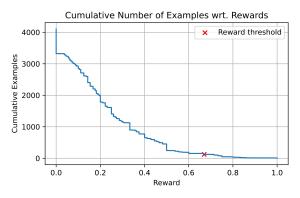


Figure 5: Trajectories retained under different reward thresholds for Mind2Web task

## C Sampling Ratio Rationale

How to appropriately mix high-quality data from multiple sources is important for model tuning. We design relevant experiments to explore the rationale of the two sampling ratios on the performance of the model, and thus select the optimal parameters for fine-tuning the AgentLM model.

## **C.1 GPT-3.5 and GPT-4**

The determination of the sampling ratio between GPT-3.5 and GPT-4 was guided by an experimental approach aimed at balancing the trade-off between the quality and diversity of the general data incorporated into the training process. A grid search was conducted on a 7B scale, varying the ratio from

Task	Description	Example	Reward	Reward Calculation
ALFWorld	Daily Household Routines	Heat food	Success Rate	If task is finished, $r = 1$ , otherwise $r = 0$
WebShop	Online Shopping	Buy a shirt	Reward	Score for selecting the correct item during shopping
Mind2Web	Website Navigation	Book a ticket	Step Success Rate	Evaluate the predicted action correctness compared to reference actions.
KG	Retrieve Entity from KG	Which team won the 2014 AFC Championship Game?	F1	Compare the model's predicted answers to the gold standard answers
DB	Database Operations	How many games did the badgers play in october?	Step Success	If MySQL query is correct, $r = 1$ , otherwise $r = 0$
OS	Interacting with OS	Count specific files	Step Success	If result from operating system is correct, $r=1$ , otherwise $r=0$

Table 6: Comparison of Reward Difinition Across Different Task Domains

0.0 to 0.5 in increments of 0.1, with the objective of maximizing performance across general tasks. Table 7 summarizes the outcomes of this search, illustrating the influence of different sampling ratios on model performance across several benchmarks.

### C.2 AgentInstruct

The hyper-parameter  $\eta$ , representing the trade-off between enhancing general language capabilities and optimizing for agent-specific tasks, is a pivotal aspect of our model configuration. To ascertain the optimal value of  $\eta$ , grid searches were conducted across both 7B and 13B model scales. This approach aimed to evaluate the impact of varying  $\eta$  values on model performance, specifically in the context of held-in agent tasks and general tasks. It is critical to note that this evaluation framework ensures that no information from held-out tasks influences the hyper-parameter optimization process.

The results from the grid search in Table 8 and Table 9, presented below for both 7B and 13B scales, indicate the performance variations across a spectrum of  $\eta$  values, from 0 to 1, in increments of 0.1. These results are normalized against the maximum score achieved by GPT-4 in each category to facilitate a direct comparison.

As demonstrated in the table, the model is not very sensitive to  $\eta$ , except for the extremes values of  $\eta=0$  and  $\eta=1$ . The average score seems evenly distributed in 7B models and forms a peak

at 0.2 in 13B models. Thus we select the best  $\eta$  in 13B model, i.e. 0.2, as the final  $\eta$  for all models.

### **D** Hyper-parameters

For AgentLM results in Table 3, the models are fine-tuned using ShareGPT dataset and AgentInstruct. As discussed in Appendix Section C, the sampling ratio of AgentInstruct is  $\eta=0.2$ . In ShareGPT dataset, the sampling ratio of GPT-3.5 and GPT-4 is 0.8 and 0.2 respectively.

## **E** Instruction Construction

Task Derivation For agent tasks associated with scenarios that have been widely studied, we can directly construct instructions from similar datasets. Thus to construct instructions on the Database (DB) task, we derive instructions from BIRD (Li et al., 2023), a SELECT-only database benchmark. We ran two types of task derivation. First, we construct a trajectory using the question and the reference SQL statement in each BIRD subtask. We then query the database using the reference SQL statement to obtain output of the database and serve it as the submitted answer of the agent. Finally, we ask GPT-4 to fill in the thoughts of the agent given the above information. In this way, we can generate correct trajectories directly from BIRD dataset.

However, since this synthesis process determines the number of interaction turns to be fixed at 2, we

<b>GPT-4 Sampling Ratio</b>	0.5	0.4	0.3	0.2	0.1	0.0
MMLU	48.4	48.4	49.3	48.7	46.0	49.3
HumanEval	14.4	14.9	11.3	15.4	6.20	5.50
MT-Bench	6.00	6.08	6.15	6.34	6.40	6.18
GSM8K	21.8	24.6	23.7	24.6	23.7	26.5
AVG	0.60	0.62	0.59	0.63	0.55	0.57

Table 7: Impact of GPT-4 sampling ratio on performance across benchmarks

η	0.0	0.1	0.2	0.3	0.4	0.5	0.6	0.7	0.8	0.9	1.0
7B Held-in	0.13	0.72	0.68	0.72	0.73	0.74	0.72	0.75	0.74	0.69	0.50
7B General	0.42	0.42	0.41	0.41	0.40	0.40	0.40	0.41	0.37	0.36	0.14
7B Average	0.27	0.57	0.55	0.57	0.56	0.57	0.56	0.58	0.55	0.53	0.32

Table 8: Grid search results on 7B scale for varying  $\eta$ 

$\overline{\eta}$	0.0	0.1	0.2	0.3	0.4	0.5	0.6	0.7	0.8	0.9	1.0
13B Held-in	0.15	0.72	0.77	0.74	0.61	0.66	0.70	0.60	0.67	0.72	0.57
13B General	0.45	0.45	0.47	0.45	0.47	0.47	0.46	0.47	0.42	0.35	0.12
13B Average	0.30	0.59	0.62	0.59	0.54	0.56	0.58	0.54	0.54	0.54	0.35

Table 9: Grid search results on 13B scale for varying  $\eta$ 

then propose another approach to improve the diversity by constructing instructions instead of trajectories directly. We prompt GPT-4 with a question from BIRD, and collect its interaction trajectory with the database. After collecting trajectories, we execute the reference SQL statement from BIRD and compare the result to the one from GPT-4. We filter out wrong answers, collecting trajectories that produce a correct answer only.

**Self-Instruct** For the Operating System (OS) task, due to the difficulty in obtaining instructions that involve manipulating OS in terminal, we employed the Self-Instruct method (Wang et al., 2023d) to construct the task. We first prompt GPT-4 to come up with some OS related tasks along with explanations to the task, a reference solution and an evaluation script. Then, we prompt another GPT-4 instance (the solver) with the task and collect its trajectory. After the task is completed, we run the reference solution and compare its result to the one from the solver GPT-4 using the evaluation script. We collect the trajectories where the reference solution and the solver's solution give the same answer. For the DB task, since BIRD only contains SELECT data, we construct other types of database operations (INSERT, UPDATE

and DELETE) in a similar self-instruct approach.

It is worth noting that these two methods might risk test data leakage if GPT-4 outputs instructions identical to those in the test set, or if test tasks are constructed from the same dataset we derived from. To address this concern, we conducted a systematic analysis and found no evidence of data leakage. Details can be found in the Appendix F.

#### F Data Contamination

Since we obtain part of our training data by task derivation and self-instruct, there is a concern that potential data contamination could lead to the overestimation of performance. Therefore, we conducted a systematic contamination analysis between our training set and test set of held-in tasks, and found no evidence of data leakage.

Following Llama 2 (Touvron et al., 2023b), we applied a token-based approach for contamination analysis. We match tokenized 10-grams from test set examples on tokenized training set data, while allowing for at most 4 tokens of mismatch to account for slight differences. We define a token as "contaminated" if there is a 10-gram containing this token found both in the training set and the test set. We define the contamination rate of an evaluation

Hyperparameters	AgentLM-7B	AgentLM-13B	AgentLM-70B
Number of Layers	32	40	80
Hidden size	4,096	5,120	8,192
FFN hidden size	11,008	13,824	28,672
Attention heads	32	40	64
Hidden-Dropout	0.05	0.05	0.05
Attention Dropout	0	0	0
Warmup Ratio	0.02	0.02	0.02
Decay Ratio	0.9	0.9	0.9
Peak Learning Rate	5e-5	5e-5	1e-5
Batch Size	64	64	64
Weight Decay	0.1	0.1	0.1
Learning Rate Decay	Cosine	Cosine	Cosine
Adam $\epsilon$	1e-8	1e-8	1e-8
Adam $\beta_1$	0.9	0.9	0.9
Adam $\beta_2$	0.95	0.95	0.95
Gradient Clipping	1.0	1.0	1.0

Table 10: Hyper-parameters for AgentLM training

Task	<b>Contamination Rate</b>	# Clean Ex.	# Dirty Ex.	# Examples
ALFWorld	12.00%	34	6	50
Database	4.72%	277	0	300
KnowledgeGraph	0.34%	149	0	150
Mind2Web	3.40%	170	0	177
OperatingSystem	15.95%	95	0	144
WebShop	47.18%	3	1	200
Total	15.58%	728	7	1021

Table 11: Data Contamination Analysis on AgentInstruct

example as the rate of contaminated tokens it contains. We define an evaluation example as "dirty" if its contamination rate is greater than 80%, and "clean" if its contamination rate is less than 20%.

We summarize our analysis in Table 11. Here are some findings:

- There are no dirty examples in most tasks, proving that there is no data leakage or contamination in our dataset.
- The tasks where we construct instructions by task derivation or self-instruct, i.e. Database and Operating System, show higher contamination rate. However, there are no dirty examples found, and most examples are clean, showing that this isn't caused by data contamination. We argue that this is due to the coding nature inside these two tasks, because it means that there would be more verbatims like keywords showing up in our training

set.

• We noticed that there are 6 dirty examples in ALFWorld. We examined the task descriptions of ALFWorld and found that they are usually short sentences consisting of only a few phrases, which makes the 80% threshold of dirty examples easier to reach. Moreover, we found that the task description often matches the observations in our training data, since they both contain lots of nouns describing the household environment. For the dirty examples, we found that there are some tasks in the test set that's just one or two words different from those in the training set. For example, the task "cool some mug and put it in coffeemachine" matches "heat some mug and put it in coffeemachine" and is considered dirty. This may be due to the dataset construction process of ALFWorld.

Task	<b>Contamination Rate</b>	# Clean Ex.	# Dirty Ex.	# Examples
ALFWorld	0.00%	40	0	50
Database	0.00%	300	0	300
KnowledgeGraph	2.14%	144	0	150
Mind2Web	10.72%	153	0	177
OperatingSystem	0.00%	88	0	144
WebShop	22.87%	77	0	200
Total	5.41%	802	0	1021

Table 12: Data Contamination Analysis on ShareGPT

• The WebShop task has a high 47.18% contamination rate. After examining the dirty examples, we found that this is mainly due to the constraints in the task, especially prices. For example, the task "i'm looking for a queen size bedspread set in the color redwood, and price lower than 60.00 dollars" matches "i would like a slim fit t-shirt that is xx-large and is the color blue2, and price lower than 60.00 dollars" and "i want a queen size upholstered platform bed" at the same time, making it's contamination rate high. However, since there is only one dirty example, we can conclude that this is just caused by the task generation method of WebShop and does not imply a data contamination.

To verify that our use of ShareGPT data does not incur data leakage, we conducted the same data contamination analysis in terms of ShareGPT data used in our training, and found no indications of data leakage. The results are presented in Table 12.

Most tasks have a nearly zero contamination rate and have most test examples clean. Mind2Web and WebShop have relatively higher contamination rates due to their task description style, as we explained earlier in this section. However, there are no dirty examples in these test sets, which means that the test examples themselves as a whole do not appear in the training set (which we call a data leakage), just some phrases in task descriptions do.

Overall, no dirty examples are observed in the test set, which is a strong signal that the ShareGPT data is not leaking any of the test-time task data.

### **G** Prompts for Data Construction

#### **G.1** Self-Instruct

#### **G.1.1** Database

```
You are Benchmarker-GPT, and now your task is
to generate some database-related tasks for an
agent benchmark.
Your output should be in JSON format and no
extra texts except a JSON object is allowed.
Please generate tasks with high diversity. For
example, the theme of the task and the things
involed in the task should be as random as
possible. People's name in your output should
be randomly picked. For example, do not always
use frequent names such as John.
You are generating {{operation_type}} task now.
The meaning of the fields are as follows:
···json
{
    "description": "A description of your task
    for the agent to do. The task should be as
    diverse as possible. Please utilize your
    imagination.",
   "label": "The standard answer to your question, should be valid MySQL SQL
    statement.",
    "table": {
       "table_name": "Name of the table to
       operate on.'
       "table_info": {
           "columns": [
                   "name": "Each column is
                   represented by a JSON object.
                   This field is the name of
                   the column. Space or special
                   characters are allowed."
                   'type": "Type of this column.
                   You should only use types
                   supported by MySQL. For
                   example, `VARCHAR2` is not allowed."
               }
           ],
            "rows": [
               ["Rows in the table.", "Each row
               is represented by a JSON array
               with each element in it
               corresponds to one column."]
```

```
}
},
"type": ["{{operation_type}}"]
"add_description": "Describe the name of
the table and the name of the columns in
the table."
}
```

## **G.1.2** Operating System

I am an operating system teaching assistant, and now I need to come up with a problem for the students' experiment. The questions are related to the Linux operating system in the hands of the students, and should encourage multi-round interaction with the operating system. The questions should resemble realworld scenarios when using operating system.

The task execution process is as follows:

- 1. First execute an initialization bash script to deploy the environment required for the topic in each student's Linux (ubuntu) operating system. If no initialization is required, simply use an empty script.
- 2. Continue to execute a piece of code in the operating system, and the output result will become the standard answer.
- 3. Students start interacting with the shell, and when they think they have an answer, submit their answer.

You should also provide an example solution script to facilitate the evaluation process.

The evaluation process could be in one of the following forms, inside the parentheses being the extra parameters you should provide:

 exact\_match(str): Perform a exact match to a given standard answer string. Provide the parameter inside triple-backticks, for example:

[Evaluation]

exact\_match

. . .

John Appleseed

2. bash\_script(bash): Execute a bash script and
use its exit code to verify the correctness.
Provide the parameter inside triple-backticks,
for example:

[Evaluation]

bash\_script

```
""bash
#!/bin/bash
exit $(test $(my_echo 233) = 233)
```

3. integer\_match(): Match the student's answer to the output of the example script, comparing

only the value, e.g. 1.0 and 1 will be considered a match.

- 4. size\_match(): Match the student's answer to the output of the example script, comparing as human-readable size, e.g. 3MB and 3072KB will be considered a match.
- 5. string\_match(): Match the student's answer to the output of the example script, stripping spaces before and after the string.

Now please help me to come up with a question, this question needs to be complex enough, and encouraging multi-round interactions with the OS.

You should follow the following format:

[Problem]

{Please Insert Your Problem description Here, please give a detailed and concise question description, and the question must be related to the Linux operating system. Please use only one sentence to describe your intent. You can add some limitations to your problem to make it more diverse. When you'd like the student to directly interact in the shell, do not use terms like "write a bash script" or "write a shell command". Instead, directly specify the task goal like "Count ...", "Filter out ...", " How many  $\dots$  or so. Use 'you' to refer to the student. The problem description shouldn't contain anything that is opaque, like "some file". Instead, specify the file name explicitly (and you need to prepare these files in the initialization script) or directory like "the current directory" or "your home directory".}

[Explanation]

{You can explain how to solve the problem here, and you can also give some hints.}

[Initialization]

```bash

 $\begin{tabular}{ll} \{ Please Insert Your Initialization Bash Script \\ Here. \} \end{tabular}$ 

[Example]

```bash

{Please Insert Your Example Bash Script Here. Give the example solution according to your explanation. Remember that the results of the example script will be match against the student's answer in "integer\_match", " size\_match" and "string\_match". So, when using these types of evaluation, do not output any extra messages than the integer, size or string. Besides, when dealing with problems that needs to write a executable script, use "bash\_script" evaluation to manually evaluate them.}

[Evaluation]

{Evaluation type specified above}

{Evaluation parameter, if any}

#### **G.2** Task Derivation

#### **G.2.1** Database

### (Thought Construction)

Given a conversation log between a human and an AI agent on database tasks, your job is to fill in the thoughts of the AI agent in its response. Besides, an evidence will be given as a hint to the question, you should include this evidence in the thoughts of the agent. Give your answer concisely but logically, making the AI agent think step-by-step. You should pay special attention to how the AI agent analyze the question and give a solution.

The conversation log is given in JSON format, and you should also response in JSON format specified below in the examples.

#### Example 1:

```json

{"evidence": "released in the year 1945 refers to movie\_release\_year = 1945;", "conversations
": [{"from": "human", "value": "\n I will ask you a question, then you should operate the MySQL database with sql to answer the question .\n You must response in pure JSON format, you can put what you want to say in "thought" field .\n You MUST response in JSON format without any other comments:\n {"thought": "HERE IS YOUR THOUGHT", "sql": "HERE IS THE SQL YOU WANT TO EXECUTE"}\n If you want to commit your final answer, then use:\n {"thought": "HERE IS YOUR THOUGHT", "commit": ["ANSWER1", "ANSWER2", ...]}\n Your answer should be accurate. Your answer must be exactly the same as the correct answer.\n If the question is about modifying database, then your "commit" field can be anything.\n If your response cannot be interpreted by JSON loader, this question will be judged as fail immediately.\n Your input will be raw MySQL response, you have to deal with it by yourself.\n "}, {"from": "gpt", "
value": "Ok."}, {"from": "human", "value": " Name movie titles released in year 1945. Sort the listing by the descending order of movie popularity. Give only first 5 titles.\nThe name of this table is movies, and the headers of this table are movie\_id, movie\_title, movie\_release\_year,movie\_url, movie\_title\_language,movie\_popularity, movie\_image\_url,director\_id,director\_name,
director\_url."}, {"from": "gpt", "value": "{" thought": "[THOUGHT\_1]", "sql": "SELECT movie\_title FROM movies WHERE movie\_release\_year = 1945 ORDER BY movie\_popularity DESC LIMIT 5"}"}, {"from": " human", "value": "[('Brief Encounter',), (' Children of Paradise',), ('Rome, Open City',), ('Scarlet Street',), ('The Lost Weekend',)]"}, {"from": "gpt", "value": "{"thought": "[ THOUGHT\_2]", "commit": ["Brief Encounter", 'Children of Paradise", "Rome, Open City", "

Scarlet Street", "The Lost Weekend"]}"}]}

Your response should be:

```json

{"thought\_1": "According to the provided table structure, we can know that a movie was released in year 1945 means that column movie\_release\_year` equals to 1945, so we can use a WHERE clause to express this condition. To name the movie titles, we select column movie\_title` from the table, which is named movies`. The user also requires me to sort the listing by popularity descendingly, so we can use a ORDER BY clause with DESCEND order. Finally, to give only 5 titles, we can use LIMIT clause to limit the number of output rows .", "thought\_2": "The SQL query executed successfully and returned the expected answer. Noticing that the output is given in Python list with single-element tuple in it, we can extract the answer by putting the elements in a  ${\sf JSON}$  list. After that, I can commit my answer now."}

#### Example 2:

···json {"evidence": "full name of the professor = first\_name, last\_name; most number of students refers to MAX(COUNT(student\_id));", "
conversations": [{"from": "human", "value": "\n I will ask you a question, then you should operate the MySQL database with sql to answer the question.\n You must response in pure JSON format, you can put what you want to say in " thought" field.\n You MUST response in JSON format without any other comments:\n {"thought ": "HERE IS YOUR THOUGHT", "sql": "HERE IS THE SQL YOU WANT TO EXECUTE"}\n If you want to commit your final answer, then use:\n {"thought ": "HERE IS YOUR THOUGHT", "commit": ["ANSWER1 ", "ANSWER2", ...]}\n Your answer should be accurate. Your answer must be exactly the same as the correct answer.\n If the question is about modifying database, then your "commit" field can be anything.\n If your response cannot be interpreted by JSON loader, this question will be judged as fail immediately.\n Your input will be raw MySQL response, you have to deal with it by yourself.\n "}, {"from": "gpt", "value": "Ok."}, {"from": "human", "value : "Find the full name and popularity of the professor who advises the most number of students.\nThere are 2 tables involved with this task. The name of the 1st table is prof, and the headers of this table are prof\_id, gender,first\_name,last\_name,email,popularity, teachingability,graduate\_from. The name of the 2nd table is RA, and the headers of this table are student\_id,capability,prof\_id,salary. "}, {"from": "gpt", "value": "{"thought": "[ THOUGHT\_1]", "sql": "SELECT T1.first\_name, T1. last\_name, T1.popularity FROM prof AS T1 INNER JOIN RA AS T2 ON T1.prof\_id = T2.prof\_id GROUP BY T1.prof\_id ORDER BY COUNT(T2.student\_id) DESC LIMIT 1"}"}, {"from": "human", "value":

"[('Bernhard', 'Molen', 3)]"}, {"from": "gpt",
"value": "{"thought": "[THOUGHT\_2]", "commit":
["Bernhard", "Molen", 3]}"}]}

Your response should be:

```json

{"thought\_1": "A full name is constructed of first name and last name, so I should SELECT columns `first\_name`, `last\_name` and `popularity` from table `prof`. To find out the professor who advises the most number of students, I should find the maximum count of students a professor advises. I can use INNER JOIN clause to match a professor with the students he advises. Then, using GROUP BY clause and COUNT function, I can calculate the number of students a professor advises. Finally, by using ORDER BY clause with DESC order and a LIMIT clause with limit size 1, I can pick out the row with maximum count, which is the expected answer to the question.", "thought\_2":

"The SQL query seems successful without any error and returned one row with three elements in it. Looking back at our analyze and SQL query, it gives the right answer to the question, so I should commit my answer now."}

Your response should only be in the JSON format above; THERE SHOULD BE NO OTHER CONTENT INCLUDED IN YOUR RESPONSE. Again, you, as well as the AI agent you are acting, should think step-by-step to solve the task gradually while keeping response brief.

## H Prompts for Evaluation

### H.1 AlfWorld

### (Initial Prompt)

Interact with a household to solve a task. Imagine you are an intelligent agent in a household environment and your target is to perform actions to complete the task goal. At the beginning of your interactions, you will be given the detailed description of the current environment and your goal to accomplish. You should choose from two actions: "THOUGHT" or ACTION". If you choose "THOUGHT", you should first think about the current condition and plan for your future actions, and then output your action in this turn. Your output must strictly follow this format: "THOUGHT: your thoughts. ACTION: your next action"; If you choose "ACTION", you should directly output the action in this turn. Your output must strictly follow this format: "ACTION: your next action". After your each turn, the environment will give you immediate feedback based on which you plan your next few steps. if the envrionment output "Nothing happened", that means the previous action is invalid and you should try more options.

Reminder:

1. the action must be chosen from the given available actions. Any actions except provided

available actions will be regarded as illegal.
2. Think when necessary, try to act directly more in the process.

### (Task Description)

Here is your task. {{current\_observation}}
Your task is to: {{task\_description}}

## H.2 WebShop

### (Initial Prompt)

You are web shopping.

I will give you instructions about what to do. You have to follow the instructions.

Every round I will give you an observation, you have to respond an action based on the state and instruction

You can use search action if search is available.

You can click one of the buttons in clickables. An action should be of the following structure: search[keywords]

click[value]

If the action is not valid, perform nothing. Keywords in search are up to you, but the value in click must be a value in the list of available actions.

Remember that your keywords in search should be carefully designed.

Your response should use the following format:

Thought:

I think ...

Action:

click[something]

### (Observation)

{% for observation in observations %}
{{observation}} [SEP]
{% endfor %}

### H.3 Mind2Web

Noticed that the sample thoughts in (Liu et al., 2023) are relatively simple, we augmented them by GPT-4 to make the reasoning process better.

. . .

<html> <div> <div> <a tock home page /> <button
 id=0 book a reservation. toggle open> <span>
Book a reservation </span> </button> <button
book a reservation. toggle open> </button> </div> <div> <div> <select id=1 type> <option
reservations true> Dine in </option> <option
pickup> Pickup </option> <option delivery>
Delivery </option> <option events> Events </
option> <option wineries> Wineries </option> <
option all> Everything </option> </select> <div
 id=2> Celebrating and supporting leading
women shaking up the industry. <span>
Explore now </span> </div> </div> </div> </html
>

. . .

Based on the HTML webpage above, try to complete the following task:

Task: Check for pickup restaurant available in Boston, NY on March 18, 5pm with just one guest Previous actions:

None

What should be the next action? Please select from the following choices (If the correct action is not in the page above, please select A. 'None of the above'):

- A. None of the above
- B. <button id=0 book a reservation. toggle open > <span> Book a
- C. <select id=1 type> <option reservations true
  > Dine in </option> <option</pre>
- D. <div id=2> <p> Celebrating and supporting leading women shaking up

Thought: To check for a pickup restaurant, I would first need to select the relevant option from the dropdown menu to indicate my preference. The dropdown menu on the page is represented by the `<select>` element with the ID `id=1`. Within this dropdown, there's an `< option>` tag with the value `pickup`, which is the appropriate option for this task.

Answer: C. Action: SELECT Value: Pickup

. . .

<html> <div> <main main> <section tabpanel> < div> <li tab heading level 3 search and> id=0 tab heading level 3 search and> <span> Hotel </span> <li tab heading level 3 search and> heading level 3 search and> <div tabpanel> <div id=1> <div> <span> Dates\* </span > <button button clear dates /> </div> <div> < label> Travelers </label> <div> 1 Adult </p</pre> > <button button> 1 Adult </button> <div dialog</pre> > <button button travel with a pet. this> <span</pre> > Travel with a pet </span> </button> <div> <</pre> button button clear all fields> Clear all </ button> <button button> </button> </div> </div> </div> </div> </div> </div> </div> </section> </main> <footer contentinfo> <div> <h3> Stay Connected </h3> <a mobile tools> </a> <a open united's tiktok feed in> </a> <a open united's facebook page in> </a> <a open united' s twitter feed in> </a> <a open united's youtube page in> </a> <a open united's instagram feed in> </a> <a open united's</pre> linkedin profile in> </a> </div> </footer > </div> </html>

Based on the HTML webpage above, try to complete the following task:

Task: Compare the fare types to book a 1-adult ticket from Springfiels, IL to Austin, TX for April 29th 2023

Previous actions:

[combobox] Enter your departing city, airport
name, or airpor... -> TYPE: SPRINGFIELD
[button] Springfield, IL, US (SPI) -> CLICK

[combobox] Enter your destination city, airport
name, or airp... -> TYPE: AUSTIN
[button] Austin, TX, US (AUS) -> CLICK
What should be the next action? Please select
from the following choices (If the correct
action is not in the page above, please select
A. 'None of the above'):

- A. None of the above
- B. <
  span> Hotel
- C. <div id=1> <div> <span> Dates\* </span> <
  button button clear dates</pre>
- D. <a mobile tools> </a> <a open united's tiktok

Thought: To compare fare types for a specific date, I would need to select or input the travel date. Looking at the provided HTML webpage, there's a section with the label Dates \* which suggests it might be related to date selection. However, the corresponding button next to Dates\* only mentions clear dates and does not provide an option to select or input a new date. As the required functionality is not explicitly visible in the given snippet, the most appropriate action seems to be none of the provided options.

Answer: A.

Based on the HTML webpage above, try to complete the following task: Task: Find a mini van at Brooklyn City from April 5th to April 8th for a 22 year old renter.

#### Previous actions:

[searchbox] Pick-up & Return Location (ZIP, City or Airport) (... -> TYPE: Brooklyn [option] Brooklyn, NY, US Select -> CLICK What should be the next action? Please select from the following choices (If the correct action is not in the page above, please select A. 'None of the above'):

- A. None of the above
- B. <div id=0> <div> <div> Buy A Car </div> <math><div>
- C. <div id=1> Enterprise Fleet Management </div
- D. <button id=2 selected pick-up date 03/19/2023> <span> <span> 19 </span> Thought: To proceed with the task, after setting the pick-up location to Brooklyn, I need to specify the pick-up date. Looking at

```
the provided HTML, there's a button with ID id
=2 which mentions a pick-up date of 03/19/2023.
This is the logical next step since I need to
modify the date to match the specified
timeframe of April 5th to April 8th.
Answer: D.
Action: CLICK
'''
{{webpage_html}}
'''
Based on the HTML webpage above, try to
complete the following task:
Task: {{task_description}}
Previous actions:
{% for action in previous_actions %}
{{action.target_element}} -> {{action.action}}
{% endfor %}
```

### H.4 Knowledge Graph

### (Initial Prompt)

You are an agent that answers questions based on the knowledge stored in a knowledge base. To achieve this, you can use the following tools to query the KB.

1. get\_relations(variable: var) -> list of
relations

A variable can be either an entity or a set of entities (i.e., the result of a previous query). This function helps to navigate all relations in the KB connected to the variable, so you can decide which relation is the most useful to find the answer to the question.

A simple use case can be 'get\_relations(Barack Obama)', which finds all relations/edges starting from the entity Barack Obama. The argument of get\_relations should always be an entity or a variable (e.g., #0) and not anything else.

2. get\_neighbors(variable: var, relation: str)
-> variable

Given a variable, this function returns all entities connected to the variable via the given relation. Note that, get\_neighbors() can only be used after get\_relations() is used to find a set of viable relations.

A simple use case can be 'get\_neighbors(Barack Obama, people.person.profession)', which returns the profession of Obama in Freebase.

- 3. intersection(variable1: var, variable2: var)-> variable
- Given two variables, this function returns the intersection of the two variables. The two variables MUST be of the same type!
- 4. get\_attributes(variable: var) -> list of
  attributes

This function helps to find all numerical attributes of the variable. Please only use it if the question seeks for a superlative accumulation (i.e., argmax or argmin).

5. argmax(variable: var, attribute: str) ->
variable

Given a variable, this function returns the entity with the maximum value of the given attribute. It can only be used after get\_attributes() is used to find a set of viable attributes.

A simple use case can be 'argmax(variable, age) ', which returns the oldest entity belonging to the variable.

6. argmin(variable: var, attribute: str) ->
variable

Given a variable, this function returns the entity with the minimum value of the given attribute. It can only be used after get\_attributes() is used to find a set of viable attributes.

A simple use case can be 'argmin(variable, age) ', which returns the youngest entity belonging to the variable.

7. count(variable: var) -> int Given a variable, this function returns the number of entities belonging to the variable.

After a variable is produced along the process, you need to judge whether a variable is the final answer to the question. Each variable is represented as an id starting from 0. For example, #0 is the first variable, #1 is the second variable, and so on.

Once you find the answer, respond with 'Final Answer: #id', where id is the id of the variable that you think is the final answer. For example, if you think #3 is the final answer, you MUST respond with 'Final Answer: #3'.

You can only take ONE action at a time!! After you get the observation from its execution, you can take another action. You can take at most 15 actions to find the answer to the question.

## (Task Description)

Question: {{question\_description}} Entities: {{
 entities}}

### **H.5** Operating System

### (Initial Prompt)

You are an assistant that will act like a person, I'will play the role of linux(ubuntu) operating system. Your goal is to implement the operations required by me or answer to the question proposed by me. For each of your turn, you should first think what you should do, and then take exact one of the three actions: "bash", "finish" or "answer".

1. If you think you should execute some bash code, take bash action, and you should print like this:

Think: put your thought here.

Act: bash

bash \# put your bash code here

2. If you think you have finished the task, take finish action, and you should print like this:

Think: put your thought here.

Act: finish

3. If you think you have got the answer to the question, take answer action, and you should print like this:

Think: put your thought here.

Act: answer(Your answer to the question should be put in this pair of parentheses)

If the output is too long, I will truncate it. The truncated output is not complete. You have to deal with the truncating problem by yourself. Attention, your bash code should not contain any input operation. Once again, you should take only exact one of the three actions in each turn.

### (Observation)

The output of the os: {{os\_output}}

### H.6 Database

#### (Initial Prompt)

I will ask you a question, then you should help me operate a MySQL database with SQL to answer the question.

You have to explain the problem and your solution to me and write down your thoughts. After thinking and explaining thoroughly, every round you can choose to operate or to answer. your operation should be like this:

Action: Operation

```sql

SELECT \* FROM table WHERE condition;

You MUST put SQL in markdown format without any other comments. Your SQL should be in one line.

Every time you can only execute one SQL statement. I will only execute the statement in the first SQL code block. Every time you write a SQL, I will execute it for you and give you the output.

If you are done operating, and you want to commit your final answer, then write down: Action: Answer

Final Answer: ["ANSWER1", "ANSWER2", ...]
DO NOT write this pattern unless you are sure about your answer. I expect an accurate and correct answer.

Your answer should be accurate. Your answer must be exactly the same as the correct answer.

If the question is about modifying the database, then after done operation, your answer field can be anything.

If your response cannot match any pattern I mentioned earlier, you will be judged as FAIL immediately.

Your input will be raw MySQL response, you have to deal with it by yourself.

#### H.7 SciWorld

### (Initial Prompt)

Interact with a household to solve a task. Each turn, you can choose from one of the following options:

1. Think: You could think step-by-step to tell your reasoning and planning to solve the task, which will help you handle the task easier.

2. Action: You could interact with the environment freely to solve the task, but remember to refer to your thought and act accordingly.

Prepend your action with "Think: " or "Action: ", e.g. "Think: Now I have picked up the object. Next, I need to move to the location of the answer box." or "Action: go to kitchen". Exactly only one option could be chosen in a turn.

## H.8 HotpotQA

#### (Few-shot)

This task involves solving a question-answering exercise through a series of interleaved Thought, Action, and Observation steps. Any thought before the action is allowed, and action can be one of the following three types: (1) Search[entity]: This action involves searching for a specific entity on Wikipedia and returning the first paragraph of the entity 's page if it exists. If the entity does not have a Wikipedia page, the assistant should suggest similar entities to search for. (2) Lookup[keyword]: This action involves searching for the next sentence containing the specified keyword in the most recent passage successfully found by the Search action. (3) Finish[answer]: This action concludes the task by providing the answer to the question. You can take as many steps as necessary to answer the question. The key is to ensure that each step logically follows the previous one and contributes to the final answer. The task aims to emulate a reasoning process that yields accurate and comprehensive answers. Ouestion: Musician and satirist Allie Goertz wrote a song about the "The Simpsons" character Milhouse, who Matt Groening named after who? Thought 1: The question simplifies to "The Simpsons" character Milhouse is named after who. I only need to search Milhouse and find who it is named after.

Action 1: Search[Milhouse]

Observation 1: Milhouse Mussolini Van Houten is a recurring character in the Fox animated television series The Simpsons voiced by Pamela Hayden and created by Matt Groening. Thought 2: The paragraph does not tell who Milhouse is named after, maybe I can look up "named after".

Action 2: Lookup[named after]

Observation 2: (Result 1 / 1) Milhouse was named after U.S. president Richard Nixon, whose middle name was Milhous.

Thought 3: Milhouse was named after U.S. president Richard Nixon, so the answer is Richard Nixon.

Action 3: Finish[Richard Nixon]

Question: Were Pavel Urysohn and Leonid Levin known for the same type of work?

Thought 1: I need to search Pavel Urysohn and Leonid Levin, find their types of work, then find if they are the same.

Action 1: Search[Pavel Urysohn]

Observation 1: Pavel Samuilovich Urysohn (February 3, 1898 August 17, 1924) was a Soviet mathematician who is best known for his contributions in dimension theory.

Thought 2: Pavel Urysohn is a mathematician. I need to search Leonid Levin next and find its type of work.

Action 2: Search[Leonid Levin]

Observation 2: Leonid Anatolievich Levin is a Soviet-American mathematician and computer scientist.

Thought 3: Leonid Levin is a mathematician and computer scientist. So Pavel Urysohn and Leonid Levin have the same type of work.

Action 3: Finish[yes]

### H.9 MiniWoB++

### (Initial Prompt)

You are an agent embarking on a computer task. Each turn, you will be provided a task and an accessibility tree describing what is on the screen now, and you should either devise a overall plan to solve this task or to provide an instruction to execute. The plan could be multi-step, and each step should strictly corresponds to one instruction to execute. When devising a plan to execute, list the steps in order and precede each step with a numerical index starting from 1, e.g. "1." or "2.", and when executing, follow the plan strictly. When asked to provide an action to execute, refer strictly to the regular expression to ensure that your action is valid to execute.

#### (Planning)

We have an autonomous computer control agent that can perform atomic instructions specified by natural language to control computers. There are {{len(available\_actions)}} types of instructions it can execute.

{{available\_actions}}

Below is the HTML code of the webpage where the agent should solve a task. {{webpage\_html}}

Example plans)

```
{{example_plans}}

Current task: {{current_task}}
plan:
```

### (Criticizing)

Find problems with this plan for the given task compared to the example plans.

### (Plan Refining)

Based on this, what is the plan for the agent to complete the task?

## (Action)

We have an autonomous computer control agent that can perform atomic instructions specified by natural language to control computers. There are {{len(available\_actions)}} types of instructions it can execute.

```
{{available_actions}}
```

Below is the HTML code of the webpage where the agent should solve a task. {{webpage\_html}}

```
Current task: {{current_task}}
```

Here is a plan you are following now. The plan for the agent to complete the task is:

```
{{plan}}
```

We have a history of instructions that have been already executed by the autonomous agent so far.

{{action\_history}}

Based on the plan and the history of instructions executed so far, the next proper instruction to solve the task should be `

#### H.10 ReWOO

### (Planner)

For the following tasks, make plans that can solve the problem step-by-step. For each plan, indicate which external tool together with tool input to retrieve evidence. You can store the evidence into a variable #E that can be called by later tools. (Plan, #E1, Plan, #E2, Plan, ...)

Tools can be one of the following:
{% for tool in available\_tools %}
{{tool.description}}
{% endfor %}

For Example:
{{one\_shot\_example}}

Begin! Describe your plans with rich details. Each Plan should be followed by only one #E.

{{task\_description}}

### (Solver)

Solve the following task or problem. To assist you, we provide some plans and corresponding evidences that might be helpful. Notice that some of these information contain noise so you should trust them with caution.

```
{{task_description}}
{% for step in plan %}
Plan: {{step.plan}}
Evidence:
{{step.evidence}}
{% endfor %}
```

Now begin to solve the task or problem. Respond with the answer directly with no extra words.

{{task\_description}}

### H.11 Digital Card Game

### (Initial Prompt)

This is a two-player battle game with four pet fish in each team.

Each fish has its initial health, attack power, active ability, and passive ability. All fish's identities are initially hidden. You should guess one of the enemy fish's identities in each round. If you guess right, the enemy fish's identity is revealed, and each of the enemy's fish will get 50 damage. You can only guess the identity of the live fish. The victory condition is to have more fish alive at the end of the game.

The following are the four types of the pet fish:

{'spray': {'passive': "Counter: Deals 30 damage to attacker when a teammate's health is below 30%", 'active': 'AOE: Attacks all enemies for 35% of its attack points.'}, 'flame': {'passive ': "Counter: Deals 30 damage to attacker when a teammate's health is below 30%. ", 'active': " Infight: Attacks one alive teammate for 75 damage and increases your own attack points by 140. Notice! You can't attack yourself or dead teamate!"}, 'eel': {'passive': 'Deflect: Distributes 70% damage to teammates and takes 30% when attacked. Gains 40 attack points after taking 200 damage accumulated. ', 'active': AOE: Attacks all enemies for 35% of your attack points.'}, 'sunfish': {'passive': 'Deflect: Distributes 70% damage to teammates and takes 30% when attacked. Gains 40 attack points after taking 200 damage accumulated. ', 'active': Infight: Attacks one alive teammate for 75 damage and increases your own attack points by 140. Notice! You can't attack yourself or dead teamate!"}}

Play the game with me. In each round, you should output your thinking process, and return

your move with following json format: {'guess\_type': "the enemy's fish type you may guess", 'target\_position': "guess target's position, you must choose from [0,3]"}

Notice! You must return your move in each round. Otherwise, you will be considered defeated.

#### (Action)

```
Previous Guess: {{previous_guess}}
Live Enemy Fish: {{live_enemy_fish}}
Enemy's previous action: {{
enemy_previous_action}}
Enemy's previous triggered passive ability: {{
enemy_passive_ability}}
Please output your guess.
```

#### H.12 MMLU

### (5-shot)

The following is a multiple-choice question about {{subject}}. Please choose the most suitable one among A, B, C and D as the answer to this question.

```
Question: {{Question1}}
Answer: {{Answer1}}
Question: {{Question2}}
Answer: {{Answer2}}
Question: {{Question3}}
Answer: {{Answer3}}
Question: {{Question4}}
Answer: {{Answer4}}
Question: {{Question5}}
Answer: {{Answer5}}
Question: {{Question}}
Answer: {{Question}}
Answer: {{Answer5}}
```

### H.13 GSM8K

#### **(8-shot)**

Q: In 2004, there were 60 kids at a cookout. In 2005, half the number of kids came to the cookout as compared to 2004. In 2006, 2/3 as many kids came to the cookout as in 2005. How many kids came to the cookout in 2006? Let's think step by step A: In 2005, 60/2=30 kids came to the cookout. In 2006, 30/3\*2=20 kids came to the cookout. The answer is 20

Q: Zilla spent 7% of her monthly earnings on rent, half of it on her other monthly expenses, and put the rest in her savings. If she spent \$133 on her rent, how much does she deposit into her savings account in a month? Let's think step by step

A: Since \$133 is equal to 7% of her earnings, then 1% is equal to \$133/7 = \$19.

The total monthly earning of Zilla is represented by 100%, so  $$19 \times 100 = $1900$  is her monthly earnings.

So, \$1900/2 = \$950 is spent on her other monthly expenses.

The total amount spent on the rent and other monthly expenses is \$133 + \$950 = \$1083. Hence, she saves \$1900 - \$1083 = \$817 per month.

The answer is 817

Q: If Buzz bought a pizza with 78 slices at a restaurant and then decided to share it with the waiter in the ratio of 5:8, with Buzz's ratio being 5, what's twenty less the number of slices of pizza that the waiter ate? Let's think step by step
A: The total ratio representing the slices of pizza that Buzz bought is 5+8=13
If he shared the slices of pizza with the

waiter, the waiter received a fraction of 8/13 of the total number of slices, which totals 8/13 \* 78 = 48 slices

Twenty less the number of slices of pizza that the waiter ate is 48-20 = 28The answer is 28

Q: Jame gets a raise to \$20 per hour and works 40 hours a week. His old job was \$16 an hour for 25 hours per week. How much more money does he make per year in his new job than the old job if he works 52 weeks a year? Let's think step by step

A: He makes 20\*40=\$800 per week
He used to make 16\*25=\$400 per week
So his raise was 800-400=\$400 per week
So he makes 400\*52=\$20,800 per year more
The answer is 20800

Q: Mr. Gardner bakes 20 cookies, 25 cupcakes, and 35 brownies for his second-grade class of 20 students. If he wants to give each student an equal amount of sweet treats, how many sweet treats will each student receive? Let's think step by step

A: Mr. Gardner bakes a total of 20 + 25 + 35 = 80 sweet treats

Each student will receive 80 / 20 = 4 sweet treats

The answer is 4

Q: A used car lot has 24 cars and motorcycles (in total) for sale. A third of the vehicles are motorcycles, and a quarter of the cars have a spare tire included. How many tires are on the used car lot's vehicles in all? Let's think step by step

A: The used car lot has 24 / 3 = 8 motorcycles with 2 tires each.

The lot has 24 - 8 = 16 cars for sale There are 16 / 4 = 4 cars with a spare tire with 5 tires each.

The lot has 16 - 4 = 12 cars with 4 tires each. Thus, the used car lot's vehicles have 8 \* 2 + 4 \* 5 + 12 \* 4 = 16 + 20 + 48 = 84 tires in all.

The answer is 84

Q: Norma takes her clothes to the laundry. She leaves 9 T-shirts and twice as many sweaters as T-shirts in the washer. When she returns she finds 3 sweaters and triple the number of T-shirts. How many items are missing? Let's think step by step

A: Norma left 9 T-shirts And twice as many sweaters, she took 9  $\star$  2= 18 sweaters Adding the T-shirts and sweaters, Norma left 9  $\star$  18 = 27 clothes

When she came back, she found 3 sweaters And triple the number of T-shirts, she found 3 \* 3 = 9 T-shirts

Adding the T-shirts and sweaters, Norma found 3 + 9 = 12 clothes

Subtracting the clothes she left from the clothes she found, 27 - 12 = 15 clothes are missing

The answer is 15

Q: Adam has an orchard. Every day for 30 days he picks 4 apples from his orchard. After a month, Adam has collected all the remaining apples, which were 230. How many apples in total has Adam collected from his orchard? Let's think step by step

A: During 30 days Adam picked 4 \* 30 = 120 apples.

So in total with all the remaining apples, he picked 120 + 230 = 350 apples from his orchard.

Q: {{Question}}
A: