Detecting Entities in the Astrophysics Literature: A Comparison of Word-based and Span-based Entity Recognition Methods

Xiang Dai and Sarvnaz Karimi CSIRO Data61 Sydney, NSW, Australia {dai.dai;sarvnaz.karimi}@csiro.au

Abstract

Information Extraction from scientific literature can be challenging due to the highly specialised nature of such text. We describe our entity recognition methods developed as part of the DEAL (Detecting Entities in the Astrophysics Literature) shared task. The aim of the task is to build a system that can identify Named Entities in a dataset composed by scholarly articles from astrophysics literature. We planned our participation such that it enables us to conduct an empirical comparison between word-based tagging and span-based classification methods. When evaluated on two hidden test sets provided by the organizer, our bestperforming submission achieved F_1 scores of 0.8307 (validation phase) and 0.7990 (testing phase).

1 Introduction

A large body of scientific literature is published in different domains, making it difficult for researchers in their respective fields to find information or keep up-to-date. Automatic information extraction, in particular Named Entity Recognition (NER), is one of the core methods from the NLP community to assist researchers. It finds mentions of entities of interest in a given text, such as in medicine (Rybinski et al., 2021), astronomy (Murphy et al., 2006), geology (Consoli et al., 2020), chemistry (Corbett and Boyle, 2018), materials (Friedrich et al., 2020) or even finance (Loukas et al., 2022).

Astrophysics scientific literature has its own unique properties, raising some specific challenges for handling of the text. For example, it contains ambiguous names chosen based on the scientists names responsible for a mission or a facility name. While it is not the first time that NER for astrophysics has been studied (Murphy et al., 2006), it is rather under-studied. DEAL (Detecting Entities in the Astrophysics Literature) shared task introduced as part of the AACL-IJCNLP 2022 conference has challenged the community with the release of an annotated dataset to pave the way for advancing information extraction methods in this field.

We investigate two different NER methods, word-based tagging and span-based classification, on astrophysics data provided by the organisers of the DEAL shared task. In particular, we examine their effectiveness in extracting 31 different types of entities of interest, such as *ComputingFacility* and *Wavelength*, and report our experimental results, which led our team to an overall third ranking among 12 teams.

2 Related Work

Information extraction, and in particular NER, on scientific literature has attracted substantial research (Augenstein et al., 2017; Luan et al., 2018; Jain et al., 2020). NER refers to the task of identifying mentions of different types of entities in free-text. Types of entities of interest depend on the domain of the text; for example disease names in biomedical text (Islamaj Doğan et al., 2014; Dai, 2021) or numbers in finance (Loukas et al., 2022). Methods to recognise such entities should also handle different types of the text, including both formal and informal text , such as social media posts (Karimi et al., 2015; Basaldella et al., 2020).

For astronomy, there are two existing annotated datasets. Hachey et al. (2005) created *The Astronomy Bootstrapping Corpus (ABC)* which is a corpus of 209 annotated article abstracts in English from the radio astronomical papers from the NASA Astrophysics Data System archive. It also includes a further unannotated 778 abstracts used for bootstrapping. Hachey et al. experimented with active learning for NER on a then novel domain of astronomy. Murphy et al. (2006) annotated 200,000 words of text from astronomy articles published on arXiv. The dataset is manually annotated with approximately 40 entity types of such as galaxy,

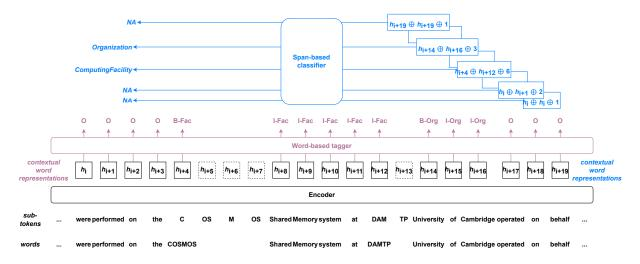


Figure 1: A high-level illustration of word-based and span-based entity recognition methods. These two methods use the same encoder and differ in their classifiers. We use 'Fac' to replace 'ComputingFacility' for brevity purposes.

star and particle. Murphy et al. also propose a maximum entropy-based NER method on this dataset, reporting an F_1 score of approximately 87%.

Grezes et al. (2021) created *astroBERT*, a language model for astronomical text provided by the NASA Astrophysics Data System (ADS). ¹ It is pre-trained on 395, 499 English documents from ADS, and is benchmarked for NER, showing improvements over BERT (Devlin et al., 2019).

3 Method

We start from splitting a long document into sentences $S_1 S_2 \cdots S_D$ using a heuristic rule. That is, every full stop is used to mark the end of a sentence if the current sentence consists of more than 10 words. Given a sentence S_i , two neural entity recognition models are employed to recognize all entity mentions. They use the same encoder (i.e., Transformers (Vaswani et al., 2017)) and differ in their classifiers,

A high-level illustration of these two models is shown in Figure 1. We describe the encoder in Section 3.1 and two classifiers—word-based tagger and span-based—in Section 3.2 and Section 3.3, respectively.

3.1 Encoder

Sentence words are further split into sub-tokens which can be directly found in the vocabulary (Sennrich et al., 2016). Token embeddings added with position embeddings are taken as input of a stack of Transformer layers (Vaswani et al., 2017). Transformer layer, which consists of self-attention and feed-forward networks, is designed to let tokens interact with each other and thus builds contextual token representations. In the era of Transformerbased models, model weights (e.g., embeddings, Transformer layers) are usually initialized using publicly available pre-trained models, such as RoBERTa (Liu et al., 2019), in this work.

3.2 Word-based Tagger

Once we get the contextual representations from the encoder: a list of vectors h_0, h_1, \dots, h_n , where n is the number of sub-tokens in the sentence. We use the vector corresponding to the first sub-token with each word to represent the word (e.g., h_{i+4} and h_{i+12} in Figure 1). The word-based tagger takes as input a vector representing one word and outputs a tag which is usually composed of a position indicator and an entity type. We use BIO position indicators, where B stands for the beginning of a mention, I for the intermediate of a mention, O for outside a mention. For example, *COSMOS* in Figure 1 is assigned a tag *B-ComputingFacility*, indicates it is a beginning word of an entity name and its entity type is e ComputingFacility.

3.3 Span-based Classifier

We obtain the vector representations for each word in a similar way as described above and then use them to build span representations. The vectors representing two boundary words and the span length embedded as a dense vector—are concatenated and taken as input of the span-based classifier. Note that we use the number of words within the span as span length. For example, the span length of

¹https://ui.adsabs.harvard.edu/

		Development			Validation			Testing					
Method	Encoder	F_1	Р	R	MCC	F_1	Р	R	MCC	F_1	Р	R	MCC
Word-based	base	0.8158 (0.0069)	0.8080	0.8238	0.9124 (0.0026)	0.8138	0.8047	0.8230	0.9064 (0.0016)	0.7910 (0.0038)	0.7958 (0.0052)	0.7862	0.8921 (0.0018)
	large	0.8342 (0.0032)	0.8261 (0.0006)	0.8424 (0.0065)	0.9167 (0.0030)	0.8242 (0.0048)	0.8191 (0.0052)	0.8294 (0.0044)	0.9106 (0.0013)	0.7985 (0.0040)	0.8082 (0.0048)	0.7890 (0.0034)	0.8959 (0.0016)
Span-based	base	0.8264 (0.0125)	0.8302	0.8227	0.9057	0.8223	0.8326	0.8123	0.8907	0.7996	0.8238 (0.0024)	0.7768 (0.0014)	0.8760 (0.0015)
	large	0.8490 (0.0125)	0.8499 (0.0050)	0.8482 (0.0200)	0.9169 (0.0127)	0.8267 (0.0019)	0.8328 (0.0088)	0.8210 (0.0113)	0.8999 (0.0042)	0.8034 (0.0015)	0.8229 (0.0092)	0.7849 (0.0101)	0.8837 (0.0036)
$ \frac{1^{st}}{2^{nd}} $ $ 3^{rd} \text{ (ours)} $						0.8364 0.8262 0.8307	0.8296 0.8145 0.8249	0.8434 0.8382 0.8366	0.9129 0.9139 0.9138	0.8057 0.7993 0.7990	0.8137 0.8013 0.8076	0.7979 0.7972 0.7906	0.8954 0.8978 0.8946

Table 1: A comparison between word-based and span-based entity recognition models. We report mean scores and standard deviations (in brackets), averaged over three repeats. Shared task results, shown in the bottom, are retrieved from the shared task leaderboard at the end of shared task scoring period. Bold indicates highest number among word- and span-based methods.

	Training	Development	Validation	Testing
# Documents	1,753	20	1,366	2,505
# Tokens	573,132	7,454	447,366	794,739
# Mentions	41,159	628	32,916	61,623

Table 2: The descriptive statistics of the DEAL dataset.

'COSMOS Shared Memory system at DAMTP' is 6, and the boundary word representations are h_{i+4} and h_{i+12} , shown in Figure 1. The classifier determines whether a span is a valid entity name and what is its entity type.

4 Dataset and Experimental Setup

The DEAL shared task organisers released one labelled training set (1, 753 documents) and one labelled development set (20 documents), on which participants can develop their NER systems. Two holdout labelled sets (validation and testing) were used to score submissions, and the labels of these holdout sets were not available to participants until the official scoring period ends.

The dataset has 31 entity types, with entity 'Organization' comprising 16.3% as highest and entity 'TextGarbage', lowest with 0.1%. A descriptive statistics of the dataset is shown in Table 2.

We train our models on the first 1,578 documents of the training set, and the remaining 175 documents are used for hyper-parameter tuning and best checkpoint selection. We use the Microaverage string match F_1 score to evaluate the effectiveness of the models. The model which is most effective on these 175 documents is finally evaluated on the development, validation, and testing sets. We repeat all experiments three times using different random seeds, and the mean scores and standard deviations are reported.

In addition to the F_1 score, we report precision (P), recall (R) and Matthew's correlation coefficient (MCC) (Matthews, 1975) metrics, calculated using the scripts provided by the shared task organizers.

5 Results and Discussion

We compare word-based and span-based entity recognition models using both RoBERTa-base and RoBERTa-large models. Results in Table 1 show that span-based model outperforms word-based model by $0.011 F_1$ when RoBERTa-base is used, while $0.015 F_1$ when RoBERTa-large is used. From Table 1, we also observe modest benefit of using RoBERTa-large over RoBERTa-base (0.019 with word-based and 0.023 with span-based).

Task-adaptive pre-training does not guarantee better performance Some studies have shown that pre-trained language models are more effective when pre-training data is similar to downstream task data (Dai et al., 2019). Task-adaptive pretraining (Howard and Ruder, 2018; Gururangan et al., 2020)—continue pre-training on the unlabeled training set for a given task—is a cheap adaptation technique that aims to reduce the disparities between models pre-trained on generic data and domain-specific task data.

We continue pre-training RoBERTa-large on the DEAL training set using masked language modeling. The total number of optimization steps is

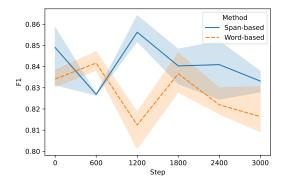


Figure 2: F_1 scores evaluated on the development set when task-adaptive pre-trained checkpoints are used. Step 0 means the vanilla RoBERTa-large is used.

 $3,000 (\approx 100 \text{ epochs})$, and we save checkpoints every 600 steps. During the task-adaptive pre-training stage, we observe both the training and development losses keep decreasing, however, the resulting task-adaptive pre-trained checkpoints seem to be very unstable and do not guarantee improved effectiveness (Figure 2). Note that Gururangan et al. (2020) reported improved effectiveness via task-adaptive pre-training RoBERTa-base, whereas we use RoBERTa-large. We conjecture the observed instability may be attributed to the optimization difficulties discussed by Mosbach et al. (2021), when continue training large size models on small data.

Errors due to over-segmentation One problem we observe is that many domain-specific terminologies are split into multiple sub-tokens and then taken as input to the encoder. Taking the sentence in Figure 1 as an example, since the term 'COS-MOS' is not in the vocabulary associated with the RoBERTa pre-trained models, it is split into four

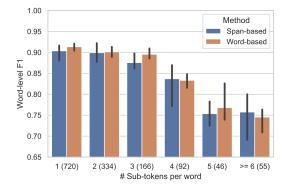


Figure 3: Word-level F_1 scores calculated on words that belong to entity names. Number in brackets are the number of corresponding words.

	Development	Validation	Testing
Orig	0.8490	0.8267	0.8034
Innermost	0.8533	0.8293	0.8033
Outermost	0.8491	0.8298	0.8065

Table 3: The results of applying simple post-processing on outputs from span-based methods. We post-process outputs from span-based model using RoBERTa-large. Bold indicates highest number in the column.

sub-tokens: 'C', 'OS', 'M', and 'OS'.

We calculate the fragmentation ratio—the total number of sub-tokens divided by the total number of words—on the training set of DEAL. The result, 1.380, is much higher than the ones calculated on clinical notes (1.233) and legal documents (1.118) as reported by Dai et al. (2022). This problem becomes more severe when we only consider words that are part of entity names. Less than half of these words (49.8%) can be directly found from the RoBERTa vocabulary, and 25.5% of words are split into three or more sub-tokens.

We measure the impact of over-segmentation by calculating word-level F_1 score on tokens that are part of entity names and grouping words by the number of sub-tokens they are split into. Figure 3 shows that both word-based and span-based methods suffer from over-segmentation, especially when words are split into three or more sub-tokens.

Errors due to nested predictions Span-based methods were originally designed to tackle nested NER (Byrne, 2007; Ringland et al., 2019; Wang et al., 2020), where two entity names may nest each other. For example, the span-based method may predict both 'COSMOS Shared Memory system' and 'COSMOS Shared Memory system at DAMTP' as ComputingFacility entities. However, the annotations of DEAL shared task do not allow nested structure. We find that span-based method benefit from post-processing via resolving these nested predictions. Results in Table 3 show that simple post-processing-keeping only entity names that are not contained by any other names (Innermost) or only entity mentions that do not contain any other names (Outermost)-can bring moderate improvements.

6 Conclusions

We reported our experiments on extracting mentions of 31 different types of entities from astrophysics scientific literature. Two different sets of methods based on words and spans were compared. Results show that span-based method using RoBERTa-large pre-trained models outperforms the widely used word-based sequence tagging method.

Potential research directions include building better span representations with the help of external knowledge base; enhancing pre-trained models with domain-specific vocabulary; and, combing the strengths of word-based and span-based models.

Acknowledgements This work is supported by The Commonwealth Scientific and Industrial Research Organisation (CSIRO) Precision Health Future Science Platform (FSP). Experiments were undertaken with the assistance of resources and services from the National Computational Infrastructure (NCI), which is supported by the Australian Government.

References

- Isabelle Augenstein, Mrinal Das, Sebastian Riedel, Lakshmi Vikraman, and Andrew McCallum. 2017. SemEval 2017 Task 10: ScienceIE - Extracting Keyphrases and Relations from Scientific Publications. In SemEval@ACL.
- Marco Basaldella, Fangyu Liu, Ehsan Shareghi, and Nigel Collier. 2020. COMETA: A Corpus for Medical Entity Linking in the Social Media. In *EMNLP*.
- Kate Byrne. 2007. Nested named entity recognition in historical archive text. In *ICSC*.
- Bernardo Consoli, Joaquim Santos, Diogo Gomes, Fabio Cordeiro, Renata Vieira, and Viviane Moreira. 2020. Embeddings for Named Entity Recognition in Geoscience Portuguese Literature. In *LREC*.
- Peter Corbett and John Boyle. 2018. Chemlistem: chemical named entity recognition using recurrent neural networks. *J. Cheminformatics*, 10.
- Xiang Dai. 2021. *Recognising Biomedical Names: Challenges and Solutions*. Ph.D. thesis, University of Sydney.
- Xiang Dai, Ilias Chalkidis, Sune Darkner, and Desmond Elliott. 2022. Revisiting Transformer-based Models for Long Document Classification. *arXiv*, 2204.06683.
- Xiang Dai, Sarvnaz Karimi, Ben Hachey, and Cecile Paris. 2019. Using Similarity Measures to Select Pretraining Data for NER. In *NAACL*.
- Jacob Devlin, Ming-Wei Chang, Kenton Lee, and Kristina Toutanova. 2019. BERT: Pre-training of

deep bidirectional transformers for language understanding. In *NAACL*.

- Annemarie Friedrich, Heike Adel, Federico Tomazic, Johannes Hingerl, Renou Benteau, Anika Maruscyk, and Lukas Lange. 2020. The SOFC-Exp Corpus and Neural Approaches to Information Extraction in the Materials Science Domain. In *ACL*.
- Felix Grezes, Sergi Blanco-Cuaresma, Alberto Accomazzi, Michael J Kurtz, Golnaz Shapurian, Edwin Henneken, Carolyn S Grant, Donna M Thompson, Roman Chyla, and Stephen McDonald. 2021. Building astroBERT, a language model for Astronomy Astrophysics. *arXiv*, 2112.00590.
- Suchin Gururangan, Ana Marasović, Swabha Swayamdipta, Kyle Lo, Iz Beltagy, Doug Downey, and Noah A Smith. 2020. Don't Stop Pretraining: Adapt Language Models to Domains and Tasks. In *ACL*.
- Ben Hachey, Beatrice Alex, and Markus Becker. 2005. Investigating the Effects of Selective Sampling on the Annotation Task. In *CoNLL*.
- Jeremy Howard and Sebastian Ruder. 2018. Universal Language Model Fine-tuning for Text Classification. In ACL.
- Rezarta Islamaj Doğan, Robert Leaman, and Zhiyong Lu. 2014. NCBI disease corpus: A resource for disease name recognition and concept normalization. *JBI*, 47.
- Sarthak Jain, Madeleine van Zuylen, Hannaneh Hajishirzi, and Iz Beltagy. 2020. SciREX: A Challenge Dataset for Document-Level Information Extraction. In *ACL*.
- Sarvnaz Karimi, Alejandro Metke-Jimenez, Madonna Kemp, and Chen Wang. 2015. CADEC: A corpus of adverse drug event annotations. *JBI*, 55.
- Yinhan Liu, Myle Ott, Naman Goyal, Jingfei Du, Mandar Joshi, Danqi Chen, Omer Levy, Mike Lewis, Luke Zettlemoyer, and Veselin Stoyanov. 2019. RoBERTa: A Robustly Optimized BERT Pretraining Approach. arXiv, 1907.11692.
- Lefteris Loukas, Manos Fergadiotis, Ilias Chalkidis, Eirini Spyropoulou, Prodromos Malakasiotis, Ion Androutsopoulos, and Georgios Paliouras. 2022. FiNER: Financial Numeric Entity Recognition for XBRL Tagging. In ACL.
- Yi Luan, Luheng He, Mari Ostendorf, and Hannaneh Hajishirzi. 2018. Multi-Task Identification of Entities, Relations, and Coreference for Scientific Knowledge Graph Construction. In *EMNLP*.
- Brian W Matthews. 1975. Comparison of the predicted and observed secondary structure of T4 phage lysozyme. *BBA*, 405.

- Marius Mosbach, Maksym Andriushchenko, and Dietrich Klakow. 2021. On the Stability of Fine-tuning BERT: Misconceptions, Explanations, and Strong Baselines. In *ICLR*.
- Tara Murphy, Tara McIntosh, and James R. Curran. 2006. Named Entity Recognition for Astronomy Literature. In *ALTA*.
- Nicky Ringland, Xiang Dai, Ben Hachey, Sarvnaz Karimi, Cecile Paris, and James R Curran. 2019. NNE: A Dataset for Nested Named Entity Recognition in English Newswire. In *ACL*.
- Maciej Rybinski, Xiang Dai, Sonit Singh, Sarvnaz Karimi, and Anthony Nguyen. 2021. Extracting Family History Information From Electronic Health Records: Natural Language Processing Analysis. *JMIR Med Inform*, 9.
- Rico Sennrich, Barry Haddow, and Alexandra Birch. 2016. Neural Machine Translation of Rare Words with Subword Units. In *ACL*.
- Ashish Vaswani, Noam Shazeer, Niki Parmar, Jakob Uszkoreit, Llion Jones, Aidan N Gomez, Łukasz Kaiser, and Illia Polosukhin. 2017. Attention is all you need. In *NeurIPS*.
- Jue Wang, Lidan Shou, Ke Chen, and Gang Chen. 2020. Pyramid: A Layered Model for Nested Named Entity Recognition. In *ACL*.