Early Rumor Detection Using Neural Hawkes Process with a New Benchmark Dataset

Fengzhu Zeng Singapore Management University 81 Victoria St, Singapore 188065 fzzeng.2020@phdcs.smu.edu.sg

Abstract

Little attention has been paid on EArly Rumor Detection (EARD), and EARD performance was evaluated inappropriately on a few datasets where the actual early-stage information is largely missing. To reverse such situation, we construct BEARD, a new Benchmark dataset for EARD, based on claims from fact-checking websites by trying to gather as many early relevant posts as possible. We also propose HEARD, a novel model based on neural Hawkes process for EARD, which can guide a generic rumor detection model to make timely, accurate and stable predictions. Experiments show that HEARD achieves effective EARD performance on two commonly used general rumor detection datasets and our BEARD dataset.

1 Introduction

The proliferation of online rumors has aroused widespread concerns. Many studies have been conducted for automatic rumor detection in social media and achieved high detection accuracy (Ma et al., 2016, 2017; Yu et al., 2017; Ruchansky et al., 2017; Ma et al., 2018; Guo et al., 2018; Bian et al., 2020). However, these generic detection methods lack indepth modeling of temporality, which can cause tremendous delay in detection given the instantaneous and sporadic nature of rumor propagation.

While a few EArly Rumor Detection (EARD) models have been proposed (Liu and Wu, 2018; Zhou et al., 2019; Song et al., 2019; Xia et al., 2020), they have been designed with oversimplification and evaluated inappropriately using the datasets constructed for generic rumor detection. Widely used rumor detection datasets, such as TWITTER (Ma et al., 2016) and PHEME (Zubiaga et al., 2016), are generally limited in covering relevant posts in the early stage as there was no mechanism ensuring to gather information that is further away from the official debunking time of a rumor. For this reason, the generalizability of EARD cannot be Wei Gao Singapore Management University 81 Victoria St, Singapore 188065 weigao@smu.edu.sg

Time Post 2015-07-07 Translucent butterfly - beautiful! T.ORG. 2015-10-01 #Snopes Translucent Butterfly URL 2013-02-08 Ever see a translucent butterfly? 2013-06-24 fake...like bubbles T.REC. 2014-09-03 ...fake, a Worth1000 Photoshop contest entry 2014-10-06 Multiple repeat fakes 01-08 00:00 ... courtesy of Banksy. P.ORG. 01-08 14:39 ... it is not by Banksy its by @LucilleClerc 01-07 20:09 Banksy for Charlie ... 01-07 23.48 That's not Banksy though, just someone fan page P.REC. 01-08 00:14 . I don't think that Banksy Insta is official is it? 01-08 08:33 The person (not B.) shared it from another source. 01-08 09:55 Not Banksy btw. It's @LucilleClerc

Table 1: A rumor in TWITTER dataset claiming "A butterfly with translucent wings" and another from PHEME claiming "A street artist Banksy posted an illustration on the Instagram as tribute to Charlie Hebdo". T. (P.) denotes TWITTER (PHEME) dataset, and ORG. (REC.) denotes the original (recollected) set of posts. The earliest post in each set is in *Italic*.

effectively trained nor be genuinely reflected using a general rumor detection dataset. As an example, we showcase two rumors from TWITTER and PHEME datasets in Table 1. We manually trace Twitter conversations about each claim and recollect as many early posts relevant to it as we could. It is observed that the original posts in both datasets are clearly delayed as compared to our recollected posts. Also, the rumor indicative patterns in the recollected posts unfold differently, where dissenting voices, a common indicator of rumor, appear much earlier and may last for many hours or even years, evolving from vaguely opposing the claim (e.g., 'like bubbles', 'someone') to firmly refuting it with evidence (e.g., 'Photoshop contest'). The original "early" posts in PHEME clearly fail to cover such useful patterns reflecting the early dynamics, and the posts in TWITTER do not cover any early indicative signals before the rumor was officially debunked by Snopes. Given the unavailability of EARD-specific dataset, it is necessary to construct a Benchmark dataset for EARD (BEARD) consid-

4105

ering the earliness of relevant posts to gather.

Meanwhile, EARD methods have not been well studied either in the literature. Prior works claimed as being able to do early detection can be divided into two categories, both of which are sub-optimal: 1) Methods that are unable to automatically determine a time point for confirming the detection (Zhao et al., 2015b; Nguyen et al., 2017; Wu et al., 2017; Liu and Wu, 2018; Xia et al., 2020). Typically, such methods apply a generic rumor detection model to report a decision of classification (e.g., rumor or non-rumor) at each of the pre-determined checkpoints while leaving the determination of the best detection point to human judge. This is subject to a delayed decision as the results at the later checkpoints also need to be examined. 2) Methods that are trained to automatically determine an early detection point, but cannot guarantee the stability of decision (Zhou et al., 2019; Song et al., 2019). For example, CED (Song et al., 2019) decides an early detection point using a fixed probability threshold to assess if the current prediction is credible or not. However, prediction probability does not really reflect model's confidence (Guo et al., 2017), and such decision without properly modeling the uncertainty beyond the decision point may fail to give a timely and reliable detection because the prediction could flip over and over again afterwards with new posts flow in.

In this work, we propose a new method called Hawkes EArly Rumor Detection (HEARD) to model the stabilization process of rumor detection based on a Neural Hawkes Process (NHP) (Mei and Eisner, 2017), which can automatically determine when to make a timely and stable decision of detection. The basic idea is to construct a detection stability distribution over the *expected future* predictions based on a sequence of *prior and current* predictions, such that an optimal time point can be fixed without any delay for awaiting and checking the upcoming data beyond that point. Our main contributions can be summarized as follows¹:

- We introduce BEARD, the first EARD-oriented dataset, collected by covering as much as possible the early-stage information relevant to the concerned claims.
- We propose HEARD, a novel EARD model

based on the NHP to automatically determine an optimal time point for the stable decision of early detection.

 Extensive experiments show that HEARD achieves more effective EARD performance as compared to strong baselines on BEARD and two commonly used general rumor detection datasets.

2 Related Work

2.1 Early Rumor Detection

Despite extensive research on general rumor detection, early detection has not been studied well. Many studies claimed that their general detection models can be applied to early detection by simply fed with data observed up to a set of pre-determined checkpoints (Ma et al., 2016; Yu et al., 2017; Ma et al., 2017, 2018; Guo et al., 2018; Bian et al., 2020). Nevertheless, how to determine an optimal early detection point from many checkpoints is missing and non-trivial, as deciding when to stop often needs to check the data or model's outputs after the current checkpoint, causing delays of detection.

Some methods were claimed further as designed for early detection. Zhao et al. (2015b) proposed to gather related posts with skeptical phrases, and performed detection with cluster-based classifiers over real-time posts. Nguyen et al. (2017) developed a hybrid neural model for post-level representation and credit classification, which were incorporated with the temporal variations of handcrafted features for detecting rumors. Wu et al. (2017) clustered relevant posts and selected key features from clusters to train a topic-independent classifier for revealing emergent rumors. Xia et al. (2020) employed burst detection to segment an event into sub-events and trained an encoder for each sub-event representation for incremental prediction. None of the above methods really address the key issues of early detection as they lack mechanisms enforcing the earliness, and they cannot automatically fix an optimal detection point either.

ERD (Zhou et al., 2019) used deep reinforcement learning to enforce model to focus on early time intervals for the trade-off between accuracy and earliness of detection, and is the first EARD method that can automatically decide to stop or continue at a checkpoint. Song et al. (2019) proposed another EARD method called Credible Detection Point

¹Dataset and source code are released at https://github.com/znhy1024/HEARD

(CED) using a fixed probability threshold to determine if detection process should stop depending on the credibility of current prediction. However, these models are unstable or of low confidence because the uncertainty of future predictions is not taken into account in training.

2.2 Rumor Detection Datasets

Quite a few rumor detection datasets based on social media posts relevant to a set of claims were released, such as TWITTER (Ma et al., 2016), PHEME (Zubiaga et al., 2016), RumourEval-2017/19 (Derczynski et al., 2017; Gorrell et al., 2019), FakeNewsNet (Shu et al., 2020), etc.. RumourEval-2017/19 are minor variants of PHEME while FakeNewsNet is never used for EARD. These datasets were built for general detection of rumors without much consideration on the earliness of information. Thus, the actual early-stage social engagements may not be covered by different data collection mechanisms used, such as applying a rigid time cut-off in Search API or launching a real-time gathering with Streaming API after a news outbreak. To our best knowledge, there is no dataset specifically built for early rumor detection task.

3 BEARD Corpus Construction

We scrape the text of title, claim, debunking time and veracity label in the articles on the factchecking website snopes.com. Our goals are two-fold: 1) The collected posts are not only relevant to the claim but can diversely cover copious variations of relevant text expressions; 2) The collection can cover posts of early arrival, possibly ahead of the pertinent news exposure on the mainstream media.

To this end, we firstly construct high-quality search queries for Twitter search. An original query is formed from the title and claim of each article, with stop words removed. Since the lengthy query might harm the diversity of search results, we utilize some heuristics to obtain a substantial set of variants of each query potentially with better result coverage in Twitter search: i) We preform synonym replacement to create a set of variants of the query; ii) We shorten each variant by removing its words one by one with carefully crafted rules to maintain useful information, e.g., named entities, for good search quality, while keeping the remaining words after each removal as a new variant. As a result, we obtain a substantial set of variants of the original query and merge the Twitter search results of each query and all its variants.

To cover early posts, each Twitter search is performed in an iterative fashion. To avoid groundtruth leakage, we first obtain the possible earliest official debunking time of the given claim by cross-checking its similar claims in a range of factchecking websites (see Appendix A.1). From the earliest debunking time, we search backward for the relevant posts within M days *prior to* debunking, and then push back further N days earlier than before in each iteration until the number of newly gathered posts in an iteration becomes less than 1% of the posts obtained from the previous iteration.

Finally, for each retrieved post, we use its conversation ID to find the root post of the conversation it is engaged in. We utilize Sentence-BERT (Reimers and Gurevych, 2019) to retain those root posts with cosine similarities to the claim being higher than an empirical threshold. Thus far, we have obtained a set of conversation IDs for each claim which are led by different root posts (see Appendix A.4 for postprocessing). Then we fetch from Twitter all the posts in the detected conversations along with the root posts into our final collection as an instance, and label the conversation as rumor if the corresponding claim is from the "Fact Checks" category on the Snopes or non-rumor if it is from the "News" category.

Due to space limit, we provide the details of search queries construction in Appendix A.2, and the settings of iterative Twitter search in Appendix A.3.

4 **Problem Definition**

Let $\mathbf{C} = \{C\}$ denote a set of instances, where each $C = \{y, S\}$ consists of the ground-truth label $y \in \{0, 1\}$ and a set of relevant posts in chronological order S = $\{(\mathbf{m}_1, \tau_1), ..., (\mathbf{m}_i, \tau_i), ..., (\mathbf{m}_{|S|}, \tau_{|S|}) \cdot y \text{ indi$ $cates } C \text{ is a rumor if } y = 1 \text{ or a non-rumor oth$ $erwise. } |S| \text{ is the number of relevant posts in } S.$ Each tuple $(\mathbf{m}_i, \tau_i) \in S$ includes the text content \mathbf{m}_i and the timestamp τ_i of the *i*-th post, where τ_i is defined as the time difference between the first and the *i*-th post, such that $\tau_1 = 0$ and $\tau_{i-1} \leq \tau_i$ for i > 1. In other words, τ_i can be regarded as the elapsed time relative to the earliest post so that the timelines of different instances are aligned.

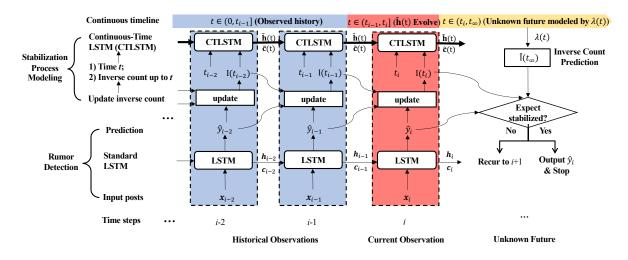


Figure 1: The architecture of HEARD. When the current observation arrives at time t_i , rumor detection predictions from LSTM \hat{y}_i and \hat{y}_{i-1} are used to update PI count $I(t_i)$. Then the intensity function $\lambda(t)$ is computed by CTLSTM for $t > t_i$. HEARD will determine t_i as the earliest time point with stable prediction \hat{y}_i and stop if the stability prediction $\hat{I}(t_{\infty})$ equals to $I(t_i)$, or continue otherwise.

Following the pre-processing method in most prior studies (Ma et al., 2016; Song et al., 2019; Zhou et al., 2019), we divide each posts sequence into a sequence of intervals to avoid excessively long sequence. We chop a sequence S into intervals based on three strategies: 1) fixed posts number, 2) fixed time length and 3) variable length in each interval (Zhou et al., 2019). Hence S is converted to $X = \{(\mathbf{x}_i, t_i)\}_{i=1}^{|X|}$, where |X| is the number of intervals, $\mathbf{x}_i = \{\mathbf{m}_{i,1}, \mathbf{m}_{i,2}, ..., \mathbf{m}_{i,|\mathbf{x}_i|}\}$ and $t_i = \tau_{i,|\mathbf{x}_i|}$ which is the timestamp of the *last* post $\mathbf{m}_{i,|\mathbf{x}_i|}$ in the *i*-th interval. Then, we merge the posts falling into the same interval as a single post.

We define the EARD task as automatically determining the *earliest* time $\hat{t} \in \{t_i\}$, such that the prediction $\hat{y} \in \{0, 1\}$ at \hat{t} for a given claim is *accu*rate and remains unchanged afterwards with time goes by. It is worthwhile to mention that since t_i relates to the granularity of intervals, it might affect the precision of a decision point based on the formed intervals. In practice, however, we will try to make the intervals small for keeping such impact marginal.

5 HEARD Model

Figure 1 shows the architecture of HEARD, which contains two components: 1) the rumor detection component predicts rumor/non-rumor label at each time step/interval; 2) the stabilization component models the prediction stabilization process and determines when to stop at the earliest detection point.

We will describe them with detail in this section.

5.1 Rumor Detection Modeling

A standard LSTM cell (Hochreiter and Schmidhuber, 1997) followed by a fully-connected layer is utilized for rumor detection in each interval. For any $(\mathbf{x}_i, t_i) \in X$, \mathbf{x}_i can be turned into a vector \mathbf{e}_i by a text representation method, e.g., TF-IDF (Salton and Buckley, 1988), CNN (Kim, 2014), BERT (Devlin et al., 2019), etc.. Taking \mathbf{e}_i as input, the LSTM cell gets the hidden state $\mathbf{h}_i = \text{LSTM}(\mathbf{e}_i)$ and forwards it through the fullyconnected layer to perform prediction. The predicted class probability distribution of an instance at t_i is calculated as $\mathbf{p}_i^r = \sigma(\mathbf{W}\mathbf{h}_i + \mathbf{b})$ and thus the predicted class is $\hat{y}_i = \operatorname{argmax}(\mathbf{p}_i^r)$, where $\sigma(\cdot)$, \mathbf{W} and \mathbf{b} are sigmoid function, weight matrix and bias, respectively.

5.2 Stabilization Process Modeling

Prediction Inverse (PI). Our rumor detection component keeps observing the posts stream and outputs a prediction sequence $\hat{y}_1, \hat{y}_2, \hat{y}_3, \ldots$ along the time steps. During the process, newly arrived posts may provide updated features rendering the next decision of rumor detection to invert from rumor to non-rumor or the other way round. Presumably, the predictions would get stabilized when sufficient clues are accumulated over time. By modeling such a process, we aim to fix the earliest time t_i when the model can produce a stable prediction, meaning that there will be no expected inverses of prediction

occurring from t_i onward. Thus, we need to train the model for learning the expected future PIs to maximize its stability of prediction.

As a future PI can occur unforseeably at any time, we introduce I(t) as a cumulative count of PIs up to any time point t in a *continuous* time space to accommodate the uncertainty. Then a PI counts sequence $I(t_1), I(t_2), I(t_3) \dots$ can be obtained from the prediction sequence. Clearly, we have $I(t_1) = 0$, and $I(t_i) = I(t_{i-1}) + 1$ if $\hat{y}_i \neq \hat{y}_{i-1}$ or $I(t_i) = I(t_{i-1})$ otherwise. Additionally, we denote $\mathcal{H}_{t_i} = \{(I(t_1), t_1), \dots, (I(t_{i-1}), t_{i-1})\}$ the history of PI counts up to $t \in (t_{i-1}, t_i]$, and denote $\Delta I(t_i, t_j) = I(t_j) - I(t_i)$ the difference of PI counts between t_i and t_j for j > i.

Neural Hawkes Process (NHP). General Hawkes process (Hawkes, 1971) is a doubly stochastic point process for modeling sequence of discrete events in continuous time, which has been successfully applied in social media research, such as modeling the popularity of tweets (Zhao et al., 2015a), rumor stance classification (Lukasik et al., 2016), fake retweeter detection (Dutta et al., 2020), and extracting temporal features for fake news detection (Murayama et al., 2020). Given a sequence of events E_1, E_2, E_3, \ldots which occur at the corresponding time points t_1, t_2, t_3, \ldots and N(t) that is the number of events occurring up to time t, a univariate Hawkes process with a conditional intensity that indicates expected arrival rate of future events at t is defined as (Yang and Zha, 2013):

$$\lambda(t) = \mu + \int_{-\infty}^{t} \kappa(t-s) \mathrm{d}N(s) \qquad (1)$$

where $\mu \geq 0$ is the base intensity of event and $\kappa(\cdot)$ is a manually specified monotonic kernel func*tion* that shows how the excitation from history decays with time. It assumes that arrived events can temporarily raise the probability of future events but the influence monotonically decays over time. However, this assumption is very strong which limits its ability for modeling complex dynamic point processes. In rumor diffusion, prediction inverse is the event influenced by many factors, such as what users express in historical and upcoming posts, which may bring tremendous uncertainty of prediction invalidating the monotonic decay assumption. Thus, we propose to adopt an NHP (Mei and Eisner, 2017) to capture the complex effects by utilizing a RNN with continuous-time LSTM (CTL- STM) to *learn* the intensity function. CTLSTM extends the vanilla LSTM with an interpolation-like mechanism so that its hidden state for controlling intensity can be updated *discontinuously* with each event occurrence and also evolves *continuously* as time elapses towards the next upcoming event.

Intensity Function Estimation. We use NHP to model the dynamics of PI (i.e., event) and approximate a detection stability distribution over the expected future predictions based on the sequence of historical and current predictions. As shown in Figure 1, CTLSTM reads the current observation $(I(t_i), t_i)$ to obtain $\lambda(t)$ for any $t > t_i$, so that the distribution over the expected PI counts can be approximated. The intensity function $\lambda(t)$ is controlled by a hidden state $\tilde{\mathbf{h}}(t)$ as follow:

$$\lambda(t) = f(\widetilde{\mathbf{W}} \cdot \widetilde{\mathbf{h}}(t)) \tag{2}$$

where \mathbf{W} is a weight matrix and $f(x) = \beta \log(1 + \exp(x/\beta))$ is the softplus function to obtain a positive intensity with a scale parameter β (Mei and Eisner, 2017).

To model the unknown future for $t > t_i$ based on historical representation $\mathbf{h}(t_i)$, a new hidden cell vector $\tilde{\mathbf{c}}(t)$ is introduced to control how $\mathbf{h}(t)$ continuously evolves over time. Specifically, $I(t_i)$ is firstly transformed to a vector at t_i by a fullyconnected layer to join the updates in CTLSTM. Then, CTLSTM updates the hidden state h(t) that has been evolving towards $\mathbf{h}(t_i)$ based on $\mathbf{\tilde{c}}(t)$ for $t \in (t_{i-1}, t_i]$. Thus, a richer representation of history can be learned by taking into account the dynamics of impact between the two consecutive observations. Meanwhile, to model the expected future PI count, $\tilde{\mathbf{c}}(t)$ is updated to a new state with the current cell input, which is analogous to how vanilla LSTM updates hidden cell², and from the new state, $\widetilde{\mathbf{c}}(t)$ begins to continually approximate a target state that is defined by CTLSTM to represent an expected state of $\widetilde{\mathbf{c}}(t)$ for $t \to \infty$.

Expected Stabilization. $\lambda(t)$ indicates the expected instantaneous rate of future PIs from t onward. We can predict the value of $I(t_{\infty})$ (t_{∞} denotes $t \to \infty$) and further determine an expected earliest stabilized observation ($I(t_{i^*}), t_{i^*}$), such that $t_{i^*} = \min\{t_i \mid \Delta I(t_i, t_{\infty}) = 0, i \in \{1, \ldots, |X|\}\}$. Hence, t_{i^*} indicates the expected

²The difference is that vanilla LSTM updates the hidden cell based on that of the previous time step while the update here is based on $\tilde{\mathbf{c}}(t)$ for $t \to t_i$.

earliest time that the predictions remain unchanged after it. We approximate $\Delta I(t_i, t_\infty)$ by

$$\Delta \hat{I}(t_i, t_\infty) = \int_{t_i}^\infty \lambda(t) dt$$
 (3)

where $\hat{I}(\cdot)$ constantly denotes a predicted PI count. We use Monte Carlo trick to handle all integral estimations (Mei and Eisner, 2017). Given t_{i^*} , HEARD finally outputs \hat{y}_{i^*} as the stable prediction for early rumor detection.

5.3 HEARD Model Training

We utilize a next observation $(I(t_{i+1}), t_{i+1})$ prediction task to train CTLSTM. With PIs as the indicator of model stability, CTLSTM aims to fit the sequence of observations $\mathcal{H}_{t_{i+1}}$ obtained from the predictions of the rumor detection module.

Specifically, $\hat{I}(t_{i+1})$ can be obtained from $I(t_i) + \Delta \hat{I}(t_i, t_{i+1})$, and the difference value $\Delta \hat{I}(t_i, t_{i+1})$ is either 1 or 0 which can be predicted as $\Delta \hat{I}(t_i, t_{i+1}) = \operatorname{argmax}(\mathbf{p}_i^c)$, where we infer $\mathbf{p}_i^c = \sigma(\mathbf{W'} \tilde{\mathbf{h}}(t_i) + \mathbf{b'})$ with trainable parameters $\mathbf{W'}$ and $\mathbf{b'}$. For predicting t_{i+1} , a density $p_i(t)$ is formulated as

$$p_i(t) = \lambda(t) \exp\left(-\int_{t_i}^t \lambda(s) \mathrm{d}s\right)$$
 (4)

Then we use the minimum Bayes risk predictor for time prediction (Mei and Eisner, 2017):

$$\hat{t}_{i+1} = \mathbb{E}[t_{i+1}|t_i, \mathcal{H}_{t_i}] = \int_{t_i}^{\infty} p_i(t) t \mathrm{d}t \quad (5)$$

where $\mathbb{E}[\cdot]$ is an estimator for choosing an optimal time point *t* to minimize the expectation of risks.

The overall loss consists of three terms on rumor detection, expected earliest stable time and CTL-STM. Concretely, given an instance C with input sequence $X = \{(\mathbf{x}_i, t_i)\}$, let \mathbf{y} be the one-hot encoding of ground-truth label (i.e., rumor or not). At each time of observation t_i , the cross-entropy loss between prediction and ground truth is defined as $L_i^r = -\mathbf{y} \cdot \log \mathbf{p}_i^r$. For the expected earliest stable time, the loss at t_i is defined as

$$L_i^e = |\Delta \hat{I} - \Delta I| - \log\left(1 - \frac{i}{|X|}\right) \quad (6)$$

where the first term is the loss of $\Delta I(t_i, t_{\infty})^3$ approximation in Eq. 3, and the second term encourages the model to select an earliest time possible.

Dataset		Instances #	Posts #	AvgLen (hrs)
TWITTER	R	498	182,499	2,538
	N	494	466,480	1,456
PHEME	R	1,972	31,230	10
	N	3,830	71,210	19
BEARD	R	531	2,644,807	1,432
	N	667	657,925	1,683

Table 2: Statistics of datasets. R: Rumor; N: Non-rumor.

The loss incurred from CTLSTM is given as

$$L_{i}^{c} = -\Delta \mathbf{I} \cdot \log \mathbf{p}_{i}^{c} + |\hat{t}_{i+1} - t_{i+1}| \qquad (7)$$

where $\Delta \mathbf{I}$ is the one-hot encoding of target $\Delta I(t_i, t_{i+1})$, the first term is the loss of next prediction inverse and the second term is the loss of time prediction for next observation.

Our objective is to minimize the cumulative loss up to t_{i^*} when the early detection decision is made: $L = \frac{1}{i^*} \sum_{i=1}^{i^*} L_i$, where $L_i = L_i^r + L_i^e + L_i^c$. We use stochastic gradient decent (SGD) mini-batch training over all training instances.

6 Experiments and Results

6.1 Experimental Setup

Datasets. We use BEARD, TWITTER (Ma et al., 2016) and PHEME (Zubiaga et al., 2016) datasets in the evaluation. BEARD contains 1,198 rumors and non-rumors reported during 2015/03-2021/01 with around 3.3 million relevant posts. We hold out 20% of instances for tuning, and the rest are randomly split with a ratio of 3:1 for training/test. Results are averaged over 5 splits. In Table 2, we show the statistics of TWITTER, PHEME and BEARD datasets.

Baselines. We compare HEARD with four state-ofthe-art baselines using their original source codes: 1) **BERT** (Devlin et al., 2019) is fine-tuned on the "earliest rumor detection" task (Miao et al., 2021), in which the early detection strategy is to output a prediction using only the *first* post of each instance. 2) **CED** (Song et al., 2019) uses a fixed probability threshold to check if the prediction is credible for determining the early detection point. 3) **ERD** (Zhou et al., 2019) uses a Deep Q-Network (DQN) to enforce the model to focus on early posts for determining the time point to stop and output the detection result. 4) **STN** (Xia et al., 2020) use a time-evolving network to represent

³For simplicity, $\Delta I(t_i, t_\infty)$ and $\Delta \hat{I}(t_i, t_\infty)$ are denoted as ΔI and $\Delta \hat{I}$ in Eq. 6, respectively.

state-independent sub-events in posts sequence for classifying claims at each checkpoint.

6.2 Experimental Settings

To balance the sequence length and granularity of time intervals, we pre-process posts sequences in the three datasets differently. We merge every 10 posts in BEARD and every 2 posts in TWIT-TER while we only merge the posts with the same timestamp in PHEME due to its generally short sequences. For each interval, both ERD and STN use pre-trained word embeddings to initialize the embedding matrix and fine-tune it in the training, while CED uses the TF-IDF method (Salton and Buckley, 1988), all of which follow the settings in the original papers (Song et al., 2019; Zhou et al., 2019; Xia et al., 2020). We also follow the original CED setting by using TF-IDF with 1,000 dimensions for representing the posts in each time interval.

The hidden size of standard LSTM is set to 128 with the dropout rate of 0.1, and the size of CTL-STM is set to 64. We pad all the sequences in a batch to the same length as the longest one, with the batch size of 16. We use the Adam (Kingma and Ba, 2015) with a learning rate of 2*e*-4 for optimization. To avoid overfitting, we add a L2 regularization with the weight of 1*e*-4. All values are fixed based on the validation set.

Our model HEARD is implemented using Pytorch⁴. We use the original source codes of all the baselines: CED⁵ and ERD⁶ are implemented with TensorFlow; BERT⁷ are implemented with Pytorch, and we use the base uncased pre-trained model; The code of STN is obtained directly from the authors of the original paper (Xia et al., 2020) which is implemented with Pytorch. All the experiments are conducted on a server with 4*12GB NVIDIA GeForce RTX 2080 Ti GPUs.

6.3 Evaluation Metrics

We use the general classification evaluation metrics accuracy and F1-score together with several EARDspecific metrics (see below) for evaluation.

Early Rate (ER) (Song et al., 2019) is defined as the utilization ratio of posts: $ER = \frac{1}{|\mathbf{C}|} \sum_{C \in \mathbf{C}} \frac{i_C}{|C|}$

where C is the test set, i_C implies the early detection decision is made at the *i*-th post in instance C and |C| is the number of posts in it. *Lower* ER means the model can detect rumors *earlier*.

Early Detection Accuracy Over Time (EDAOT). The metric of detection accuracy over time widely used (Ma et al., 2016; Zhou et al., 2019; Xia et al., 2020) is unsuitable for EARD models as it enforces a model to output a decision at each checkpoint whereas an EARD model can decide its own optimal decision point which may be earlier and more accurate than its output at the checkpoint. Our variant requires a model output result only when it cannot make an early decision before a given checkpoint while both accuracy and average time of decisions will be presented. Specifically, given a set of checkpoints at time $\{t_1, ..., t_k\}$, at the j-th checkpoint, the detection accuracy is $Acc_{t_j} = \sum_{C \in \mathbf{C}} \frac{\mathbb{1}_{\hat{y}_{i^*} = y}}{|\mathbf{C}|}$, where the binary function $\mathbb{1}$ takes 1 if $\hat{y}_{i^*} = y$ or 0 otherwise. And the average time of decisions is $AvgT_{t_i} = \sum_{C \in \mathbf{C}} \frac{t_{i^*}}{|\mathbf{C}|}$, where $t_{i^*} \leq t_j$, and $t_{i^*} = t_j$ if the model cannot make a decision before t_i .

Stabilized Early Accuracy (SEA) is a newly defined comprehensive metric considering accuracy, earliness and stabilization:

$$\begin{split} SEA &= \frac{1}{3|\mathbf{C}|} \sum_{C \in \mathbf{C}} \left[\mathbbm{1}_{\hat{y}_{i^*} = y} + \left(1 - \frac{i_C}{|C|} \right) \right. \\ &+ \left(1 - \frac{\Delta I(t_{i^*}, t_{|X|})}{|X| - i^*} \right) \right] \end{split}$$

where the first term is the ratio of correctly predicted instances at the predicted time point t_{i^*} indicating accuracy, the second term is the ratio of posts after t_{i^*} indicating earliness, and the third term is the ratio of unchanged predictions after t_{i^*} indicating stability. The value of SEA is bounded in [0, 1] and higher SEA means better performance.

6.4 Results and Analysis

The main results are provided in Table 3. We show the EDAOT results in Figure 2.

Results of Classification. STN uses the entire timeline of each instance since it cannot automatically determine an early detection point. As shown in Table 3, however, it only achieves comparable Accuracy and F1 as ERD and CED and is much worse than HEARD, even though it was reported much better than CED on TWITTER in previous

⁴https://pytorch.org/

⁵https://github.com/thunlp/CED

⁶https://github.com/DeepBrainAI/ERD

⁷https://github.com/huggingface/

transformers




Figure 2: Early detection accuracy over time within 48 hours. X-axis: timeline; Y-axis: accuracy; Vertical lines: checkpoints; Dots with shapes: decision points; Time above a dot: Deadline (i.e., checkpoint) set for the model.

Dataset	Model	Acc	F1	ER	SEA
TWITT	BERT	0.623	0.599	0.026	0.768
	ERD	0.696	0.699	0.999	0.566
	STN	0.682	0.649	1.000	0.561
	CED	0.685	0.682	0.811	0.620
	HEARD	0.716	0.714	0.348	0.789
PHEME	BERT	0.839	0.820	0.163	0.830
	ERD	0.784	0.753	0.976	0.602
	STN	0.810	0.787	1.000	0.603
	CED	0.800	0.695	0.884	0.638
	HEARD	0.823	0.805	0.284	0.841
BEARD	BERT	0.565	0.452	0.091	0.758
	ERD	0.709	0.708	1.000	0.570
	STN	0.711	0.690	1.000	0.570
	CED	0.769	0.740	0.674	0.689
	HEARD	0.789	0.788	0.490	0.765

Table 3: Early rumor detection results.

work (Xia et al., 2020)⁸. This implies that the early detection models are promising which can use a prior fraction of posts to achieve similar or much better results. It also suggests that capturing earlystage features is important to more accurate rumor detection. Only using the source post for detection, BERT gives worst Accuracy and F1 on TWITTER and BEARD, but it gets unexpectedly high performance on PHEME. We inspect this issue by following the prior analysis (Schuster et al., 2019) based on Local Mutual Information (LMI) (Evert, 2005) and Pointwise Mutual Information (PMI) (Church and Hanks, 1990). We find that the source posts in PHEME have spuriously much stronger correlation with the class labels. Appendix B.1 discusses such bias and the possible cause. This observation suggests data sampling bias exists in the existing dataset, and thus the model's decision based on the source post only can be misleading and insufficient.

Results of ER and SEA. Table 3 also shows that HEARD consistently outperforms ERD and CED in large margin based on ER and SEA, indicating HEARD is more effective and stable. HEARD considerably improves CED by 57%, 68% and 27% in ER and by 27%, 32% and 11% in SEA on TWIT-TER, PHEME and BEARD, respectively. ERD's high ER scores entails that it can hardly make early decision, as this DQN-based model seems weak on its reward function, which gives a small penalty to continuation but a large one to termination with wrong predictions (Zhou et al., 2019), discouraging it from stopping early. BERT only uses the first post for detection which thus obtains the lowest ER. Note that a model being *expectantly* stable at the time of decision means the prediction will remain unchanged even though new data could be seen by the model after that. To probe its stability, we enforce model to continue outputting predictions at the checkpoints later than its decision point. We can see that HERAD still outperforms BERT on SEA on all the datasets indicating it is more stable.

Results of EDAOT. Figure 2 shows that HEARD is clearly superior over the baselines in accuracy, earliness and stability at the checkpoints. ERD looks relatively stable but it hardly makes early detection due to aforementioned reason. Our conjecture is that its DQN module forces it to overly focus on the first few intervals while deferring the decision to the end due to the weak reward design, resulting in nearly no improvement even with more data. Note that in EDAOT evaluation a model should stop once it outputs a prediction for a given checkpoint (i.e., deadline). Thus, BERT reports all the predictions using only the first post, rendering the same accuracy at checkpoints. Interestingly, HEARD can make especially fast decisions on PHEME which only uses a little less than 6 hours given a 48-hour deadline. The reason might be the average length

⁸The CED performance reported in (Xia et al., 2020) is an excerpt from (Song et al., 2019) based on half of the TWIT-TER data, while they experimented STN using the full data.

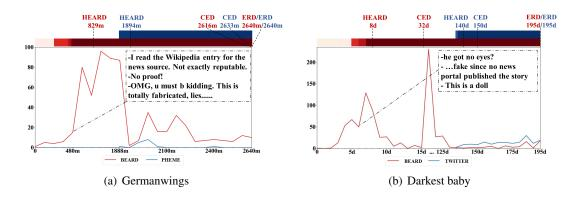


Figure 3: (a) A rumor in PHEME on "The co-pilot of Germanwings flight 9525 was Muslim convert"; (b) A rumor in TWITTER on "A photograph shows the darkest baby in the world". Y-axis: the number of collected posts; X-axis: timeline in minutes (m)/days (d); Colored bar: the semantic similarity between the posts in any time step and the posts in the decision time step, where the red bar denotes recollected data and the blue one denotes original data. The similarity ranges from 0.7 to 1.0, and the darker the color the more similar the posts are.

of instances in PHEME is only around 14 hours as compared to over 1,000 hours in other two datasets, which HEARD can especially benefit from in the training. However, considering the fact that the PHEME (and TWITTER) dataset may fail to cover the real early information, such a very quick detection on it could be an illusion since the patterns the model actually uses for the decision are from the midst of rumor propagation.

7 Case Study

In this section, we give an intuitive illustration to reveal 1) why BEARD is more suitable for EARD task; and 2) how HEARD is more advantageous than the state-of-the-arts with automatic early time point determination. Specifically, we recollect the relevant posts of rumor cases in PHEME and TWITTER using our data construction method for BEARD. To analyze the first question, we inspect the posts before and after the recollection as shown in Figure 3. In the original posts, the actual earlystage timelines of both cases are largely missing. Our recollected data can cover the important denial and questioning posts signaling rumors in the early stage. This observation indicates that our data collection method has improved coverage by recalling these actual early information which is not available in the existing datasets.

To analyze the second question, we display the detection outputs of different models before and after the recollection. HEARD consistently detects rumors with less time than CED and ERD since it automatically terminates when stabilization process estimates the expected future prediction inverse will not change. The correctness of such expectation could be reflected by the value of semantic similarity, which almost has no change with new posts coming in after the detection point, implying the future prediction results are expected stable.

8 Conclusion and Limitation

We introduce BEARD, a new benchmark dataset collected for early rumor detection, and propose a model called HEARD to perform stable early rumor detection based on neural Hawkes process. Experiments show that HEARD achieves overall better performance than state-of-the-art baselines. Analysis entails BEARD is more suitable for the early rumor detection task.

There are some cases that a rumor seems to be stable over an extended time period but is eventually refuted by an authoritative source later. It is because sensational discussions are more attractive to some social media users than facts, which leads to signals in support of the rumor are usually much stronger in social media, and the final correction often has only small engagement. In such cases, our model HEARD based on social media alone could be misled by the signals of only one source. In future, we plan to study incorporating authoritative sources of information to alleviate this phenomenon on social media, such as statements of official platforms, scientific sources, etc..

Acknowledgement

This research is supported by the National Research Foundation, Singapore under its Strategic Capabilities Research Centres Funding Initiative and the Singapore Ministry of Education (MOE) Academic Research Fund (AcRF) Tier 1 grant. Any opinions, findings and conclusions or recommendations expressed in this material are those of the author(s) and do not reflect the views of funding agencies.

References

Tian Bian, Xi Xiao, Tingyang Xu, Peilin Zhao, Wenbing Huang, Yu Rong, and Junzhou Huang. 2020. Rumor detection on social media with bi-directional graph convolutional networks. In *Proceedings of the 34th AAAI conference on artificial intelligence*, pages 549–556.

Steven Bird, Ewan Klein, and Edward Loper. 2009. Natural language processing with Python: analyzing text with the natural language toolkit. O'Reilly Media, Inc.

Kenneth Ward Church and Patrick Hanks. 1990. Word association norms, mutual information, and lexicography. *Computational Linguistics*, 16(1):22–29.

Leon Derczynski, Kalina Bontcheva, Maria Liakata, Rob Procter, Geraldine Wong Sak Hoi, and Arkaitz Zubiaga. 2017. SemEval-2017 task 8: RumourEval: Determining rumour veracity and support for rumours. In *Proceedings of the 11th International Workshop on Semantic Evaluation (SemEval-2017)*, pages 69–76, Vancouver, Canada. Association for Computational Linguistics.

Jacob Devlin, Ming-Wei Chang, Kenton Lee, and Kristina Toutanova. 2019. BERT: Pre-training of deep bidirectional transformers for language understanding. In Proceedings of the 2019 Conference of the North American Chapter of the Association for Computational Linguistics: Human Language Technologies, Volume 1 (Long and Short Papers), pages 4171–4186, Minneapolis, Minnesota. Association for Computational Linguistics.

Hridoy Sankar Dutta, Vishal Raj Dutta, Aditya Adhikary, and Tanmoy Chakraborty. 2020. Hawkeseye: Detecting fake retweeters using hawkes process and topic modeling. *IEEE Transactions on Information Forensics and Security*, 15:2667–2678.

Stefan Evert. 2005. *The statistics of word cooccurrences: word pairs and collocations*. Ph.D. thesis, University of Stuttgart.

Genevieve Gorrell, Elena Kochkina, Maria Liakata, Ahmet Aker, Arkaitz Zubiaga, Kalina Bontcheva, and Leon Derczynski. 2019. SemEval-2019 task 7: RumourEval, determining rumour veracity and support for rumours. In *Proceedings of the 13th International Workshop on Semantic Evaluation*, pages 845–854, Minneapolis, Minnesota, USA. Association for Computational Linguistics.

Chuan Guo, Geoff Pleiss, Yu Sun, and Kilian Q. Weinberger. 2017. On calibration of modern neural networks. In *Proceedings of the 34th International Conference on Machine Learning*, volume 70, pages 1321–1330.

Han Guo, Juan Cao, Yazi Zhang, Junbo Guo, and Jintao Li. 2018. Rumor detection with hierarchical social attention network. In *Proceedings of the 27th ACM International Conference on Information and Knowledge Management*, pages 943–951.

Alan G Hawkes. 1971. Spectra of some self-exciting and mutually exciting point processes. *Biometrika*, 58(1):83–90.

Sepp Hochreiter and Jürgen Schmidhuber. 1997. Long short-term memory. *Neural computation*, 9(8):1735–1780.

Yoon Kim. 2014. Convolutional neural networks for sentence classification. In *Proceedings of the 2014 Conference on Empirical Methods in Natural Language Processing (EMNLP)*, pages 1746–1751, Doha, Qatar. Association for Computational Linguistics.

Diederik P. Kingma and Jimmy Ba. 2015. Adam: A method for stochastic optimization. In *Proceedings of the 3rd International Conference on Learning Representations*.

Yang Liu and Yi-fang Brook Wu. 2018. Early detection of fake news on social media through propagation path classification with recurrent and convolutional networks. In *Proceedings of the 32nd AAAI conference on artificial intelligence*, pages 354–361.

Michal Lukasik, P. K. Srijith, Duy Vu, Kalina Bontcheva, Arkaitz Zubiaga, and Trevor Cohn. 2016. Hawkes processes for continuous time sequence classification: an application to rumour stance classification in Twitter. In *Proceedings of the 54th Annual Meeting of the Association for Computational Linguistics (Volume 2: Short Papers)*, pages 393–398, Berlin, Germany. Association for Computational Linguistics.

Jing Ma, Wei Gao, Prasenjit Mitra, Sejeong Kwon, Bernard J. Jansen, Kam-Fai Wong, and Meeyoung Cha. 2016. Detecting rumors from microblogs with recurrent neural networks. In *Proceedings of the 25th International Joint Conference on Artificial Intelligence*, pages 3818–3824.

Jing Ma, Wei Gao, and Kam-Fai Wong. 2017. Detect rumors in microblog posts using propagation structure via kernel learning. In *Proceedings of the 55th Annual Meeting of the Association for Computational Linguistics (Volume 1: Long Papers)*, pages 708–717, Vancouver, Canada. Association for Computational Linguistics.

Jing Ma, Wei Gao, and Kam-Fai Wong. 2018. Rumor detection on Twitter with tree-structured recursive neural networks. In *Proceedings of the 56th Annual Meeting of the Association for Computational Linguistics* (*Volume 1: Long Papers*), pages 1980–1989, Melbourne, Australia. Association for Computational Linguistics.

Hongyuan Mei and Jason Eisner. 2017. The neural hawkes process: A neurally self-modulating multivariate point process. In *Advances in Neural Information Processing Systems 30*, pages 6754–6764.

Xin Miao, Dongning Rao, and Zhihua Jiang. 2021. Syntax and sentiment enhanced bert for earliest rumor detection. In CCF International Conference on Natural Language Processing and Chinese Computing, pages 570–582.

Taichi Murayama, Shoko Wakamiya, and Eiji Aramaki. 2020. Fake news detection using temporal features extracted via point process. In *Workshop Proceedings* of the 14th International AAAI Conference on Web and Social Media.

Tu Ngoc Nguyen, Cheng Li, and Claudia Niederée. 2017. On early-stage debunking rumors on twitter: Leveraging the wisdom of weak learners. In *International Conference on Social Informatics*, pages 141–158.

Nils Reimers and Iryna Gurevych. 2019. Sentence-BERT: Sentence embeddings using Siamese BERTnetworks. In *Proceedings of the 2019 Conference on Empirical Methods in Natural Language Processing and the 9th International Joint Conference on Natural Language Processing (EMNLP-IJCNLP)*, pages 3982–3992, Hong Kong, China. Association for Computational Linguistics.

Natali Ruchansky, Sungyong Seo, and Yan Liu. 2017. CSI: A hybrid deep model for fake news detection. In *Proceedings of the 26th ACM International Conference on Information and Knowledge Management*, pages 797–806.

Gerard Salton and Christopher Buckley. 1988. Termweighting approaches in automatic text retrieval. *Information processing & management*, 24(5):513–523.

Tal Schuster, Darsh Shah, Yun Jie Serene Yeo, Daniel Roberto Filizzola Ortiz, Enrico Santus, and Regina Barzilay. 2019. Towards debiasing fact verification models. In *Proceedings of the 2019 Conference on Empirical Methods in Natural Language Processing and the 9th International Joint Conference on Natural Language Processing (EMNLP-IJCNLP)*, pages 3419–3425, Hong Kong, China. Association for Computational Linguistics.

Kai Shu, Deepak Mahudeswaran, Suhang Wang, Dongwon Lee, and Huan Liu. 2020. Fakenewsnet: A data repository with news content, social context, and spatiotemporal information for studying fake news on social media. *Big data*, 8(3):171–188.

Changhe Song, Cheng Yang, Huimin Chen, Cunchao Tu, Zhiyuan Liu, and Maosong Sun. 2019. Ced: Credible early detection of social media rumors. *IEEE Transactions on Knowledge and Data Engineering*, 33(8):3035– 3047.

Liang Wu, Jundong Li, Xia Hu, and Huan Liu. 2017. Gleaning wisdom from the past: Early detection of emerging rumors in social media. In *Proceedings of the 2017 SIAM International Conference on Data Mining*, pages 99–107.

Rui Xia, Kaizhou Xuan, and Jianfei Yu. 2020. A stateindependent and time-evolving network for early rumor detection in social media. In *Proceedings of the 2020 Conference on Empirical Methods in Natural Language* *Processing (EMNLP)*, pages 9042–9051, Online. Association for Computational Linguistics.

Shuang-Hong Yang and Hongyuan Zha. 2013. Mixture of mutually exciting processes for viral diffusion. In *Proceedings of the 30th International Conference on Machine Learning*, volume 28, pages 1–9.

Feng Yu, Qiang Liu, Shu Wu, Liang Wang, and Tieniu Tan. 2017. A convolutional approach for misinformation identification. In *Proceedings of the 26th International Joint Conference on Artificial Intelligence*, pages 3901–3907.

Qingyuan Zhao, Murat A. Erdogdu, Hera Y. He, Anand Rajaraman, and Jure Leskovec. 2015a. SEISMIC: A self-exciting point process model for predicting tweet popularity. In *Proceedings of the 21th ACM SIGKDD International Conference on Knowledge Discovery and Data Mining*, pages 1513–1522.

Zhe Zhao, Paul Resnick, and Qiaozhu Mei. 2015b. Enquiring minds: Early detection of rumors in social media from enquiry posts. In *Proceedings of the 24th International Conference on World Wide Web*, pages 1395–1405.

Kaimin Zhou, Chang Shu, Binyang Li, and Jey Han Lau. 2019. Early rumour detection. In *Proceedings of the* 2019 Conference of the North American Chapter of the Association for Computational Linguistics: Human Language Technologies, Volume 1 (Long and Short Papers), pages 1614–1623, Minneapolis, Minnesota. Association for Computational Linguistics.

Arkaitz Zubiaga, Maria Liakata, and Rob Procter. 2016. Learning reporting dynamics during breaking news for rumour detection in social media. *ArXiv preprint*, abs/1610.07363.

A Corpus Construction Protocols

A.1 Claims Collection

Snopes⁹ is a well-known fact-checking website where fact-checkers manually collect check-worthy claims from multiple sources (e.g., social media, e-mail, news, etc.) and review each claim to report a decision in terms of "Fact Checks" (i.e., rumors being fact-checked) or "News" (i.e., non-rumors of no need to check). Further, the checkers verify the rumors and compose detailed fact-checking articles for justifying the veracity of rumors.

We utilize Snopes to collect the claims for constructing our data instances in terms of rumors and non-rumors. There are around 10k+ claims on Snopes in total (up to the end of 2021), but majority of them have very limited exposure on Twitter. Specifically, we include the claims into our collection based on the following principles: (1)

⁹https://www.snopes.com/

We only include the claims that were published in recent 6 years since they have relatively more complete exposure on Twitter (e.g., aged posts might be more likely to get deleted); (2) We only include the claims that have relevant posts on Twitter before the claim was officially debunked. As a result, we collect 531 rumor and 667 non-rumor claims reported during 2015/03-2021/01. For each claim, we scrape the text of article title, the claim, the debunking time and the veracity label.

We also try to exclude posts that may leak the ground truth since a claim might have been fact-checked by other fact-checking websites, thus the truth might have been referenced in the social media posts, such as the rumor example in TWITTER shown in Table 1. To minimize the chance of ground truth leakage, therefore, we match each claim from Snopes across the claims from a handful set of fact-checking websites including FactCheck.org¹⁰ and PolitiFact.com¹¹ to get the possible earliest official debunking time, from which we begin collecting the relevant posts backwards in time.

A.2 Query Construction

For each claim, we construct a set of high-quality search queries for Twitter search to diversely cover relevant posts. Firstly, we concatenate the title and claim of an article followed by stop words removal to filter out noise, resulting in an original query. Since the original query might be long and harm the diversity of search results, we carry out the following ad hoc operations to shorten the query for maintaining maximum useful information and possibly broadening the coverage of retrieved posts: (1) We perform synonym replacement with Natural Language Toolkit (NLTK) (Bird et al., 2009) to create a variant of the query for each replacement; (2) For each variant obtained in (1), we use Google Search API¹² to search for this altered query and rank by the frequencies of the highlighted words that are hit in the top-100 searched snippets; (3) We then shorten the original query and its variants obtained in (2) by removing the highlighted words that are contained in the queries one by one starting from the low-frequency words, while keeping the remaining words after each removal as a variant of

¹¹https://www.politifact.com/

¹²https://developers.google.com/

custom-search/v1/overview

the query, until the shortest variant is left with three words. Note that here we perform named entity recognition by NLTK on the original query and the words that are parts of named entities will not be removed as they are useful for search.

A.3 Iterative Twitter Search

To prevent early quit of iteration caused by the intermittent sparse distribution of posts along the timeline, we manually adjust the values of M and N by trial and error with different instances to gather as much early posts as we can. We also manually check the search results based on a sample of instances using different settings of the termination threshold, i.e., the ratio of the number of gathered posts in each iteration over that in the previous iteration. We observe that too high threshold hinders early posts to be searched out, but too low threshold tends to introduce more noise. We finally set 1% as the termination threshold by trading off earliness and noise.

A.4 Posts Collection

Rather than merging the conversations led by different root posts regarding the same claim into a large conversation, it is more realistic to remain them naturally separated since the conversations originate from different sources and the merge may introduce unnecessary bias. And we drop all the posts that are published after the official debunking time of each claim to avoid ground truth leakage.

B Experimental Details

B.1 Bias Evaluation on Datasets

As mentioned in Section 6.4, we utilize LMI and PMI to examine the data sampling bias in the existing datasets and BEARD. The top-5 LMI-ranked words of PHEME, TWITTER and BEARD are shown in Table 4. The top-5 LMI-ranked words of PHEME have much higher LMI and PMI than the other two datasets indicating the high correlations between the words of source posts and the label. Meanwhile, the words in PHEME, e.g., 'breaking', 'hostages', 'shot', etc., are more eyes-catching comparing to the top ranked words in other two datasets. These idiosyncrasies might be introduced by the construction method of PHEME in a sense that journalists might see a timeline of posts about the breaking news and then annotate source posts of conversations, which are easily utilized by BERT to obtain high classification performance. Some

¹⁰https://www.factcheck.org/

Dataset	Word	$ $ LMI $\cdot 10^{-6}$	PMI
PHEME	breaking	2,720	0.75
	hostages	2,569	0.66
	soldier	2,378	1.00
	shot	2,308	0.79
	cafe	2,283	0.74
	not	1,214	0.38
	black	780	0.45
TWITT	flag	745	0.49
	trump	637	0.39
	baby	589	0.53
BEARD	he	1,246	0.38
	they	722	0.26
	his	665	0.26
	by	598	0.19
	biden	580	0.51

Table 4: Top-5 LMI-ranked words of source posts correlated with class label in three datasets.

salient bias also exists in TWITTER dataset evidenced as some top words with high LMI and PMI, such as 'black (lives)', 'flag' and 'trump', while we do not observe such bias among the top words in BEARD.