A Computational Acquisition Model for Multimodal Word Categorization

Uri Berger^{1,2}, Gabriel Stanovsky¹, Omri Abend¹, and Lea Frermann²

¹School of Computer Science and Engineering, The Hebrew University of Jerusalem ²School of Computing and Information Systems, University of Melbourne {uri.berger2, gabriel.stanovsky, omri.abend}@mail.huji.ac.il

lea.frermann@unimelb.edu.au

Abstract

Recent advances in self-supervised modeling of text and images open new opportunities for computational models of child language acquisition, which is believed to rely heavily on cross-modal signals. However, prior studies have been limited by their reliance on vision models trained on large image datasets annotated with a pre-defined set of depicted object categories. This is (a) not faithful to the information children receive and (b) prohibits the evaluation of such models with respect to category learning tasks, due to the pre-imposed category structure. We address this gap, and present a cognitively-inspired, multimodal acquisition model, trained from image-caption pairs on naturalistic data using cross-modal self-supervision. We show that the model learns word categories and object recognition abilities, and presents trends reminiscent of those reported in the developmental literature. We make our code and trained models public for future reference and use¹.

1 Introduction

To date, the mechanisms underlying the efficiency with which infants learn to speak and understand natural language remain an open research question. Research suggests that children leverage contextual, inter-personal and non-linguistic information. Visual input is a case in point: when spoken to, infants visually perceive their environment, and paired with the input speech, the visual environment could help bootstrap linguistic knowledge (Tomasello et al., 1996). Unlike social cues, visual input has a natural physical representation, in the form of pixel maps or videos.

Previous multimodal language acquisition studies either considered toy scenarios with small vocabularies (Roy and Pentland, 2002; Frank et al., 2007), or used visual encoders that were pretrained

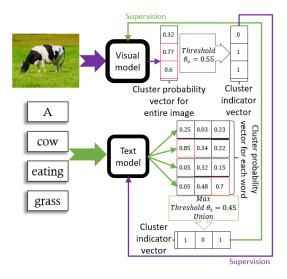


Figure 1: Model overview. Given an image-caption pair (left), both the visual (top) and textual encoder (bottom) generate a binary vector indicative of the clusters associated with the current input. The text/visual model predicts a probability vector over clusters per word/image. Vectors are mapped to a binary space using thresholding. The modality-specific vectors provide mutual supervision during training (right).

on large labeled data bases such as ImageNet (Deng et al., 2009) or Visual Genome (Krishna et al., 2017). This has two drawbacks: first, systematic access to labeled data is a cognitively implausible assumption in a language acquisition setting; second, imposing a pre-defined categorization system precludes studying categories that emerge when learning from unlabeled multimodal data. This type of setting more closely resembles the data underlying early language learning at a time when the child has only acquired little conceptual information. Although the subject of much psycholinguistic work, the computational study of multimodal word categories, formed without recourse to manual supervision has been scarcely addressed in previous work.

We present a model that learns categories as clus-

3819

Proceedings of the 2022 Conference of the North American Chapter of the Association for Computational Linguistics: Human Language Technologies, pages 3819 - 3835

July 10-15, 2022 ©2022 Association for Computational Linguistics

¹github.com/SLAB-NLP/multimodal_clustering

Model	parameters	token	(img, capt)	train time
BERT	110M	3300M	_	64 TPU days
word2vec	1B	100B	_	60 CPU days
CLIP	63M	_	400M	10K GPU days
Ours	3M	3M	280K	4 GPU days
Children	_	13K/day	_	

Table 1: Comparing the size, training data and training time of popular self-supervised models (BERT_{base}, word2vec (300d, google-news) and CLIP with ResNet50X64) against our model (Ours, bold) and typical child input (Children; Gilkerson et al., 2017). For the multimodal models (CLIP and Ours) we only mention the size of the text encoder.

ters of words from large-scale, naturalistic multimodal data without any pre-training. Given (image, caption)-pairs as input, the model is trained to cluster words and images in a shared, latent space, where each cluster pertains to a semantic category. In a self-supervised setup, a neural image classifier and a co-occurrence based word clustering module provide mutual supervision through joint training with an expectation-maximization (EM) style algorithm. Figure 1 illustrates our model.

Our input representation is cognitively plausible in that we use raw image data (pixels), and train our model on a comparatively small data set (Table 1). However, we follow previous work (Kádár et al., 2015; Nikolaus and Fourtassi, 2021) in using written and word-segmented text input. Young infants do not have access to such structure, and this assumption therefore deviates from cognitive plausibility (but opens avenues for future work).

We show that semantic and visual knowledge emerges when training on the self-supervised categorization task. In a zero-shot setup, we evaluate our model on (1) word concreteness prediction as a proxy for noun identification, one of the first cues for syntax in infant language acquisition (Fisher et al., 1994); (2) visual classification and object segmentation. We also study the emerging latent word clusters and show that words are clustered syntagmatically (De Saussure, 1916): words representing entities that are likely to occur together are more likely clustered together (e.g., dog-bark), than words that share taxonomic categories (e.g., dogcat). This concurs with findings that young children acquire syntagmatic categories more readily than taxonomic categories (Sloutsky et al., 2017).

2 Background and Related Work

We briefly review previous studies of unimodal learning without pretraining (for both text and vision) and multimodal learning (studied mainly in acquisition implausible settings) to highlight the gap that this work addresses.

Unimodal Learning. Self-supervised learning without pre-training has been extensively studied, but predominantly in a unimodal scenario or under cognitively implausible assumptions. For the text modality, large language models have been developed in recent years (e.g., BERT; Devlin et al., 2019), trained on large unlabeled text corpora (Table 1). A more cognitively motivated model is BabyBERTa (Huebner et al., 2021), a smaller version of RoBERTa (Liu et al., 2019) (also) trained on transcribed child directed speech. In the visual domain, self-supervision is typically implemented as contrastive learning, training the model to align corrupted images with their original counterparts (Chen et al., 2020a), with subsequent fine-tuning.

Multimodal Language Learning. Early language acquisition studies (Roy and Pentland, 2002) considered toy scenarios with small vocabularies and used heuristics for image processing. Silberer and Lapata (2014) model multi-modal human categorization using human-annotated feature vectors as input for a multimodal self-supervised autoencoder, while we learn the features from raw images.

Unlike our work, recent work on cross-modal language learning (Kádár et al., 2015; Chrupała et al., 2017; Ororbia et al., 2019; Nikolaus and Fourtassi, 2021) typically use Convolutional Neural Networks, pre-trained on large labeled data bases like ImageNet (Deng et al., 2009), or alternatively (e.g., Lu et al., 2019; Chen et al., 2020b) use object detectors pre-trained on Visual Genome (Krishna et al., 2017) as the visual model.

Few studies assume no prior knowledge of the grounded modality. Most related to our study is CLIP (Radford et al., 2021), a pre-trained off-theshelf model trained to project matching images and captions to similar vectors. CLIP assumes a multimodal joint space which is continuous, unlike our binary space. Liu et al. (2021) use CLIP pretrained encoders to learn cross-modal representations with a similar training objective as ours. They discretize the output of the encoders by mapping it to the closest vector from a finite set of learned vectors, which can be viewed as a form of categorization. CLIP- based works are trained to match entire sentences to images and have no explicit representation of words and phrases. We therefore view it as a cognitively less plausible setting than is presented in the current study. Nevertheless, we include CLIP as a point of comparison when applicable.

3 Model

Our goal is to learn the meaning of words and raw images through mutual supervision by mapping both modalities to a joint representation. Intuitively, given a visual input paired with relevant text (approximating a typical learning scenario), the output for each of the modalities is a binary vector in $\{0,1\}^N$, with non-zero dimensions indicating the clusters² to which the input is assigned and N is the total number of clusters (a predefined hyper-parameter). The clusters are unknown a priori and are formed during training. The goal is to assign matching text and image to the same clusters. In order to minimize assumptions on innate knowledge or pre-imposed categories available to the language learner, and enable the study of emerging categories from large-scale multi-modal input data, we deliberately avoid any pre-training of our models.

3.1 Visual Encoder

The visual encoder (Figure 1, top) is a randomly initialized ResNet50 (He et al., 2016), without pretraining. We set the output size of the network to N (the number of clusters) and add an element-wise sigmoid layer.³ To produce the binary output and predict the clusters given an input image, we apply a hyper-parameter threshold θ_v to the output of the sigmoid layer.

3.2 Text Encoder

The text encoder (Figure 1, bottom) is a simple probabilistic model based on word-cluster cooccurrence, which is intuitively interpretable and makes minimal structural assumptions. Given a sentence, the model assigns each word to at most one cluster. The sentence is assigned to the union of the clusters to which the words in it are assigned. Formally, given a sentence $s=(w_1, w_2, ..., w_n)$ of words w_i , and an assignment of the words to clusters $f: \{w_1, \dots, w_n\} \rightarrow \{1, \dots, N\} \cup \{\emptyset\}$, the clusters to which the sentence is assigned are: ${c \mid if \exists w_i \text{ s.t. } f(w_i) = c}_{c=1}^N$. When assigning words to clusters, we make two simplifying assumptions: (1) the probability that a word is assigned to a specific cluster is independent of the linguistic context, meaning that we assign to clusters on the type- rather than the token level (a reasonable assumption given that children learn single words first); (2) a single word cannot be assigned to more than one cluster, but it might be assigned to no cluster at all if it does not have a visual correspondent in the image (e.g., function words). Under these assumptions, the encoder estimates P(c|w)for each $c \in \{1, \ldots, N\}$ and for each $w \in V$, where V is the vocabulary. If the probability of assigning a given word in a sentence to any of the clusters exceeds a hyper-parameter threshold θ_t , it is assigned to the cluster with the highest probability, otherwise it is not assigned to any cluster. Formally:

$$f(w) = \begin{cases} \underset{c \in [N]}{\operatorname{argmax}} P(c|w) & \text{if } \underset{c \in [N]}{\max} P(c|w) \ge \theta_t \\ \emptyset & \text{else} \end{cases}$$

In the next step, we define the word-cluster associations P(c|w). We estimate these using Bayes Rule,

$$P(c|w) = \frac{P(w|c)P(c)}{P(w)} \tag{1}$$

P(w|c) is defined as the fraction of all predictions of cluster c from the visual encoder, in which w occurred in the corresponding caption. We instantiate the prior cluster probability P(c) as uniform over all clusters.⁴

Finally, for a given word w, we estimate $P(w) = \sum_{i=1}^{N} P(c_i)P(w|c_i)$. Intuitively, we expect that a concrete word would repeatedly occur with similar visual features (of the object described by that word), therefore repeatedly co-occurring with the same cluster and receiving a high assignment probability with that cluster, whereas abstract words would co-occur with multiple clusters, therefore not being assigned to any cluster.

 $^{^{2}}$ We use the term *clusters* for the output of models and the term *categories* for ground truth classification of elements (e.g., human defined categories).

³This is a multi-label categorization task (i.e., an image can be assigned to multiple clusters): Cluster assignments do not compete with one another, which is why we chose sigmoid over softmax.

⁴We also tried instantiating P(c) as the empirical cluster distribution as predicted by the visual encoder. However, the noisy initial predictions lead to a positive feedback loop leading to most clusters being unused.

4 Training

At each training step, the model observes a batch of (image, caption)-pairs. We first perform inference with both encoders, and then use the results of each encoder's inference to supervise the other encoder.

Text Encoder. Given the list of clusters predicted by the visual encoder and a tokenized caption $s=\{w_1, ..., w_n\}$, for each $w_i \in s$ and for each cluster c_j predicted by the visual encoder, we increment $count(c_j)$ and $count(w_i, c_j)$. These are needed to compute the probabilities in equation (1).

Visual Encoder. For each input image and corresponding cluster vector predicted by the text encoder, we use binary cross entropy loss comparing the output of the sigmoid layer with the predicted cluster vector and use Backpropagation to update the parameters of the ResNet model.

5 Experiments

We trained our model on the 2014 split of MSCOCO (Lin et al., 2014), a dataset of naturalistic images with one or more corresponding captions, where each image is labeled with a list of object classes it depicts. MSCOCO has 80 object classes, 123K images and 616K captions (split into 67% train, 33% test). We filtered out images that did not contain any labeled objects, and images that contained objects with a multi-token label (e.g., "fire hydrant").⁵ After filtering, we are left with 65 ground-truth classes. The filtered training (test) set contains 56K (27K) images and 279K (137K) captions. We set apart 20% of the training set for hyper-parameter tuning.

We trained our model with a batch size of 50 until we observed no improvement in the F-score measure from Section 5.1 (40 epochs). Training took 4 days on a single GM204GL GPU. We used N=150 clusters, $\theta_t=0.08$, and $\theta_v=0.5$. The visual threshold θ_v was first set heuristically to 0.5 to avoid degenerate solutions (images being assigned to all or no clusters initially). Then, N and θ_t were determined in a grid search, optimizing the F-score measure from Section 5.1. We used spaCy (Honnibal and Montani, 2017) for tokenization.

5.1 Semantic Word Categorization

Background. Semantic word categorization is the clustering of words based on their semantic features. Psycholinguistic studies have shown that children use semantic word categories to solve linguistic tasks by the end of the second year of life (e.g., Styles and Plunkett, 2009). There is a long established fundamental distinction between syntagmatic (words that are likely to co-occur in the same context) and *paradigmatic* relations (words that can substitute one another in a context without affecting its grammaticality or acceptability) (De Saussure, 1916). Each relation type invokes a different type of word categories (syntagmatic relations invoke syntagmatic categories, or associative categories; paradigmatic relation invoke taxonomic categories). Despite an acknowledgement that infants, unlike adults, categorize based on syntagmatic criteria more readily than on paradigmatic criteria ("The Syntagmatic-Paradigmatic shift"; Ervin, 1961), and empirical evidence that syntagmatic categories might be more important for word learning than taxonomic categories (Sloutsky et al., 2017), computational categorization studies and datasets predominantly focused only on taxonomic hierarchies (Silberer and Lapata, 2014; Frermann and Lapata, 2016).

Setting. Our model's induced clusters are created by using the text encoder to predict, for each word, the most likely cluster.

We evaluated induced clusters against a taxonomic and a syntagmatic reference data set. First, we followed Silberer and Lapata (2014), used the categorization dataset from Fountain and Lapata (2010), and transformed the dataset into hard categories by assigning each noun to its most typical category as extrapolated from human typicality ratings. The resulting dataset contains 516 words grouped into 41 taxononmic categories. We filtered the dataset to contain only words that occur in the MSCOCO training set and in the word2vec (Mikolov et al., 2013) dictionary, obtaining the final dataset with 444 words grouped into 41 categories.

In order to quantify the syntagmatic nature of the induced clusters, we used a large dataset of human word associations, the "Small World of Words" (SWOW, De Deyne et al., 2019). SWOW was compiled by presenting a cue word to human participants and requesting them to respond with the first three words that came to mind. The association

⁵This was enforced because multi-token labels do not necessarily map to a single cluster, rendering the evaluation more difficult. We plan to address this gap in future work.

strength of a pair of words (w_1, w_2) is determined by the number of participants who responded with w_2 to cue word w_1 . Prior work has shown that word associations are to a large extent driven by *syntagmatic* relations (Santos et al., 2011).

Comparison with other models. We compare against several word embedding models,⁶ where for each model we first induce embeddings, which we then cluster into K=41 clusters (the number of taxonomic gold classes) using K-Means. We compare against a **text-only** variant of our model⁷ by creating a co-occurrence matrix C where $C_{i,j}$ is the number of captions in which tokens i, j in the vocabulary co-occur. The normalized rows of C are the vector embeddings of words in the vocabulary. We compare against off-the-shelf word2vec and **BERT**_{BASE} embeddings. For BERT, given a word w, we feed an artificial context ("this is a w") and take the embedding of the first subword of w. We also include the multi-modal CLIP, using prompts as suggested in the original paper ("a photo of a w").⁸ Finally, we include a randomized baseline, which assigns each word at random to one of 41 clusters. Implementation details can be found in Appendix A.1.

Taxonomic categorization. We use the F-score metric following Silberer and Lapata (2014). The F-value of a (gold class, cluster)-pair is the harmonic mean of precision and recall defined as the size of intersection divided by the number of items in the cluster and the number of items in the class, respectively. The F-score of a class is the maximum F-value attained at any cluster, and the F-score of the entire clustering is the size-weighted sum of F-scores of all classes. We report performance over five random restarts for all models.

Results are presented in Table 2. The text-only baseline improves results over a random categorization algorithm. Our multi-modal model grounded in visual input improves over its unimodal variant. Our model is competitive with BERT and is surpassed by word2vec and CLIP. However, considering the small model and training data we used (see Table 1), our results are competitive.

Model	F-Score	
Random	0.15 ± 0.0032	
Text-only	$\bar{0}.\bar{2}\bar{6}\pm\bar{0}.\bar{0}\bar{0}\bar{9}\bar{8}$	
Word2vec	$\textbf{0.40} \pm \textbf{0.0172}$	
BERTBASE	0.33 ± 0.011	
CLIP	$\bar{0}.\bar{3}\bar{8}\pm\bar{0}.\bar{0}\bar{1}\bar{4}\bar{2}$	
Ours	0.33 ± 0.0109	

Table 2: Taxonomic categorization results, comparing a random baseline (top) against text-only (center) and multi-modal models (bottom), as mean F-score and std over 5 runs. Word2vec (bold) achieves the highest score.

Model	MAS	
Taxonomic	5.72	
Random	4.23 ± 1.88	
Text-only	$\overline{5.47}\pm0.25$	
Word2Vec	6.65 ± 0.16	
BERT _{BASE}	5.75 ± 0.23	
CLIP	7.08 ± 0.41	
Ours	$\textbf{7.45} \pm \textbf{0.33}$	

Table 3: Sytagmatic categorization results on the same models as in Table 2, reporting mean association strength (MAS) of pairs of clustered concepts in the SWOW dataset, over 5 random initializations. Taxonomic refers to the taxonomic gold categories. Our model (bold) achieves the highest score.

Syntagmatic categorization. We quantify the syntagmatic nature of a clustering by the mean association strength (MAS) of pairs of words in the SWOW dataset, where association strength of a pair of words (w_1, w_2) is again number of participants who responded with w2 to cue word w1. MAS is computed across all word pairs from the taxonomic dataset in which both words were assigned the same cluster by this clustering solution.

Results are presented in Table 3. The multimodal models (ours and CLIP) outperform all unimodal models, an indication of the impact of multimodality on category learning: multimodal word learning shifts the learner towards syntagmatic relations more significantly than unimodal word learning. To our knowledge, this is the first computational result to support this hypothesis, shown empirically in human studies with infants (Elbers and van Loon-Vervoorn, 1999; Mikolajczak-Matyja, 2015).

Qualitative analysis. Table 4 shows four of the

⁶We omit Silberer and Lapata (2014) since we were unable to obtain their model.

⁷It was not clear how to design co-occurrence based visiononly baselines, as images do not naturally factorize into concepts/regions, unlike text which is divided into words.

⁸We also tried BERT and CLIP feeding as input the target word only. Results for CLIP slightly decreased, while results for BERT decreased significantly.

Ours 1 skis; axe; sled; parka; sleigh; pants; gloves
Ours 2 sailboat; canoe; swan; raft; boat; yacht; duck; willow; ship; drum
Ours 3 train; bullet; subway; tack; bridge; trolley
Ours 4 bedroom; rocker; drapes; bed; dresser; sofa; couch; piano; curtains; cushion; lamp; chair; fan; bureau; stool; cabin; book
W2V cluster avocado, walnut, pineapple, grapefruit, coconut, olive, lime, lemon

Table 4: Four clusters induced by our model (Ours 1, 2, 3, 4), sorted by P(c|w), and one cluster induced by word2vec. Our clusters are syntagmatic, while the W2V cluster is taxonomic. Words highlighted by the same color belong to the same taxonomic category.

clusters created by our model and one cluster created by word2vec for the taxonomic categorization dataset.⁹ The clusters formed by our algorithm are syntagmatic, associating words frequently observed together (e.g., tokens in cluster 1 are related to *snow activity*, while cluster 2 broadly relates to *water*). The cluster formed by word2vec embeddings is taxonomic (all tokens are food products). Our results provide initial evidence that syntagmatic clusters emerge from an unsupervised training algorithm drawing on simple joint clustering of words and images.

5.2 Concreteness Estimation

Background. Fisher et al. (1994) suggest that the number of nouns in a sentence is among the earliest syntactic cues that children pick up. Consequently, noun identification is assumed to be one of the first syntactic tasks learned by infants. We approximate noun identification as concreteness estimation, since words representing concrete entities are mostly nouns.¹⁰ Chang and Bergen (2021) show that while children acquire concrete words first, neural text-based models show no such effect, suggesting that multimodality impacts the learning process.

Setting. We evaluate concreteness estimation using the dataset by Brysbaert et al. (2013), which contains concreteness ratings for 40K English words averaged over multiple human annotated ratings on a scale of 1 to 5. We estimate the concreteness of a word as the maximum probability with which it was assigned to any cluster. For evaluation, we follow Charbonnier and Wartena (2019) and compute the Pearson correlation coefficient of our predictions with the ground-truth values. In addition, we investigate the impact of word frequency on our model's predictions by evaluating the model on subsets of words in the Brysbaert data of increasing minimum frequency in MSCOCO.

Comparison with other models. First, we compare against supervised **SVM regression** models, which have shown strong performance on the Brysbaert data in prior work (Charbonnier and Wartena, 2019). Following their work, we use two feature configurations: (1) POS tags + suffixes, (2) POS tags + suffixes + pre-trained FastText embeddings (Joulin et al., 2017). We train the SVMs on the full Brysbaert data.

Second, we compare with a minimally supervised **text-only** model. As in Sec 5.1, we create word vector representations from co-occurrence counts. Next, following prior work (Turney et al., 2011), we select concrete (abstract) representative words by taking the 20 words with the highest (lowest) concreteness value in the Brysbaert data that occur more than 10 times in the MSCOCO training set. We predict a word's concreteness by computing its average cosine similarity to the concrete representative words minus the average of its cosine similarity to the abstract representative words.

Results. Figure 2 presents the results in terms of Pearson correlation when evaluated on words of varying minimum frequency in MSCOCO. When considering frequent tokens only, our model predicts word concreteness with an accuracy higher than the SVM with POS and suffix features, although additional embedding features improve SVM performance further. Note that the supervised baseline was trained on the full data set, and hence evaluated on a subset of its training set. Our multimodal model performs better than its text-only variant for tokens that occur at least 100 times, even though the text-only model has received some supervision (by selecting the representative words).

⁹See appendix for the full list of clusters of all clustering algorithms.

¹⁰For example, in the concreteness dataset built by Brysbaert et al. (2013), in which human annotators rated the concreteness of words on a scale of 1 to 5, 85.6% of the words with an average concreteness rating above 4 are nouns.

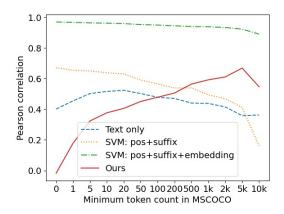


Figure 2: Pearson correlation between predicted word concreteness and gold standard human ratings, evaluated over test sets with increasing minimum frequency in the MSCOCO data. Results are averaged across 5 random initializations (std was consistently < 0.03).

5.3 Visual Multi-Label Classification

In addition to linguistic knowledge, infants acquire visual semantic knowledge with little explicit supervision, i.e., they learn to segment and classify objects. To test whether our model also acquires such knowledge we evaluated it on the multi-label classification task: For each image in the MSCOCO test set, predict the classes of objects in the image.

In a zero-shot setting, we mapped the induced clusters to predicted lists of MSCOCO classes as follows. We first provided the name of each class to our model as text input and retrieved the assigned cluster, thus obtaining a (one-to-many) cluster-toclasses mapping. Now, for each test image, we used the visual encoder to predict the assigned cluster(s). The predicted set of MSCOCO classes is the union of the lists of classes to which the predicted clusters are mapped.

Comparison with CLIP. We compare our results against CLIP. To ensure comparability with our model we use CLIP with ResNet50. We use CLIP as a point of comparison to provide perspective on the capabilities of our model despite differences in modeling and assumptions. However, we note two caveats regarding this comparison. First, CLIP was trained on a much larger training set and has more parameters than our model (see Table 1). Second, CLIP has only been used for single- (not multi-) label classification, by inferring encodings of both input images and prompts representing the ground-truth classes (e.g., "a photo of a bus" for the ground truth class *bus*) and assigning the image to the class

Model	Precision	Recall	F-Score
Ours	0.43 ± 0.04	0.21 ± 0.02	0.28 ± 0.01
CLIP	0.52	0.39	0.45

Table 5: Visual multi-label classification results on the MSCOCO data for our model and CLIP in terms of precision, recall and F1 score. We report mean (std) over 5 random initializations for our model. CLIP experiments are deterministic (we use the pretrained model directly, unlike Sec 5.1 where we used KMeans on top of CLIP).

with highest cosine similarity to its encoding. We adapt CLIP to a multi-label setting as follows: Instead of assigning the image to the class with the highest cosine similarity, we take into account the cosine similarity with all classes for each image. We consider a class as predicted if its cosine similarity exceeds a threshold, tuned on the MSCOCO training split.

Results. Table 5 presents the results. As expected, CLIP outperforms our model. However, our model achieves impressive results considering its simplicity, its size, and that CLIP is the current state-of the-art in self-supervised vision and language learning. Training a CLIP model of comparable size and exposed to similar training data as our model is beyond the scope of this paper, but an interesting direction for future work.

5.4 Object Localization

Another important task performed by infants is visual object localization. To test our model's ability to reliably localize objects in images we use Class Activation Maps (CAM) described by Zhou et al. (2016). Each CAM indicates how important each pixel was during classification for a specific cluster.

Quantitative analysis. Most previous studies of zero-shot segmentation (Bucher et al., 2019) trained on a subset of "seen" classes, and evaluated on both seen and unseen classes. We use a more challenging setup previously referred to as annotation-free segmentation (Zhou et al., 2021), where we evaluate our model without any training for the segmentation task. We use MSCOCO's ground-truth bounding boxes, which are human annotated and mark objects in the image, for evaluation. Following the original CAM paper, we use a heuristic method to predict bounding boxes: Given a CAM, we segment the pixels of which the value is

Model	Precision	Recall	F-Score
Ours	$\textbf{0.178} \pm \textbf{0.01}$	0.025 ± 0.004	0.044 ± 0.006
Rand	0.027 ± 0.001	0.027 ± 0.001	0.027 ± 0.001

Table 6: Mean F-score and standard deviation across 5 random initializations on bounding box prediction. Our model (Ours) improves precision (bold) over random (Rand) significantly while achieving similar recall (might improve by tuning the visual threshold).

above 50% of the max value of the CAM and take the bounding box that covers the largest connected component in the segmentation map.

We use precision and recall for evaluation. A pair of bounding boxes is considered a match if the intersection over union (IoU) of the pair exceeds 0.5. Given lists of predicted and ground-truth bounding boxes, we consider each matched pair as a true positive and a prediction (ground-truth) for which no matching ground-truth (prediction) was found as a false positive (negative). We compare our model to a random baseline: Sample k random bounding boxes (where k is the number of ground-truth bounding boxes in the current image). This baseline uses the number of ground-truth bounding boxes in each image (our model is not exposed to this information).

The results are presented in Table 6. Our model is significantly more precise than the random baseline, but achieves similar recall: the entire MSCOCO test split contains a total of 164,750 bounding boxes, while our model predicted 38,237 bounding boxes. This problem could be addressed by lowering the visual threshold. We leave this direction for future research.

Qualitative analysis. Fig. 3 shows a selection of CAMs, plotted as heatmaps and associated with class predictions (see Sec. 5.3). The heatmaps extracted by the model were better when the model predicted a correct class in the visual classification task (top six images and bottom left image in Fig 3). In the bottom two images two clusters were predicted for the same original image, one correct and one incorrect (with an, unsurprisigly, meaningless heatmap).

6 Discussion and Conclusion

We proposed a model for unsupervised multimodal lagnguage acquisition, trained to jointly cluster text and images. Many of our design choices were guided by findings from cognitive studies of infant language acquisition: The joint learning of




Figure 3: Examples of heatmaps of CAM values. Above each image we print the class predicted by the model.

multiple modalities; learning word-level semantics (e.g., Fisher et al., 1994, suggest that children first learn to identify nouns and use this information to learn sentence-level semantics); and crosssituational learning (counting how many times each word co-occurred with each cluster, see Gleitman, 1990). After training, our model demonstrates capabilities typical of infant language acquisition: Word concreteness prediction and identification and segmentation of objects in a visual scene.

However, we do not stipulate that infants begin their acquisition of language by clustering words. It would be interesting to design experiments to test this hypothesis, e.g., by connecting our work with laboratory work on joint word and category learning (Borovsky and Elman, 2006), or work on the emergence of syntagmatic vs. taxonomic categories in young children (Sloutsky et al., 2017).

While our model is cognitively more plausible compared to previous studies, the gap from a realistic setting of language acquisition is still large: (1) we assume the language input is segmented into words; (2) the input data, while naturalistic, is not typical of infants at the stage of language acquisition; (3) the input only includes the visual and textual modality, but not, e.g., pragmatic cues like gesture; and (4) the model learns in a non-interactive setting, whereas physical and social interactions are considered crucial for language learning, and learns (and is evaluated) in a batch fashion while human learning is typically incremental (Frermann and Lapata, 2016).

In the semantic word categorization and concreteness prediction experiments, we compared our multimodal model to unimodal text-only baselines, which we chose to be as similar as possible to our model. The results suggest that multimodality improves performance on both text tasks. However, it is unclear which specific information is encoded in the visual modality that benefits these text tasks. We leave this question for future research.

Syntagmatic categories, although highly intuitive in the context of human memory, were not the subject of many previous computational studies. We propose to further investigate this type of categories and its use. One interesting direction is to combine syntagmatic categories with interactivity: Given a relevant signal from the environment the model can cycle through concepts in the syntagmatic category triggered by the signal, speeding up the extraction of relevant concepts in real time. One possible application of this direction is modelling the construction of ad-hoc categories, described by Barsalou (1983).

While all experiments are conducted in English, our setting supports future work on other languages. The small training set and the nature of the data (image-sentence pairs that might be, to some extent, collected from the Internet) allow our model to be extended to low-resource languages, while the minimal structural assumptions of the text encoder may imply some degree of language-agnosticity.

In future work, we plan to improve the cognitive plausibility of our model by (1) incorporating typical input observed by children (by using videos taken in real scenes of child language acquisition, see Sullivan et al., 2021); and (2) changing the setting to an interactive one, where the model is transformed into a goal-driven agent that uses interactivity to learn and produce language.

Acknowledgements

We would like to thank the anonymous reviewers for their helpful comments and feedback. This work was supported in part by the Israel Science Foundation (grant no. 2424/21), by a research gift from the Allen Institute for AI and by the HUJI-UoM joint PhD program.

Ethical Considerations

We used publicly available resources to train our model (Lin et al., 2014). As with other statistical methods for word representations, our approach may capture social biases which manifest in its training data (e.g., MSCOCO was shown to be biased with respect to gender, Zhao et al., 2017). Our code includes a model card (Mitchell et al., 2019) which reports standard information regarding the training used to produce our models and its word clusters.

References

- Lawrence W. Barsalou. 1983. Ad hoc categories. *Memory&Cognition*, 11(3):211–227.
- Arielle Borovsky and Jeff Elman. 2006. Language input and semantic categories: A relation between cognition and early word learning. *Journal of child language*, 33(4):759–790.
- Marc Brysbaert, Amy Beth Warriner, and Victor Kuperman. 2013. Concreteness ratings for 40 thousand generally known english word lemmas. *Behavior Research Methods*, 46(3):904–911.
- Maxime Bucher, Tuan-Hung Vu, Matthieu Cord, and Patrick Pérez. 2019. Zero-shot semantic segmentation. In Advances in Neural Information Processing Systems 32: Annual Conference on Neural Information Processing Systems 2019, NeurIPS 2019, December 8-14, 2019, Vancouver, BC, Canada, pages 466–477.
- Tyler A Chang and Benjamin K Bergen. 2021. Word acquisition in neural language models. *ArXiv* preprint, abs/2110.02406.
- Jean Charbonnier and Christian Wartena. 2019. Predicting word concreteness and imagery. In Proceedings of the 13th International Conference on Computational Semantics - Long Papers, pages 176– 187, Gothenburg, Sweden. Association for Computational Linguistics.
- Ting Chen, Simon Kornblith, Mohammad Norouzi, and Geoffrey E. Hinton. 2020a. A simple framework for contrastive learning of visual representations. In *Proceedings of the 37th International Conference on Machine Learning, ICML 2020, 13-18 July 2020, Virtual Event*, volume 119 of *Proceedings of Machine Learning Research*, pages 1597–1607. PMLR.

- Yen-Chun Chen, Linjie Li, Licheng Yu, Ahmed El Kholy, Faisal Ahmed, Zhe Gan, Yu Cheng, and Jingjing Liu. 2020b. Uniter: Universal image-text representation learning. In *European conference on computer vision*, pages 104–120. Springer.
- Grzegorz Chrupała, Lieke Gelderloos, and Afra Alishahi. 2017. Representations of language in a model of visually grounded speech signal. In Proceedings of the 55th Annual Meeting of the Association for Computational Linguistics (Volume 1: Long Papers), pages 613–622, Vancouver, Canada. Association for Computational Linguistics.
- Simon De Deyne, Danielle J Navarro, Amy Perfors, Marc Brysbaert, and Gert Storms. 2019. The "small world of words" english word association norms for over 12,000 cue words. *Behavior research methods*, 51(3):987–1006.
- Ferdinand De Saussure. 1916. *Cours de linguistique générale*. Payot, Paris.
- Jia Deng, Wei Dong, Richard Socher, Li-Jia Li, Kai Li, and Fei-Fei Li. 2009. Imagenet: A large-scale hierarchical image database. In 2009 IEEE Computer Society Conference on Computer Vision and Pattern Recognition (CVPR 2009), 20-25 June 2009, Miami, Florida, USA, pages 248–255. IEEE Computer Society.
- Jacob Devlin, Ming-Wei Chang, Kenton Lee, and Kristina Toutanova. 2019. BERT: Pre-training of deep bidirectional transformers for language understanding. In Proceedings of the 2019 Conference of the North American Chapter of the Association for Computational Linguistics: Human Language Technologies, Volume 1 (Long and Short Papers), pages 4171–4186, Minneapolis, Minnesota. Association for Computational Linguistics.
- Loekie Elbers and Anita van Loon-Vervoorn. 1999. Lexical relationships in children who are blind. *Journal of Visual Impairment & Blindness*, 93(7):419–421.
- Susan M Ervin. 1961. Changes with age in the verbal determinants of word-association. *The American journal of psychology*, 74(3):361–372.
- Cynthia Fisher, D.geoffrey Hall, Susan Rakowitz, and Lila Gleitman. 1994. When it is better to receive than to give: Syntactic and conceptual constraints on vocabulary growth. *Lingua*, 92:333–375.
- Trevor Fountain and Mirella Lapata. 2010. Meaning representation in natural language categorization. In *Proceedings of the 32nd annual conference of the Cognitive Science Society*, pages 1916–1921.
- Michael C. Frank, Noah D. Goodman, and Joshua B. Tenenbaum. 2007. A bayesian framework for crosssituational word-learning. In Advances in Neural Information Processing Systems 20, Proceedings of the Twenty-First Annual Conference on Neural Information Processing Systems, Vancouver, British

Columbia, Canada, December 3-6, 2007, pages 457–464. Curran Associates, Inc.

- Lea Frermann and Mirella Lapata. 2016. Incremental bayesian category learning from natural language. *Cognitive Science*, 40(6):1333–1381.
- Jill Gilkerson, Jeffrey A Richards, Steven F Warren, Judith K Montgomery, Charles R Greenwood, D Kimbrough Oller, John HL Hansen, and Terrance D Paul. 2017. Mapping the early language environment using all-day recordings and automated analysis. American journal of speech-language pathology, 26(2):248–265.
- Lila Gleitman. 1990. The structural sources of verb meanings. *Language Acquisition*, 1(1):3–55.
- Kaiming He, Xiangyu Zhang, Shaoqing Ren, and Jian Sun. 2016. Deep residual learning for image recognition. In 2016 IEEE Conference on Computer Vision and Pattern Recognition, CVPR 2016, Las Vegas, NV, USA, June 27-30, 2016, pages 770–778. IEEE Computer Society.
- Matthew Honnibal and Ines Montani. 2017. spacy 2: Natural language understanding with bloom embeddings, convolutional neural networks and incremental parsing. *To appear*, 7(1):411–420.
- Philip A. Huebner, Elior Sulem, Fisher Cynthia, and Dan Roth. 2021. BabyBERTa: Learning more grammar with small-scale child-directed language. In Proceedings of the 25th Conference on Computational Natural Language Learning, pages 624–646, Online. Association for Computational Linguistics.
- Armand Joulin, Edouard Grave, Piotr Bojanowski, and Tomas Mikolov. 2017. Bag of tricks for efficient text classification. In Proceedings of the 15th Conference of the European Chapter of the Association for Computational Linguistics: Volume 2, Short Papers, pages 427–431, Valencia, Spain. Association for Computational Linguistics.
- Ákos Kádár, Afra Alishahi, and Grzegorz Chrupała. 2015. Learning word meanings from images of natural scenes. *Traitement Automatique des Langues*.
- Ranjay Krishna, Yuke Zhu, Oliver Groth, Justin Johnson, Kenji Hata, Joshua Kravitz, Stephanie Chen, Yannis Kalantidis, Li-Jia Li, David A. Shamma, Michael S. Bernstein, and Li Fei-Fei. 2017. Visual genome: Connecting language and vision using crowdsourced dense image annotations. *International Journal of Computer Vision*, 123(1):32–73.
- Tsung-Yi Lin, Michael Maire, Serge Belongie, James Hays, Pietro Perona, Deva Ramanan, Piotr Dollár, and C. Lawrence Zitnick. 2014. Microsoft coco: Common objects in context. Computer Vision – ECCV 2014 Lecture Notes in Computer Science, page 740–755.
- Alexander H. Liu, SouYoung Jin, Cheng-I Jeff Lai, Andrew Rouditchenko, Aude Oliva, and James Glass. 2021. Cross-modal discrete representation learning.

- Yinhan Liu, Myle Ott, Naman Goyal, Jingfei Du, Mandar Joshi, Danqi Chen, Omer Levy, Mike Lewis, Luke Zettlemoyer, and Veselin Stoyanov. 2019. Roberta: A robustly optimized bert pretraining approach. ArXiv preprint, abs/1907.11692.
- Jiasen Lu, Dhruv Batra, Devi Parikh, and Stefan Lee. 2019. Vilbert: Pretraining task-agnostic visiolinguistic representations for vision-and-language tasks. In Advances in Neural Information Processing Systems 32: Annual Conference on Neural Information Processing Systems 2019, NeurIPS 2019, December 8-14, 2019, Vancouver, BC, Canada, pages 13–23.
- Nawoja Mikolajczak-Matyja. 2015. The associative structure of the mental lexicon: hierarchical semantic relations in the minds of blind and sighted language users. *Psychology of Language and Communication*, 19(1):1.
- Tomas Mikolov, Kai Chen, Greg Corrado, and Jeffrey Dean. 2013. Efficient estimation of word representations in vector space. *arXiv preprint arXiv:1301.3781*.
- Margaret Mitchell, Simone Wu, Andrew Zaldivar, Parker Barnes, Lucy Vasserman, Ben Hutchinson, Elena Spitzer, Inioluwa Deborah Raji, and Timnit Gebru. 2019. Model cards for model reporting. In Proceedings of the conference on fairness, accountability, and transparency, pages 220–229.
- Mitja Nikolaus and Abdellah Fourtassi. 2021. Evaluating the acquisition of semantic knowledge from cross-situational learning in artificial neural networks. In *Proceedings of the Workshop on Cognitive Modeling and Computational Linguistics*, pages 200–210, Online. Association for Computational Linguistics.
- Alexander Ororbia, Ankur Mali, Matthew Kelly, and David Reitter. 2019. Like a baby: Visually situated neural language acquisition. In *Proceedings of the* 57th Annual Meeting of the Association for Computational Linguistics, pages 5127–5136, Florence, Italy. Association for Computational Linguistics.
- Alec Radford, Jong Wook Kim, Chris Hallacy, Aditya Ramesh, Gabriel Goh, Sandhini Agarwal, Girish Sastry, Amanda Askell, Pamela Mishkin, Jack Clark, Gretchen Krueger, and Ilya Sutskever. 2021. Learning transferable visual models from natural language supervision. In *Proceedings of the 38th International Conference on Machine Learning, ICML* 2021, 18-24 July 2021, Virtual Event, volume 139 of *Proceedings of Machine Learning Research*, pages 8748–8763. PMLR.
- Deb K Roy and Alex P Pentland. 2002. Learning words from sights and sounds: A computational model. *Cognitive science*, 26(1):113–146.
- Ava Santos, Sergio E. Chaigneau, W. Kyle Simmons, and Lawrence W. Barsalou. 2011. Property generation reflects word association and situated simulation. *Language and Cognition*, 3(1):83–119.

- Carina Silberer and Mirella Lapata. 2014. Learning grounded meaning representations with autoencoders. In *Proceedings of the 52nd Annual Meeting of the Association for Computational Linguistics (Volume 1: Long Papers)*, pages 721–732, Baltimore, Maryland. Association for Computational Linguistics.
- Vladimir M Sloutsky, Hyungwook Yim, Xin Yao, and Simon Dennis. 2017. An associative account of the development of word learning. *Cognitive Psychology*, 97:1–30.
- Suzy J. Styles and Kim Plunkett. 2009. How do infants build a semantic system? *Language and Cognition*, 1(1):1–24.
- Jessica Sullivan, Michelle Mei, Andrew Perfors, Erica Wojcik, and Michael C. Frank. 2021. Saycam: A large, longitudinal audiovisual dataset recorded from the infant's perspective. *Open Mind : Discoveries in Cognitive Science*, 5:20 – 29.
- Michael Tomasello, Randi Strosberg, and Nameera Akhtar. 1996. Eighteen-month-old children learn words in non-ostensive contexts. *Journal of child language*, 23(1):157–176.
- Peter Turney, Yair Neuman, Dan Assaf, and Yohai Cohen. 2011. Literal and metaphorical sense identification through concrete and abstract context. In Proceedings of the 2011 Conference on Empirical Methods in Natural Language Processing, pages 680–690, Edinburgh, Scotland, UK. Association for Computational Linguistics.
- Jieyu Zhao, Tianlu Wang, Mark Yatskar, Vicente Ordonez, and Kai-Wei Chang. 2017. Men also like shopping: Reducing gender bias amplification using corpus-level constraints. In Proceedings of the 2017 Conference on Empirical Methods in Natural Language Processing, pages 2979–2989, Copenhagen, Denmark. Association for Computational Linguistics.
- Bolei Zhou, Aditya Khosla, Àgata Lapedriza, Aude Oliva, and Antonio Torralba. 2016. Learning deep features for discriminative localization. In 2016 IEEE Conference on Computer Vision and Pattern Recognition, CVPR 2016, Las Vegas, NV, USA, June 27-30, 2016, pages 2921–2929. IEEE Computer Society.
- Chong Zhou, Chen Change Loy, and Bo Dai. 2021. Denseclip: Extract free dense labels from clip. *ArXiv preprint*, abs/2112.01071.

A Appendix

A.1 Implementation details

A.1.1 Training

For the visual encoder, we used the ResNet50 implementation from the torchvision package with ADAM optimizer and a learning rate of 10^{-4} .

A.1.2 Semantic Word Categorization

For clustering of word embeddings, we use the K-Means implementation in scikit-learn. We use the word2vec google-news-300 model from the gensim package, the $BERT_{BASE}$ model from the transformers library and CLIP's official implementation.

A.1.3 Concreteness Estimation

Supervised model. For the implementation of the supervised model described by (Charbonnier and Wartena, 2019) we used 3 feature types. For POS tag, we used the WordNet module from the NLTK package to find, for each word, the number of synsets in each of the 4 possible POS tags (NOUN, VERB, ADJ, ADV), and the induced feature vector was the normalized count vector. In case no synsets were found the induced feature vector was all zeros. For suffixes, we collected the 200 most frequent suffixes of length 1 to 4 characters in the training set, and the induced feature vector was a 200-d binary vector indicating, for each suffix, if it occurs in the current word. For word embeddings, we used the fastText wiki-news-300d-1M model. The final feature vector is the concatenation of all the selected feature vectors: POS+suffix for the first model (resulting a 204-d feature vector for each word), and POS+suffix+embedding for the second model (resulting a 504-d feature vector for each word).

Text-only baseline. The 20 concrete representative words were *sand*, *seagull*, *snake*, *snowsuit*, *spaghetti*, *stairs*, *strawberry*, *tiger*, *tomato*, *toothbrush*, *tractor*, *tree*, *turtle*, *umbrella*, *vase*, *water*, *comb*, *tire*, *firetruck*, *tv*.

The 20 abstract representative words were *would*, *if*, *though*, *because*, *somewhat*, *enough*, *as*, *could*, *how*, *yet*, *normal*, *ago*, *so*, *very*, *the*, *really*, *then*, *abstract*, *a*, *an*.

A.1.4 Object Localization

To extract Class Activation Mappings, we used the CAM module from the torchcam package.

A.2 Cluster lists

Following is a list of clusters created by different clustering algorithm, in a specific execution.

A.2.1 Our model

Words are sorted by P(c|w).

Cluster 1: doorknob, canary

Cluster 2: trombone, leotards, trumpet, projector, cello, harmonica, guitar

Cluster 3: train, bullet, subway, tack, bridge, trolley

Cluster 4: bus, ambulance, inn, taxi, level

Cluster 5: elephant, bear, giraffe, paintbrush, rock, fence, chain

Cluster 6: machete, porcupine, hornet, banana, gorilla, apple, turtle, turnip, peach, stick

Cluster 7: veil, shawl

Cluster 8: ashtray, mushroom, cheese, spinach, olive, tomato, shrimp, rice, pie, chicken, potato, broccoli, plate, pan, pepper, asparagus, skillet, peas, onions, tuna, salmon, cranberry, lettuce, beans, spatula, ladle, dish, crab, corn, cucumber, tray, walnut, plum, box, lobster, cherry, table, shell

Cluster 9: church, clock, skyscraper, chapel, building, brick, stone, flea

Cluster 10: airplane, helicopter, pier, gate

Cluster 11: bedroom, rocker, drapes, bed, dresser, sofa, couch, piano, curtains, cushion, lamp, chair, fan, bureau, stool, cabin, book

Cluster 12: skis, axe, sled, parka, sleigh, pants, gloves

Cluster 13: dishwasher, kettle, toaster, freezer, stove, microscope, microwave, oven, fridge, cupboard, mixer, blender, plug, mittens, grater, pot, apron, cabinet, tape, apartment

Cluster 14: missile, jet, bomb, rocket, drill

Cluster 15: bouquet, thimble, umbrella, accordion, cake, scissors, wrench, jar, pliers, candle, penguin, frog, doll, bottle, shield, pig, card

Cluster 16: zucchini, beets, cabbage, celery, cauliflower, wheelbarrow, parsley, tongs, shelves

Cluster 17: grapefruit, tangerine, colander, clamp, snail, cantaloupe, pineapple, grape, pear, lemon, eggplant, mandarin, garlic, nectarine, basket, corkscrew, pyramid, pumpkin, bin, sack, lime, cork, orange

Cluster 18: octopus, kite, crocodile, squid, balloon, butterfly, whale

Cluster 19: surfboard, swimsuit, board, rope

Cluster 20: hose, hut

Cluster 21: skateboard, pipe, saxophone, helmet, escalator, barrel, broom

Cluster 22: shotgun, seal, dolphin, car, hoe, hamster, wheel, house

Cluster 23: sailboat, canoe, swan, raft, boat, yacht, duck, willow, ship, drum

Cluster 24: tortoise, dog, cat, tiger, cheetah Cluster 25: hyena

Cluster 26: buckle, mug, ruler, envelope, bag, belt, cup, camel, pencil, spider, cart, saucer, closet, tripod, carpet

Cluster 27: crowbar, bathtub, toilet, drain, sink, faucet, marble, mirror, basement, tank, bucket, door, razor, mat

Cluster 28: toad, mouse, keyboard, key, desk, typewriter, stereo, rat, bookcase, telephone, anchor, radio

Cluster 29: buzzard, chickadee, finch, woodpecker, grasshopper, worm, sparrow, blackbird, vulture, parakeet, bluejay, hawk, robin, dagger, perch, falcon, stork, peacock, pelican, owl, crow, pigeon, seagull, flamingo, eagle, vine, birch, beaver, pheasant, raven, goose, squirrel, seaweed, ant, emu, dove, cage, crown, shovel

Cluster 30: horse, racquet, saddle, pony, buggy, bat, football, wagon, sword, donkey, ball, fox

Cluster 31: beetle

Cluster 32: zebra, ostrich, elk, deer, lion, pen, pin, rifle, bolts

Cluster 33: bracelet, fawn, slippers, socks, shoes, tap, boots, strainer, jeans, ring

Cluster 34: whistle, cathedral, wand, thermometer, peg, hook, goldfish, lantern, wall, urn, caterpillar, chandelier, robe, leopard

Cluster 35: motorcycle, bike, tractor, truck, trailer, tricycle, scooter, jeep, limousine, garage, van, tent, crane

Cluster 36: baton, revolver, violin, tie, bow, cockroach, elevator, mink, necklace, blouse, trousers, vest, scarf, skirt, gun, gown, dress, shirt, sweater, bra, cap, jacket, coat, cape

Cluster 37: bench, cannon

Cluster 38: unicycle, groundhog

Cluster 39: pistol, buffalo

Cluster 40: clam, pickle, raisin, raspberry, napkin, submarine, fork, coconut, strawberry, bread, spoon, blueberry, radish, knife, biscuit, cloak, spear, whip, avocado, carrot, cottage, turkey, bowl

Cluster 41: lamb, sheep, raccoon, cow, goat, rooster, calf, ox, hatchet, bull, moose, bison, barn, rabbit, shed, shack

Cluster 42: screwdriver, pajamas, comb, hammer, brush, alligator

A.2.2 word2vec

Cluster 1: leopard, hyena, crocodile, canary, lion **Cluster 2**: lobster, tuna, clam, octopus, whale, squid, shrimp, seaweed, salmon, crab, dolphin **Cluster 3**: mat, cage **Cluster 4**: lantern, chandelier, candle, tripod, projector, lamp

Cluster 5: sailboat, submarine, raft, yacht, canoe, boat, pier, ship

Cluster 6: avocado, walnut, pineapple, grapefruit, coconut, olive, lime, lemon

Cluster 7: mittens, doll, slippers, pajamas, neck-lace, socks

Cluster 8: rock, cottage, tent, gate, house, brick, pyramid, rocker, door, bluejay, shed, bench, skyscraper, bolts, hut, mirror, key, building, barrel, tape, inn, apartment, cabinet, book, marble, drum, shack, umbrella, crane, bureau, garage, shell, basement, fan, cathedral, fence, chapel, stone, drill, telephone, comb, radio, shield, church, anchor, microscope, clock, level, board, football, chain, cabin, wall, barn, bridge

Cluster 9: elk, bison, pheasant, beaver, deer, moose, goose

Cluster 10: pig, cow, sheep, goat, ostrich, emu, calf, buffalo, bull

Cluster 11: elevator, train, whistle, limousine, escalator, subway, bus, taxi, trolley

Cluster 12: groundhog, parakeet, fawn, tortoise, goldfish, porcupine, fox, cheetah, gorilla, flea, rabbit, mink, peacock, rooster, mouse, duck, turtle, squirrel, dog, bear, alligator, rat, raccoon, cat, flamingo, tiger, hamster, penguin

Cluster 13: razor, pliers, scissors, crowbar, knife, screwdriver, machete

Cluster 14: keyboard, violin, trumpet, piano, saxophone, guitar, cello, accordion, trombone, harmonica

Cluster 15: rocket, helicopter, jet, bomb, missile, ambulance, airplane

Cluster 16: jeans, leotards, boots, blouse, skirt, bracelet, shirt, swimsuit, shoes, trousers, dress, pants, sweater, bra

Cluster 17: cauliflower, spinach, cabbage, broccoli, peas, garlic, radish, lettuce, eggplant, cucumber, onions, zucchini, parsley, celery, beans, asparagus, beets

Cluster 18: sofa, drapes, typewriter, napkin, toilet, chair, bathtub, bedroom, bed, doorknob, stool, desk, carpet, table, dresser, couch, stereo, curtains **Cluster 19**: strainer, colander

Cluster 20: kite, balloon, willow

Cluster 21: corn, pickle, bread, turkey, biscuit, dish, cheese, cake, lamb, pepper, pie, rice, chicken **Cluster 22**: frog, spider, toad, ant, worm, cockroach, snail, butterfly, beetle, hornet, grasshopper,

caterpillar

Cluster 23: cannon, bullet, gun, pistol, rifle, re-volver, shotgun

Cluster 24: bag, kettle, mug, envelope, sack, urn, basket, cup, pot, box, card, plate, jar, bucket, bouquet, bin, ashtray, tray, bottle

Cluster 25: bowl, spatula, spoon, blender, ladle, grater, tongs, pan, mixer, saucer

Cluster 26: sleigh, trailer, buggy, wheelbarrow, van, wagon, tractor, truck, cart, jeep

Cluster 27: plum, cherry, birch, cork

Cluster 28: finch, falcon, pigeon, hawk, pelican, raven, seagull, stork, buzzard, vulture, chickadee, sparrow, robin, crow, owl, woodpecker, blackbird, eagle, swan

Cluster 29: racquet, bike, skateboard, skis, unicycle, sled, scooter, motorcycle, helmet, surfboard, wheel, saddle, tricycle, car

Cluster 30: sword, ruler, dagger, spear, baton

Cluster 31: bookcase, shelves, closet, fridge, cupboard

Cluster 32: thermometer, microwave, dishwasher, toaster, skillet, stove, oven, freezer

Cluster 33: vest, coat, jacket, parka, gloves

Cluster 34: plug, thimble, tap, seal, dove, sink, drain

Cluster 35: shawl, scarf, cap, cloak, veil, gown, cape, robe, wand, apron

Cluster 36: hammer, broom, shovel, pencil, hatchet, brush, paintbrush, hoe, wrench, bat, pen Cluster 37: clamp

Cluster 38: pumpkin, vine, grape, raspberry, carrot, mandarin, strawberry, pear, banana, apple, turnip, nectarine, cantaloupe, orange, mushroom, peach, cranberry, tomato, tangerine, raisin, blueberry, potato

Cluster 39: faucet, tank, pipe, hose

Cluster 40: donkey, ox, pony, horse, camel, elephant, zebra, giraffe

Cluster 41: bow, belt, tie, stick, buckle, cushion, hook, peg, perch, ring, tack, pin, ball, corkscrew, fork, whip, rope, crown

A.2.3 BERT

Cluster 1: crane, vulture, finch, pigeon, owl, sparrow, snail, octopus, bat, lobster, crab, mushroom, shrimp, shell, squid, perch, hornet, spider, worm, butterfly, turtle, toad

Cluster 2: anchor, tack, bow, raft, doll, tray, knife, jet, airplane, canoe, car, helicopter, boat, ship, napkin, book, board, card, desk, chair, bed, sword, bomb, dagger, spear, rope, bag, pencil **Cluster 3**: pheasant, woodpecker, parakeet, ostrich, caterpillar

Cluster 4: stork, fawn, hatchet, hyena, raccoon, grasshopper

Cluster 5: pliers, toaster, mittens, strainer, blender, freezer, saucer

Cluster 6: crow, eagle, raven, hawk, dove, pig, sheep, fox, dog, cat, peacock, camel, bear, elephant, deer, buffalo, rabbit, dolphin, frog, cow, elk, lion, moose, donkey, beaver, squirrel, rat, mouse, salmon, goat, calf, whale, leopard, bison, horse, bull, crocodile

Cluster 7: hook, tape, pipe, pyramid, mat, chain, drill, balloon, ball, kite, cap, ring, belt, umbrella, bin, bucket, barrel, basket, bench, gate, wheel, plug, key, stereo, mixer, baton, envelope

Cluster 8: scooter, sleigh, shawl, sled

Cluster 9: raisin, raspberry, beets

Cluster 10: birch, grape, pear, plum, apple, cherry, orange, tomato, peach, lemon, peas, beans, pepper, carrot, lime, rice, potato, olive, garlic, corn, walnut, strawberry, cheese, coconut, mandarin, cabbage, banana, vine, willow, onions

Cluster 11: pelican, chickadee, porcupine, cucumber, cockroach, tortoise

Cluster 12: trailer, hose, saddle, tractor, ambulance, wagon, taxi, bus, submarine, subway, train, elevator, limousine, bike, trolley, motorcycle, jeep, truck, yacht, tank, sofa, rocket, missile, cart, helmet **Cluster 13**: skillet, ladle

Cluster 14: level, building, bridge, pier, house, cabin, shield, lantern, marble, sink, apartment, hut, basement, wall, cottage, box, rock, door, table, cage, fence, brick, lamp, telephone, drain, shed, garage, stone, skyscraper, barn, church, cathedral, chapel

Cluster 15: buggy

Cluster 16: revolver, rifle, pistol, shotgun, cannon, gun, bullet

Cluster 17: seagull, sailboat, seaweed

Cluster 18: urn

Cluster 19: wheelbarrow, doorknob

Cluster 20: ruler, shovel, stove, keyboard, microscope, colander, cupboard, bowl, dish, skis, tie, pie, bread, cake, toilet, stool, cushion, mirror, tap, cabinet, carpet, fork, comb, apron

Cluster 21: skateboard, surfboard, swimsuit

Cluster 22: bluejay, blackbird, nectarine, grapefruit, tangerine, eggplant, asparagus, cauliflower, pineapple, cranberry, blueberry, goldfish, groundhog, mink, broccoli Cluster 23: flamingo, hoe, racquet, parka

Cluster 24: violin, accordion, piano, cello, guitar, trombone, harmonica, trumpet, saxophone

Cluster 25: chandelier

Cluster 26: buzzard

Cluster 27: hamster

Cluster 28: gown, robe, bra, scarf, sweater, shirt, jacket, skirt, coat, dress, necklace, bouquet, blouse **Cluster 29**: parsley, biscuit, celery

Cluster 30: goose, duck, falcon, rooster, canary, turkey, swan, gorilla, penguin, tiger, zebra, fan, pajamas, pants, jeans, van, pumpkin, tuna, chicken, rocker, lamb, ox, pony, ant, flea, beetle, cape, alligator

Cluster 31: thermometer

Cluster 32: machete

Cluster 33: cheetah, giraffe

Cluster 34: wrench, corkscrew, screwdriver, escalator, tongs

Cluster 35: thimble, tricycle, unicycle, tripod

Cluster 36: avocado, lettuce

Cluster 37: robin, hammer, pin, pen, bolts, scissors, brush, microwave, fridge, oven, drum, bedroom, curtains, peg, football, wand, mug, pot, shoes, trousers, vest, cloak, socks, boots, tent, inn, gloves, razor, bracelet, crown, buckle, shack, bottle, sack, plate, broom, candle, cork, dresser, couch, bureau, seal, whip, cup, clock, radio, closet, jar, shelves, kettle, pan, stick, spoon, veil, whistle

Cluster 38: crowbar, emu, clam, drapes, zucchini, radish, turnip, clamp, projector, bookcase, spatula, grater, spinach, pickle

Cluster 39: paintbrush, typewriter

Cluster 40: cantaloupe, leotards

Cluster 41: dishwasher, faucet, slippers, ashtray, bathtub

A.2.4 CLIP

Cluster 1: mittens, doll, rabbit, mouse, squirrel, rat, cat, hamster

Cluster 2: plug, lantern, kettle, mug, thimble, urn, cup, candle, pot, blender, jar, book, bucket, toaster, bin, bottle, cage, lamp

Cluster 3: mirror, ashtray, table, tray, mat

Cluster 4: chandelier, bracelet, basket, unicycle, bolts, cap, barrel, tape, drum, umbrella, shell, necklace, stool, bouquet, ring, fan, tack, drill, telephone, wheel, saddle, microscope, clock, whip, chain, rope, crown, hose

Cluster 5: bow, broom, shovel, spatula, spoon, ladle, tongs, crowbar, spear, fork

Cluster 6: keyboard, typewriter, raft, piano, escalator, comb, sink, drain, accordion

Cluster 7: pumpkin, bread, biscuit, worm, carrot, cheese, orange, tangerine

Cluster 8: trailer, rocker, bike, gun, box, train, motorcycle, projector, van, tractor, radio, bus, truck, mixer, taxi, tank, car, ambulance, jeep

Cluster 9: jeans, leotards, bag, blouse, skirt, sack, tie, shirt, swimsuit, trousers, pajamas, socks, dress, carpet, veil, gown, pants, sweater, curtains, apron

Cluster 10: peacock, raven, robin, crow, blackbird **Cluster 11**: elk, fawn, bison, cheetah, leopard, deer, emu, hyena, moose, zebra, giraffe

Cluster 12: donkey, ox, cow, pony, horse, camel, sheep, goat, lamb, calf, buffalo, bull

Cluster 13: thermometer, bullet, stick, tripod, pencil, ruler, peg, brush, paintbrush, hoe, pin, screwdriver, baton, wand, pen

Cluster 14: pepper, beans

Cluster 15: racquet, skateboard, skis, scooter, doorknob, surfboard, guitar, board

Cluster 16: plum, vine, grape, raspberry, cherry, olive, cranberry, raisin, blueberry

Cluster 17: pig, groundhog, porcupine, fox, seal, gorilla, beaver, whale, dog, bear, elephant, raccoon, salmon, lion, tiger

Cluster 18: violin, trumpet, saxophone, cello, trombone, harmonica

Cluster 19: parakeet, bluejay, finch, mink, dove, perch, birch, canary, bat, chickadee, sparrow, wood-pecker

Cluster 20: sleigh, cannon, buggy, sled, canoe, wheelbarrow, limousine, wagon, tricycle, cart, trolley

Cluster 21: shed, elevator, garage, basement, barn **Cluster 22**: avocado, walnut, pineapple, grapefruit, coconut, marble, strawberry, pear, apple, lime, nectarine, cantaloupe, peach, willow, tomato, lemon, potato

Cluster 23: crane, ostrich, pelican, stork, flamingo **Cluster 24**: rock, boots, brick, slippers, shoes, helmet, stone, ball, bomb, balloon, football, bra

Cluster 25: flea

Cluster 26: radish, turnip, parsley, beets

Cluster 27: bookcase, shelves, cabinet, bureau, closet, desk, dresser, fridge, freezer, stereo, cupboard

Cluster 28: cottage, tent, house, pyramid, door, skyscraper, card, hut, bedroom, building, inn, apartment, shack, cathedral, chapel, church, level, cabin, wall

Cluster 29: lobster, spider, octopus, ant, squid, shrimp, cockroach, beetle, hornet, crab, grasshopper

Cluster 30: tuna, tortoise, frog, goldfish, toad, clam, turtle, mandarin, snail, butterfly, alligator, crocodile, mushroom, dolphin

Cluster 31: sailboat, submarine, yacht, boat, rocket, helicopter, jet, missile, ship, airplane

Cluster 32: envelope, bowl, napkin, toilet, bathtub, microwave, plate, dishwasher, dish, cake, skillet, stove, pan, shield, pie, oven, rice, saucer

Cluster 33: shawl, vest, scarf, coat, drapes, cloak, jacket, parka, cape, robe

Cluster 34: hammer, belt, razor, sword, pliers, tap, key, hatchet, buckle, hook, whistle, pistol, rifle, revolver, kite, faucet, clamp, scissors, wrench, gloves, dagger, knife, anchor, corkscrew, shotgun, machete, pipe, cork

Cluster 35: cauliflower, cabbage, garlic, onions

Cluster 36: turkey, pheasant, falcon, pigeon, hawk, rooster, duck, seagull, buzzard, vulture, chicken, owl, goose, eagle, penguin, swan

Cluster 37: gate, pier, fence, subway, bridge

Cluster 38: spinach, broccoli, lettuce, seaweed

Cluster 39: sofa, bench, chair, bed, cushion, couch Cluster 40: corn, pickle, peas, eggplant, cucumber, banana, zucchini, celery, asparagus, caterpillar Cluster 41: strainer, grater, colander

A.2.5 Text-only

Cluster 1: saxophone, buckle, broom, shotgun, hatchet

Cluster 2: grape, pepper, potato, lettuce

Cluster 3: pipe, racquet, skateboard, tricycle, skis, barrel, board, helmet

Cluster 4: emu, mug, cup

Cluster 5: eagle, ostrich, thermometer, owl, elephant, octopus, accordion, apple, orange, jet, airplane, apartment, umbrella, ox, escalator

Cluster 6: surfboard, pajamas, swimsuit

Cluster 7: falcon, crow, pigeon, bluejay, raven, hawk, tack, snail, blackbird, mat, peg, tray, cloak, submarine, limousine, belt, radish, lobster, biscuit, coconut, turnip, napkin, stool, sofa, cushion, couch, bench, table, squirrel, perch, seal, vine, pan, saucer, envelope, carpet

Cluster 8: cantaloupe, zucchini, parsley, eggplant, pineapple, beets, garlic, cranberry, mandarin, celery

Cluster 9: hammer, shovel, crowbar, screwdriver, dolphin, drill, hose, bat, wand, rifle, sword, bomb, cockroach, clamp, gun

Cluster 10: wrench, thimble, scissors, pliers, nectarine, spear

Cluster 11: robin, level, pier, trailer, shield, tractor, ambulance, taxi, bus, bike, trolley, car, motorcycle, jeep, truck, inn, beetle, garage

Cluster 12: bolts

Cluster 13: flamingo, wheelbarrow, machete, porcupine, harmonica, hut, tuna, bin, goldfish, hyena, ant, willow, bouquet, strainer, missile, tongs

Cluster 14: birch, vulture, finch, pin, pen, brush, sheep, bear, deer, buffalo, zebra, elk, pyramid, cabin, basement, cage, lamb, calf, bison, giraffe, flea, grasshopper, barn

Cluster 15: pheasant, dove, ruler, paintbrush, fan, chandelier, piano, drum, cherry, drapes, bedroom, curtains, razor, peach, dresser, bureau, rocker, lamp, radio, telephone, closet, bookcase, shelves, grater, comb

Cluster 16: frog, keyboard, desk, mouse, key

Cluster 17: asparagus, cauliflower, lemon, peas, beans, rice, corn, chicken, shrimp, cabbage, salmon, broccoli

Cluster 18: goose, duck, seagull, woodpecker, swan, anchor, fox, sparrow, moose, sailboat, boat, ship, yacht, urn, gate, rocket, cannon, cathedral Cluster 19: raccoon

Cluster 20: crane, rooster, stork, parakeet, pelican, hook, hoe, pig, cheetah, gorilla, dog, peacock, camel, rabbit, penguin, cow, lion, donkey, fridge, toaster, guitar, trombone, building, bridge, house, chain, lantern, football, raft, scooter, balloon, ball, kite, doll, robe, bra, scarf, socks, van, canoe, helicopter, tent, necklace, bracelet, ring, crown, carrot, banana, shack, wall, bottle, bucket, sack, tank, box, basket, rock, door, book, card, candle, cork, chair, bed, fence, brick, rat, goat, pony, whale, leopard, bull, mink, spider, worm, tap, rope, wheel, clock, projector, blender, tripod, drain, typewriter, mixer, cart, jar, shed, bag, freezer, sled, stone, stick, spatula, ladle, butterfly, alligator, turtle, skyscraper, church

Cluster 21: ashtray

Cluster 22: revolver

Cluster 23: mittens, tomato, olive, mushroom, cheese, crocodile, spinach, onions

Cluster 24: chapel

Cluster 25: clam

Cluster 26: baton

Cluster 27: canary, cat, fawn, tiger, shoes, slippers,

hamster, beaver, groundhog

Cluster 28: unicycle

Cluster 29: subway, train, bullet

Cluster 30: turkey, violin, cello, bow, cap, gown, trousers, parka, sweater, shirt, jacket, skirt, pants, shawl, coat, vest, jeans, dress, boots, elevator, gloves, tie, pistol, blouse, apron, veil, cape

Cluster 31: pear, raisin, cucumber, avocado, hornet, plug

Cluster 32: tape, grapefruit, tangerine, plum, raspberry, microscope, colander, bowl, knife, dish, pumpkin, crab, lime, pie, walnut, strawberry, bread, cake, blueberry, cottage, plate, shell, squid, caterpillar, seaweed, whip, pencil, fork, spoon, pickle **Cluster 33**: toad

Cluster 34: saddle, wagon, buggy, sleigh, horse

Cluster 35: corkscrew, microwave, stove, oven, pot, stereo, skillet, kettle

Cluster 36: doorknob, marble, dishwasher, faucet, cupboard, sink, toilet, mirror, bathtub, cabinet

Cluster 37: leotards

Cluster 38: buzzard, chickadee

Cluster 39: trumpet

Cluster 40: whistle

Cluster 41: dagger, tortoise