What Makes Data-to-Text Generation Hard for Pretrained Language Models?

Moniba Keymanesh^{1*} Adrian Benton^{1†} Mark Dredze^{1,2}

¹ Bloomberg, New York, NY USA

² Computer Science, Johns Hopkins University, Baltimore, MD USA

mkeymanesh10bloomberg.net, adbenton0google.com, mdredze0cs.jhu.edu

Abstract

Expressing natural language descriptions of structured facts or relations - data-to-text generation (D2T) - increases the accessibility of structured knowledge repositories. Previous work (Nan et al., 2020) shows that pre-trained language models (PLMs) perform remarkably well on this task after fine-tuning on a significant amount of task-specific training data. On the other hand, while auto-regressive PLMs can generalize from a few task examples, their efficacy at D2T is largely unexplored. Furthermore, we have an incomplete understanding of the limits of PLMs on D2T. In this work, we conduct an empirical study of both finetuned and auto-regressive PLMs on the DART multi-domain D2T dataset. We consider their performance as a function of the amount of task-specific data and how the data is incorporated into the models: zero and few-shot learning, and fine-tuning of model weights. In addition, we probe the limits of PLMs by measuring performance on subsets of the evaluation data: novel predicates and abstractive test examples. To improve the performance on these subsets, we investigate two techniques: providing predicate descriptions in the context and re-ranking generated candidates by information reflected in the source. Finally, we conduct a human evaluation of model errors and show that D2T generation tasks would benefit from datasets with more careful manual curation.

1 Introduction

Structured data repositories, or knowledge bases, contain a wealth of information organized to facilitate automated access and analysis. Automated data-to-text (D2T) generation systems can transform and organize this knowledge into natural language text snippets that enable broader access (Gatt and Krahmer, 2018). These systems take as input a set of relations, where each relation is a (subject, predicate, object) triple. Applications of this technology include story or dialogue generation (Moon et al., 2019), open-domain question-answering (Ma et al., 2021; Fan et al., 2019), and text summarization (Wiseman et al., 2017). Domains span journalism (Leppänen et al., 2017), weather (Ramos-Soto et al., 2014; Mei et al., 2015), finance, sports (Plachouras et al., 2016; Chen and Mooney, 2008; van der Lee et al., 2017), and summarizing patient medical histories (Portet et al., 2009).

Historically, D2T systems included pipeline approaches with customized models (Gardent et al., 2017), but have now shifted to pretrained Transformer-based language models (PLMs) (Devlin et al., 2018; Liu et al., 2019; Radford et al., 2019). Recent examples include Mager et al. (2020) and Kale and Rastogi (2020), who use models like GPT-2 (Radford et al., 2019) and T5 (Raffel et al., 2019) to generate natural language descriptions for relations. To support these types of systems, Nan et al. (2020) introduced DART, a large open-domain data-to-text generation corpus. Models trained on DART, both larger and more diverse than previous corpora, improve the performance of BART (Lewis et al., 2019) and T5 on the standard WebNLG challenge (Gardent et al., 2017). This approach requires a PLM to be fine-tuned on a task-specific in-domain dataset (Howard and Ruder, 2018; See et al., 2019; Keskar et al., 2019). The promising results achieved by fine-tuning on DART belie the reality – in spite of DART's aspirations, most domains and relations that one could express fail to appear in DART.

A variety of methods have emerged within PLM research to address domain or task adaptation. For example, auto-regressive models, like GPT, have demonstrated improved performance on a wide range of tasks via few-shot learning from a handful of examples (Chen et al., 2019). Other strategies, such as prompt tuning (Lester et al., 2021), can adapt PLMs to specific down-stream tasks by up-

^{*}Work done during an internship at Bloomberg.

[†]Now at Google Research.

dating only a small subset of model parameters.

While great progress has been made in utilizing PLMs for D2T generation, the path forward is unclear, as we have an incomplete understanding as to which examples they fall short on and the quantity of training resources they need to achieve acceptable performance. More specifically, it is not clear which classes of D2T examples are challenging for these models. In addition, we do not fully understand what classes of errors PLMs are prone to and how the adaptation mechanism (e.g., k-shot learning, fine-tuning) affects the prevalence of these errors.

In this work, we conduct an evaluation of PLMs for D2T generation, focusing on two classes of challenging examples: examples with novel (*unseen*) relations (*predicates*) and examples where the source and target sequences are lexically very different (not amenable to purely extractive D2T systems). We consider how GPT-2, adapted with few-shot learning, prompt tuning, and the addition of predicate descriptions, performs on these example classes as compared to a state-of-the-art fine-tuned T5. We show that while GPT-2 performs poorly on DART in the 0-shot setting, its performance can be drastically improved by employing the above techniques. We make the following contributions:

- We evaluate GPT2-XL and fine-tuned T5 for D2T generation. While the 0-shot GPT model performs poorly, we evaluate several strategies to improve performance, including fewshot learning and prompt tuning. Both provide significant improvements on the DART dataset.
- We compare model performance on two classes of difficult examples: examples with unseen predicates, and abstractive examples (examples where source and target sequences are lexically dissimilar). We investigate whether including predicate descriptions in the prompt can improve the ability of PLMs on these classes.
- We conduct a human evaluation of PLMs to quantify the prevalence of hallucination and missing information in generations as a function of the model adaptation technique. We find that a re-ranking strategy for few-shot GPT2-XL, despite having little effect on automatic metrics like BLEU, reduces the inci-

dence of missing information, without requiring additional training data.

Finally, we provide recommendations for future model and dataset research in D2T generation.

2 Background and Related Work

In the task of data-to-text generation, we are provided a set of triples that include a predicate, subject, and object. The system then produces a text snippet expressing the predicate in natural language. Figure 2 shows examples of predicates about sports. The system can be given a set of triples with related predicates (e.g., CLUB, LEAGUE, FORMER_TEAM) and must generate text that expresses the facts encoded by these relations. The resulting text is typically evaluated by comparison to a set of reference texts, which represent various ways of expressing this triple set.

Variations in the formulation of this task depend on the structure of the relations (e.g., tables, triples), the domain of the task (single or open domain), and the source of the data (manually created, automatically derived).

Harkous et al. (2020) follow a generate-and-rerank paradigm to improve the semantic fidelity of the generated text by fine-tuned GPT-2 model. More recently, Ribeiro et al. (2020) propose a new task-adaptive pretraining strategy to adapt BART (Lewis et al., 2019) and T5 (Raffel et al., 2019) models for data-to-text generation. They show that adding an intermediate task-adaptive pretraining step between the task-independent pretraining and fine-tuning further improves the performance of these models on data-to-text generation.

Despite the progress of these models, it is not clear which types of D2T examples are most challenging for PLMs or what errors are prevalent in generations. Futhermore, how does PLM adaptation (tuning/prompting) interact with the occurrence of these errors. On the other hand, D2T datasets are not readily available in many domains. Weakly supervised annotation methods (e.g., based on identifying sentences in a corpus that are likely to express a data record) require significant manual effort and often result in annotations with low fidelity between data records and the corresponding textual expression (Mintz et al., 2009). Training NLG models on such data can result in generations with missing information or hallucination (Dušek et al., 2019; Dziri et al., 2022a,b). These issues render the path forward for D2T generation research

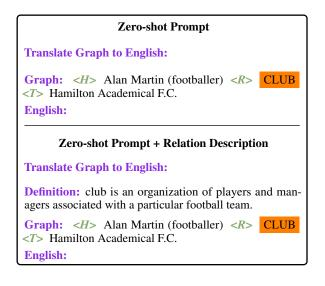


Figure 1: A customized 0-shot prompt for GPT

unclear.

3 Model Adaptation

As a supervised task, D2T generation systems rely on previously observed examples to learn the correct generation or level of required "re-writing" for a predicate. On the other hand, large autoregressive PLMs (such as GPT2-XL) are able to perform D2T generation without any explicit finetuning at all. However, their efficacy on D2T and potential shortcomings are largely unexplored. How well do PLMs perform on relations with a novel predicate? Do PLMs overly rely on copying verbatim from the input or are they capable of abstraction when required? What classes of errors are prevalent in the generations and how do they interact with the choice of adaptation mechanism? Our focus is on the analysis of PLMs for D2T generation.

We study this problem using two types of PLMs: auto-regressive models like GPT-2 and "supervised" models like T5 (Raffel et al., 2019). While prior work has demonstrated that T5 achieves state-ofthe-art results on D2T, these "supervised" models¹ expect task-specific training data, whereas generative PLMs excel at adapting to new tasks. Since auto-regressive models have not been fully benchmarked for D2T, we will evaluate them in multiple settings and compare to T5. For both, we will explore the effect of varying training size and their pathological behaviors.

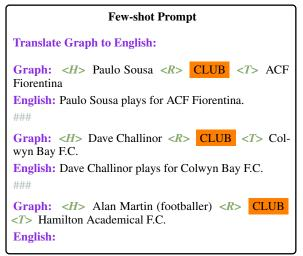


Figure 2: A customized 3-shot prompt for GPT

While PLMs can be fine-tuned, their increasing size and training requirements disfavors this approach. Instead, current work assumes a single PLM capable of performing multiple downstream tasks (Lester et al., 2021). We adopt GPT2-XL, a decoder-only Transformer (Vaswani et al., 2017) with 1.5B parameters pre-trained for language modeling (Radford et al., 2019).² We utilize GPT2-XL as a D2T generation model by varying the amount of supervised information available. Instead of fine-tuning GPT2-XL, we investigate both few-shot learning (Radford et al., 2019), which is better suited to settings where little training data is available, and prompt tuning, which enables us to tractably update a subset of model weights in spite of GPT2-XL's large parameter count.

3.1 0-shot Setting

We start by evaluating GPT2-XL in the 0-shot setting, an especially challenging setting due to a lack of coverage in the training data of pairings between structured records and unstructured text (Gong et al., 2020). Ribeiro et al. (2020) handled this by including an additional pretraining step. Our focus is on an off-the-shelf GPT2-XL model. We format the input data using the D2T generation infix and prefix formatting of Ribeiro et al. (2020) (example in Figure 1). We provide no additional context or task-specific training.

¹We note that new findings (Sanh et al., 2021) has demonstrated T5 can handle 0-shot task adaptation with the right prompts; this is an evolving research area.

²WebText (the training dataset) includes the content of more than 8 million documents with outbound links from Reddit, a social media platform. Wikipedia (the main data source for DART) is excluded.

3.2 Few-shot Setting

We next consider a few-shot setting by augmenting the format of the 0-shot input with reference generations from the training corpus. We evaluate GPT2-XL under the 3-shot learning setting (example in Figure 2). For predicates "seen" in the training set, we select three shots with the same predicate uniformly at random from the training set. For "unseen" predicates – predicates not covered in the training set – we randomly select any three examples. Previous work has found that careful shot selection based on input text similarity can be beneficial (Liu et al., 2021a). However, it's less clear how this would apply to unseen predicates. We leave this for future work.

3.3 Prompt Tuning

The expected task for a PLM is indicated by the choice of prompt; ours (Figure 1) follows prior work (Ribeiro et al., 2020; Nan et al., 2020). The prompt includes a prefix ("Graph") and an infix token ("English") that indicate the start of the input and the start of the expected output. Autoregressive language models are sensitive to the choice of prompt, and significant effort is needed to craft effective prompts (Liu et al., 2021b).

Lester et al. (2021) proposed an alternate method: prompt tuning. Instead of using discrete prompt tokens, they use "soft-prompts" which are pseudo-token embeddings that are learned during fine-tuning, with all other model parameters held fixed. We follow previous work (Lester et al., 2021; Chowdhury et al., 2022) and use a generic sequence of tokens to denote the prompt prefix $p_{1:s} =$ $(p_1, p_2, ..., p_s)$ and infix $q_{1:t} = (q_1, q_2, ..., q_t)$. The PLM is provided the input sequence $p_{1:s} <H>x_1$ $<R>x_2 <T>x_3 q_{1:t}$, where x_1, x_2 and x_3 are head, predicate (relation), and tail strings from the example.

The objective during prompt tuning is to maximize the probability of output sequence $y_{1:m}$ given input data record, prefix $p_{1:s}$, and infix $q_{1:t}$. During training, however, only the embedding of the prompt tokens can be updated. Unlike fine-tuning which updates all model parameters on the target task, prompt tuning tunes a small number of parameters (less than 0.01% of all parameters) while keeping most of the language model fixed. While this requires the use of the full training set, as opposed to few-shot learning, it illuminates the abilities of GPT2-XL given access to such data.

3.4 Domain Knowledge

We explore another way of improving model performance for novel predicates and for examples where significant re-writing is needed: providing definitions for predicates. In many domains, we may find a knowledge base containing many predicates, and definitions for those relations, but no examples of sentences expressing those relations. In these cases, we want to enhance the context of the PLM with predicate definitions. For example, for the tuple *<H> Genuine Parts <R> DISTRIBU-TOR <T> automotive and industrial replacement parts* we may know that DISTRIBUTOR means "someone who markets merchandise". This definition can be helpful to a model that was never exposed to this predicate at training time.

We source predicate definitions for our data from WordNet, a lexical database in English (Miller, 1995), and WikiData.³ We use WikiData since Wikipedia was the source of many relations in the DART data.⁴ An example of the input prompt enhanced with the predicate definition appears in Figure 1. We also consider using predicate descriptions in combination with prompt tuning.

3.5 Fine-tuned PLM

Our second model type is $T5_{large}$ (Raffel et al., 2019), a Transformer encoder-decoder architecture with 770M parameters for text generation. The model is pretrained with a denoising objective on a variety of NLP tasks and web-extracted C4 corpus. Unlike GPT2-XL, the denoising objective means an off-the-shelf model performs poorly on unseen tasks, such as D2T generation (Raffel et al., 2019; Lester et al., 2021). We follow Nan et al. (2020) and fine-tune T5_{large} on the DART training set. While this model requires a large amount of supervised examples, it attains state of the art performance on this task.

4 Dataset

For our experiments we use DART (Nan et al., 2020), the largest publicly available open-domain data-to-text generation corpus. DART relies on data from Wikipedia as well as two other commonly used data sets for this task: WebNLG (Gar-

³wikidata.org

⁴DART includes predicates such as *MARGIN_OF_VICTORY* and *INTERMEDI-ATE_(SOUTH)_WINNERS*. Since descriptions for such relations cannot be found verbatim in WordNet or WikiData, no description is added to those cases.

	Train	Dev	Test
Size	30,526	2,768	5,097
#Unique relation types	4,221	419	494
#Ref per example min/avg/max	1/2.0/48	1/2.5/33	1/2.4/35
#Triples per record min/avg/max	1/3.3/10	1/3.7/8	1/3.6/7

Table 1: Descriptive statistics of the DART version 1.1.1

dent et al., 2017) and E2E (Novikova et al., 2017). Each instance includes a triple set (a set of one or more predicates and their labels) and a natural language reference that expresses the facts in the triple set. We choose DART due to its size and wide coverage of predicate types. Relevant DART statistics appear in Table 1. We use the original train, development, and test splits.⁵ ⁶

Data Splits The DART test set includes 5,097 examples, of which 4,826 (94.4%) include at least one relation type that appears in the training set. We refer to this subset as the SEEN partition. The remaining 271 instances (5.3%) are considered UN-SEEN.⁷ To support additional system analysis, we create another partition of the test data: EASY and HARD. HARD examples are identified by similarity of the input triple to the reference text. In many cases, the reference has high lexical overlap with and similar meaning to the input, while in other cases the generation is non-trivial (see Appendix A for examples). To create the EASY and HARD partitions, we use BERTScore (Zhang et al., 2019) to compute similarity of the input triple with respect to the reference. Examples are ranked based on BERTScore (F1) and the top 10% (510 examples) comprise the EASY partition, while the bottom 10% comprise the HARD partition. By using BertScore to separate EASY and HARD examples, we are not relying purely on lexical overlap to score the difficulty of an example.

5 Experimental Setup

Model Training We use the pretrained models GPT2-XL and $T5_{large}$ released by Hugging

Face (Wolf et al., 2019), along with their respective tokenizers, for all experiments.

We use beam search with beam size of three for decoding in all models, lightly post-processing the generated text by truncating generations at the newline character. We set maximum generated tokens to 100 and repetition penalty to 1.01 for all experiments.

We used a single V100 GPU with 32GB of memory for all prompt tuning experiments, tuning for a single epoch on the DART train set with prefix and infix length both set to 8 tokens. We use the Adam optimizer (Kingma and Ba, 2014) with a maximum learning rate of 0.1 and 100 warm-up steps for the linear learning rate schedule. The training batch size was fixed to 2, with 32 gradient accumulation steps (effective batch size of 64 examples).

We use the scripts from Ribeiro et al. (2020) to fine-tune T5 on DART, using identical hyperparameter settings.⁸ We use the Adam optimizer with an initial learning rate of 3e-5 and a linearly decreasing learning rate schedule. We fine-tune the model on four GPUs for a maximum of 100 epochs and stop training early if the performance does not improve on the dev set for 15 epochs. Each training epoch takes approximately two hours for each model.

Finally, we include a baseline system to benchmark the performance of our machine learning models. In a "copy baseline" we simply copy the input text and remove the prefix tokens (<H>, <R>, <T>) as well as special characters (e.g., underscores) common in DART predicates. This baseline performs well for examples with high lexical overlap between input triple set and reference.

Evaluation Metrics Following previous work, we use automated metrics such as BLEU (Papineni et al., 2002), METEOR (Denkowski and Lavie, 2014), translation edit rate (TER) (Snover et al., 2006), and chrF++ (Popović, 2015) for evaluating our generation results. In addition, we also report BERTScore (Zhang et al., 2019) and BLEURT (Sellam et al., 2020). These metrics go beyond surface form similarities and use contextual embeddings to measure semantic similarity between the generated and reference text.⁹

⁵Nan et al. (2020) use version v1.0.0 of DART, whereas we use the publicly available version, v1.1.1.

⁶In the DART dataset, some data records are paired with more than 30 references. Nan et al. (2020) do not report the number of references used for their experiments. However in their adaptation of Ribeiro et al. (2020)'s fine-tuning script they only use three references. We follow their methodology and only use up to three references per example.

⁷Note that Nan et al. (2020) report performance on the "unseen" portion of WebNLG. "Unseen", in this case, means that the relations do not appear in the WebNLG training data; there is no guarantee that they do not appear in the DART training data. Our splits ensure that the UNSEEN partition only contains predicates not seen during DART training.

⁸https://github.com/UKPLab/ plms-graph2text (Apache 2.0 license)

⁹We use the evaluation scripts provided in the official WebNLG challenge: https://github.com/WebNLG/ GenerationEval (MIT license)

ID	Model		BLEU ↑		N	IETEOR ↑			TER \downarrow	
ID	Widdel		UNSEEN	ALL	SEEN	UNSEEN	ALL	SEEN	UNSEEN	ALL
1	copy baseline	4.48	5.07	4.50	0.28	0.31	0.28	0.92	0.86	0.92
2	GPT2-XL (0-shot)	13.13	13.88	13.26	0.23	0.27	0.23	0.69	0.78	0.70
3	GPT2-XL(3-shot)	26.74	23.72	26.65	0.29	0.28	0.29	0.85	0.78	0.84
4	GPT2-XL-PT	33.55	29.86	33.41	0.24	0.28	0.24	0.65	0.61	0.65
5	GPT2-XL-PT + Reranking	31.03	31.67	31.09	0.28	0.30	0.28	0.63	0.58	0.63
6	T5 _{large}	48.41	43.48	48.25	0.39	0.40	0.39	0.46	0.44	0.46
+De	escriptions									
7	GPT2-XL(0-shot)	11.45	8.05	11.4	0.20	0.19	0.20	0.70	1.00	0.72
8	GPT2-XL(3-shot)	26.32	21.30	26.14	0.28	0.27	0.28	0.83	0.89	0.83
9	GPT2-XL-PT	33.96	31.37	33.85	0.24	0.28	0.24	0.66	0.59	0.66
10	T5 _{large}	48.56	43.82	48.4	0.39	0.39	0.39	0.46	0.45	0.46

Table 2: Model results on test set of the DART dataset. ↑: Higher is better. ↓: Lower is better.

ID	Model	BLI	EU↑	MET	METEOR↑ chrF++↑		?++ ↑	TER \downarrow		BERTScore(F1) ↑		BLEURT ↑	
ID	WIOUEI	EASY	HARD	EASY	HARD	EASY	HARD	EASY	HARD	EASY	HARD	EASY	HARD
11	copy baseline	18.00	2.01	0.41	0.23	0.45	0.32	0.79	0.99	0.88	0,80	0.12	-1.00
12	GPT2-XL (0-shot)	22.20	6.92	0.34	0.18	0.47	0.31	0.83	0.64	0.90	0.88	-0.09	-0.54
13	GPT2-XL (3-shot)	34.97	1.88	0.34	0.06	0.54	0.07	0.82	0.38	0.92	0.93	-0.09	-0.11
14	GPT2-XL-PT	42.81	31.78	0.35	0.23	0.57	0.39	0.48	0.69	0.94	0.92	0.31	-0.17
15	GPT2-XL-PT + Reranking	43.35	25.79	0.37	0.29	0.60	0.48	0.47	0.66	0.94	0.93	0.34	-0.04
16	T5 _{large}	70.54	38.34	0.51	0.35	0.80	0.57	0.23	0.59	0.97	0.94	0.70	0.20
+De	escriptions												
17	GPT2-XL (0-shot)	19.00	6.43	0.30	0.17	0.42	0.31	0.93	0.65	0.89	0.88	-0.20	-0.54
18	GPT2-XL (3-shot)	34.19	20.54	0.38	0.26	0.61	0.44	0.92	0.81	0.93	0.91	0.07	-0.26
19	GPT2-XL-PT	42.52	33.1	0.34	0.23	0.56	0.39	0.5	0.69	0.93	0.91	0.28	-0.21
20	T5 _{large}	70.06	38.49	0.51	0.34	0.80	0.57	0.23	0.60	0.97	0.94	0.69	0.20

Table 3: Model results on EASY and HARD partitions of the DART test set. ↑: Higher is better. ↓: Lower is better.

6 Experiments

We evaluate PLMs with various input types and training regimes to answer the following empirical questions:

- How do the adaptation mechanism and level of supervision at train time affect PLM performance on the D2T task?
- What classes of D2T examples are particularly challenging for each PLM? How well do PLMs perform on out-of-sample predicates and examples that are more abstractive (dissimilar source and target sequences)?
- Can we improve performance on examples with unseen predicates by including predicate descriptions in the prompt, as mentioned in §3.4?
- Qualitatively, what kinds of errors do PLMs make on the D2T task? Are some adaptation techniques more susceptible to classes of errors than others?
- Can we mitigate some of these errors by reranking the decoding results?

6.1 Results

Table 2 presents model performance on the entire DART dataset (ALL), as well as the SEEN and UNSEEN partitions. See Appendix B for chrF++, BERTScore, and BLEURT results. Table 3 shows model performance on the EASY and HARD partitions.

Level of Supervision We first turn to GPT2-XL, which is evaluated on this task without any training data. Following previous work we find that GPT2-XL makes an effective 0-shot model, outperforming the copy baseline according to BLEU and METEOR (row 2). Examining the output more closely, we find that GPT2-XL mostly copies the input; while it outperforms the copy baseline, its strategy is largely the same. We include example generations in Appendix C. 3-shot GPT2-XL (row 3) does much better than the 0-shot case. Note that in this setting, no model parameters are updated. In addition, the amount of annotated data used for creating 3-shot prompts is much less than what is used for prompt tuning and fine-tuning. While few-shot prompting leads to a boost in BLEU and METEOR, TER increases by 0.14 point. We conjecture that this is due to an increase in hallucinated content in

this setting. We take a closer look at these pathological behaviors in our human evaluation.

Both GPT2-XL models prompt tuned on the entire DART dataset (rows 4 and 5) outperform the 3-shot model by a wide margin. As reported previously (Nan et al., 2020), we also notice that fine-tuned T5 (row 6) performs well on this task surpassing either prompt-tuned GPT2-XL model.

Consistent with previous findings, we also notice that the more training data that is used to adapt the model (either by few-shot learning or training model weights), the better PLMs perform. However, in a resource-constrained setting, few-shot GPT2-XL achieves reasonable performance. Fewshot adaptation might be a good choice for D2T when the number of unique predicates in the test set is small, and only very few examples can be manually annotated. On the other hand, if more data is available, fine-tuning T5 leads to better results for D2T. In fact, our experiments show that T5 can surpass the 3-shot GPT2-XL after fine-tuning on only 200 examples. See Appendix B for details.

Predicate Novelty As expected, the copy baseline (row 1) performs poorly across all conditions, but consistent for both the SEEN and UNSEEN partitions. 0-shot GPT2-XL also performs similarly on both partitions, since it was not trained on any task data. GPT2-XL with a 3-shot prompt (row 3) outperforms 0-shot on both partitions, despite the unseen prompts including unrelated predicates; the model still benefits from multiple shots even if they do not contain the same predicates (+9.84 BLEU points).

Prompt tuning and re-ranking generated samples by overlap with the triple set entities both improve the performance of GPT2-XL on novel predicates. Overall, GPT2-XL performs consistently across SEEN and UNSEEN partitions, while T5 performance is more sensitive to whether the predicate was observed during training (e.g., difference of 4.93 points BLEU in row 6).

We next turn to evaluating the impact of augmenting prompts with predicate descriptions for unseen predicates. This process is described in §3.4. We evaluate this augmentation in the 0-shot (row 7), 3-shot (row 8) and prompt tuning (row 9) settings, as well as in T5 fine-tuning (row 10). We observe very small improvements on the UNSEEN partition and only in cases where model parameters are updated (rows 9 and 10). We suspect that as descriptions are sourced from WordNet and WikiData, either many predicates could not be resolved to a description in these tables, or the predicates that could be resolved were largely self-explanatory. We conjecture that in the 0-shot setting, conditioning the generation on descriptions might distract the model from the head and tail entity. On the other hand, many of the unseen predicates in DART are not words that can be easily resolved. However, we suspect that if they were to be reliably resolved, specialized domains such as finance or medicine would benefit from adding predicate descriptions.

Generation Difficulty Table 3 shows the performance of all models on the EASY and HARD partitions. All models have noticeably worse performance on HARD examples, where more abstraction is needed. The best performing model, T5 (row 16), has a gap of 0.16 METEOR between the EASY and HARD partition, while the prompt tuned GPT2-XL (row 14) has the smallest difference in performance between the partitions. It is clear that these models perform well overall when copying from the input suffices, but do poorly when significant rewriting is required. In many domains, we may prefer models with more diverse, creative generations, a task at which these models do not do well. On the other hand, DART is a mostly automatically derived dataset, with significant errors in some examples, where the reference text may contain information that is unsupported by the input triple. These examples may pervade the HARD partition.

Next, we investigate the impact of adding predicate descriptions on D2T of the HARD partition. In the few-shot setting, adding predicate descriptions improves the BLEU score to 20.54 on the HARD partition (row 18). Conditioning the model on predicate descriptions significantly enhances its re-writing ability. For the prompt tuned GPT2-XL, BLEU score improves to 33.1 (row 19). However, we do not see any gains for 0-shot GPT or T5 (rows 17 and 20). Overall, GPT2-XL benefits from predicate descriptions on examples where significant rewriting is needed, even when additionally prompt tuned. GPT2-XL with prompt tuning achieves competitive results with benchmark T5 on the HARD partition (33.1 vs 38.49 BLEU).

Human Evaluation To further examine the pathological behaviors of the models, we randomly sampled 50 examples from the DART test set for human evaluation. For each example, the output

Source	Hallucination \downarrow	Missing Info \downarrow	Fluency \uparrow
Reference	1.53	1.19	4.51
GPT2-XL(3-shot)	3.26	3.61	3.17
GPT2-XL-PT	1.73	3.35	4.64
GPT2-XL-PT + Ranking	1.73	2.79	4.75
T5 large	1.16	1.23	4.79
Agreement	0.64	0.77	0.50

Table 4: Results of the qualitative evaluation. \downarrow : Lower is better. \uparrow : Higher is better. Inter-annotator agreement is measured by Kendall's τ rank correlation coefficient.

of T5 and GPT2-XL in the 3-shot, prompt tuned, and re-ranked settings were presented to two annotators.¹⁰ We also showed the reference text as another candidate, with the generating model identity hidden. Annotators evaluated output quality based on three criteria: (1) whether it contains hallucinated content (*hallucination*) (2) whether the text is missing information from the input records (*missing info*), and (3) *fluency*. Annotators indicated agreement with each of these Likert items on an ordinal scale from 1 (strongly disagree) to 5 (strongly agree).

Table 4 presents the average annotator score according to each of these Likert items. GPT2-XL in the 3-shot setting often misses information. Notably, both prompt-tuned variations generate very fluent text. Re-ranking improves the quality of the generations by decreasing the amount of missing information and improving fluency. While the best GPT2-XL model does very similar to T5_{large} in terms of fluency, on average it hallucinates or misses information more often.

Re-ranking GPT2-XL prompt tuned is both parameter efficient and generalizes very well to novel predicates. It also does very well on examples that require more re-writing. It approaches the performance of fine-tuned $T5_{large}$ according to avoiding hallucinations and fluency. During the human evaluation, we observe that this model would often miss the subject or object of the predicate in its generations (see our human evaluation for details). We can mitigate this problem without additional model training through a re-ranking strategy to ensure that the selected generation contains all relevant information.

We first create multiple candidate generations by increasing beam size during decoding. Next, we compute the percentage of head and tail entities covered in the text. Finally, we pick the candidate that contains the highest percentage of entity spans from the input triple.¹¹ Rows 5 and 15 show the results of re-ranking a GPT2-XL prompt tuned model. Re-ranking modestly improves performance on all partitions, and across all metrics except BLEU.

7 Conclusion and Future Work

In this work, we systematically analyze the performance of two PLMs – T5 and GPT2-XL – for D2T generation by examining performance based on the choice of adaptation mechanism: fine-tuning, prompt tuning, and few-shot learning. We observe that while fine-tuning on more data leads to better performance, when no training data is available, GPT2-XL (0-shot) outperforms T5. With a small number of training examples, few-shot GPT2-XL is a more appropriate solution for D2T.

We also conduct a thorough investigation of D2T challenges for PLMs by evaluating them on two divisions of the DART test set: novel predicates and abstractive examples. We show that the performance of fine-tuned T5 drops significantly on unseen predicates. On the other hand, the performance of few-shot GPT2-XL on unseen predicates can be enhanced even with shots containing unrelated predicates. We also notice that T5 and GPT2-XL both do well at D2T by copying the input. However, they do noticeably worse on examples where significant re-writing is needed. Adding domain knowledge (predicate descriptions) to the prompts can improve the performance of few-shot GPT2-XL on this subset by a large amount. We also conduct a human evaluation of the generations and find that prompt tuned GPT2-XL generations can be improved by re-ranking generations by overlap with the input entity spans.

Future work in D2T generation should consider more challenging examples, and should consider ways in which to generate more diverse variations for expressing a given predicate. This should include more challenging and disparate domains, such as finance or medicine. In these cases, one may see benefits from including predicate descriptions, which performed well on the most abstractive examples.

Limitations

An important challenge for D2T is how to train models that can generalize to new domains. While

¹¹We use a beam size of 20 during decoding. Prior to measuring the entity coverage in the candidates, we normalize the text by lower casing and removing special characters.

¹⁰Two of the paper authors.

this work looked at a related class of examples (instances with unseen predicates), it would be interesting to investigate how PLMs trained on one domain can be efficiently adapted to perform D2T on another unrelated domain (e.g., sports to finance). This would require creating domainspecific datasets for D2T.

Moreover, we observed that adding domain knowledge (predicate descriptions) to prompts can improve the performance of few-shot GPT2-XL on abstractive examples. We suspect that this idea may work better on specialized domains, with better relation descriptions, or with a larger language model; we could not test this without a specialized D2T dataset with better task relation descriptions.

Finally, many applications prefer generating novel or interesting descriptions for a data record over "safe" and "generic" ones, which are predominant in our training data (Li et al., 2015, 2016; Baheti et al., 2018; Shao et al., 2021). Evaluating PLMs for diversity of generated text is an orthogonal and promising future direction.

References

- Ashutosh Baheti, Alan Ritter, Jiwei Li, and Bill Dolan. 2018. Generating more interesting responses in neural conversation models with distributional constraints. In Proceedings of the 2018 Conference on Empirical Methods in Natural Language Processing, pages 3970–3980, Brussels, Belgium. Association for Computational Linguistics.
- David L Chen and Raymond J Mooney. 2008. Learning to sportscast: a test of grounded language acquisition. In *Proceedings of the 25th international conference on Machine learning*, pages 128–135.
- Zhiyu Chen, Harini Eavani, Wenhu Chen, Yinyin Liu, and William Yang Wang. 2019. Few-shot NLG with pre-trained language model. *arXiv preprint arXiv:1904.09521*.
- Jishnu Ray Chowdhury, Yong Zhuang, and Shuyi Wang. 2022. Novelty controlled paraphrase generation with retrieval augmented conditional prompt tuning. In *Association for the Advancement of Artificial Intelligence (AAAI)*. AAAI.
- Michael Denkowski and Alon Lavie. 2014. Meteor universal: Language specific translation evaluation for any target language. In *Proceedings of the ninth workshop on statistical machine translation*, pages 376–380.
- Jacob Devlin, Ming-Wei Chang, Kenton Lee, and Kristina Toutanova. 2018. Bert: Pre-training of deep bidirectional transformers for language understanding. arXiv preprint arXiv:1810.04805.
- Ondřej Dušek, David M Howcroft, and Verena Rieser. 2019. Semantic noise matters for neural natural language generation. *arXiv preprint arXiv:1911.03905*.
- Nouha Dziri, Ehsan Kamalloo, Sivan Milton, Osmar Zaiane, Mo Yu, Edoardo M Ponti, and Siva Reddy. 2022a. FaithDial: A faithful benchmark for information-seeking dialogue. *arXiv preprint arXiv:2204.10757*.
- Nouha Dziri, Sivan Milton, Mo Yu, Osmar Zaiane, and Siva Reddy. 2022b. On the origin of hallucinations in conversational models: Is it the datasets or the models? *arXiv preprint arXiv:2204.07931*.
- Angela Fan, Claire Gardent, Chloé Braud, and Antoine Bordes. 2019. Using local knowledge graph construction to scale seq2seq models to multi-document inputs. *arXiv preprint arXiv:1910.08435*.
- Claire Gardent, Anastasia Shimorina, Shashi Narayan, and Laura Perez-Beltrachini. 2017. The WebNLG challenge: Generating text from RDF data. In *Proceedings of the 10th International Conference on Natural Language Generation*, pages 124–133.
- Albert Gatt and Emiel Krahmer. 2018. Survey of the state of the art in natural language generation: Core tasks, applications and evaluation. *Journal of Artificial Intelligence Research*, 61:65–170.

- Heng Gong, Yawei Sun, Xiaocheng Feng, Bing Qin, Wei Bi, Xiaojiang Liu, and Ting Liu. 2020. Tablegpt: Few-shot table-to-text generation with table structure reconstruction and content matching. In *Proceedings* of the 28th International Conference on Computational Linguistics, pages 1978–1988.
- Hamza Harkous, Isabel Groves, and Amir Saffari. 2020. Have your text and use it too! End-to-end neural data-to-text generation with semantic fidelity. *arXiv preprint arXiv:2004.06577*.
- Jeremy Howard and Sebastian Ruder. 2018. Universal language model fine-tuning for text classification. *arXiv preprint arXiv:1801.06146*.
- Mihir Kale and Abhinav Rastogi. 2020. Text-to-text pre-training for data-to-text tasks. In *Proceedings of the 13th International Conference on Natural Language Generation*, pages 97–102, Dublin, Ireland. Association for Computational Linguistics.
- Nitish Shirish Keskar, Bryan McCann, Lav R Varshney, Caiming Xiong, and Richard Socher. 2019. Ctrl: A conditional transformer language model for controllable generation. *arXiv preprint arXiv:1909.05858*.
- Diederik P Kingma and Jimmy Ba. 2014. Adam: A method for stochastic optimization. *arXiv preprint arXiv:1412.6980*.
- Leo Leppänen, Myriam Munezero, Mark Granroth-Wilding, and Hannu Toivonen. 2017. Data-driven news generation for automated journalism. In *Proceedings of the 10th International Conference on Natural Language Generation*, pages 188–197.
- Brian Lester, Rami Al-Rfou, and Noah Constant. 2021. The power of scale for parameter-efficient prompt tuning. *arXiv preprint arXiv:2104.08691*.
- Mike Lewis, Yinhan Liu, Naman Goyal, Marjan Ghazvininejad, Abdelrahman Mohamed, Omer Levy, Ves Stoyanov, and Luke Zettlemoyer. 2019. Bart: Denoising sequence-to-sequence pre-training for natural language generation, translation, and comprehension. *arXiv preprint arXiv:1910.13461*.
- Jiwei Li, Michel Galley, Chris Brockett, Jianfeng Gao, and Bill Dolan. 2015. A diversity-promoting objective function for neural conversation models. *arXiv preprint arXiv:1510.03055*.
- Jiwei Li, Will Monroe, and Dan Jurafsky. 2016. A simple, fast diverse decoding algorithm for neural generation. *arXiv preprint arXiv:1611.08562*.
- Jiachang Liu, Dinghan Shen, Yizhe Zhang, Bill Dolan, Lawrence Carin, and Weizhu Chen. 2021a. What makes good in-context examples for GPT-3? *arXiv preprint arXiv:2101.06804*.
- Xiao Liu, Yanan Zheng, Zhengxiao Du, Ming Ding, Yujie Qian, Zhilin Yang, and Jie Tang. 2021b. GPT understands, too. arXiv preprint arXiv:2103.10385.

- Yinhan Liu, Myle Ott, Naman Goyal, Jingfei Du, Mandar Joshi, Danqi Chen, Omer Levy, Mike Lewis, Luke Zettlemoyer, and Veselin Stoyanov. 2019. Roberta: A robustly optimized bert pretraining approach. arXiv preprint arXiv:1907.11692.
- Kaixin Ma, Hao Cheng, Xiaodong Liu, Eric Nyberg, and Jianfeng Gao. 2021. Open domain question answering over virtual documents: A unified approach for data and text. arXiv preprint arXiv:2110.08417.
- Manuel Mager, Ramón Fernandez Astudillo, Tahira Naseem, Md Arafat Sultan, Young-Suk Lee, Radu Florian, and Salim Roukos. 2020. GPT-too: A language-model-first approach for amr-to-text generation. *arXiv preprint arXiv:2005.09123*.
- Hongyuan Mei, Mohit Bansal, and Matthew R Walter. 2015. What to talk about and how? selective generation using lstms with coarse-to-fine alignment. arXiv preprint arXiv:1509.00838.
- George A Miller. 1995. Wordnet: a lexical database for English. *Communications of the ACM*, 38(11):39– 41.
- Mike Mintz, Steven Bills, Rion Snow, and Dan Jurafsky. 2009. Distant supervision for relation extraction without labeled data. In *Proceedings of the Joint Conference of the 47th Annual Meeting of the ACL and the 4th International Joint Conference on Natural Language Processing of the AFNLP*, pages 1003– 1011.
- Seungwhan Moon, Pararth Shah, Anuj Kumar, and Rajen Subba. 2019. Opendialkg: Explainable conversational reasoning with attention-based walks over knowledge graphs. In Proceedings of the 57th Annual Meeting of the Association for Computational Linguistics, pages 845–854.
- Linyong Nan, Dragomir Radev, Rui Zhang, Amrit Rau, Abhinand Sivaprasad, Chiachun Hsieh, Xiangru Tang, Aadit Vyas, Neha Verma, Pranav Krishna, et al. 2020. Dart: Open-domain structured data record to text generation. *arXiv preprint arXiv:2007.02871*.
- Jekaterina Novikova, Ondřej Dušek, and Verena Rieser. 2017. The E2E dataset: New challenges for end-toend generation. *arXiv preprint arXiv:1706.09254*.
- Kishore Papineni, Salim Roukos, Todd Ward, and Wei-Jing Zhu. 2002. Bleu: a method for automatic evaluation of machine translation. In *Proceedings of the* 40th annual meeting of the Association for Computational Linguistics, pages 311–318.
- Vassilis Plachouras, Charese Smiley, Hiroko Bretz, Ola Taylor, Jochen L Leidner, Dezhao Song, and Frank Schilder. 2016. Interacting with financial data using natural language. In *Proceedings of the 39th International ACM SIGIR conference on Research and Development in Information Retrieval*, pages 1121– 1124.

- Maja Popović. 2015. chrF: character n-gram F-score for automatic MT evaluation. In *Proceedings of the Tenth Workshop on Statistical Machine Translation*, pages 392–395.
- François Portet, Ehud Reiter, Albert Gatt, Jim Hunter, Somayajulu Sripada, Yvonne Freer, and Cindy Sykes. 2009. Automatic generation of textual summaries from neonatal intensive care data. *Artificial Intelligence*, 173(7-8):789–816.
- Alec Radford, Jeffrey Wu, Rewon Child, David Luan, Dario Amodei, Ilya Sutskever, et al. 2019. Language models are unsupervised multitask learners. *OpenAI blog*, 1(8):9.
- Colin Raffel, Noam Shazeer, Adam Roberts, Katherine Lee, Sharan Narang, Michael Matena, Yanqi Zhou, Wei Li, and Peter J Liu. 2019. Exploring the limits of transfer learning with a unified text-to-text transformer. *arXiv preprint arXiv:1910.10683*.
- Alejandro Ramos-Soto, Alberto Jose Bugarin, Senén Barro, and Juan Taboada. 2014. Linguistic descriptions for automatic generation of textual short-term weather forecasts on real prediction data. *IEEE Transactions on Fuzzy Systems*, 23(1):44–57.
- Leonardo FR Ribeiro, Martin Schmitt, Hinrich Schütze, and Iryna Gurevych. 2020. Investigating pretrained language models for graph-to-text generation. *arXiv* preprint arXiv:2007.08426.
- Victor Sanh, Albert Webson, Colin Raffel, Stephen H Bach, Lintang Sutawika, Zaid Alyafeai, Antoine Chaffin, Arnaud Stiegler, Teven Le Scao, Arun Raja, et al. 2021. Multitask prompted training enables zero-shot task generalization. *arXiv preprint arXiv:2110.08207*.
- Abigail See, Aneesh Pappu, Rohun Saxena, Akhila Yerukola, and Christopher D Manning. 2019. Do massively pretrained language models make better storytellers? *arXiv preprint arXiv:1909.10705*.
- Thibault Sellam, Dipanjan Das, and Ankur P Parikh. 2020. BLEURT: Learning robust metrics for text generation. *arXiv preprint arXiv:2004.04696*.
- Huajie Shao, Jun Wang, Haohong Lin, Xuezhou Zhang, Aston Zhang, Heng Ji, and Tarek Abdelzaher. 2021. Controllable and diverse text generation in e-commerce. In *Proceedings of the Web Conference* 2021, pages 2392–2401.
- Matthew Snover, Bonnie Dorr, Richard Schwartz, Linnea Micciulla, and John Makhoul. 2006. A study of translation edit rate with targeted human annotation. In *Proceedings of the 7th Conference of the Association for Machine Translation in the Americas: Technical Papers*, pages 223–231.
- Chris van der Lee, Emiel Krahmer, and Sander Wubben. 2017. PASS: A dutch data-to-text system for soccer, targeted towards specific audiences. In *Proceedings* of the 10th International Conference on Natural Language Generation, pages 95–104.

- Ashish Vaswani, Noam Shazeer, Niki Parmar, Jakob Uszkoreit, Llion Jones, Aidan N Gomez, Łukasz Kaiser, and Illia Polosukhin. 2017. Attention is all you need. In *Advances in neural information processing systems*, pages 5998–6008.
- Sam Wiseman, Stuart M Shieber, and Alexander M Rush. 2017. Challenges in data-to-document generation. arXiv preprint arXiv:1707.08052.
- Thomas Wolf, Lysandre Debut, Victor Sanh, Julien Chaumond, Clement Delangue, Anthony Moi, Pierric Cistac, Tim Rault, Rémi Louf, Morgan Funtowicz, et al. 2019. Huggingface's transformers: State-ofthe-art natural language processing. *arXiv preprint arXiv:1910.03771*.
- Tianyi Zhang, Varsha Kishore, Felix Wu, Kilian Q Weinberger, and Yoav Artzi. 2019. Bertscore: Evaluating text generation with bert. *arXiv preprint arXiv:1904.09675*.

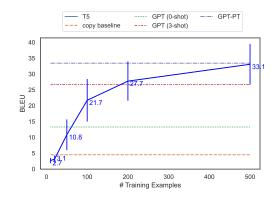


Figure 3: Impact of fine-tuning data size on performance of T5. Numbers reflect average performance over 5 different data samples, with standard error of the mean indicated by bars.

Appendices

A Data Splits

Examples from the EASY and HARD partitions are shown in Figure 4. The copy baseline achieves good results on the EASY examples. On the other hand, the examples from the HARD partition are more abtractive – generating descriptions for these examples requires substantial rewriting. In several cases, the reference text has a low fidelity with respect to the input record. For example, when one or more triples in the input are not described in the reference text. This is a data quality issue and is a common occurrence in DART.

B Results

Experimental results on SEEN and UNSEEN partitions are presented in Table 5. As reported in § 6, T5 performs well on this task (row 6). The 0-shot GPT2-XL outperforms the copy baseline in terms of all metrics except for chrF++ (row 2). GPT2-XL with a 3-shot prompt does much better than the 0shot case. Prompt tuning improves the results both in terms of BertScore and BLEURT (row 4). We see another gain in the performance by adding reranking (row 5). These trends are consistent with what we observed for BLEU, METEOR, and TER in Table 2.

We do not see a consistent performance drop going from SEEN to the UNSEEN partition when looking at chrF++, BertScore, and BLEURT. This is somewhat surprising, but also hard to interpret given that chrF++ relies on character n-gram and BertScore and BLEU rely in contextualized embeddings. **Training Curves** In this experiment, we seek to answer that how much data does T5 require to do well on this task? Specifically, how many examples are required for T5 to exceed the performance of the few-shot GPT2-XL? We fine-tune T5 on increasingly larger amounts of training data. We start off with an off-the-shelf T5 model with no additional training. We then vary the number of training examples in {10, 20, 50, 100, 200, 500}.¹² We repeat each setting five times by resampling a training set and fine-tuning T5, and report results for each training set size averaged cross all test partitions. Figure 3 shows the BLEU performance (y-axis) of T5 as a function of number of training examples (x-axis). Performance of the copy baseline, 0-shot, 3-shot, and prompt tuned GPT2-XL are indicated by horizontal lines. Without any taskspecific fine-tuning, T5 does slightly worse than the copy baseline, easily outperformed by 0-shot GPT2-XL. In settings without training data, GPT2-XL is the clear choice. T5 continues to lag behind GPT2-XL 3-shot until trained on at least 200 examples, and meets the performance of GPT2-XL prompt tuned after training on 500.

C Sample Model Output

In this section, we share a few samples from the DART test set as well as outputs generated by different models. We qualitatively compare different models and highlight a few of their common errors.

Task Prompting As seen in Examples 1 and 2, GPT2-XL in the 0-shot setting often copies the input. GPT2-XL with a 3-shot prompt generates a much more fluent text than the 0-shot case. This can be seen in Examples 2, 4, and 5. Although GPT2-XL with few-shot prompting generates more fluent text, it often generates hallucinated content (see Example 3).

We see that prompt tuning further boosts our performance and generates a more coherent text in comparison to few-shot GPT2-XL (see Example 1 and 3). Moreover, it hallucinates much less than the few-shot setting (e.g. see Example 3). We also saw this previously in Table 2, as the prompt tuned GPT2-XL achieved lower TER score. In contrast to T5 training, in which all model parameters are updated, prompt tuning adapts only a small fraction

 $^{^{12}}$ We use the same hyper-parameters as before except for the number of training epochs and batch size. To avoid overfitting on small data, we only fine-tune for 1 epoch. We use batch size of 2.

ID	Model	chrF++ ↑			BEI	RTScore(F	l)↑	BLEURT ↑			
		SEEN	UNSEEN	ALL	SEEN	UNSEEN	ALL	SEEN	UNSEEN	ALL	
1	copy baseline	0.33	0.34	0.33	0.83	0.85	0.83	-0.59	-0.29	-0.58	
2	GPT2-XL (0-shot)	0.34	0.34	0.34	0.88	0.87	0.88	-0.46	-0.30	-0.46	
3	GPT2-XL (3-shot)	0.48	0.44	0.48	0.91	0.91	0.91	-0.19	-0.17	-0.19	
4	GPT2-XL-PT	0.40	0.44	0.40	0.92	0.92	0.92	-0.11	0.06	-0.10	
5	GPT2-XL-PT + Reranking	0.46	0.47	0.46	0.92	0.92	0.92	-0.01	0.12	0.00	
6	T5 _{large}	0.64	0.64	0.64	0.95	0.95	0.95	0.38	0.44	0.39	
	+ Description										
7	GPT2-XL (0-shot)	0.31	0.23	0.30	0.88	0.86	0.88	-0.46	-0.54	-0.46	
8	GPT2-XL (3-shot)	0.47	0.42	0.46	0.91	0.90	0.91	-0.19	-0.16	-0.19	
9	GPT2-XL-PT	0.39	0.45	0.39	0.91	0.92	0.91	-0.14	0.09	-0.13	
10	T5 _{large}	0.64	0.63	0.64	0.95	0.95	0.95	0.38	0.43	0.38	

Table 5: Performance on the DART test set, partitioned by whether predicates are SEEN, UNSEEN, and overall. \uparrow : Higher is better.

of the model parameters. However, in many cases the generated text is as good as the benchmark T5 (see Example 2). Despite generating very fluent text, prompt tuned GPT2-XL often misses information from one or more relations (Examples 1, 3, and 4).

Re-ranking Re-ranking based on entity coverage solves the missing information issue in several cases. For example, in Example 3, the entity *Alvis Speed 25* which is missed by the prompt tuned GPT2-XL, is covered after re-ranking. The benefit of re-ranking also can be seen in Example 4. On the other hand, in Example 2, ranking does not solve the missing information issue. This is because argument "yes" of "family-friendly" probably would not naturally appear in generated text (e.g., "Yes, this is a family-friendly restaurant"). For such cases, the re-ranking heuristic will not provide useful feedback.

Predicate Descriptions As mentioned in Section 6.1, in several cases, the description extracted from WordNet and WikiData are trivial. In Example 2, the definition of relations *food*, *area*, and *near* add no information beyond the word itself, and therefore not helpful for the model. On the other hand, it seems like defining relation *MAN-UFACTURER* in Example 3 has improved generations of GPT2-XL in both the few-shot and promptuned settings. In some cases, while the predicate description can be potentially useful, the model ignores the augmented description. For example, in 4, the definition of relation *GENRE* is not covered in the generated text of any of models.

EASY **Examples**

Input: <H> Adolfo Suárez Madrid–Barajas Airport <R> LOCATION <T> Madrid, Paracuellos de Jarama, San Sebastián de los Reyes and Alcobendas

Reference: Adolfo Suárez Madrid–Barajas Airport can be found in Madrid, Paracuellos de Jarama, San Sebastián de los Reyes and Alcobendas.'

###

Input: <H> Alaa Abdul-Zahra <R> CLUB <T> Sanat Mes Kerman F.C.

Reference: Alaa Abdul-Zahra's club is Sanat Mes Kerman F.C.

###

Input: <H> Alderney Airport <R> RUNWAY_NAME <T> "14/32"

Reference: Alderney Airport runway name is 14/32

###

Input: <H> Asunción <R> IS_PART_OF <T> Gran Asunción

Reference: Asunción is a part of Gran Asunción.

###

Input: <H> Airey Neave <R> AWARD <T> Military Cross

Reference: Airey Neave was awarded the Military Cross.

HARD Examples

Input: <H> 2004 <R> MOVEMENTS <T> Promotion Playoffs - Promoted <H> 2004 <R> POSITION <T> 1st

Reference: Sports stats for Ljungskile SK

###

Input: <H> Khokhan Sen <R> MATCHES <T> 14 <H> Khokhan Sen <R> INNINGS <T> 21 <H> Khokhan Sen <R> RANK <T> 9 <H> Khokhan Sen <R> CAUGHT <T> 20 <H> Khokhan Sen <R> STUMPED <T> 11 <H> Khokhan Sen <R> DISMISSALS <T> 31

Reference: The innings when caught was 20 was 21

###

Input: <H> thierry morin <R> POSITION <T> defender <H> [TABLECONTEXT] <R> NAME <T> thierry morin <H> [TABLECONTEXT] <R> [TITLE] <T> Players

Reference: Thierry Morin was a defender for Paris Saint-Germain.

###

Input: <H> ALV X-1 <R> COUNTRY_ORIGIN <T> United States <H> United States <R> ETHNIC_GROUP <T> African Americans <H> United States <R> DEMONYM <T> Americans

Reference: Originating in the United States and by Americans, some of African decent is the ALVX-1.', 'ALVX-1 comes from the US where Americans live and African Americans are an ethnic group

###

Input: <H> past tense <R> SEASON_# <T> 4 <H> past tense <R> ORIGINAL_AIR_DATE <T> october29,2008 <H> past tense <R> NO._IN_SERIES <T> 13 <H> past tense <R> U.S._VIEWERS_(MILLIONS) <T> 7.93 <H> past tense <R> DIRECTED_BY <T> michael pressman <H> past tense <R> WRITTEN_BY <T> craig turk

Reference: Past Tense was the 13th episode in the series.

Figure 4: Examples from the EASY and HARD partition

Example #1

Input: <H> Aleksey Chirikov (icebreaker) <R> SHIP_BEAM <T> 21.2 <H> Aleksey Chirikov (icebreaker) <R> STATUS <T> ""In service"" <H> Aleksey Chirikov (icebreaker) <R> BUILDER <T> Helsinki <H> Aleksey Chirikov (icebreaker) <R> BUILDER <T Aleksey Chirikov (icebreaker) <R> BUILDER <T> Helsinki <H> Aleksey Chirikov (ICebreaker) <R> BUILDE

Reference: The icebreaker Aleksey Chirikov was built at the Arctech Helsinki Shipyard in Helsinki. The Aleksey Chirikov (icebreaker) is in service and its ship beam is 21.2

Description: BUILDER means a person who constructs something

GPT2-XL (0-shot): <H> Aleksey Chirikov (icebreaker) <R> SHIP_BEAM <T> 21.2 <H> Aleksey Chirikov (icebreaker) <R> STATUS <T> "In service" <H> Aleksey Chirikov (icebreaker) <R> BUILDER <T> Helsinki <H> Aleksey Chirikov (icebreaker) <R> BUILDER <T>

GPT2-XL (3-shot): Aleksey Chirikov (icebreaker) is of type 21.2.

GPT2-XL (3-shot) + Description: Aleksey Chirikov (icebreaker) was a Russian icebreaker.

GPT2-XL-PT: Aleksey Chirikov (icebreaker) was built by Arctech Helsinki Shipyard.

GPT2-XL-PT + Description: Aleksey Chirikov (icebreaker) was built by Arctech Helsinki Shipyard.

GPT2-XL-PT + Reranking: Aleksey Chirikov (icebreaker) is in service at Arctech Helsinki Shipyard.

T5_{large}: The ship Aleksey Chirikov was built by Arctech, Helsinki Shipyard and has a ship beam of 21.2 metres. It is currently in service.

Example #2

Input: <H> The Mill <R> eatType <T> pub <H> The Mill <R> food <T> Fast food <H> The Mill <R> area <T> city centre <H> The Mill <R> familyFriendly <T> no <H> The Mill <R> near <T> Café Sicilia

Reference: The Mill pub is near Café Sicilia in the city centre that isn't family friendly, is average and has Fast food.

Description: eatType means type of food served by a restaurant or restaurant chain. food means any substance that can be metabolized by an animal to give energy and build tissue. area means area occupied by an object. near means move towards.

GPT2-XL (0-shot): Graph: <H> The Mill <R> eatType <T> pub <H> The Mill <R> food <T> Fast food <H> The Mill <R> area <T> city centre <H> The Mill <R> familyFriendly <T> no <H> The Mill <R> near <T> Café Sicilia English:

GPT2-XL (3-shot): The Mill is located in the city centre near Café Sicilia. It serves fast food in the price range of £20-25 with a moderate customer rating

GPT2-XL (3-shot) + Description: The fast food restaurant, The Mill, has an average rating of 3 out of 5 perhaps as it is not friendly to kids. The Mill is located in the city centre area near Café Sicilia.

GPT2-XL-PT: The Mill is a fast food pub in the city centre near Café Sicilia.

GPT2-XL-PT + Description: The Mill is a family friendly pub near Cafe Sicilia.

GPT2-XL-PT + Reranking: The Mill is a fast food pub in the city centre near Café Sicilia.

T5_{large}: The Mill is a fast food pub in the city centre near Café Sicilia.

Example #3

Input: <H> Alvis Speed 25 <R> MANUFACTURER <T> Alvis Car and Engineering Company <H> Alvis Car and Engineering Company <R> LOCATION_CITY <T> Coventry

Reference: Alvis Speed 25 was made by the Alvis Car and Engineering Company of Coventry.

Description: MANUFACTURER means manufacturer or producer of this product.

GPT2-XL (0-shot): <H> Alvis Speed 25 <R> MANUFACTURER <T> Alvis Car and Engineering Company <H> Alvis Car and Engineering Company <R> LOCATION_CITY <T> Coventry

GPT2-XL (3-shot): Alvis Speed 25 won the race in Coventry on April 25, 1996.

GPT2-XL (3-shot) + Description: Alvis Speed 25 is a car manufactured by Alvis Car and Engineering Company in Coventry, England

GPT2-XL-PT: Alvis Car and Engineering Company is located in Coventry.

GPT2-XL-PT + Description: Alvis Speed 25 is manufactured in Coventry.

GPT2-XL-PT + Reranking: Alvis Speed 25 is manufactured by Alvis Car and Engineering Company in Coventry.

T5_{large}: Alvis Car and Engineering Company is located in Coventry and manufactures the Alvis Speed 25.

Example #4

Input: <H> Anders Osborne <R> ASSOCIATED_BAND_ASSOCIATED_MUSICAL_ARTIST <T> Galactic <H> Anders Osborne <R> ASSOCIATED_BAND_ASSOCIATED_MUSICAL_ARTIST <T> Tab Benoit <H> Anders Osborne <R> GENRE <T> Blues <H> Anders Osborne <R> ASSOCIATED_BAND_ASSOCIATED_BAND_ASSOCIATED_MUSICAL_ARTIST <T> Billy Iuso <H> Anders Osborne <R> ACTIVE_YEARS_START_YEAR <T> 1989

Reference: Anders Osborne musical career began in 1989. His career began in the blue's genre. He has been associated with the band, Galactic as well as Tab Benoit. Osborne also has ties to fellow musician Billy Iuso.

Description: GENRE means creative work's genre or an artist's field of work

GPT2-XL (0-shot): <H> Anders Osborne <R> ASSOCIATED_BAND_ASSOCIATED_MUSICAL_ARTIST <T> Galactic <H> Anders Osborne <R> ASSOCIATED_BAND_ASSOCIATED_MUSICAL_ARTIST <T> Tab Benoit <H> Anders Osborne <R> GENRE <T> Blues <H> Anders Osborne <R> ASSOCIATED_BAND_ASSOCIATED_BAND_ASSOCIATED_M

GPT2-XL (3-shot): Anders Osborne is an English singer, songwriter and guitarist.

GPT2-XL (3-shot) + Description: Anders Osborne is an active musician and composer.

GPT2-XL-PT: Tab Benoit and Anders Osborne are associated with Galactic.

GPT2-XL-PT + Description: Tab Benoit and Anders Osborne are associated with Galactic.

GPT2-XL-PT + Reranking: Tab Benoit is associated with Galactic and Anders Osborne is associated with Billy Iuso.

T5_{large}: Anders Osborne is associated with the band Galactic, Billy Iuso, Tab Benoit and the genre of Blues. His active years start in 1989.

Example #5

Input: <H> Nurburgring <R> FASTEST_LAP <T> PSV Eindhoven <H> Nurburgring <R> WINNING_CLUB <T> A.C. Milan

Reference: PSV Eindhoven had the fastest lab on the Nurburgring, and A.C. Milan was the winning club at that race. **Description:** FASTEST_LAP means person who does the fastest lap during a motorsport race.

GPT2-XL (0-shot): <H> Nurburgring <R> FASTEST_LAP <T> PSV Eindhoven <H> Nurburgring <R> WINNING_CLUB <T> A.C. Milan

GPT2-XL (3-shot): A.C. Milan had the fastest lap in the race won by PSV Eindhoven.

GPT2-XL (3-shot) + Description: A.C. Milan set the fastest lap at the Nurburgring when the winning team was PSV Eindhoven.

GPT2-XL-PT: Nurburgring is the fastest lap at A.C. Milan.

GPT2-XL-PT + Description: PSV Eindhoven is the winning club at the Nurburgring.

GPT2-XL-PT + Reranking: Nurburgring is the fastest lap at A.C. Milan

T5_{large}: A.C. Milan won the race where PSV Eindhoven had the fastest lap.