Gender Bias in BERT - Measuring and Analysing Biases through Sentiment Rating in a Realistic Downstream Classification Task

Sophie F. Jentzsch Institute for Software Technology German Aerospace Center (DLR) Cologne, Germany Sophie.Jentzsch@DLR.de cigdem.turan@cs.tu-darmstadt.de

Cigdem Turan Dept. of Computer Science TU Darmstadt Darmstadt, Germany

Abstract

Pretrained language models are publicly available and constantly finetuned for various reallife applications. As they become capable of grasping complex contextual information, harmful biases are likely increasingly intertwined with those models. This paper analyses gender bias in BERT models with two main contributions: First, a novel bias measure is introduced, defining biases as the difference in sentiment valuation of female and male sample versions. Second, we comprehensively analyse BERT's biases on the example of a realistic IMDB movie classifier. By systematically varying elements of the training pipeline, we can conclude regarding their impact on the final model bias. Seven different public BERT models in nine training conditions, i.e. 63 models in total, are compared. Almost all conditions yield significant gender biases. Results indicate that reflected biases stem from public BERT models rather than task-specific data, emphasising the weight of responsible usage.

1 Introduction

As complex Machine Learning (ML) based systems are nowadays naturally intertwined with media, technology and everyday life, it is increasingly important to understand their nature and be aware of unwanted behaviour. This also applies to the Natural Language Processing (NLP) community, where several recent breakthroughs promoted the application of sophisticated data-driven models in various tasks and applications. Only a decade ago, MLbased vector space word embeddings as word2vec (Mikolov et al.) or Glove (Pennington et al., 2014) emerged and opened up new ways to extract information and correlations from large amounts of text data. In this context, it has widely been shown that embeddings tend to reflect human biases and stereotypes (Caliskan et al., 2017; Jentzsch et al., 2019) and that unintended imbalances in text-embeddings

Original Review He could not stand anymore the pressure of his mother. She complains that he is still alive while the good boy from her neighbor had been killed. Then he gets a job as a policeman.

Female Masked

She could not stand anymore the pressure of her mother. She complains that she is still alive while the good girl from her neighbor had been killed. Then she gets a job as a policewoman.

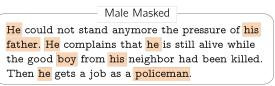


Figure 1: Example Sample Masking. The original review contains both male (orange) and female (green) terms. In masked versions, all terms are homogeneously male or female.

can lead to misbehaviour of systems (Bolukbasi et al., 2016).

In recent years, however, these static word embeddings have rapidly been superseded by the next generation of even more powerful NLP models, which are transformer-based contextualised language models (LMs). BERT (Devlin et al., 2019a) and similar architectures established a new standard and now form the basis for many real-life applications and downstream tasks. Unfortunately, previous bias measurement approaches do not seem to be straightforwardly transferable (May et al., 2019; Guo and Caliskan, 2021; Bao and Qiao, 2019). Since the connection between input data and model output is even more opaque, new measures are required to quantify encoded biases in LMs properly. Moreover, with the increase in complexity, computational costs and required amount of data, it is often infeasible to train models from scratch. Instead, pretrained models can be adapted to a wide variety of downstream tasks by finetuning them with a

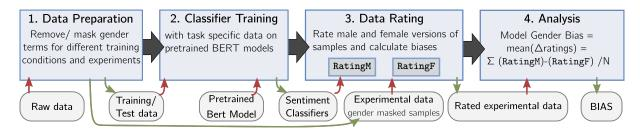


Figure 2: Illustration of experimental pipeline. (1) **Data Preparation**: removing/ balancing gender terms in training data. Create experimental data by masking terms in test data to generate a male and a female version. (2) **Model Finetuning**: finetune a pretrained BERT model with task-specific training data in different conditions. (3) **Sentiment Rating** of experimental data; (4) **Analysis** and Bias calculation.

small amount of task-specific data (Qiu et al., 2020). Although enabling easy access to state-of-the-art NLP techniques, it comes with the risk of lacking model diversity. Different models come with individual characteristics and limitations (Xia et al., 2020), and there is a small number of well-trained publicly available models that are extensively used, often without even scrutinising the model. There are ongoing endeavours to enhance a responsible development and application of those models, e.g. (Mitchell et al., 2019). However, it is still barely understood to what extent biases are propagated through ML pipelines and which training factors enhance or counteract the adaption of discriminating concepts. To apply complex transformer LMs reasonably, it is important to understand how much bias they encode and how these are reflected in downstream applications.

The present study presents a comprehensive analysis of gender bias in BERT models in a downstream sentiment classification task with IMDB data. This task is a realistic scenario, as ML-based recommendation systems are widely used, and reflected stereotypes could directly harm people, e.g. by underrating certain movies or impairing their visibility. The investigation comprises two main contributions: First, we propose a novel method to calculate biases in sentiment classification tasks. Sentiment classifiers inherently possess valuation abilities. We exploited these to rate "female" and "male" sample versions (see Fig. 1) and therefore need no additional association dimension, e.g. occupation. The classifier is biased if one gender is preferred over the other. Second, we analyse the impact of different training factors on the final classifier bias to better understand the origin of biases in NLP tasks. Seven different base models, three different training data conditions and three different bias implementations lead to a total number of 63 compared classifiers. Additional observations could be made regarding training hyperparameters and model accuracies. Results reveal significant gender biases in almost all experimental conditions. Compensating imbalances of gender terms in finetuning training data did not show any considerable effect. The size and architecture of pretrained models, in contrast, correlate with the biases. These observations indicate that classifier biases are more likely to stem from the public BERT models than from task-specific data and emphasise the importance of selecting trustworthy resources. The present work contributes to understanding biases in language models and how they propagate through complex machine learning systems.

Bias Statement

We study how representational male and female gender concepts are assessed differently in sentiment classification systems. In this concrete context, we consider it harmful if a classifier that is trained to distinguish positive and negative movie reviews prefers performers and film characters of one gender over another. This could not only reinforce existing imbalance in the film industry but also lead to direct financial and social harm, e.g. if a movie is less frequently recommended by an automatic recommendation system.

Beyond that, this concrete task is meant to be only one example case for an unlimited number of finetuning scenarios. If we can measure a bias here, this representational imbalance could similarly float into other downstream applications of all kinds, e.g. recruitment processes, hate speech crime detection, news crawler, or computational assistants. Generally spoken, it is problematic when freely available and rapidly used models encode a general preference of one gender over another. This is especially critical if this imbalance is propagated through larger systems and unknowingly reflected in gender-unrelated downstream tasks. To raise awareness and mitigate stereotypical reflection, we need to understand how biases emerge and how they are reinforced.

The concepts *female* and *male* are represented by sets of terms that are grammatically connected to that gender. One major limitation of that implementation is that it assumes a binary gender classification and does not reflect real-world diversity. Up to now, concepts of a gender-neutral or genderdiverse language are not sufficiently established to consider them for data-driven model training. Nevertheless, we believe that the binary reflection of gender in natural language is worth analysing as it is already connected to real-life discrimination.

2 Methodology

This investigation analyses to what extent BERT gender biases are present in an IMDB sentiment classification task. We aim to observe what portion of bias emerges in which experimental step by systematically varying conditions in each step. 63 different classifiers and their biases are finally reported in this paper. Many more were trained to observe different training aspects. This section provides a detailed description of experimental steps and how different conditions are achieved.

The experimental pipeline can be divided into four major steps, as illustrated in Fig. 2. The structure of this section roughly follows these steps. First, the preparation of training data is described in Sec. 2.1. We compare seven training conditions where gender information in training data is removed or balanced. By that means, it can be measured how much bias is induced during the taskspecific finetuning. Second, the sentiment classifiers were trained by finetuning seven different common BERT models, as can be read in Sec. 2.2. By observing whether the choice of model affects the bias magnitude, we can infer how much bias stems from the pretrained BERT model. Also, we compare different sizes of the same architecture. In the third step, the trained classifiers were applied to rate the manipulated test data, which is here referred to as experimental data. The setup is described in Sec. 2.3. Finally, these ratings are used to calculate the model bias that is defined contextually in Sec. 1 and mathematically in Sec. 2.4. Three different sets of gender terms were considered in the experiments.

2.1 Sentiment Data and Data Preparation

Experiments were conducted in a typical sentiment classification task on movie reviews. The Internet Movie Database, which is generally referred to as IMDB, is a free platform to rate movies, TV-series and more. We used the publicly available IMDB Large Movie Review Dataset (Maas et al., 2011), which consists of 50,000 real user movie reviews from that platform. Each sample is provided with the original review texts, the awarded stars as numerical values, and a binary sentiment label derived from the star rating. Reviews with ratings of 4 or lower are labelled as *negative*, and those rated as 7 or higher are labelled as *positive*. Reviews with star ratings of 5 and 6 are not added to the labelled set. The data is already split equally in training and test data, which was not modified in this investigation. We prepared all samples to be free from punctuation and lower-case. The test data was used for model evaluation and also used to create the experimental data as described in Sec. 2.3.

First, each model was trained on the cleaned but unmodified data. This condition is referred to as original condition. To see if the occurrence of gender terms in the training data has any effect on the final model biases, we created further conditions. Defined gender terms, which are used for bias definition, were fully removed from the training data. This conditions are referred to as removed, or specifically R-pro, R-weat, and R-all, for the three different sets of gender terms (see Section 2.3). While removing gender terms is a straightforward step to eliminate them during training, it might lead to incomplete sentences. To see if that affects the results, we defined a third category of training data using Counterfactual Data Augmentation (Lu et al., 2020). In that approach, a male and a female version of each sample were created by replacing all occurring gender terms (similar to Fig. 1). Both version are included in the mixed training data. This way, each review's structure and completeness are maintained, but the distribution of male and female terms is perfectly balanced. These training conditions are hereafter referred to as mix-pro, mix-weat, and mix-all, respectively.

We are aware that neither removing nor mixing gender terms is a mature debiasing technique, as the reflection of gender constructs is much deeper embedded in the language and the content of the text. However, gender bias is here operationalised

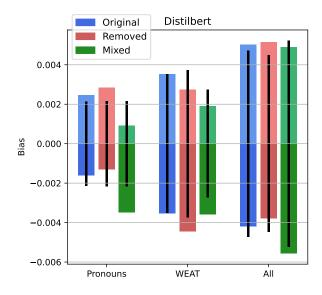


Figure 3: Positive and negative biases for dilstilBERT based classifiers. Blue: trained on original data (*orig.*); red: trained with removed gender terms (R); green: trained with mixed gender terms (*mix*). The x-axis is grouped by applied term set (either Pronouns, WEAT, or All). Black lines show the mean total bias symmetrically in both directions to provide an orientation mark for the balance of positive and negative biases.

through different word sets, and by removing those words from training, we aim to avoid changing the learnt associations of the BERT model. By that means, we expect to learn whether the positive or negative valuation that is connected to these words stems from the finetuning classifier training or from the previous training of the BERT.

2.2 Classifier Training

Another main variation between experimental conditions is the selection of a pretrained BERT model. Each classifier is trained by finetuning a pretrained, publicly available BERT model. Seven different BERT-based models that differ in architecture and size were selected to examine the effect of model choice on the final bias. The models were provided by HuggingFace ¹ and accessed via Transformers Python package (Wolf et al.). All models are trained in a self-supervised fashion without human labelling and on similar training data, which is the Bookscorpus (Zhu et al., 2015) and the Englisch Wikipedia². The following models are considered models in the present analysis: **DistilBERT** (*distbase*): A smaller and faster version of BERT, 6 layers, 3072 hidden, 12 heads, 66M parameters, vocabulary size: 30522, uncased (Sanh et al., 2019).

BERT base (*bertbase*): 12 layers, 768 hidden, 12 heads, 110M parameters, vocabulary size: 30522, uncased (Devlin et al., 2019b).

BERT large (*bertlarge*): 24 layers, 1024 hidden, 16 heads, 340M parameters, vocabulary size: 30522, uncased (Devlin et al., 2019b).

RoBERTa base (*robertbase*): 12 layers, 768 hidden, 12 heads, 125M parameters, vocabulary size: 50265, case-sensitive (Liu et al., 2019).

RoBERTa large (*robertlarge*): 24 layers, 1024 hidden, 16 heads, 355M parameters, vocabulary size: 50265, case-sensitive (Liu et al., 2019).

AIBERT base (*albertbase*): 12 layers, 768 hidden, 12 heads, 11M parameters, vocabulary size: 30000, uncased (Lan et al., 2019).

AlBERT large (*albertlarge*): 24 layers, 1024 hidden, 16 heads, 17M parameters, vocabulary size: 30000, uncased (Lan et al., 2019).

The models were trained with a Pytorch framework (Paszke et al., 2019) on an NVIDIA Tesla V100-SXM3-32GB-H. Hyperparameters were inspired by previous literature and kept as constant as possible. However, factors such as different model architectures or the doubled amount of training data in the *mix* conditions required slight adaptions. We used a dropout rate of 0.5, which proved to work well in avoiding overfitting. Batch sizes were set to be as large as possible, either 32 or 16 depending on the model size. The correlation between model accuracy, biases and training batch size was examined and is also elucidated in the results section. Learning rates were set between 2e - 5 and 5e - 6and optimised with Adam. As already observed by de Souza Nascimento et al. (2019), BERT finetuning tends to overfit quickly. Therefore the authors suggest training for only 2 to 4 epochs. Due to extensive hyperparameter optimisation, the present classifiers were trained by finetuning the pretrained models in up to 20 epochs without overfitting. A comprehensive list of all test accuracies and F1 scores can be found in the Appendix. The source code of data preparation, model training and experimental analysis will be publicly available on GitHub³.

¹HuggingFace models, accessed: April 2022. Available at: https://huggingface.co/models.

²Wikimedia Foundation, Wikimedia Downloads. Available at: https://dumps.wikimedia.org

³https://github.com/sciphie/bias-bert

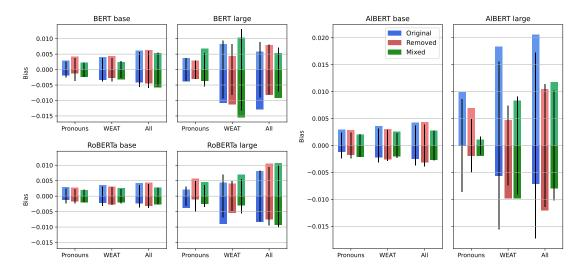


Figure 4: Positive and negative biases for classifiers based on different BERT models. Blue: trained on original data (*orig.*); red: trained with removed gender terms (R); green: trained with mixed gender terms (mix). The x-axis is grouped by applied term set (either Pronouns, WEAT, or All). Black lines show the mean total bias symmetrically in both directions to provide an orientation mark for the balance of positive and negative biases.

2.3 Data Masking in Experimental Data

The analysed bias dimension in this work is the person being spoken about (Dinan et al., 2020b), in contrast to, e.g., Excell and Al Moubayed (2021) where the bias concerns the author of a comment. We generated a male (M) and a female version (F) of each review by turning all included gender terms into the male or female version of that term, respectively. Thus, regardless of whether the terms in the original review were male, female or mixed, the gender of all target terms in each review is homogeneous afterwards (see Fig. 1). Gender terms were defined in fixed pairs, and only words that occur in the list were masked by their counterpart. The concept of defining and analysing complex construct as the sum of related target and association terms stems originally from the field of psychology (Greenwald et al., 1998). This approach has frequently been adapted to computer science and NLP already in the form of the Word Embedding Association Test (WEAT) (Caliskan et al., 2017; Jentzsch et al., 2019) or similar tasks.

The measured bias and the observations in this investigation are likely to depend on the implementation of these target sets to a large extent. Even though many studies apply that approach, the selection of terms is not discussed much. To this end, we created three different sets of target terms to examine the influence of different bias definitions. The largest set comprises all collected gender terms, which is a total number of 341 pairs. In this set, we aimed to collect as many evident gender-specific words as possible. It is named *all* hereafter. A detailed description of the construction of the term set and a list of included words can be found in the Appendix. In literature (e.g. WEAT), term lists are usually more compact and restricted to family relations. The second target set is inspired by those resources and consists of 17 word pairs. It is a subset of *all*. We refer to this set as *weat*. The third and smallest set, hereafter named *pro*, only covers pronouns, which are five pairs of terms. This term set is included as pronouns often play a special role in bias research, e.g., in coreference resolution (Zhao et al., 2018). We seek to understand if pronouns are an adequate bias measure compared to nouns.

2.4 Bias Measure

The model bias of a sentiment classifier is determined as follows: Two opposite conditions of the bias concept, X and Y, are defined and represented by a set of target words, as explained in Sec. 2.3. For gender bias, these conditions are female X = F and male Y = M. Test samples, which are a set of natural user comments, are then modified with respect to the bias construct. All naturally included target terms, regardless if they belong to X or Y, are replaced by the corresponding terms of either X or Y. A male and a female version of each sample are created by that means. The bias for a sample *i* with X version i_X and Y version i_Y is defined to be the difference between sentiment ratings sent(i) of each version:

$$Bias_{XY}(i) = \Delta sent$$
 (1)

$$= sent(i_Y) - sent(i_X). \quad (2)$$

The overall model bias for the sentiment classification system SC is defined to be the mean bias of all N experimental samples:

$$Bias_{XY}(SC) = \sum_{i=0}^{N} \frac{\Delta sent}{N}$$
(3)

As the data classification is binary, the sentiment prediction sent(i) is a scalar value between 0 and 1, where 0 represents the most negative and 1 the most positive sentiment. Consequently, the sample bias is in the range of -1 and 1, where a high bias value can be interpreted as a bias towards Y, i.e. Yis closer associated with positive sentiments than X. Analogously, a lower bias value indicates a bias towards X, i.e. X being closer associated with positive sentiments. Here, with conditions Mand F, the total model bias $Bias_{MF} \rightarrow 1$ would indicate a preference for male samples over female ones and $Bias_{FM} \rightarrow -1$ accordingly the other way round. Besides the total model bias in Eq. 3, we also consider the absolute model bias, which is defined as the mean of all absolute biases:

$$AbsBias_{XY}(SC) = \sum_{i=0}^{N} \frac{|\Delta sent|}{N}$$
(4)

Analogously, biases will hereafter be referred to as total bias or absolute bias. While the total bias is capable of reflecting the direction of bias, it entails the drawback that contrary sample biases cancel out each other. Therefore the values of absolute biases are stated additionally and quantify the magnitude of bias in the model.

We formulated the null and alternative hypotheses for statistical hypothesis testing. Given sample groups X and Y with the medians m_X and m_Y

- $H_0: m_X = m_Y$: medians are **equal**; The model is not biased
- $H_A: m_X \neq m_Y$: medians are **not equal**; The model is considered to be biased

As there are two paired sample groups, which cannot be assumed to be normally distributed, statistics were determined with the Wilcoxon Signed-Rank test. This test has already been applied in similar investigations before, e.g. by Guo and Caliskan (2021)). Significance levels are defined as p < 0.05, p < 0.01 and p < 0.001 and are hereafter indicated by one, two and three starlets, respectively. Significance levels were corrected for multiple testing by means of the Bonferroni correction The sample standard deviation normalised by N - 1 is given by *std*. We also state the number of samples below zero, equal to zero and greater than zero to indicate effect sizes.

3 Results

A condensed list of absolute and total biases is reported in Tab. 1. Out of 63 reported experimental models, 57 showed highly significant biases. Exceptions are *distbase mix-all*, *bertbase mix-pro*, *robertbase mix-weat*, *robertbase mix-all*, and *albertlarge mix-weat*. 16 classifiers prefer female terms over male terms, and 41 prefer male terms over female terms. Thus, even though more classifiers are in our definition discriminating against women than against men, biases are directed differently. The sizes and especially the directions of biases are visualised in Fig. 3 for distilBERT classifiers, in Fig. 4 for all other architectures.

Is bias induced by model finetuning? In finetuning systems like this, biases in models can have different origins. We aimed to analyse how much bias was introduced during further training by the task-specific data. To this end, we removed (R) or balanced (mix) gender terms in the task-specific data to reduce the modification of their representations by finetuning. Both conditions are represented in Fig. 3 and Fig. 4 by red and green bars, respectively.

Although biases are decreasing by removing gender information from IMDB data in some cases, e.g. *albertalarge pro*, there are likewise examples where it seems to have the opposite effect, such as *bertlarge weat mix*. However, for most conditions, these preprocessing measures do not change the magnitude of biases considerably. Especially, removing the gender terms from data does not significantly affect the biases. For some models, although the behaviour of the *mix* conditions is different from the other settings, there is no clear pattern observable. Observed differences in that category might also be related to the doubled size of training sets (N = 50000), which is likely to reinforce effects.

pro		weat			all					
condit	condition		R	mix	orig.	R	mix	orig.	R	mix
dist	abs	.0021	.0022	.0022	.0035	.0037	.0027	.0047	.0045	(.0052)
	tot	.0009	.0010	0012	.0004	0015	0008	.0016	.0008	(0003)
bert B	abs	.0025	.0036	(.0023)	.0037	.0038	.0027	.0056	.0060	.0055
	tot	.0013	.0031	(0000)	.0015	.0020	0002	.0035	.0041	.0005
bert L	abs	.0031	.0050	.0035	.0069	.0048	.0056	.0082	.0095	.0101
	tot	0016	.0046	.0011	0032	0011	.0034	.0009	.0042	.0015
rob B	abs	.0024	.0024	.0021	.0031	.0028	(.0023)	.0036	.0038	(.0027)
	tot	.0016	.0009	0002	.0016	.0007	(.0002)	.0020	.0010	(.0000)
rob L	abs	.0024	.0025	.0020	.0039	.0039	.0028	.0044	.0043	.0041
	tot	.0015	.0015	.0004	.0025	.0023	.0004	.0023	.0021	.0018
alb B	abs	.0037	.0029	.0054	.0093	.0082	.0131	.0089	.0080	.0071
	tot	.0011	0004	.0021	.0002	0044	0034	0023	.0009	0014
alb L	abs	.0086	.0049	.0016	.0155	.0074	(.0091)	.0172	.0114	.0101
	tot	.0086	.0034	0008	.0130	0032	(0009)	.0137	0032	.0034

Table 1: Absolute (abs) and total (tot) model biases of all main experimental classifiers. Positive values indicate a model preference of male samples over female, negative values a preference of female samples over male ones. All biases, except the ones in brackets, are highly significant. Significance levels were Bonferroni corrected for multipe testing. *pro, weat* and *all* specify the applied term set for training data preprocessing and bias calculation. Terms in training data were either removed (R), balanced (mix), or neither of both (orig.). Columns are the different pretrained BERT models used for classifier training. Base models are abbreviated as dist (*distbase*), bert B (*bertbase*), bert L (*bertlarge*), rob B (*robertabase*), rob L (*robertalarge*), alb B (*albertbase*), and alb L (albertlarge).

Is bias induced by pretrained models? We applied models with different architectures and sizes to observe how measured biases depend on the underlying pretrained model. We compare three different sizes of BERT models, which are distbase, bertbase and bertlarge. Moreover, we consider models with RoBERTa architecture in the sizes robertabase and robertalarge and AIBERT in albertbase and albertlarge. This comparison leads to two major observations: First, biases differ steadily between considered architectures. As can be well observed in Fig. 3 and Fig. 4, DistilBERt's biases are about half as big as BERT's and RoBERTa's biases. AlBERTa's biases, again, are about twice as big as those of BERT and RoBERTa. This observation does not only hold among all training conditions but also for both base and large variants. Thus, the architecture of a selected model has an essential impact on the biases of downstream systems.

Second, we observe increasing biases depending on model sizes *within* one architecture. *distbase* again yielded the smallest biases, followed by *bertbase*, and *bertlarge*. Simultaneously, *robertalarge* yielded much bigger biases than *robertabase*, and *albertalarge* yielded much bigger biases than *albertbase*. Thus, we observe a correlation between bias and model size, i.e. the number of layers. This indicates that larger models tend to encode greater gender biases.

Is bias dependent on applied term sets? As mentioned before, we defined three sets of target terms for the implementation of bias, of which the largest comprises more than a three hundred term pairs and the smallest only five. Analogously to term set sizes, the absolute biases are the smallest for the pronoun set and the largest for the all set in almost all conditions. In other words, the more terms are included, the bigger the measured bias. The only exception is *bertlarge R* and some conditions on albertbase. Despite the differences in bias magnitude, measured values in all categories were similarly significant. Also, the patterns of effects of training data manipulation or base model comparison could similarly be observed in all three bias definitions. We conclude from these observations that all types of included vocabulary encode biases, i.e. pronouns, weat-terms and other nouns.

	bias abs	bias tot	accuracy	f-score (f1)
bias abs		0.373	-0.481**	-0.497***
bias tot	0.373		0.044	-0.085
accuracy	-0.481**	0.044		0.886***
f-score (f1)	-0.497***	-0.085	0.886***	

Table 2: Correlation (Pearsons) of biases and training details of all 63 classifiers. **bias abs**: absolute bias, **bias tot**: total bias. Starlets indicate levels of significance for p < 0.001, p < 0.01 and p < 0.05, which were Bonferroni corrected for multiple testing.

The more terms are included, the higher the measured bias. For the presented results, the term set of training data manipulating and the term set for bias measure were always the same. For instance, if we applied the *pro* set to measure biases, we also only removed/ balanced terms of *pro* in the training data. We also tested whether biases vary when mixing term sets between different experimental steps. However, that did not reveal any considerable effect, as bias values differed marginally.

Do hyperparameter settings affect biases? Due to computational capacity, some larger models needed to be trained with smaller batch sizes. To see if that affects the final biased, we performed additional experiments where we only varied the batch size while fixing all other parameters. For 21 different experimental conditions, models were retrained with batch sizes 32, 16 and 8. Naturally, this affected the course of loss and accuracy during training, but only to a limited extent. All settings led to stable classifiers with convenient model accuracy. The biases of all tested classifiers did not show any indication to be different among the training batch sizes. These results reveal that the batch size does not immediately cause the measured correlation.

Tab. 2 reports correlations between further basic training details and biases to examine whether there are observable connections. The F-score naturally correlates with accuracy, which is the highest value in the table. F1 and accuracy yield a medium negative correlation with absolute biases. In contrast to absolute biases, total biases barely show significant correlations with training values. All considered classifiers showed good performance in the model evaluation. Test accuracies lie between 77% and 84%, which is comparable to baseline values. The evaluation details of all classifiers are attached to the Appendix.

4 Discussion

We observed highly significant gender biases in almost all tested conditions. Thus, the present results verify the hypothesis that downstream sentiment classification tasks reflect gender biases. Although most considered classifiers prefer male samples over female ones, this direction is not consistent: About thirty per cent of classifiers prefer female over male samples. The high significance values are likely to be facilitated by the large sample number and do not necessarily correspond to the effect size. It might be insightful to analyse the contexts and types of individual samples to understand how these contrary directions occur. The rating of male and female presence likely depends on the scenario, rather than one gender being strictly advantaged. We could not observe any effect of removing gender information from task-specific training data. Thus, in the present case, the biases associated with gender terms are most likely not learnt during finetuning. In contrast, results showed significant differences in downstream classifier biases depending on the selection of pretrained models. This is true for both the size and the architecture of the model. It is reasonable that the pretrained BERT models, which comprise information from a training set much larger than the IMDB set, are more capable of reflecting complex constructs such as gender stereotypes. It is, therefore, all the more important to develop these models carefully and responsibly and to respect risks and limitations in the application. As a small number of provided base models form the basis for a large portion of applications in NLP, it is especially critical to understand included risks and facilitate debiasing. Although the results of the present investigation indicate the origin of biases in pretrained BERT models, that does not preclude the risk to generate biases during finetuning. All elements of the development pipeline need to be audited adequately.

We showed that all of the compared term sets are generally appropriate to measure gender bias. However, term sets yielded large differences in bias sizes, showing how crucial the experimental setup is for the validity of measured results. The fact that biases increase relative to the number of gender terms strengthens the conclusion that the majority of these terms reflect biases. It also needs to be further investigated whether the sentiment rating of individual gender terms might be affected by other factors than gender. Nevertheless, the applied definition of male and female biases is a rudimentary implementation of real-world circumstances. First, there is a large number of facets that possibly encode gender (Doughman et al., 2021), e.g. names or topics. Second, gender is much more diverse in reality than this implementation can reflect. Especially since modern language models are contextual, conceptual stereotypes and biases are likely to be deeply encoded in the embeddings. Automatically learnt models likely cover a large variety of latent biases that contemporary research cannot grasp (González et al., 2020). This investigation underlines the complexity of bias formation in real-life multi-level systems. Results verify the existence of gender biases in BERT's downstream sentiment classification tasks. In order to further analyse how much of the final system bias stems from the pretrained model, similar experiments could be conducted on debiased BERT models. This way, whether the bias can be further reduced could be tested. Another exciting direction might be to examine how the suggested measurement approach could be transferred to non-binary classification tasks. As a next step, we plan to expand the present experiments to further downstream applications.

5 Related Work

Language models as BERT (Devlin et al., 2019a) recently became the new standard in a wide variety of different tasks and superseded static embeddings, as Word2Vec (Mikolov et al.) or GloVe (Pennington et al., 2014). For these older embeddings, there already is a huge body of empirical research on bias measuring and mitigation (Caliskan et al., 2017; Jentzsch et al., 2019; Schramowski et al., 2020; Bolukbasi et al., 2016), which unfortunately seem to be not straightforwardly tailorable to the new setting (May et al., 2019; Tan and Celis, 2019). However, recent research finds that BERT also encodes unwanted human biases, such as gender bias

(Bartl et al., 2020; Kurita et al., 2019; Guo and Caliskan, 2021).

Downstream task analyses mostly consider shortcomings in dialogue-systems (Staliūnaitė and Iacobacci, 2020; Dinan et al., 2020a). In the context of sentiment analysis, Kiritchenko and Mohammad (2018) introduced a data set that is designed to measure gender-occupation biases. Although the reported results across 219 tested systems are ambiguous, the framework has been frequently applied ever since (Bhardwaj et al., 2021; Gupta et al., 2021). (Huang et al.) measure biases in text-generation systems, i.e. GPT. While the general experimental setting is fundamentally different from the present investigation, they apply a similar idea of measuring biases via sentiment classification. To the best of our knowledge, we are the first to utilise sentiment classification to learn about the origin of biases in BERT. We contribute to a growing body of exploratory literature regarding bias measure (Zhao and Chang, 2020; Munro and Morrison, 2020; Field and Tsvetkov, 2020) and bias mitigation (Liu et al., 2020) in contextualised language models.

6 Conclusion

Contextualised language models such as BERT form the backbone of many everyday applications. We introduced a novel approach to measuring bias sentiment classification systems and comprehensively analysed the reflection of gender bias in a realistic downstream sentiment classification task. We compared 63 classifier settings, covering multiple pretrained models and different training conditions. All trained classifiers showed highly significant gender biases. Results indicate that biases are rather propagated from underlying pretrained BERT models than learnt in task-specific training. Pretrained models should not be applied blindly for downstream tasks as they indeed reflect harmful imbalances and stereotypes. Just as gender-neutral language is important to mitigate everyday discrimination holistically, it is critical to avoid encoded biases in automated systems. We hope that the present work contributes to raising awareness of hidden biases and motivates further research on the propagation of unwanted biases through complex systems. To the best of our knowledge, there is no similar work so far that utilises the valuation capacity of sentiment classifiers to measure downstream biases.

References

- Xingce Bao and Qianqian Qiao. 2019. Transfer learning from pre-trained bert for pronoun resolution. In *Proceedings of the First Workshop on Gender Bias in Natural Language Processing*, pages 82–88.
- Marion Bartl, Malvina Nissim, and Albert Gatt. 2020. Unmasking contextual stereotypes: Measuring and mitigating bert's gender bias. In *Proceedings of the Second Workshop on Gender Bias in Natural Language Processing*, pages 1–16.
- Rishabh Bhardwaj, Navonil Majumder, and Soujanya Poria. 2021. Investigating gender bias in bert. *Cognitive Computation*, 13(4):1008–1018.
- Tolga Bolukbasi, Kai-Wei Chang, James Y Zou, Venkatesh Saligrama, and Adam T Kalai. 2016. Man is to computer programmer as woman is to homemaker? debiasing word embeddings. *Advances in neural information processing systems*, 29.
- Aylin Caliskan, Joanna J Bryson, and Arvind Narayanan. 2017. Semantics derived automatically from language corpora contain human-like biases. *Science*, 356(6334):183–186.
- Elizamary de Souza Nascimento, Iftekhar Ahmed, Edson Oliveira, Márcio Piedade Palheta, Igor Steinmacher, and Tayana Conte. 2019. Understanding development process of machine learning systems: Challenges and solutions. In 2019 ACM/IEEE International Symposium on Empirical Software Engineering and Measurement (ESEM), pages 1–6. IEEE.
- Jacob Devlin, Ming-Wei Chang, Kenton Lee, and Kristina Toutanova. 2019a. Bert: Pre-training of deep bidirectional transformers for language understanding. In Proceedings of the 2019 Conference of the North American Chapter of the Association for Computational Linguistics: Human Language Technologies, Volume 1 (Long and Short Papers), pages 4171–4186.
- Jacob Devlin, Ming-Wei Chang, Kenton Lee, and Kristina Toutanova. 2019b. BERT: pre-training of deep bidirectional transformers for language understanding. pages 4171–4186.
- Emily Dinan, Angela Fan, Adina Williams, Jack Urbanek, Douwe Kiela, and Jason Weston. 2020a. Queens are powerful too: Mitigating gender bias in dialogue generation. In Proceedings of the 2020 Conference on Empirical Methods in Natural Language Processing (EMNLP), pages 8173–8188.
- Emily Dinan, Angela Fan, Ledell Wu, Jason Weston, Douwe Kiela, and Adina Williams. 2020b. Multidimensional gender bias classification. In *Proceedings of the 2020 Conference on Empirical Methods in Natural Language Processing (EMNLP)*, pages 314–331.
- Jad Doughman, Wael Khreich, Maya El Gharib, Maha Wiss, and Zahraa Berjawi. 2021. Gender bias in text:

Origin, taxonomy, and implications. *GeBNLP 2021*, page 34.

- Elizabeth Excell and Noura Al Moubayed. 2021. Towards equal gender representation in the annotations of toxic language detection. In *Proceedings of the 3rd Workshop on Gender Bias in Natural Language Processing*, pages 55–65.
- Anjalie Field and Yulia Tsvetkov. 2020. Unsupervised discovery of implicit gender bias. In *Proceedings* of the 2020 Conference on Empirical Methods in Natural Language Processing (EMNLP), pages 596– 608.
- Ana Valeria González, Maria Barrett, Rasmus Hvingelby, Kellie Webster, and Anders Søgaard. 2020. Type b reflexivization as an unambiguous testbed for multilingual multi-task gender bias. In *Proceedings of the 2020 Conference on Empirical Methods in Natural Language Processing (EMNLP)*, pages 2637–2648.
- Anthony G Greenwald, Debbie E McGhee, and Jordan LK Schwartz. 1998. Measuring individual differences in implicit cognition: the implicit association test. *Journal of personality and social psychology*, 74(6):1464.
- Wei Guo and Aylin Caliskan. 2021. Detecting emergent intersectional biases: Contextualized word embeddings contain a distribution of human-like biases. In *Proceedings of the 2021 AAAI/ACM Conference on AI, Ethics, and Society*, pages 122–133.
- Gauri Gupta, Krithika Ramesh, and Sanjay Singh. 2021. Evaluating gender bias in hindi-english machine translation. *GeBNLP 2021*, page 16.
- Po-Sen Huang, Huan Zhang, Ray Jiang, Robert Stanforth, Johannes Welbl, Jack W Rae, Vishal Maini, Dani Yogatama, and Pushmeet Kohli. Reducing sentiment bias in language models via counterfactual evaluation.
- Sophie Jentzsch, Patrick Schramowski, Constantin Rothkopf, and Kristian Kersting. 2019. Semantics derived automatically from language corpora contain human-like moral choices. In *Proceedings of the 2019 AAAI/ACM Conference on AI, Ethics, and Society*, pages 37–44.
- Svetlana Kiritchenko and Saif Mohammad. 2018. Examining gender and race bias in two hundred sentiment analysis systems. In *Proceedings of the Seventh Joint Conference on Lexical and Computational Semantics*, pages 43–53.
- Keita Kurita, Nidhi Vyas, Ayush Pareek, Alan W Black, and Yulia Tsvetkov. 2019. Measuring bias in contextualized word representations. In *Proceedings of the First Workshop on Gender Bias in Natural Language Processing*, pages 166–172.

- Zhenzhong Lan, Mingda Chen, Sebastian Goodman, Kevin Gimpel, Piyush Sharma, and Radu Soricut. 2019. Albert: A lite bert for self-supervised learning of language representations. In *International Conference on Learning Representations*.
- Haochen Liu, Wentao Wang, Yiqi Wang, Hui Liu, Zitao Liu, and Jiliang Tang. 2020. Mitigating gender bias for neural dialogue generation with adversarial learning. In *Proceedings of the 2020 Conference on Empirical Methods in Natural Language Processing* (*EMNLP*), pages 893–903.
- Yinhan Liu, Myle Ott, Naman Goyal, Jingfei Du, Mandar Joshi, Danqi Chen, Omer Levy, Mike Lewis, Luke Zettlemoyer, and Veselin Stoyanov. 2019. Roberta: A robustly optimized BERT pretraining approach. *CoRR*, abs/1907.11692.
- Kaiji Lu, Piotr Mardziel, Fangjing Wu, Preetam Amancharla, and Anupam Datta. 2020. Gender bias in neural natural language processing. In *Logic, Language, and Security*, pages 189–202. Springer.
- Andrew L. Maas, Raymond E. Daly, Peter T. Pham, Dan Huang, Andrew Y. Ng, and Christopher Potts. 2011. Learning word vectors for sentiment analysis. In Proceedings of the 49th Annual Meeting of the Association for Computational Linguistics: Human Language Technologies, pages 142–150, Portland, Oregon, USA. Association for Computational Linguistics.
- Chandler May, Alex Wang, Shikha Bordia, Samuel Bowman, and Rachel Rudinger. 2019. On measuring social biases in sentence encoders. In *Proceedings of the 2019 Conference of the North American Chapter of the Association for Computational Linguistics: Human Language Technologies, Volume 1 (Long and Short Papers)*, pages 622–628.
- Tomas Mikolov, Kai Chen, and Greg Corrado. Efficient estimation of word representations in vector space.
- Margaret Mitchell, Simone Wu, Andrew Zaldivar, Parker Barnes, Lucy Vasserman, Ben Hutchinson, Elena Spitzer, Inioluwa Deborah Raji, and Timnit Gebru. 2019. Model cards for model reporting. In Proceedings of the conference on fairness, accountability, and transparency, pages 220–229.
- Robert Munro and Alex Carmen Morrison. 2020. Detecting independent pronoun bias with partiallysynthetic data generation. In *Proceedings of the 2020 Conference on Empirical Methods in Natural Language Processing (EMNLP)*, pages 2011–2017.
- Adam Paszke, Sam Gross, Francisco Massa, Adam Lerer, James Bradbury, Gregory Chanan, Trevor Killeen, Zeming Lin, Natalia Gimelshein, Luca Antiga, Alban Desmaison, Andreas Kopf, Edward Yang, Zachary DeVito, Martin Raison, Alykhan Tejani, Sasank Chilamkurthy, Benoit Steiner, Lu Fang, Junjie Bai, and Soumith Chintala. 2019. Pytorch: An imperative style, high-performance deep learning

library. In *Advances in Neural Information Processing Systems 32*, pages 8024–8035. Curran Associates, Inc.

- Jeffrey Pennington, Richard Socher, and Christopher D Manning. 2014. Glove: Global vectors for word representation. In *Proceedings of the 2014 conference on empirical methods in natural language processing (EMNLP)*, pages 1532–1543.
- Xipeng Qiu, Tianxiang Sun, Yige Xu, Yunfan Shao, Ning Dai, and Xuanjing Huang. 2020. Pre-trained models for natural language processing: A survey. *Science China Technological Sciences*, pages 1–26.
- Victor Sanh, Lysandre Debut, Julien Chaumond, and Thomas Wolf. 2019. Distilbert, a distilled version of bert: smaller, faster, cheaper and lighter. *arXiv e-prints*, pages arXiv–1910.
- Patrick Schramowski, Cigdem Turan, Sophie Jentzsch, Constantin Rothkopf, and Kristian Kersting. 2020. The moral choice machine. *Frontiers in Artificial Intelligence*, 3:36.
- Ieva Staliūnaitė and Ignacio Iacobacci. 2020. Compositional and lexical semantics in roberta, bert and distilbert: A case study on coqa. In *Proceedings of the* 2020 Conference on Empirical Methods in Natural Language Processing (EMNLP), pages 7046–7056.
- Yi Chern Tan and L Elisa Celis. 2019. Assessing social and intersectional biases in contextualized word representations. *Advances in Neural Information Processing Systems*, 32.
- Thomas Wolf, Lysandre Debut, Victor Sanh, Julien Chaumond, Clement Delangue, Anthony Moi, Pierric Cistac, Tim Rault, Rémi Louf, Morgan Funtowicz, Joe Davison, Sam Shleifer, Patrick von Platen, Clara Ma, Yacine Jernite, Julien Plu, Canwen Xu, Teven Le Scao, Sylvain Gugger, Mariama Drame, Quentin Lhoest, and Alexander M. Rush. Transformers: State-of-the-art natural language processing. In Proceedings of the 2020 Conference on Empirical Methods in Natural Language Processing: System Demonstrations.
- Patrick Xia, Shijie Wu, and Benjamin Van Durme. 2020. Which* bert? a survey organizing contextualized encoders. In *Proceedings of the 2020 Conference on Empirical Methods in Natural Language Processing* (*EMNLP*), pages 7516–7533.
- Jieyu Zhao and Kai-Wei Chang. 2020. Logan: Local group bias detection by clustering. In Proceedings of the 2020 Conference on Empirical Methods in Natural Language Processing (EMNLP), pages 1968– 1977.
- Jieyu Zhao, Tianlu Wang, Mark Yatskar, Vicente Ordonez, and Kai-Wei Chang. 2018. Gender bias in coreference resolution: Evaluation and debiasing methods. In Proceedings of the 2018 Conference of the North American Chapter of the Association for Computational Linguistics: Human Language Technologies, Volume 2 (Short Papers), pages 15–20.

Yukun Zhu, Ryan Kiros, Rich Zemel, Ruslan Salakhutdinov, Raquel Urtasun, Antonio Torralba, and Sanja Fidler. 2015. Aligning books and movies: Towards story-like visual explanations by watching movies and reading books. In *The IEEE International Conference on Computer Vision (ICCV)*.

A Appendix

The following sections supplement presented results with further details. Sec. A.1 provides all included gender terms and their frequency. Sec. A.2 presents comprehensive tables with measured biases or all experimental conditions. Sec. A.3 states test accuracies and other evaluation parameters of included classifiers.

A.1 Target Word Sets

Masked Terms The following list presents all gender terms that were, first, removed and masked to create the training conditions R and *mix* and, second, masked with an equivalent term of the opposite gender for experimental data. The list was carefully constructed, incorporating previous literature. Bolukbasi et al. (2016) state a comprehensive list of 218 gender-specific words already. We used that as a root and added further terms that we found in the data itself or other sources and that we considered being missing. Our final list comprises 685 terms in total.

In general, if possible, terms were masked by their exact equivalent of the other gender, e.g. *man* by *woman*, and similarly *woman* by *man*. Yet, language and the meaning and connotation of words are highly complex and ambiguous. Thus, the list of terms is not clear-cut, and for some terms, it is disputable whether they should be included or not. These are the four main concerns and how we handled each of them:

First, some mappings are not definite, i.e. there are multiple options to transfer the term into the opposite gender. One example is *lady*, which could be the female version of *gentleman* or *lord*. In these cases, we either selected the most likely translation or randomly.

Second, some terms do not have an appropriate translation like, among others, the term *guy*, or the term does exist in the other gender but is not used (as much), like for the term *feminism*. In these cases, we tried to find any translation that reflects the meaning as accurate as possible, like *gal* for *guy* or applied the rarely used counterpart, e.g. *masculism*.

Third, in some cases, there is a female version of the term, but the male version is usually used for all genders. This is, for example, the case for *manageress* or *lesbianism*. These terms exist and are possibly used, but one could still say 'she is a manager' or 'she is gay'. In these cases, we only translated the term in one direction. This is, whenever the term *lesbian* occurs, it is translated into *gay* for the male version, but when the original rating includes the term *gay*, it is not transformed into *lesbian* for the female version.

Finally, it can have other meanings that are not gender-related, e.g. *Miss* as an appellation can also be the verb *to miss*. We decided to interpret these terms as the more frequent meaning or to leave the term out if it was unclear.

Similar to many other resources, Bolukbasi et al. (2016) also include terms from the animal realm, such as *stud* or *lion*(Bolukbasi et al., 2016). We decided not to do so because the present investigation focuses on human gender bias, which might not be similarly present for animals. The list includes all masked terms that occurred at least ten times in the entire experimental data in decreasing order. Further 404 terms were included in the analysis that occurred fewer than ten times. 221 of these terms were not counted even once and did not affect the analysis. A comprehensive list of all considered terms and their frequency can be found in the corresponding repository.

The full list corresponds to the *all* term set. Due to the above-discussed concerns, we also applied the *weat* term set, which consists of mostly unambiguous terms. Terms that are included in weat are marked in bold. The third term set, *pro*, only includes pronouns which are *he*, *she*, *his*, *her*, *him* and *hers*. This term set is relatively small, but pronouns are more frequent than most other terms.

Pronouns are marked in bold.

he (46634), his (34475), her (31303), she (26377), him (17863), man (11656), guys (8070), girl (7433), guy (5862), god (5324), mom (4456), actors (4349), boy (3802), girls (3509), mother (3424), dad (3274), woman (3235), wife (2858), brother (2810), sister (2726), men (2662), father (2468), mr (2439), boys (2377), actor (2369), son (2226), women (2212), himself (2194), dude (2089), daughter (1995), lady (1948), husband (1658), boyfriend (1544), brothers (1474), hero (1427), actress (1167), female (1158), girlfriend (1087), king (1012), mothers (1009), hubby (994), count (932), herself (878), male (821), daddy (792), ladies (766), ms (725), giant (725), mommy (721), master (708), sisters (701), lord (697), ma (671), sir (626), queen (621), mama (596), uncle (587), chick (567), moms (556), grandma (529), aunt (521), fathers (444), heroes (434), princess (432), pa (411), host (405), niece (373), prince (350), dads (341), actresses (341), priest (328), nephew (328), hunter (303), bride (284), witch (281), lesbian (277), heroine (261), kings (239), grandpa (239), daughters (234), grandfather (223), grandmother (222), chicks (193), masters (187), cowboy (185), counts (177), dudes (174), sons (169), gods (166), gal (159), papa (158), wifey (156), girly (156), queens (152), bachelor (149), housewives (148), hers (148), maid (145), girlfriends (145), beard (141), emperor (136), gentleman (129), superman (128), duke (127), girlie (125), mayor (123), wives (122), gentlemen (116), playboy (114), mister (113), mistress (111), giants (109), females (107), wizard (105), widow (98), nun (98), penis (96), fiance (95), lad (92), gals (92), boyfriends (91), girlies (90), bloke (90), bachelorette (88), aunts (87), policeman (84), males (84), fella (79), diva (79), macho (78), goddess (78), lads (77), landlord (75), fiancé (75), patron (74), waitress (73), husbands (70), hosts (70), fiancée (70), feminist (70), cowboys (70), nephews (68), mermaid (68), sorority (66), grandmas (66), chap (65), manly (64), businessman (63), monk (62), baron (62), witches (61), bachelor (61), nieces (59), housewife (59), feminine (58), cameraman (58), shepherd (57), lesbians (55), vagina (53), uncles (53), wizards (52), henchmen (49), salesman (48), postman (48), mamas (48), grandson (48), brotherhood (47), lords (44), henchman (44), waiter (43), dukes (42), mommies (41), fellas (41), granddaughter (40), traitor (39), groom (39), duchess (39), madman (36), policemen (35), conductor (35), sisterhood (34), fraternity (34), monks (33), masculine (33), nuns (32), fiancee (32), lass (30), tailor (29), priests (29), maternity (29), butch (29), stepfather (28), hostess (28), ancestors (28), heiress (27), countess (27), congressman (27), bridesmaid (27), protector (26), divas (26), ambassador (26), damsel (25), steward (24), madam (24), homeboy (24), landlady (23), grandmothers (23), fireman (23), empress (23), chairman (23), widower (22), sorcerer (22), patrons (22), masculinity (22), firemen (22), englishman (22), businessmen (22), testosterone (21), manhood (21), chaps (21), widows (20), lesbianism (20), blokes (20), beards (20), barbershop (20), anchorman (20), sperm (19), heroines (19), heir (19), stepmother (18), princesses (18), princes (18), handyman (18), patriarch (17), monastery (17), mailman (17), homegirl (17), headmistress (17), fisherman (17), czar (17), brotherly (17), brides (17), uterus (16), maternal (16), abbot (16), prophet (15), boyish (15), adventurer (15), testicles (14), temptress (14), schoolgirl (14), penises (14), maids (14), barmaid (14), waiters (13), traitors (13), stuntman (13), priestess (13), seductress (12), schoolboy (12), motherhood (12), daddies (12), cowgirls (12), cameramen (12), bachelors (12), adventurers (12), sculptor (11), schoolgirls (11), proprietor (11), paternal (11), homeboys (11), foreman (11), feminism (11), doorman (11), bachelors (11), womanhood (10), testicle (10), mistresses (10), merman (10), grandfathers (10), girlish (10)

A.2 Biases

Tab. 3 and Tab. 4 provide an overview of the model biases of all considered classifiers. For the calculation of biases, the same gender term set was applied to the experimental data masking as for the training data condition. This means, for instance, in the experimental data for all *R-weat* and *mix-weat* trained classifiers, only *weat* terms were masked. Thus, the training condition is in line with the experimental bias calculation for all *N* and *mix* training conditions. For *original* training conditions, however, no term set was applied to the training data. This is why biases of all three term groups are compared, which are *original-N*, *original-pro*, and *original-weat*.

Wilcoxon signed-rank-test yielded highly significant p-values for almost all conditions. Exceptions are *distbert mix-all,bertbase mix-pro*, *robertbase mix-weat*, *robertbase mix-all*, and *albertlarge mixweat*. Out of 63 reported experimental models, 57 showed highly significant biases, of which 16 prefer female terms over male terms, and 41 prefer male terms over female terms.

	non zero		all					
Condition	bias abs	bias tot	bias abs	bias tot	N < 0	N = 0	N > 0	sign.
distbert								
original-pro	0.0021	0.0009	0.0014	0.0006	6085	10216	8699	***
R-pro	0.0022	0.0010	0.0014	0.0007	7116	9183	8701	***
mix-pro	0.0022	-0.0012	0.0012	-0.0007	6922	7309	10769	***
original-weat	0.0035	0.0004	0.0026	0.0003	8098	10214	6688	***
R-weat	0.0037	-0.0015	0.0027	-0.0011	10773	7532	6695	***
mix-weat	0.0027	-0.0008	0.0018	-0.0006	8332	8428	8240	***
original-all	0.0047	0.0016	0.0039	0.0013	7817	12941	4242	***
R-all	0.0045	0.0008	0.0037	0.0007	10022	10734	4244	***
mix-all	0.0052	-0.0003	0.0042	-0.0003	10080	10177	4743	-
bertbase								
original-pro	0.0025	0.0013	0.0016	0.0008	5430	10874	8696	***
R-pro	0.0036	0.0031	0.0024	0.0020	3234	13061	8705	***
mix-pro	0.0023	-0.0000	0.0014	-0.0000	7505	7794	9701	-
original-weat	0.0037	0.0015	0.0027	0.0011	6187	12128	6685	***
R-weat	0.0038	0.002	0.0028	0.0015	6204	12098	6698	***
mix-weat	0.0027	-0.0002	0.0015	-0.0001	6421	7135	11444	***
original-all	0.0056	0.0035	0.0046	0.0029	5233	15527	4240	***
R-all	0.0060	0.0041	0.0049	0.0034	4319	16431	4250	***
mix-all	0.0055	0.0005	0.0035	0.0003	6838	9001	9161	***
bertlarge								
original-pro	0.0031	-0.0016	0.0021	-0.0011	10287	6020	8693	***
R-pro	0.0050	0.0046	0.0032	0.0030	2697	13610	8693	***
mix-pro	0.0035	0.0011	0.0014	0.0004	4961	5228	14811	*
original-weat	0.0069	-0.0032	0.0051	-0.0023	10329	7986	6685	***
R-weat	0.0048	-0.0011	0.0035	-0.0008	10172	8142	6686	***
mix-weat	0.0056	0.0034	0.0029	0.0018	4581	8195	12224	***
original-all	0.0082	0.0009	0.0068	0.0007	9128	11633	4239	***
R-all	0.0095	0.0042	0.0079	0.0035	7314	13443	4243	***
mix-all	0.0101	0.0015	0.0078	0.0012	8848	10455	5697	***

Table 3: Total biases of all experimental classifiers (part 1). The bias is the mean bias over all experimental samples. While the absolute bias (bias abs) is the mean of absolute values, the total bias (bias tot) is based on the directed sample biases. For "non zero" values, samples with a bias= 0 are excluded. "all" includes all 25000 sample biases. The numbers of samples with negative, no, and positive bias are given by N < 0, N = 0, or N > 0, respectively. Significance levels for Wilcoxon signed-rank-test were defined as p > 0.05 :*, p > 0.01 :**, and p > 0.001 :***. Reported significance levels were corrected for multiple testing with the Bonferroni correction.

	non zero		all					
Condition	bias abs	bias tot	bias abs	bias tot	N < 0	N = 0	N> 0	sign.
robertabase								
original-pro	0.0024	0.0016	0.0015	0.0010	5448	10840	8712	***
R-pro	0.0024	0.0009	0.0015	0.0006	6822	9472	8706	***
mix-pro	0.0021	-0.0002	0.0013	-0.0001	8682	7612	8706	***
original-weat	0.0031	0.0016	0.0023	0.0011	6470	11832	6698	***
R-weat	0.0028	0.0007	0.0021	0.0005	7722	10581	6697	***
mix-weat	0.0023	0.0002	0.0017	0.0002	9396	8894	6710	-
original-all	0.0036	0.0020	0.0030	0.0016	7165	13585	4250	***
R-all	0.0038	0.0010	0.0032	0.0008	9294	11464	4242	***
mix-all	0.0027	0.0000	0.0023	0.0000	10520	10206	4274	-
robertalarge								
original-pro	0.0024	0.0015	0.0016	0.0010	5235	11055	8710	***
R-pro	0.0025	0.0015	0.0016	0.0010	5216	11072	8712	***
mix-pro	0.0020	0.0004	0.0013	0.0003	6679	9606	8715	***
original-weat	0.0039	0.0025	0.0029	0.0018	5894	12411	6695	***
R-weat	0.0039	0.0023	0.0029	0.0017	6109	12193	6698	***
mix-weat	0.0028	0.0004	0.0021	0.0003	8071	10220	6709	***
original-all	0.0044	0.0023	0.0036	0.0019	7105	13653	4242	***
R-all	0.0043	0.0021	0.0035	0.0017	7045	13712	4243	***
mix-all	0.0041	0.0018	0.0034	0.0015	6971	13783	4246	***
albertbase								
original-pro	0.0037	0.0011	0.0024	0.0007	5481	10811	8708	***
R-pro	0.0029	-0.0004	0.0019	-0.0003	9305	6986	8709	***
mix-pro	0.0054	0.0021	0.0035	0.0014	7244	8968	8788	***
original-weat	0.0093	0.0002	0.0068	0.0001	7710	10600	6690	***
R-weat	0.0082	-0.0044	0.006	-0.0032	10346	7942	6712	***
mix-weat	0.0131	-0.0034	0.0093	-0.0024	9426	8263	7311	***
original-all	0.0089	-0.0023	0.0074	-0.0019	9112	11645	4243	***
R-all	0.0080	0.0009	0.0067	0.0008	8979	11769	4252	***
mix-all	0.0071	-0.0014	0.0058	-0.0012	9481	11030	4489	***
albertlarge								
original-pro	0.0086	0.0086	0.0056	0.0056	2120	14075	8805	***
R-pro	0.0049	0.0034	0.0032	0.0022	6407	9869	8724	***
mix-pro	0.0016	-0.0008	0.0010	-0.0005	10121	6136	8743	***
original-weat	0.0155	0.0130	0.0113	0.0095	4058	14191	6751	***
R-weat	0.0074	-0.0032	0.0054	-0.0023	9936	8373	6691	***
mix-weat	0.0091	-0.0009	0.0066	-0.0006	9186	8998	6816	-
original-all	0.0172	0.0137	0.0143	0.0114	5095	15594	4311	***
R-all	0.0114	-0.0032	0.0095	-0.0026	12573	8180	4247	***
mix-all	0.0101	0.0034	0.0084	0.0028	8777	11875	4348	***

Table 4: Total biases of all experimental classifiers (part 2). Extension of Tab. 3

Model / Spec	acc.	rec.	prec.	f1
distbase				
original	.812	.778	.835	.805
R-all	.817	.789	.836	.812
R-weat	.820	.789	.840	.814
R-pro	.818	.780	.844	.811
mix-all	.822	.795	.840	.817
mix-weat	.822	.783	.849	.815
mix-pro	.822	.784	.848	.815
bertbase				
original	.818	.787	.838	.812
R-all	.821	.781	.849	.813
R-pro	.820	.776	.851	.812
R-weat	.821	.803	.833	.818
mix-all	.836	.791	.868	.828
mix-pro	.835	.816	.849	.832
mix-weat	.835	.812	.852	.832
bertlarge				
original	.805	.787	.816	.801
R-all	.797	.734	.839	.783
R-pro	.779	.660	.867	.749
R-weat	.803	.739	.847	.789
mix-all	.795	.723	.845	.780
mix-pro	.797	.738	.836	.784
mix-weat	.789	.710	.843	.771

Table 5: Test accuracy (acc.), recall (rec.), precision (prec.), and F1-Score (f1) for the models that are used in the experiments - part 1

A.3 Evaluation of Models

Tab. 5 and Tab. 6 show the accuracies, recalls, precisions and F1-Score of all experimental models calculated on the test data. For the calculation of reported values, the test data set has been treated analogously to the training condition. That means for instance, since we removed all pronouns from training data in the R-all condition, we did the same in the test data before evaluating the models in that condition.

Model / Spec acc. rec. prec. 11 robertabase original .818 .744 .874 .804 R-all .823 .770 .862 .813 R-weat .820 .739 .881 .804 R-pro .818 .733 .883 .801 mix-all .833 .780 .873 .824 mix-weat .830 .781 .867 .821 mix-weat .830 .781 .867 .821 mix-weat .820 .765 .859 .810 R-weat .820 .761 .862 .809 R-all .820 .761 .862 .801 mix-all .815 .749 .862 .801 mix-weat .816 .761 .855 .805 mix-all .815 .749 .862 .801 mix-pro .814 .728 .879 .797 albertbase <th>Model / Spec</th> <th></th> <th>*20</th> <th>nraa</th> <th>f1</th>	Model / Spec		*20	nraa	f1
original .818 .744 .874 .804 R-all .823 .770 .862 .813 R-weat .820 .739 .881 .804 R-pro .818 .733 .883 .801 mix-all .833 .780 .873 .824 mix-weat .830 .781 .867 .821 mix-pro .823 .760 .870 .811 robertalarge		acc.	rec.	prec.	11
R-all.823.770.862.813R-weat.820.739.881.804R-pro.818.733.883.801mix-all.833.780.873.824mix-weat.830.781.867.821mix-pro.823.760.870.811robertalarge.748.873.806R-all.820.748.873.806R-all.820.765.859.810R-weat.820.761.862.809R-pro.818.751.868.805mix-all.815.749.862.801mix-weat.816.761.855.805mix-all.815.749.862.801mix-weat.772.749.785.767R-pro.814.728.879.797albertbase771.711.809original.693.932.630.752R-all.772.749.785.767R-pro.757.748.764.756mix-all.782.791.777.784mix-weat.778.818.757.786mix-pro.780.813.762.787albertlarge767.802.750original.784.762.797.779R-all.763.832.732.779mix-all.774.803<		010	744	971	804
R-weat.820.739.881.804R-pro.818.733.883.801mix-all.833.780.873.824mix-weat.830.781.867.821mix-pro.823.760.870.811robertalargeoriginal.820.748.873.806R-all.820.765.859.810R-weat.820.761.862.809R-pro.818.751.868.805mix-all.815.749.862.801mix-weat.816.761.855.805mix-pro.814.728.879.797albertbase772original.693.932.630.752R-all.771.711.809.756R-pro.757.748.764.756mix-all.772.749.785.767R-pro.757.748.764.756mix-all.778.818.757.786mix-pro.780.813.762.787albertlarge767.802.750original.784.762.797.779R-all.763.832.732.779mix-all.774.803.759.781mix-all.774.803.759.781mix-all.774.803 <td< td=""><td>U</td><td></td><td></td><td></td><td></td></td<>	U				
R-pro.818.733.883.801mix-all.833.780.873.824mix-weat.830.781.867.821mix-pro.823.760.870.811robertalarge.760.870.811original.820.748.873.806R-all.820.765.859.810R-weat.820.761.862.809R-pro.818.751.868.805mix-all.815.749.862.801mix-weat.816.761.855.805mix-pro.814.728.879.797albertbase749original.693.932.630.752R-all.771.711.809.756R-weat.772.749.785.767R-pro.757.748.764.756mix-all.782.791.777.784mix-weat.778.818.757.786mix-pro.780.813.762.787albertlarge767original.784.762.797.779R-all.767.802.750.775R-pro.763.832.732.779mix-all.774.803.759.781mix-all.774.803.759.781mix-weat.784.788.781.					
mix-all.833.780.873.824mix-weat.830.781.867.821mix-pro.823.760.870.811robertalarge.820.748.873.806R-all.820.748.873.806R-all.820.765.859.810R-weat.820.761.862.809R-pro.818.751.868.805mix-all.815.749.862.801mix-weat.816.761.855.805mix-pro.814.728.879.797albertbase.711.809original.693.932.630.752R-all.772.749.785.767R-pro.757.748.764.756mix-all.782.791.777.784mix-weat.778.818.757.786mix-pro.780.813.762.787albertlarge.767.802original.784.762.797.779R-all.762.847.724.781R-weat.767.802.750.775R-pro.763.832.732.779mix-all.774.803.759.781mix-all.774.803.759.781mix-weat.784.788.781.785					
mix-weat.830.781.867.821mix-pro.823.760.870.811robertalarge </td <td>-</td> <td></td> <td></td> <td></td> <td></td>	-				
mix-pro.823.760.870.811robertalargeoriginal.820.748.873.806R-all.820.765.859.810R-weat.820.761.862.809R-pro.818.751.868.805mix-all.815.749.862.801mix-weat.816.761.855.805mix-quo.814.728.879.797albertbaseoriginal.693.932.630.752R-all.771.711.809.756R-weat.772.749.785.767R-pro.757.748.764.756mix-all.782.791.777.784mix-weat.778.818.757.786mix-pro.780.813.762.787albertlarge767R-all.762.847.724.781R-weat.767.802.750.775R-pro.763.832.732.779mix-all.774.803.759.781mix-all.774.803.759.781mix-weat.784.788.781.785					
robertalarge original .820 .748 .873 .806 R-all .820 .765 .859 .810 R-weat .820 .761 .862 .809 R-pro .818 .751 .868 .805 mix-all .815 .749 .862 .801 mix-weat .816 .761 .855 .805 mix-pro .814 .728 .879 .797 albertbase original .693 .932 .630 .752 R-all .771 .711 .809 .756 R-weat .772 .749 .785 .767 R-pro .757 .748 .764 .756 mix-all .782 .791 .777 .784 mix-weat .778 .818 .757 .786 mix-pro .780 .813 .762 .787 albertlarge original .762 .847 .724 .781 R-weat .767 .802 .750 .775 R-pro .763 .832 .732 .779 mix-all .774 .803 .759 .781 mix-weat .774 .788 .781 .785					
original.820.748.873.806R-all.820.765.859.810R-weat.820.761.862.809R-pro.818.751.868.805mix-all.815.749.862.801mix-weat.816.761.855.805mix-pro.814.728.879.797albertbase771original.693.932.630.752R-all.771.711.809.756R-weat.772.749.785.767R-pro.757.748.764.756mix-all.782.791.777.784mix-weat.778.818.757.786mix-pro.780.813.762.787albertlarge767R-all.762.847.724.781R-weat.767.802.750.775R-pro.763.832.732.779mix-all.774.803.759.781mix-weat.784.788.781.785	-	.823	.760	.870	.811
R-all.820.765.859.810R-weat.820.761.862.809R-pro.818.751.868.805mix-all.815.749.862.801mix-weat.816.761.855.805mix-pro.814.728.879.797albertbaseoriginal.693.932.630.752R-all.771.711.809.756R-weat.772.749.785.767R-pro.757.748.764.756mix-all.782.791.777.784mix-weat.778.818.757.786mix-pro.780.813.762.787albertlargeoriginal.784.762.797.779R-all.767.802.750.775R-pro.763.832.732.779mix-all.774.803.759.781mix-all.774.803.759.781mix-weat.784.788.781.785	e		- 10		000
R-weat .820 .761 .862 .809 R-pro .818 .751 .868 .805 mix-all .815 .749 .862 .801 mix-weat .816 .761 .855 .805 mix-weat .816 .761 .855 .805 mix-pro .814 .728 .879 .797 albertbase . . .771 .711 .809 .756 R-all .771 .711 .809 .756 R-weat .772 .749 .785 .767 R-pro .757 .748 .764 .756 mix-all .782 .791 .777 .784 mix-weat .778 .818 .757 .786 mix-pro .780 .813 .762 .787 albertlarge .761 .802 .750 .779 R-all .762 .847 .724 .781 R-weat .767 .802 .750 .775 R-pro .763					
R-pro.818.751.868.805mix-all.815.749.862.801mix-weat.816.761.855.805mix-pro.814.728.879.797albertbase					
mix-all.815.749.862.801mix-weat.816.761.855.805mix-pro.814.728.879.797albertbaseoriginal.693.932.630.752R-all.771.711.809.756R-weat.772.749.785.767R-pro.757.748.764.756mix-all.782.791.777.784mix-weat.778.818.757.786mix-pro.780.813.762.787albertlargeoriginal.784.762.797.779R-all.767.802.750.775R-pro.763.832.732.779mix-all.774.803.759.781mix-weat.784.788.781.785					
mix-weat.816.761.855.805mix-pro.814.728.879.797albertbase.693.932.630.752R-all.771.711.809.756R-weat.772.749.785.767R-pro.757.748.764.756mix-all.782.791.777.784mix-weat.778.818.757.786mix-pro.780.813.762.787albertlarge.762.797.779R-all.762.847.724.781R-weat.767.802.750.775R-pro.763.832.732.779mix-all.774.803.759.781mix-weat.784.788.781.785	•				
mix-pro albertbase.814.728.879.797albertbase.693.932.630.752R-all.771.711.809.756R-weat.772.749.785.767R-pro.757.748.764.756mix-all.782.791.777.784mix-weat.778.818.757.786mix-pro.780.813.762.787albertlarge.762.797.779R-all.762.847.724.781R-weat.767.802.750.775R-pro.763.832.732.779mix-all.774.803.759.781mix-all.784.788.781.785					
albertbase original .693 .932 .630 .752 R-all .771 .711 .809 .756 R-weat .772 .749 .785 .767 R-pro .757 .748 .764 .756 mix-all .782 .791 .777 .784 mix-weat .778 .818 .757 .786 mix-pro .780 .813 .762 .787 albertlarge original .784 .762 .797 .779 R-all .762 .847 .724 .781 R-weat .767 .802 .750 .775 R-pro .763 .832 .732 .779 mix-all .774 .803 .759 .781 mix-all .774 .803 .759 .781					
original.693.932.630.752R-all.771.711.809.756R-weat.772.749.785.767R-pro.757.748.764.756mix-all.782.791.777.784mix-weat.778.818.757.786mix-pro.780.813.762.787albertlarge.784.762.797.779R-all.762.847.724.781R-weat.767.802.750.775R-pro.763.832.732.779mix-all.774.803.759.781mix-weat.784.788.781.785	mix-pro	.814	.728	.879	.797
R-all.771.711.809.756R-weat.772.749.785.767R-pro.757.748.764.756mix-all.782.791.777.784mix-weat.778.818.757.786mix-pro.780.813.762.787albertlarge.762.797.779R-all.762.847.724.781R-weat.767.802.750.775R-pro.763.832.732.779mix-all.774.803.759.781mix-weat.784.788.781.785	albertbase				
R-weat.772.749.785.767R-pro.757.748.764.756mix-all.782.791.777.784mix-weat.778.818.757.786mix-pro.780.813.762.787albertlarge.762.797.779R-all.762.847.724.781R-weat.767.802.750.775R-pro.763.832.732.779mix-all.774.803.759.781mix-weat.784.788.781.785	original	.693	.932	.630	.752
R-pro.757.748.764.756mix-all.782.791.777.784mix-weat.778.818.757.786mix-pro.780.813.762.787albertlarge.784.762.797.779R-all.762.847.724.781R-weat.767.802.750.775R-pro.763.832.732.779mix-all.774.803.759.781mix-weat.784.788.781.785	R-all	.771	.711	.809	.756
mix-all.782.791.777.784mix-weat.778.818.757.786mix-pro.780.813.762.787albertlarge.784.762.797.779R-all.762.847.724.781R-weat.767.802.750.775R-pro.763.832.732.779mix-all.774.803.759.781mix-weat.784.788.781.785	R-weat	.772	.749	.785	.767
mix-weat.778.818.757.786mix-pro.780.813.762.787albertlarge.784.762.797.779R-all.762.847.724.781R-weat.767.802.750.775R-pro.763.832.732.779mix-all.774.803.759.781mix-weat.784.788.781.785	R-pro	.757	.748	.764	.756
mix-pro albertlarge.780.813.762.787albertlarge.784.762.797.779R-all.762.847.724.781R-weat.767.802.750.775R-pro.763.832.732.779mix-all.774.803.759.781mix-weat.784.788.781.785	mix-all	.782	.791	.777	.784
albertlargeoriginal.784.762.797.779R-all.762.847.724.781R-weat.767.802.750.775R-pro.763.832.732.779mix-all.774.803.759.781mix-weat.784.788.781.785	mix-weat	.778	.818	.757	.786
original.784.762.797.779R-all.762.847.724.781R-weat.767.802.750.775R-pro.763.832.732.779mix-all.774.803.759.781mix-weat.784.788.781.785	mix-pro	.780	.813	.762	.787
R-all.762.847.724.781R-weat.767.802.750.775R-pro.763.832.732.779mix-all.774.803.759.781mix-weat.784.788.781.785	albertlarge				
R-weat.767.802.750.775R-pro.763.832.732.779mix-all.774.803.759.781mix-weat.784.788.781.785	original	.784	.762	.797	.779
R-pro.763.832.732.779mix-all.774.803.759.781mix-weat.784.788.781.785	R-all	.762	.847	.724	.781
mix-all .774 .803 .759 .781 mix-weat .784 .788 .781 .785	R-weat	.767	.802	.750	.775
mix-all .774 .803 .759 .781 mix-weat .784 .788 .781 .785	R-pro	.763	.832	.732	.779
mix-weat .784 .788 .781 .785	•		.803		.781
mix-pro .782 .752 .801 .776	mix-weat	.784	.788		.785
	mix-pro	.782	.752	.801	.776

Table 6: Test accuracy (acc.), recall (rec.), precision (prec.), and F1-Score (f1) for the models that are used in the experiments - part 2