Deep Reinforcement Learning for Entity Alignment

Lingbing Guo^{1,2,3} and Yuqiang Han^{1,2} and Qiang Zhang^{1,2*} and Huajun Chen^{1,2,3*}

¹ College of Computer Science and Technology, Zhejiang University

² Hangzhou Innovation Center, Zhejiang University

³ Alibaba-Zhejiang University Joint Reseach Institute of Frontier Technologies
{lbguo, hyq2015, qiang.zhang.cs, huajunsir}@zju.edu.cn

Abstract

Embedding-based methods have attracted increasing attention in recent entity alignment (EA) studies. Although great promise they can offer, there are still several limitations. The most notable is that they identify the aligned entities based on cosine similarity, ignoring the semantics underlying the embeddings themselves. Furthermore, these methods are shortsighted, heuristically selecting the closest entity as the target and allowing multiple entities to match the same candidate. To address these limitations, we model entity alignment as a sequential decision-making task, in which an agent sequentially decides whether two entities are matched or mismatched based on their representation vectors. The proposed reinforcement learning (RL)-based entity alignment framework can be flexibly adapted to most embedding-based EA methods. The experimental results demonstrate that it consistently advances the performance of several state-of-the-art methods, with a maximum improvement of 31.1% on Hits@1.

1 Introduction

Entity alignment (EA) is one of the most crucial tasks in knowledge graph (KG) studies. It aims to seek the potentially aligned entity pairs between two KGs, such that distributed knowledge can be linked for better supporting downstream applications. Generally, a fact in a KG can be represented by a triplet (e_x^1, r^1, e_y^1) , where e_x^1 , e_y^1 denote the head and tail entities in the first KG \mathcal{G}_1 . r^1 is the relation connecting them. With a small number of known alignment pairs as anchors, embedding-based entity alignment (EEA) methods can learn the representations of entities belonging to respective KGs in a unified space and exploit the underlying aligned pairs based on the embedding distance. For example, e_x^2 will be chosen as target entity for

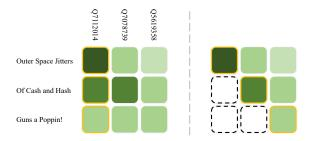


Figure 1: Different evaluation strategies. The ranking strategy (left) heuristically selects the candidate with the largest similarity. The sequential strategy (right) allows each candidate to be matched only once. Deeper color indicates higher similarity. Diagonals are correct matches. Cells with yellow borders are the selected entities, while those with dotted borders denote the excluded entities.

 e_x^1 if its embedding is closest to the embedding of e_x^1 in vector space.

Although recent EEA methods (Chen et al., 2017; Sun et al., 2017, 2018; Guo et al., 2019; Wu et al., 2019; Tang et al., 2020; Wang et al., 2020; Sun et al., 2020a) have made great performance improvement, they rarely consider the evaluation process. For example, in Figure 1, all three films are directed by Jules White and have similar casts. This makes the EEA methods confused to discriminate the true aligned entities from other candidates. Current ranking strategy heuristically chooses the nearest entities without considering that some entities have already been matched before. An entity with the largest similarity is not always the true target, especially when this candidate has been matched with other entities. In contrast, we can model entity alignment as a sequential decisionmaking task, where the agent sequentially decides whether a candidate embedding is aligned with the input one. Then, the environment will exclude the matched candidates in the subsequent decisions.

One issue with the sequential strategy is the accumulated errors. Due to the heterogeneity of KGs, a pair of underlying aligned entities may not share

^{*}Corresponding authors.

an identical neighborhood. This makes their embeddings not as similar as desired with each other (e.g., "Guns a Poppin!" in Figure 1). But semantics in the embeddings may still indicate the actual target. It is worth estimating the alignment score directly from their embeddings. It is also important to negate a most likely candidate for maximizing the long-term rewards.

In this paper, we draw on the insights of reinforcement learning (RL) that has recently received great attention in many fields (Mnih et al., 2015; Lillicrap et al., 2016; Silver et al., 2016). With the trained embeddings of any existing EEA models as raw input, we train an agent to find as many alignment pairs as possible to maximize the reward. Meanwhile, we adopt a curriculum learning (Elman, 1993) strategy for the environment to provide candidate entity pairs as observations of increasing difficulty. In sum, our contributions are three-fold:

- We propose to model entity alignment as a sequential decision-making task. To the best of our knowledge, this is the first method that provides a general solution to improve the evaluation strategy for the EEA task.
- We implement an end-to-end RL-based entity alignment (RLEA) framework to solve the sequential EEA problem¹. We elaborate an entity alignment environment to sample candidate pairs as observations efficiently. Besides, we design a policy network that takes self-embedding, neighborhood, and long-term rewards into account.
- We conduct extensive experiments to show that RLEA can significantly and consistently improve the state-of-the-art EEA methods.

2 Related Work

2.1 Embedding-based Entity Alignment

We divide the exiting EEA methods into two categories. The first is based on the well-known KG embedding method TransE (Bordes et al., 2013). TransE models a triplet (e_x^1, r^1, e_y^1) as $\mathbf{e}_x^1 + \mathbf{r}^1 \approx \mathbf{e}_y^1$, with the boldfaced as the corresponding embeddings. Many methods use TransE as the KG embedding model for the EA task: MTransE (Chen et al., 2017) sets a learnable matrix to project the entity embeddings from the source KG to the space of the

target KG. Then, the distance among entity embeddings from different KGs can be used to estimate the similarity. This idea is extended by later works, e.g., KDCoE (Chen et al., 2018), SEA (Pei et al., 2019a), and OTEA (Pei et al., 2019b). Specifically, KDCoE learns the triplet embedding model and the description embedding model in a co-training fashion. SEA leverages adversarial learning to learn better projection matrix. It also considers the attribute information. OTEA makes use of optimal transport theories to advance the learning process of MTransE. On the other hand, JAPE (Sun et al., 2017) and IPransE (Zhu et al., 2017) adopt a mapping strategy that utterly different from MTransE. They directly set two entities in a known alignment pair to one embedding vector. Therefore, the vector spaces of two KGs are naturally connected. For example, given a known alignment (e^1, e^2) , e^1 , e^2 will be mapped to one embedding vector e.

The other line of EEA research focuses on the design of embedding models. Great efforts were put into graph convolutional networks (GCNs) (Kipf and Welling, 2017), e.g., GCN-Align (Wang et al., 2018), RDGCN (Wu et al., 2019), and graph attention networks (GATs) (Velickovic et al., 2018), e.g., MuGNN(Cao et al., 2019), AliNet (Sun et al., 2020a). Most of them adopt the mapping strategy to map entities in each known pair to one vector to connect two KGs. Therefore, these methods center on the design of different graph network structures, which is out of the discussion of this paper. We refer the readers to (Sun et al., 2020b; Wang et al., 2017) for details.

One unique method, BootEA (Sun et al., 2018), iteratively labels likely entity alignment as training data. BootEA is a powerful method that greatly improved the performance of the basic AlignE model. This bootstrapping method is closely related to RLEA as it also assumes that a candidate entity should not be matched more than once. However, BootEA does not have a learning process, similar to its followers (Xu et al., 2020; Zeng et al., 2020; Zhu et al., 2021). The entity alignment pairs are computed based on the cosine similarity and further threshed by a hyper-parameter to filter out those with low similarity. On the other hand, the bootstrapping algorithm must run with the embedding model iteratively, making BootEA more sensitive to parameter settings. Nevertheless, there is no contradiction in integrating RLEA with BootEA to achieve better performance (see Section 4.6).

¹https://github.com/guolingbing/RLEA

The above methods have different objectives and investigate diverse techniques. However, RLEA only needs their trained embeddings as input data, which is sufficient to achieve much better performance on several datasets.

2.2 Deep Reinforcement Learning for Knowledge Graphs

One most relevant work to this paper is CEAFF (Zeng et al., 2021), which also leverages RL algorithms and believes in 1-to-1 alignment. But CEAFF focuses more on generating and integrating different entity features. The RL part is less explored. From its experimental results (Zeng et al., 2021), we can find that RL-based CEAFF only outperformed its heuristic version slightly. Moreover, CEAFF does not provide a general solution for sequential EEA task. It is not applicable to most existing EEA methods.

DeepPath (Xiong et al., 2017) and its followers (Das et al., 2018; Wan et al., 2020) are also wellknown RL-based KG embedding methods. They leverage RL agents to continually extend paths for multi-hop reasoning. There are two major differences. First, DeepPath focuses more on the design of the reward function. It takes accuracy, diversity, and efficiency into consideration when estimating an action's reward. However, the design of the environment is relatively straightforward, as the next state is certain after receiving an edge as action. By contrast, the reward in our sequential EA task can be simply assigned by comparing the output action (i.e., match or mismatch) with the actual label; nevertheless, any valid entity pair can be set as next state. Therefore, we focus more on formalizing this problem and building a proper environment where the agent can explore efficiently.

Additionally, some methods like KAGAN (Qu et al., 2019) only use the policy gradient algorithm (Williams, 1992) to update their network parameters. They do not really learn a policy to solve a sequential decision-making problem. Therefore, we do not review them in this paper.

3 Methodology

3.1 Preliminaries

Let $\mathcal{G}_1 = \{\mathcal{E}_1, \mathcal{R}_1, \mathcal{T}_1\}$ and $\mathcal{G}_2 = \{\mathcal{E}_2, \mathcal{R}_2, \mathcal{T}_2\}$ be the source and target KGs, with $\mathcal{E}, \mathcal{R}, \mathcal{T}$ denoting the entity, relation, and triplet sets respectively. The proposed RL-based framework consists of two modules, i.e., the agent and the environment. We

use the trained entity embeddings \mathbf{E}_1 , \mathbf{E}_2 of any EEA models as input for the agent. The training set, same to the existing works, is still a small number of known entity alignment $\mathcal{S} \subset \mathcal{E}_1 \times \mathcal{E}_2$ provided by the dataset.

In each training episode, the states and actions are generated by the environment and the agent in an alternative order, i.e., $s_1, a_1, s_2, a_2, ..., s_i, a_i$. We define a state s as a pair of arbitrary entities $[e_x, e_y]$ belonging to respective KGs (we rewrite $[e_x^1, e_y^2]$ as $[e_x, e_y]$ for readability, the same below). An action $a \in \{0, 1\}$ represents the decision of the agent that indicates match or mismatch for $[e_x, e_y]$. Each state also has a label $l \in \{0, 1\}$, implying the right decision. It is worth noting that an action may still have a positive effect even if it is not equal to the label. For example, an incorrect match action can also exclude two wrong entities correctly.

In the following sections, we call the case of $a=0 \land l=0$ a true mismatch, $a=0 \land l=1$ a false mismatch, $a=1 \land l=0$ a false match, and $a=1 \land l=1$ a true match. Therefore, the number of correct aligned entity pairs equals to that of true match, which is proportional to the Hits@1 result in the conventional EEA task.

3.2 Agent

We start by introducing the agent module, which is modeled by neural networks.

State A state $s = [e_x, e_y]$ is given by the environment. We take the following features into consideration: (1) the embeddings of two entities \mathbf{e}_x , \mathbf{e}_y ; (2) the neighbor embedding sets of two entities \mathbf{N}_x , \mathbf{N}_y ; (3) the opponent entity embedding set \mathbf{O}_y of e_y . We term the k-nearest candidates to e_x except e_y "opponent entities", as they are also possible aligned entities to e_x . These entities can provide additional information for refusing or accepting the input entity pair $[e_x, e_y]$.

Action An action a is a binary number that represents the agent's choice. The binary schema has two advantages. First, the corresponding best policy can be an easier function to be approximated. Selecting one entity from multiple candidates is significantly more complex than judging a pair of entities, especially for the case of existing thousands of different candidates. On the other hand, the binary schema enables the agent to suspend the current candidate pair. For example, if the agent chooses mismatch, the source entity still has a chance to be correctly matched in the following interactions.

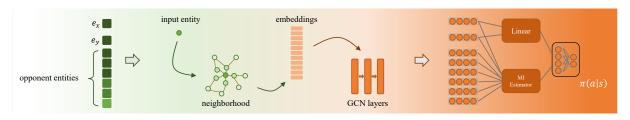


Figure 2: Overview of the policy network. We first use a GNN model to aggregate the neighbor embeddings of each entity. The output representations of e_x , e_y are then fed into a linear layer that maps features to an unnormalized estimation of the alignment score. We also leverage a mutual information estimator, which takes the opponent entity representations as negative examples. We combine the output of two types of estimations to obtain the final action distribution.

By contrast, in the classification schema, the agent must select one entity as the final choice.

Policy The policy $\pi(a|s,\theta)$ is parameterized by graph neural networks (GNNs), where θ denotes the parameter set. We illustrate its architecture in Figure 2. Given a state $s=[e_x,e_y]$, we first extract the features by a multi-layer GNN. Here, we use vanilla GCN (Kipf and Welling, 2017) for graph convolution, but other GNN models like GATs (Velickovic et al., 2018) can also be employed. The output embedding of e_x at layer k is defined as:

$$\mathbf{g}_x^k = \sigma\left(\sum_{e_i \in N(e_x) \cup \{e_x\}} \frac{1}{c_x} \mathbf{W}_g^k \mathbf{g}_i^{k-1}\right) \tag{1}$$

where g_x^k denotes the output hidden of layer k for e_x . e_x is the normalization constant. \mathbf{W}_g^k is the weight matrix at layer k. $\sigma(\cdot)$ is the activation function (ReLU (Nair and Hinton, 2010) in our implementation). For the first layer, we set $\mathbf{g}_i^0 = \mathbf{e}_i$, where \mathbf{e}_i denotes the input embedding of e_i . GCNs efficiently aggregate the neighborhood and self-information into a single vector, which is supposed to be more robust and informative than directly using the trained embeddings. Furthermore, GCNs also allow RLEA to reweight entity embeddings for sequential EEA. For simplicity, we denote the output of the last GCN layer by \mathbf{g}_x .

Next, we use a linear layer to combine the output embeddings g_x , g_y , which can be written as follows:

$$\mathbf{h}_{e_x,e_y} = \sigma(\mathbf{W}_h(\mathbf{g}_x||\mathbf{g}_y) + \mathbf{b}_h), \tag{2}$$

where || is the concatenation operator to concat \mathbf{g}_x , \mathbf{g}_y to one hidden vector. \mathbf{W}_h and \mathbf{b}_h are the weight matrix and bias vector, respectively.

We also take the mutual information $I(e_x,e_y)$ (Belghazi et al., 2018) as an additional feature. Unlike the cosine similarity that

weights the difference of two vectors at each dimension, mutual information values more on the high-level correlations. Therefore, it is especially appropriate for the EEA task, where two aligned entities may not have identical neighborhoods due to the heterogeneity. Following (van den Oord et al., 2018), we leverage a neural function $f(\mathbf{g}_x, \mathbf{g}_y)$ to estimate the density ratio:

$$f(\mathbf{g}_x, \mathbf{g}_y) = \exp(\mathbf{g}_x^T \mathbf{W}_f \mathbf{g}_y), \tag{3}$$

where W_f is the weight matrix. As aforementioned, we consider opponent entities a kind of future information to aid the agent in making decisions. This idea can be naturally reified by viewing the opponents as negative examples:

$$\hat{I}_{e_x,e_y} = \frac{f(\mathbf{g}_x, \mathbf{g}_y)}{\sum_{e_i \in O_y \cup \{e_y\}} f(\mathbf{g}_x, \mathbf{g}_i)}.$$
 (4)

The above equation has a similar form to that used in InfoNCE (van den Oord et al., 2018). But from another aspect, \hat{I}_{e_x,e_y} can be also understood as the probability of outputting the action *match* based on the mutual information estimator (MIE).

Finally, we concatenate all estimates to obtain the final action distribution:

$$\mathbf{p}_{e_x,e_y} = Softmax(\mathbf{W}_p(\mathbf{h}_{e_i,e_j}||\tilde{I}_{e_x,e_y})),$$

$$= \pi(a|s,\theta)$$
(5)

where \mathbf{p}_{e_x,e_y} is the normalized action distribution . \mathbf{W}_p is the weight matrix.

Reward We assign the reward for the given output action *a* by the following equation:

$$r = \begin{cases} 1, & \text{a true match,} \\ -10, & \text{a false mismatch,} \\ 0, & \text{elsewise.} \end{cases}$$
 (6)

The goal of the agent is to maximize the overall reward, i.e., output 1 as much as possible for aligned

pairs. Therefore, we set a positive reward for a=l when the input pair match and a severe penalty (-10 is most efficient in our implementation) for a *false mismatch*. For other cases, the agent will receive a reward 0, as they do not directly increase or decrease the number of alignment pairs.

Optimization We use the policy gradient algorithm REINFORCE (Williams, 1992) to find the parameters leading to a larger reward. To reduce the variance, we employ a baseline function for comparison. Therefore, the gradient at *i*-step in an episode is:

$$\nabla \theta = \alpha \gamma^i \delta \nabla \ln \pi(a|[e_x, e_y]), \tag{7}$$

where α is the learning step-size. γ is the discount factor. δ is the relative advantage of policy $\pi(a|[e_x,e_y])$ than the baseline, i.e., how much better the output action a is than mean or random. It can be defined as follows:

$$\delta = G - \hat{v}([e_x, e_y])$$

$$= \sum_{k=i+1}^{T} \gamma^{k-i-1} r_k - \hat{v}([e_x, e_y]), \quad (8)$$

where G is the return based on the future rewards. T denotes the episode length. The baseline function $\hat{v}([e_x,e_y])$ in this paper is an estimate of the state value.

3.3 Environment

Generally, the environment for an RL task should conform with three basic properties: dependency, dynamics, and difficulty.

Dependency The output action may change the later states. For sequential entity alignment, a *true match* will not only yield a correct alignment, but also exclude some plausible candidates for the following judgments, contributing to higher overall reward. Even a *false match* also has its value in filtering out two wrong entities. Therefore, we should consider the long-term dependencies.

To this end, for each entity e_x in \mathcal{G}_1 , its k-nearest entities $e_1, e_2, ..., e_k$ in \mathcal{G}_2 are selected as candidates. Those entities are then concatenated with e_x to form k candidate pairs $[e_x, e_1], [e_x, e_2], ..., [e_x, e_k]$. The environment maintains a sequence $c_1, c_2, ..., c_j$, in which each element is such a candidate pair. At the i-th step, the environment pops a candidate pair $[e_x, e_y]$ as s_i . If it receives an action $a_i = 1$ from the agent, all

candidate pairs containing e_x or e_y will be removed from the sequence.

Dynamics The environment is usually dynamic. The state-action sequences are different in different episodes. A dynamic environment makes the agent capable of capturing the general rules of the game, which is crucial to avoid overfitting. For the EEA task, if the state sequence is constant at each training episode, the agent will fit this sequence. However, the states are entirely different at the testing phase.

To ensure the dynamic property, we set a skip rate p_s . The environment randomly skips a candidate pair with probability p_s and then pops the next pair. Therefore, the length and elements of the state sequence change in each episode.

Difficulty Often, the difficulty of a game is improved gradually as step number grows. For example, the health and speed of enemies in video games usually increase over game time. On the other hand, it is also a general strategy to break down complex knowledge by a sequence of learning episodes of increasing difficulty, which is known as curriculum learning (Elman, 1993).

For sequential entity alignment, the difficulty of a candidate pair can be estimated based on the cosine similarity of the two entities and their label, which can be written as follows:

$$d(e_x, e_y) = l(C_{e_x, e_{max}} - C_{e_x, e_y}) + (1 - l)(\tau - C_{e_x, e_{max}} + C_{e_x, e_y})$$
(9)

where C_{e_x,e_y} is the cosine similarity between e_x and e_y . e_{max} denotes the entity with the largest similarity to e_x . We use the difference between $C_{e_x,e_{max}}$ and C_{e_x,e_y} as the basis to estimate the extent, and the label l as the sign. When l=1, i.e., the first term in Eq. (9), a large difference between C_{e_x,e_y} and $C_{e_x,e_{max}}$ will result in high difficulty because e_x , e_y may be too dissimilar with each other. The situation is reversed for l=0. We add a hyper-parameter τ to balance difficulty scores between these two cases.

Then, we can sort candidate pairs by the difficulty in ascending order, such that the agent will always start from the relatively easier states. However, this operation is inapplicable to the testing set where the label information is unknown. To mitigate this problem, we propose a curriculum

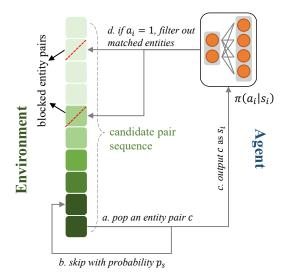


Figure 3: Illustration of how the environment interacts with the agent in RLEA.

learning strategy. We do not directly sort the candidate pairs by difficulty score. Instead, we sort them based on the cosine similarity and re-weight the skip rate p_s for each pair by its normalized difficulty score. Therefore, for each episode, the agent will start from pairs with high similarity, and the more difficult states will be skipped with larger probabilities. As the policy is optimized, we gradually decrease p_s to approximate the testing environment. The final state sequence shall have a similar arrangement to that at the testing phase.

The skip rate $p_s^{i,t}$ at the i-th step in episode t can be written as:

$$p_s^{i,t} = max(p_s^{min}, \eta^{t-1}p_sd_i),$$
 (10)

where p_s^{min} is the minimal skip rate to ensure the dynamic property. p_s is the basic skip rate. d_i denotes the difficulty of state s_i at i-th step. As episode number grows, $p_s^{i,t}$ decreases with discount factor η exponentially until it meets the lower bound p_s^{min} .

We illustrate how the environment collaborates with the agent in Figure 3: a. the environment pops an entity pair c from the candidate pair sequence; b. this entity pair may be skipped with probability p_s (Equation (10)); c. the non-skipped pair is outputted by the environment as s_i ; d. the agent takes s_i as input, and its output action changes the candidate pair sequence reversely. The detailed implementation can be found in Appendix A.

4 Experiment

We conducted experiments to verify the effectiveness of the proposed RL-based framework. The trained entity embeddings were obtained from the OpenEA project ².

4.1 Dataset Settings

We used the 15K benchmark proposed by OpenEA. It consists of four subsets: EN-FR, EN-DE, D-W, and D-Y. The former two are cross-lingual datasets, where EN, FR, DE denote English, French, and German versions of DBpedia, respectively. The latter two are cross-source datasets, where D, W, Y denote DBpedia (Auer et al., 2007), WikiData (Vrandečić and Krötzsch, 2014), and Yago (Fabian et al., 2007), respectively. We used "V1" subsets that has similar distributions to original KGs. Please refer to (Sun et al., 2020b) for detailed statistics.

4.2 Compared Methods

We select the following methods as baselines:

- JAPE (Sun et al., 2017), which learns attribute embeddings and relational embeddings jointly for EEA.
- SEA (Pei et al., 2019a), which adopts adversarial learning to learn the projection matrix.
- RSN (Guo et al., 2019), which leverages recurrent neural networks (RNNs) (Williams and Zipser, 1989) to learn KG embeddings.
- RDGCN (Wu et al., 2019), which uses GCNs to capture the neighborhood information into entity embeddings.

We also design a basic sequential strategy called *Seq* for comparison. We follow the algorithm used in BootEA (Sun et al., 2018) to implement it. Entity pairs with similarity above a predefined threshold are regarded as *match*, or the algorithm randomly chooses actions based on cosine similarity.

4.3 Main Results

The results on four datasets are shown in Table 1. Orig denotes the original results of the EEA methods. We can observe that RLEA significantly improved the performance of all baseline methods, including the best-performing one, RDGCN. Therefore, we believe that RLEA provides a better way

²https://github.com/nju-websoft/OpenEA

Table 1: Hits@1 results on four datasets (5-fold cross-validation).

Methods	EN-FR			EN-DE			D-W			D-Y		
	Orig	Seq	RLEA	Orig	Seq	RLEA	Orig	Seq	RLEA	Orig	Seq	RLEA
JAPE (Sun et al., 2017)	.247	.291	.322	.307	.332	.336	.259	.279	.301	.463	.547	.607
SEA (Pei et al., 2019a)	.280	.317	.365	.530	.556	.571	.360	.359	.414	.500	.564	.643
RSN (Guo et al., 2019)	.393	.410	.429	.587	.614	.634	.441	.466	.493	.514	.546	.566
RDGCN (Wu et al., 2019)	.755	.801	.830	.830	.861	.878	.515	.517	.541	.931	.951	.974

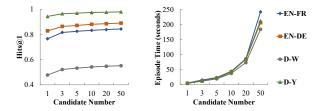


Figure 4: Hits@1 and episode time w.r.t. candidate number on four datasets.

to exploit aligned entity pairs from embeddings than the widely-used heuristic strategy.

Specifically, the performance improvement of JAPE is most notable, with 30.4% and 31.1% increases on EN-FR and D-Y, respectively. Although RSN has minimal performance increase, the difference is still significant. Similarly, RDGCN also achieved better performance, leading to a new state-of-the-art on the benchmark.

With the basic sequential strategy Seq, four baseline methods also achieved better Hits@1 results on most datasets except D-W. This observation empirically proves the advantages of modeling EA as a sequential decision-making task.

Note that RLEA also has its limitations. We find there exists a dataset bias. The performance improvement on EN-FR dataset is notable, but that on D-W is less significant. We believe that the sequential evaluation process might cause this bias. For instance, Seq also got worse performance than the original method SEA on D-W. We leave how to mitigate this problem in future work.

4.4 Influence of Candidate Number

In RLEA, the candidate number for each entity is an important hyper-parameter as it decides the length of the candidate sequence. A large value means covering more correct alignment pairs as well as more plausible pairs. Therefore, it is necessary to study how this hyper-parameter influences the performance of RLEA.

We used the embeddings of the best-performing method RDGCN as input in this experiment. As shown in the left of Figure 4, the Hits@1 results

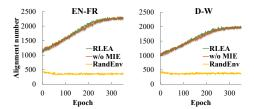


Figure 5: Alignment number w.r.t. episode number, on EN-FR and D-W datasets.

on four datasets gradually increase with candidate number from 1 to 5, but converge after 10. When candidate number was set to 1, for each entity, only the pair with the highest similarity was added to the sequence, resulting in similar or even worse results compared with the original method. For example, on D-W, the hits@1 of RLEA is 0.478, significantly below that of the original RDGCN (0.541). As the candidate number increased, more aligned pairs were added to the sequence, the performance improved steadily. It then gets saturated due to more unaligned pairs were also added to the sequence. On the right of Figure 4, we show the runtime of one testing episode w.r.t. candidate number, which, however, grows exponentially. This observation suggests that setting a large candidate number is computationally expensive. Therefore, we decide to use the top-10 candidates in our implementation, for sake of performance and efficiency.

4.5 Effectiveness of Modules

We conducted experiments to verify the effectiveness of mutual information estimator (MIE) and the proposed environment. We developed two variants of RLEA: (1) RLEA without MIE (denoted as w/o MIE), and (2) RLEA with a random environment (RandEnv). The random environment still maintains a candidate pair sequence but does not have the difficulty and skipping settings. All candidate pairs in the sequence are randomly reset at the start of each episode.

We compare the results in Figure 5, from which we find that the agent does not work in the random environment on all datasets. The alignment num-

Table 2: Comparing RLEA with conventional methods.

Methods	EN-FR			EN-DE				D-W		D-Y			
	Precision	Recall	F1-score	Precision	Recall	F1-score	Precision	Recall	F1-score	Precision	Recall	F1-score	
LogMap PARIS	.818 .907	.729 .900	.771 .903	.925 .938	.725 .933	.813 .935	.746	.723	.734	.960 .875	.943 .868	.951 .872	
OpenEA RLEA	.755 .830	.755 .830	.755 .830	.830 .878	.830 .878	.830 .878	.572 .611	.572 .611	.572 .611	.931 .974	.931 .974	.931 .974	

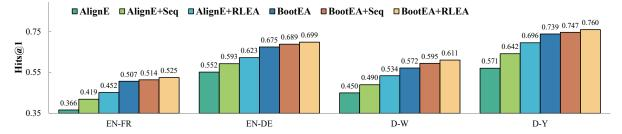


Figure 6: A comparison between RLEA and BootEA.

ber even slowly decreases during training. This is because that the state sequence in the random environment changes irregularly. The agent fails to establish an effective policy to maximize the reward for all episodes. Furthermore, the random environment does not have a curriculum learning strategy to help the agent study from easy to hard. Therefore, the agent is not able to capture the general rules in the random environment.

On the other hand, we find that MIE slightly improves the performance. It does not have a significant advantage over the final reward or alignment number. This may be because that the output embeddings of GNNs have already included sufficient information to judge entity pairs. Nevertheless, the estimation provided by MIE helps the agent find the best policy rapidly, which is crucial when applying to larger datasets. A more detailed version of Figure 5 is shown in Appendix B, from which we can obtain the consistent observations.

4.6 A Comparison of RLEA and BootEA

BootEA (Sun et al., 2018) is a bootstrapping method that iteratively labels possible entity alignment as training data. Like RLEA, BootEA assumes a candidate entity should not be aligned twice. Therefore, it is interesting to compare and discuss these two methods.

We illustrate the experimental results on four datasets in Figure 6. AlignE is a variant of BootEA without bootstrapping process. We first compare the left four columns. Obviously, BootEA (4th column) has a better effect in improving the performance of AlignE, as it directly participates in training AlignE by iteratively adding plausible align-

ment pairs. In contrast, Seq (2nd column) and RLEA (3rd column) only use the trained embeddings as input and do not modify the embeddings or training procedure. They are thus more extensible and applicable to arbitrary EEA methods.

In fact, it is no contradiction to integrate these two types of methods. The performance improvement (5th and 6th columns) is still significant and consistent on all four datasets.

4.7 Competing with Conventional Methods

There has always been an argument about the practical use of EEA. Most EEA methods are end-toend and easy to be deployed. The performance also improves when new models are developed. However, a significant performance gap still exists between EEA methods and those conventional methods like Paris (Suchanek et al., 2012) and LogMap (Jiménez-Ruiz and Grau, 2011). We show in Table 2 that RLEA with the embeddings of best EEA methods as input can narrow this gap and even outperform the conventional methods on some datasets. As shown in Table 2, PARIS is the best method that outperformed others on all datasets except D-Y. However, The second method changed from LogMap to RLEA. We can find that RLEA not only outperformed LogMap on EN-FR, but also achieved the best performance on D-Y.

We should notice that the alignment pairs exploited by EEA methods and conventional methods are not all overlapped (Sun et al., 2020b). It is possible to integrate them to achieve better performance (Sun et al., 2017, 2020b). In this sense, RLEA is also the best choice to be combined with conventional methods.

5 Conclusion and Future Work

In this paper, we proposed an RL-based entity alignment framework, which can advance most existing EEA methods without modifying their parameter settings or infrastructures. Our experiments demonstrate consistent and significant improvement on all baseline methods. We plan to study how to jointly train EEA methods and RLEA for further improvement in future work.

Acknowledgement

We want to thank the anonymous reviewers for their invaluable comments. This work is funded by NSFCU19B2027/NSFC91846204, National Key R&D Program of China (Funding No.SQ2018YFC000004), Zhejiang Provincial Natural Science Foundation of China (No.LGG22F030011).

References

- Sören Auer, Christian Bizer, Georgi Kobilarov, Jens Lehmann, Richard Cyganiak, and Zachary G. Ives. 2007. Dbpedia: A nucleus for a web of open data. In *ISWC*.
- Mohamed Ishmael Belghazi, Aristide Baratin, Sai Rajeswar, Sherjil Ozair, Yoshua Bengio, R. Devon Hjelm, and Aaron C. Courville. 2018. Mutual information neural estimation. In *ICML*.
- Antoine Bordes, Nicolas Usunier, Alberto Garcia-Durán, Jason Weston, and Oksana Yakhnenko. 2013. Translating embeddings for modeling multirelational data. In *NeurIPS*.
- Yixin Cao, Zhiyuan Liu, Chengjiang Li, Zhiyuan Liu, Juanzi Li, and Tat-Seng Chua. 2019. Multi-channel graph neural network for entity alignment. In *ACL*.
- Muhao Chen, Yingtao Tian, Kai-Wei Chang, Steven Skiena, and Carlo Zaniolo. 2018. Co-training embeddings of knowledge graphs and entity descriptions for cross-lingual entity alignment. In *IJCAI*.
- Muhao Chen, Yingtao Tian, Mohan Yang, and Carlo Zaniolo. 2017. Multilingual knowledge graph embeddings for cross-lingual knowledge alignment. In *IJCAI*.
- Rajarshi Das, Shehzaad Dhuliawala, Manzil Zaheer, Luke Vilnis, Ishan Durugkar, Akshay Krishnamurthy, Alex Smola, and Andrew McCallum. 2018. Go for a walk and arrive at the answer: Reasoning over paths in knowledge bases using reinforcement learning. In *ICLR*.
- Jeffrey L Elman. 1993. Learning and development in neural networks: The importance of starting small. *Cognition*, 48(1):71–99.

- MS Fabian, Kasneci Gjergji, WEIKUM Gerhard, et al. 2007. Yago: A core of semantic knowledge unifying wordnet and wikipedia. In *WWW*.
- Lingbing Guo, Zequn Sun, and Wei Hu. 2019. Learning to exploit long-term relational dependencies in knowledge graphs. In *ICML*.
- Ernesto Jiménez-Ruiz and Bernardo Cuenca Grau. 2011. Logmap: Logic-based and scalable ontology matching. In *ISWC*.
- Thomas N. Kipf and Max Welling. 2017. Semisupervised classification with graph convolutional networks. In *ICLR*.
- Timothy P. Lillicrap, Jonathan J. Hunt, Alexander Pritzel, Nicolas Heess, Tom Erez, Yuval Tassa, David Silver, and Daan Wierstra. 2016. Continuous control with deep reinforcement learning. In *ICLR*.
- Volodymyr Mnih, Koray Kavukcuoglu, David Silver, Andrei A. Rusu, Joel Veness, Marc G. Bellemare, Alex Graves, Martin A. Riedmiller, Andreas Fidjeland, Georg Ostrovski, Stig Petersen, Charles Beattie, Amir Sadik, Ioannis Antonoglou, Helen King, Dharshan Kumaran, Daan Wierstra, Shane Legg, and Demis Hassabis. 2015. Human-level control through deep reinforcement learning. *Nat.*, 518(7540):529–533.
- Vinod Nair and Geoffrey E Hinton. 2010. Rectified linear units improve restricted boltzmann machines. In *ICML*.
- Shichao Pei, Lu Yu, Robert Hoehndorf, and Xiangliang Zhang. 2019a. Semi-supervised entity alignment via knowledge graph embedding with awareness of degree difference. In *WWW*.
- Shichao Pei, Lu Yu, and Xiangliang Zhang. 2019b. Improving cross-lingual entity alignment via optimal transport. In *IJCAI*.
- Meng Qu, Jian Tang, and Yoshua Bengio. 2019. Weakly-supervised knowledge graph alignment with adversarial learning. *CoRR*, abs/1907.03179.
- David Silver, Aja Huang, Chris J. Maddison, Arthur Guez, Laurent Sifre, George van den Driessche, Julian Schrittwieser, Ioannis Antonoglou, Vedavyas Panneershelvam, Marc Lanctot, Sander Dieleman, Dominik Grewe, John Nham, Nal Kalchbrenner, Ilya Sutskever, Timothy P. Lillicrap, Madeleine Leach, Koray Kavukcuoglu, Thore Graepel, and Demis Hassabis. 2016. Mastering the game of go with deep neural networks and tree search. *Nat.*, 529(7587):484–489.
- Fabian M. Suchanek, Serge Abiteboul, and Pierre Senellart. 2012. PARIS: Probabilistic alignment of relations, instances, and schema. *PVLDB*.
- Zequn Sun, Wei Hu, and Chengkai Li. 2017. Cross-lingual entity alignment via joint attribute-preserving embedding. In *ISWC*.

- Zequn Sun, Wei Hu, Qingheng Zhang, and Yuzhong Qu. 2018. Bootstrapping entity alignment with knowledge graph embedding. In *IJCAI*.
- Zequn Sun, Chengming Wang, Wei Hu, Muhao Chen, Jian Dai, Wei Zhang, and Yuzhong Qu. 2020a. Knowledge graph alignment network with gated multi-hop neighborhood aggregation. In *AAAI*.
- Zequn Sun, Qingheng Zhang, Wei Hu, Chengming Wang, Muhao Chen, Farahnaz Akrami, and Chengkai Li. 2020b. A benchmarking study of embedding-based entity alignment for knowledge graphs. *PVLDB*.
- Xiaobin Tang, Jing Zhang, Bo Chen, Yang Yang, Hong Chen, and Cuiping Li. 2020. BERT-INT: A bertbased interaction model for knowledge graph alignment. In *IJCAI*, pages 3174–3180.
- Aäron van den Oord, Yazhe Li, and Oriol Vinyals. 2018. Representation learning with contrastive predictive coding. *CoRR*, abs/1807.03748.
- Petar Velickovic, Guillem Cucurull, Arantxa Casanova, Adriana Romero, Pietro Liò, and Yoshua Bengio. 2018. Graph attention networks. In *ICLR*.
- Denny Vrandečić and Markus Krötzsch. 2014. Wikidata: a free collaborative knowledgebase. *Communications of the ACM*, 57.
- Guojia Wan, Shirui Pan, Chen Gong, Chuan Zhou, and Gholamreza Haffari. 2020. Reasoning like human: Hierarchical reinforcement learning for knowledge graph reasoning. In *JICAI*, pages 1926–1932.
- Quan Wang, Zhendong Mao, Bin Wang, and Li Guo. 2017. Knowledge graph embedding: A survey of approaches and applications. *IEEE Transactions on Knowledge and Data Engineering*, 29.
- Zhichun Wang, Qingsong Lv, Xiaohan Lan, and Yu Zhang. 2018. Cross-lingual knowledge graph alignment via graph convolutional networks. In *EMNLP*.
- Zhichun Wang, Jinjian Yang, and Xiaoju Ye. 2020. Knowledge graph alignment with entity-pair embedding. In *EMNLP*, pages 1672–1680.
- Ronald J. Williams. 1992. Simple statistical gradient-following algorithms for connectionist reinforcement learning. *Mach. Learn.*, 8:229–256.
- Ronald J Williams and David Zipser. 1989. A learning algorithm for continually running fully recurrent neural networks. *Neural computation*, 1.
- Yuting Wu, Xiao Liu, Yansong Feng, Zheng Wang, Rui Yan, and Dongyan Zhao. 2019. Relation-aware entity alignment for heterogeneous knowledge graphs. In *IJCAI*.
- Wenhan Xiong, Thien Hoang, and William Yang Wang. 2017. Deeppath: A reinforcement learning method for knowledge graph reasoning. In *EMNLP*.

- Kun Xu, Linfeng Song, Yansong Feng, Yan Song, and Dong Yu. 2020. Coordinated reasoning for crosslingual knowledge graph alignment. In *AAAI*, pages 9354–9361.
- Weixin Zeng, Xiang Zhao, Jiuyang Tang, and Xuemin Lin. 2020. Collective entity alignment via adaptive features. In *ICDE*, pages 1870–1873.
- Weixin Zeng, Xiang Zhao, Jiuyang Tang, Xuemin Lin, and Paul Groth. 2021. Reinforcement learning-based collective entity alignment with adaptive features. *ACM Trans. Inf. Syst.*, 39(3):26:1–26:31.
- Hao Zhu, Ruobing Xie, Zhiyuan Liu, and Maosong Sun. 2017. Iterative entity alignment via joint knowledge embeddings. In *IJCAI*.
- Renbo Zhu, Meng Ma, and Ping Wang. 2021. RAGA: relation-aware graph attention networks for global entity alignment. In *PAKDD*, volume 12712, pages 501–513.

A Implementation

A.1 Algorithm

We show the training procedure of RLEA by Algorithm 1. The input is two KGs, trained embeddings of an arbitrary EEA method, and parameter settings. If the EEA method has projection matrices (Chen et al., 2017; Pei et al., 2019a), the embeddings of \mathcal{G}_2 should be projected to the space of \mathcal{G}_1 by the corresponding matrix before the training starts. We first initialize all parameters of the policy network. The episode sequence and candidate pair sequence will be reset at the start of each episode. After that, the agent interacts with the environment, which generates a state-action sequence. We then use RE-INFORCE algorithm to update the policy network with the generated sequence.

Algorithm 1: RLEA

```
Input: Two KGs \mathcal{G}_1, \mathcal{G}_2, entity embeddings
            \mathbf{E}_1, \mathbf{E}_2, and number of episodes N.
   Output: The policy \pi(a|s,\theta).
1 Initialize the policy parameter \theta;
2 for t=1:N do
       Reset episode sequence to empty and
3
        initialize candidate pair sequence;
       repeat
4
            Pop a candidate pair c from
5
             candidate pair sequence;
            Calculate the skip rate p_s with
             Equation (10);
            \mu \leftarrow \text{RandInt}(0, 1, p_s);
7
            if \mu = 1 then continue;
 8
            else s \leftarrow c;
            a \sim \pi(a|s,\theta);
10
            if a = 1 then Update candidate pair
11
             sequence according to c;
            Add s, a to episode sequence;
12
       until All entities are matched or
13
        candidate pair sequence is empty.;
       for each step in the episode sequence do
14
            Update the policy parameter \theta
15
             according to Equation (7).
       end
16
17 end
18 Output \pi(a|s,\theta).
```

ify these vectors during training. The embeddingsize was identical to that used in OpenEA (Sun et al., 2020b). The number of training episodes was set to 500, and the learning step-size was set to 0.0001. The candidate pair number for each entity was set to 10.

B Detailed Results of Ablation Study

The detailed results of RLEA and its two variants are shown in Figure 7. Overall, the full RLEA still has the best performance and training speed, especially on D-Y dataset. The method without MIE also have competitive performance on four datasets, which demonstrates the effectiveness of the RL-based sequential EEA.

From the bottom sub-figures, we find that the agent tries to find a policy to achieve high rewards in the random environment. However, 0 is almost the best reward it can get. The agent fails to establish a good policy in this dynamic environment.

C Results on OpenEA 100K datasets

As shown in Table 3, the Hits@1 results on OpenEA 100K datasets are consistent with those on 15K datasets. RLEA still outperformed the baselines on four datasets. We did not consider RDGCN and RSN in this experiment, as they can only be trained on CPUs (confirmed from the authors of OpenEA).

A.2 Parameter Settings

For each EEA method, we directly used their trained entity embeddings as input and did not mod-

Table 3: Hits@1 results on OpenEA 100K datasets.

Methods	EN-FR			EN-DE			D-W			D-Y		
	Orig	Seq	RLEA	Orig	Seq	RLEA	Orig	Seq	RLEA	Orig	Seq	RLEA
JAPE (Sun et al., 2017)	.165	.172	.197	.152	.162	.169	.211	.229	.257	.287	.308	.323
SEA (Pei et al., 2019a)	.225	.229	.261	.341	.345	.376	.291	.293	.338	.490	.525	.545

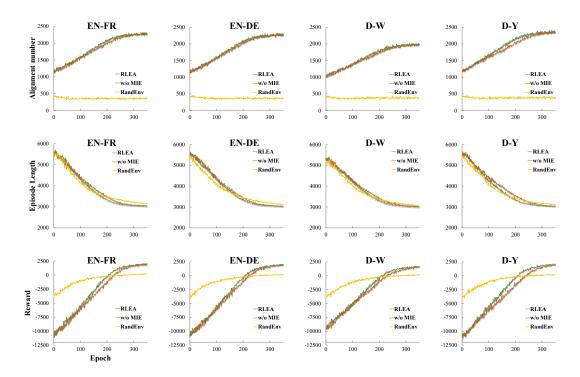


Figure 7: Alignment number, episode length, and reward w.r.t. episode number, on four datasets.