LiGCN: Label-interpretable Graph Convolutional Networks for Multi-label Text Classification

Irene Li¹, Aosong Feng¹, Hao Wu², Tianxiao Li¹, Toyotaro Suzumura^{3,4}, Ruihai Dong⁵ ¹Yale University, USA, ²Trinity College Dublin, Ireland ³Barcelona Supercomputing Center (BSC), Spain ⁴University of Tokyo, Japan ⁵University College Dublin, Ireland

Abstract

Multi-label text classification (MLTC) is an attractive and challenging task in natural language processing (NLP). Compared with single-label text classification, MLTC has a wider range of applications in practice. In this paper, we propose a label-interpretable graph convolutional network model to solve the MLTC problem by modeling tokens and labels as nodes in a heterogeneous graph. In this way, we are able to take into account multiple relationships including token-level relationships. Besides, the model allows better interpretability for predicted labels as the token-label edges are exposed. We evaluate our method on four real-world datasets and it achieves competitive scores against selected baseline methods. Specifically, this model achieves a gain of 0.14 on the F1 score in the small label set MLTC, and 0.07 in the large label set scenario.

1 Introduction

In the real world, we have seen an explosion of information on the internet, such as tweets, microblogs, articles, blog posts, etc. A practical issue is to assign classification labels to those instances. Such labels may be emotion tags for tweets and micro-blogs (Wang et al., 2016; Li et al., 2020b), or topic category tags for news, articles and blog posts (Yao et al., 2019). Multi-label text classification (MLTC) is the problem of assigning one or more labels to each instance.

Deep learning has been applied for MLTC due to their strong representation capacity in NLP tasks. It has been shown that convolutional neural networks (CNNs) (Kim, 2014) achieve satisfying results for multi-label emotion classification (Wang et al., 2016; Feng et al., 2018). Besides, many recurrent neural networks (RNNs)-based models (Tang et al., 2015) are also playing an important role (Huang et al., 2019; Yang et al., 2018). Recent breakthrough of pre-trained models, i.e., BERT (Devlin et al., 2019) and RoBERTa (Liu et al.,

	Text	Labels
S1	我不知道类似这样的 <u>困惑</u> 到 底还要持续多久。(I don't know how long the <u>confusion</u> like this will last.)	Anxiety
S2	nothing happened to make me sad but i almost burst into tears like 3 times today	Pessimism, Sadness
\$3	The price of BASF AG shares improved on Thursday due to its better than expected half year re- sults. At 0900 GMT BASF was up 51 pfennigs at 42.75 marks	C15, C151, C152, CCAT

Table 1: Examples of multi-label emotion classification. Data source is explained in Sec. 4. Note that in S3, the labels are: C15 (Performance), C151 (Accounts/Earnings), C152 (Comment/Forecasts), CCAT (Corporate/Industrial).

2019a), achieved large performance gains in many NLP tasks. Existing work has applied BERT to solve MLTC problem successfully with very competitive performances (Li et al., 2019c). Moreover, as a new type of neural network architecture with growing research interest, graph convolutional networks (GCNs) (Kipf and Welling, 2017) have been applied to multiple NLP tasks. Different from CNN and RNN-based models, GCNs could capture the relations between words and texts if modeled as graphs (Yao et al., 2019; Li et al., 2019a, 2020a). In the paper, we focus on emphasising a GCN-based model to solve MLTC task.

A major challenge for MLTC is the class imbalance. In practice, the number of labels may vary across the training data, and the frequency of each label may differ as well, bringing difficulties to model training (Quan and Ren, 2010). In Table 1, we show some examples of tweet, micro-blog and news article, labeled with emotion tags or news topics. As can be seen from those examples, there is a various number of coexisting labels. Another challenge is the interpretation of assigned class labels by figuring out the trigger words and phrases to corresponding labels. In the table, it is easy to tell that in S1, the emotion *Anxiety* is very likely to be triggered by the word *confusion*. However, S2 might be more complicated, with two possible triggering phrases *makes me sad* and *burst into tears* and two emotion labels. There might be different opinions on which phrase triggers which emotion.

To tackle the mentioned challenges and investigate different perspectives, we propose labelinterpretable graph convolutional networks for MLTC. We model each token and class label as nodes in a heterogeneous graph, considering various types of edges: token-token, token-label, and label-label. Then we apply graph convolution to graph-level classification. As GCN works well in semi-supervised learning (Ghorbani et al., 2019), we can then ease the impact of data imbalance. Finally, since the token-label relationships are exposed in the graph, one can easily identify the triggering tokens to a specific class, providing a good interpretability for multi-label classification.

The **contributions** of our work are as follows: (1) We transfer the MLTC task to a link prediction task within a constructed graph to predict output labels. In this way, our model is able to provide token-level interpretation for classification. (2) To the best of our knowledge, this is the first work that considers token-label relationships within a manner of a graph neural network for MLTC, allowing label interpretability. (3) We conduct extensive experiments on four representative datasets and achieve competitive results. We also demonstrate comprehensive analysis and ablation studies to show the effectiveness of our proposed model for label nodes and token-label edges. We release our code in https: //github.com/IreneZihuiLi/LiGCN.

2 Related Work

Multi-label Text Classification Many existing works focus on single-label text classification, while limited literature is available for multi-label text classification. In general, these methods fall into three categories: problem transformation, label adaptation and transfer learning. Problem transformation is to transform the muli-label classification task into a set of single-label tasks (Jabreel and Moreno, 2019; Fei et al., 2020), but this method is not scalable when the label set is large. Label adaptation is to rank the predicted classes or set a threshold to filter the candidate classes. Chen

et al. (2017) proposed a novel method to apply an RNN for multi-label generation with the help of text features learned using CNNs. Transfer learning focuses on utilizing knowledge learned to unknown entries. Xiao et al. (2021) proposed a model which transfers the meta-knowledge from data-rich labels to data-poor labels. Moreover, some models also take label correlations into consideration, such as Seq2Emo (Huang et al., 2019) and EmoGraph (Xu et al., 2020). However, some of them may ignore the relationships between input tokens and class labels, making them less interpretable. Please note that there is a research topic named extreme multilabel text classification (Liu et al., 2017), where the pool of candidate labels is extremely large. However, we do not target on the extreme case.

Graph Neural Networks in NLP Previous research has introduced GCN-based methods for NLP tasks by formulating them as graph-structured data tasks. A fundamental task is text classification. Many works show that it is possible to utilize interrelations of documents or tokens to infer the labels (Yao et al., 2019; Zhang et al., 2019). Besides, some NLP tasks focus on learning relationships between nodes in a graph, such as concept prerequisites (Li et al., 2019a) and leveraging dependency trees predicted by GCNs for machine translation (Bastings et al., 2017). Recently, variations of GCN models have been investigated for general text classification tasks (Linmei et al., 2019; Tayal et al., 2019; Ragesh et al., 2021). Limited efforts have been made to apply GCNs for multi-label text classification. For example, EmoGraph (Xu et al., 2020) is a model that captures the dependencies among emotions through graph networks.

3 Method

In this section, we first provide task definition and preliminary, then we introduce the proposed model for multi-label text classification.

3.1 Task Definition

In multi-label text classification task, we are given the training data $\{D, Y\}$. For the *i*-th sample, D^i contains a list of tokens $D^i = \{w_1, w_2, ... w_m\}$ and Y^i is a list of binary labels $Y^i = \{y_1, y_2, ... y_n\}, y$ is 1 if the class label is positive, 0 otherwise. The size of label set *n* can be small or large. In testing, we predict labels \hat{Y}_{test}^i given D_{test}^i .

3.2 Preliminary

Graph convolutional network (GCN) (Kipf and Welling, 2017) is a type of deep architecture for graph-structured data. In a typical GCN model, we define a graph as $G = (\mathcal{V}, \mathcal{E})$, where \mathcal{V} is a set of nodes and \mathcal{E} is a set of edges. Normally, the edges are represented as an adjacency matrix A, and the node representation is defined as X. In a multi-layer GCN, the propagation rule for layer lis defined as:

$$H^{(l)} = \sigma \left(norm(A^{(l-1)}) H^{(l-1)} W^{(l-1)} \right), \quad (1)$$

where $norm(A) = \tilde{D}^{-\frac{1}{2}} \tilde{A} \tilde{D}^{-\frac{1}{2}}$ is a normalization function, H denotes the node representation, and W is the parameter matrix to be learned. $\tilde{A} = A + I_{|\mathcal{V}|}$, \tilde{D} denotes the degree matrix of \tilde{A} , In general, in the very first layer, we have $H^{(0)} = X$.

3.3 Label-interpretable Graph Convolutional Networks

In this paper, we propose the LiGCN model, which allows interpretation on the labels when doing MLTC. For each training sample, we construct an undirected graph. We define two types of nodes: token node and label node, and the node representations are X_{token} and X_{label} . Therefore, there are three types of relations between the nodes, defined by the adjacency matrices: A_{token} (between token nodes), A_{label} (between label nodes) and A_{token_label} (between token nodes and label nodes).

We show the model overview in Figure 1. It consists of two main components: a pre-trained BERT/RoBERTa encoder¹ and label-node graph convolutional layers. In the LiGCN model, we have a list of token nodes X_{token} in orange ellipses, and a list of label nodes X_{label} in blue ellipses. Besides, there are edges between token nodes A_{token} , edges between label nodes A_{label} , and edges between token and label nodes A_{token_label} . We explain them in greater details below.

Node Representations X: In the very first layer, to initialize token nodes, we encode the input data $D^i = \{w_1, w_2, ... w_m\}$ using a pre-trained BERT or RoBERTa model and possible other BERT-based ones, where we take the representation of each token including [CLS] token as X_{token} . For the label nodes, we initialize them using one-hot vectors.

Adjacency Matrix A: In our experiments, to initialize token node adjacency matrix A_{token} , we use the token nodes to construct an undirected chain graph, where we consider an input sequence as its natural order, i.e., in A_{token} : $A_{i,i+1} = 1$. Since it is an undirected graph, the adjacency matrix is symmetric, i.e., $A_{i+1,i} = 1$. We also add self-loop to each token: $A_{i,i} = 1$. In other words, A_{token} is a symmetric *m*-by-*m* matrix with an upper bandwidth of 1, where *m* is the number of token nodes.

We initialize A_{label} with an identity matrix, and A_{token_label} with a zero matrix. In the later layers, we reconstruct A_{token_label} for layer l by applying cosine similarity between X_{token} and X_{label} of the current layer:

$$A_{token_label}^{l} = cosine(X_{token}^{l}, X_{label}^{l}).$$
 (2)

The value is normalized into the range of [0,1]. After this update, the model conducts graph convolution operation as in Eq. 1.

In Figure 1, we are not showing self-loops, so A_{label} is not visible. We show only a subset of edges from A_{token} and A_{token_label} . Note that we use dashed lines at the first LiGCN layer because A_{token_label} is a zero matrix.

We also investigate other possible ways to build A_{token} including dependency parsing trees (Huang et al., 2020) and random initialization, but our method gives the best result. Such ways may not bring useful information to the graph: the help from dependency relations may be limited in the case of classification, and random initialization brings noises. As we focus more on the network convolution, we leave investigating more methods for initialization as future work.

Predictions In the last LiGCN layer, we are able to reconstruct $A_{token_label}^{last}$ using Eq. 2. For each label node j, we sum up the edge weights from $A_{token_label}^{last}$ to get a score,

$$score(j) = \sum_{v_i \in \mathcal{V}_{token}} A_{i,j}^{last},$$
 (3)

where V_{token} is the set of all token nodes in the last LiGCN layer. Then we apply a softmax function over all the labels, so that the scores are transformed to probabilities of labels. Finally, to make the prediction, we rank the probabilities in a descending order, and keep the top k labels from the ranking as predictions. As the predictions are in forms of probabilities, we also convert the ground

¹https://huggingface.co/bert-base-multilingual-cased, https://huggingface.co/roberta-base

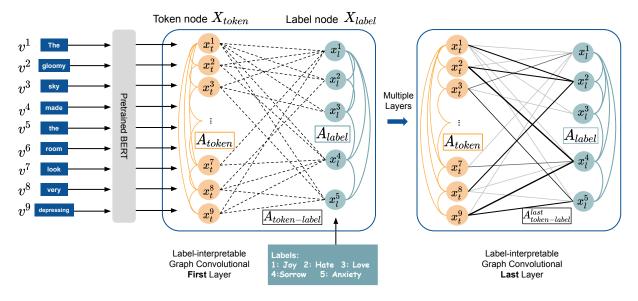


Figure 1: LiGCN model overview. (Best viewed in color.)

Dataset	#train	#dev	#test	#class	#avg label	#token max	#token median	#token mean
SemEval	6,839	887	3,260	11	2.37	499	26	32.08
RenCECps	27,299	-	7,739	8	1.37	36	17	16.42
RCV1	20,647	3,000	783,144	103	3.20	9,380	198	259.06
AAPD	54,840	-	1,000	54	2.41	500	157	166.41

Table 2: Dataset statistics on four selected corpora.

truths into probability distribution. We use the mean square error (MSE) as the loss function. Another way is to apply the normal cross-entropy for classification, but it achieves slightly worse results, so we do not include it.

4 Experimental Results

We evaluate on four public datasets, summarized in Table 2 and 3: SemEval (Mohammad et al., 2018) contains a list of subtasks on labeled tweets data. In our experiments, we focus on Task1 (E-c) challenge on English corpus: multi-label classification tweets on 11 emotions. RenCECps (Quan and Ren, 2010) is a Chinese blog corpus which contains manual annotation of eight emotional categories. It not only provides sentence-level emotion annotations, but also contains word-level annotations, where in each sentence, emotional words are highlighted. RCV1 (Lewis et al., 2004) consists of manuallylabeled English news articles from Reuters Ltd. Each news article has a list of topic class labels, i.e., CCAT for Corporate/industrial, G12 for Internal politics. We follow the same setting of Yang et al. (2018) and Nam et al. (2017), and do MLTC on the top 103 classes. AAPD (Yang et al., 2018) is a set of English computer science paper abstracts and

#label	SemEval	RenCEPcs	RCV1	AAPD
0	293	2,755	0	0
1	1,481	18,858	35,591	0
2	4,491	11,417	203,030	38,763
3	3,459	1,815	362,124	12,782
4	1,073	172	85,527	3,229
≥ 5	186	21	120,518	1,066
Avg.	2.37	1.37	3.20	2.41

Table 3: Label number distributions.

corresponding subjects from arxiv.org. We report the following evaluation metrics:

Micro/Macro F1, Jaccard Index We report micro-average and macro-average F1 scores as did by previous works (Baziotis et al., 2018; Huang et al., 2019) if the label set is small. Besides, we follow the Jaccard index used by (Mohammad et al., 2018; Baziotis et al., 2018; Huang et al., 2019), as always referred as multi-label accuracy. The definition is given below:

$$J = \frac{1}{N} \sum_{i=1}^{N} \frac{\left| Y^{i} \cap \hat{Y}^{i} \right|}{\left| Y^{i} \cup \hat{Y}^{i} \right|},$$

where N is the number of samples, Y^i denotes the ground truth labels and \hat{Y}^i denotes system predicted labels.

	SemEval	RenCECPs	RCV1	AAPD
seq length	17	32	256	256
hid dim1	64	64	256	256
hid dim2	16	16	64	64
epoch num	5	3	10	10
top-k	2	1	5	5

Table 4: Hyper-parameters chosen in our experiments.

P@k and nDCG@k When the label set is large, we also report widely-applied metrics **P@K** and nDCG@K (k = 1, 3, 5).

We apply two graph convolutional layers for all datasets by default for our LiGCN model. In Table 4, we show the hyper-parameters conducted in our experiments. We use 4.00E-06 as the learning rate for all experiments. Since we use two LiGCN layers, hid dim1 is the first layer hidden dimension number, and hid dim2 is the second layer hidden dimension number. These hyper-parameters were selected by dev sets (if exist), otherwise selected by manual tuning with about 5-10 rounds for search trials.

4.1 Small Label Sets

We first evaluate the proposed model on SemEval and RenCECps in Table 5. Both of them have a small label set, so we report Macro, Micro F1 and Jaccard. We select the following baselines: SGM (Yang et al., 2018) applies a sequence generation model and a decoder structure; Seq2Emo (Huang et al., 2019) is an LSTM-based model that takes into account the correlations among target labels; TECap (Fei et al., 2020) is a topic-enhanced capsule network, which contains a variational autoencoder and a capsule module for multi-label emotion detection; MEDA (Deng and Ren, 2020) is a multilabel emotion detection architecture that focuses on detecting all emotions shown in the text, and it takes BERT for sentence encoding. Finally, Emo-Graph (Xu et al., 2020) is a graph-based method that learns dependencies among emotion nodes using GCNs. The result presented is based on our implementation with optimized parameters, and is slightly better than their original paper. We also compare with a BERT and a RoBERTa model as baselines (BERT, RoBERTa). We first take the representation of [CLS] token from pre-trained BERT/RoBERTa, on top of that, a linear layer is connected. For the two datasets, we set the top-kvalue to be the average number of labels in each dataset.

We can observe that our model surpasses all the selected baselines in most of the cases. Especially, both MEDA and EmoGraph applied pre-trained BERT model as our BERT-LiGCN model does, and we significantly outperform those models on all three metrics. Moreover, EmoGraph is a similar model with LiGCN but it only considers a single node type (class node) while LiGCN considers both class node and token node. This shows that, with a much complex graph structure, LiGCN is able to capture more information when doing classification. Besides, LiGCN benefits from using RoBERTa as the encoder, as RoBERTa improves upon BERT by a small margin.

4.2 Large Label Sets

We then evaluate large label sets using RCV1 and AAPD, shown in Table 6. We compare with a number of recent baselines: XML-CNN (Liu et al., 2017) applied a CNN and dynamic pooling to learn features for MLTC; Imprinting (Qi et al., 2018) is a weight imprinting method that directly set the final layer weights of deep models from new training examples; DXML (Zhang et al., 2018) focused on label co-occurrence graph to solve the multilabel long-tail issue; OLTR (Liu et al., 2019b) is a method that handles long-tail and imbalanced classification problems; BBN (Zhou et al., 2020) is a model that considers both representation learning and classifier learning; HTTN (Xiao et al., 2021) learns the meta-knowledge so as to transfer from data-rich head labels to data-poor ones. We set the top-k value to be k = 5 in the prediction so as to evaluate P@k and nDCG@k.

Our model can also surpass the selected baselines in general, especially with a large improvement on the F1-score for the two datasets. Surprisingly, BERT-LiGCN performs better than RoBERTa-LiGCN on P@1, P@3 and nDCG@3 in AAPD. In other words, BERT-LiGCN can predict better top-3 candidates, while RoBERTa-LiGCN can do well in predicting the 4-th and 5-th candidates. But in both BERT and RoBERTa settings, our model can perform close and better compared with these recent baselines.

5 Analysis

In this section, we first focus on ablation study of the proposed model. We then demonstrate the interpretability for labels with several case studies where we identify keywords that trigger certain la-

	SemEval			RenCECps		
Method	Macro F1	Micro F1	Jaccard	Macro F1	Micro F1	Jaccard
SGM (Yang et al., 2018)	0.4110	0.5750	0.4820	-	0.5560	-
Seq2Emo (Huang et al., 2019)	-	0.7089	0.5919	-	-	-
TECap (Fei et al., 2020)	0.5760	0.6820	-	0.4550	0.5310	-
MEDA (Deng and Ren, 2020)	-	-	-	0.4831	0.6076	-
EmoGraph (BERT-GCN)*(Xu et al., 2020)	0.6367	0.8108	0.6818	0.6129	<u>0.8559</u>	0.7481
BERT	0.5223	0.6454	0.4766	0.5344	0.6365	0.4669
RoBERTa	0.5039	0.6817	0.5171	0.5842	0.7987	0.6649
BERT-LiGCN (ours)	0.7368	0.8312	0.7111	0.7138	0.8615	0.7567
RoBERTa-LiGCN (ours)	0.7786	0.8579	0.7512	0.7429	0.8756	0.7787

Table 5: Evaluation results on SemEval-2018 and RenCECps. **BERT/RoBERTa** means the system which has a linear layer on top of the original BERT/RoBERTa. EmoGraph*:we present results of our own optimized implementation of EmoGraph. Underlined scores are the best ones among baselines.

Method	P@1	P@3	P@5	nDCG@3	nDCG@5	F1-score
RCV1						
XML-CNN (Liu et al., 2017)	95.75	78.63	54.94	89.89	90.77	75.92
Imprinting (Qi et al., 2018)	77.38	47.96	31.45	58.83	57.91	26.35
DXML (Zhang et al., 2018)	94.04	78.65	54.38	89.83	90.21	75.76
OLTR (Liu et al., 2019b)	93.79	61.36	44.78	74.37	77.05	56.44
BBN (Zhou et al., 2020)	94.61	77.98	54.25	88.97	89.68	78.65
HTTN (Xiao et al., 2021)	<u>95.86</u>	78.92	55.27	89.61	90.86	<u>77.72</u>
BERT-LiGCN (ours)	94.42	80.98	55.48	91.93	91.94	83.14
RoBERTa-LiGCN (ours)	95.61	82.40	56.31	93.40	93.26	83.66
AAPD						
XML-CNN (Liu et al., 2017)	74.38	53.84	37.79	71.12	75.93	65.35
Imprinting (Qi et al., 2018)	68.68	38.22	23.71	55.30	55.67	25.58
DXML (Zhang et al., 2018)	80.54	56.30	39.16	77.23	80.99	65.13
OLTR (Liu et al., 2019b)	78.96	56.28	38.60	74.66	78.58	62.48
BBN (Zhou et al., 2020)	81.56	57.81	39.10	76.92	80.06	66.73
HTTN (Xiao et al., 2021)	<u>83.84</u>	<u>59.92</u>	<u>40.79</u>	79.27	82.67	<u>69.25</u>
BERT-LiGCN (ours)	84.10	61.33	40.88	80.77	83.68	75.89
RoBERTa-LiGCN (ours)	82.50	61.26	41.38	80.39	83.83	76.25

Table 6: Results on RCV1 and AAPD: note that BERT/RoBERETa baseline have a negative result in this case.

bels. Moreover, we study and examine the meaning of label representations learned by the model.

5.1 Ablation Study

We first study the impact of graph convolutional layer numbers in Table 7. We test with 1, 2 and 3 LiGCN layers on SemEval and RenCECps using BERT-LiGCN model. In general, we see that 2-layer is the best setting. Less layers may not be enough for information exchange within nodes in the GCN models. While increasing the layer number results in training difficulties and lower performances, as some other works (Li et al., 2018) have shown.

5.2 Token-label Relations

As our proposed model provides token-label relations, we further study token-level explanations via case studies and a quantitative analysis.

Case Study We show examples by visualizing the token-label weights in Figure 2. Specifically, we take the reconstructed $A_{token \ label}$ and normalize the matrix so that all values sum up to 1. We select a sample from SemEval test set, as shown in Figure 2a: haven't been on a holiday abroad in two years how depressing is that... (labels: pessimism and sadness). In such a heatmap, columns are tokens while rows are the emotion labels. We can notice that our model computes a higher score to the text chunk haven't and holiday abroad, and a relatively lower score to depressing, by looking at the corresponding columns. Therefore, the prediction being pessimism and sadness is mostly triggered by haven't and holiday abroad. This indicates that the emotion label to be such a negative sentiment is because this person 'haven't been on a holiday abroad.'Even though there is a strong negative sentiment word

		SemEval			RenCECps	
BERT-LIGCN	Macro F1	Micro F1	Jaccard	Macro F1	Micro F1	Jaccard
1-layer	0.7131	0.8159	0.6891	0.7054	0.8091	0.6794
2-layer	0.7368	0.8312	0.7111	0.7138	0.8615	0.7567
3-layer	0.7109	0.8145	0.6871	0.7044	0.8085	0.6785

Table 7: Ablation study on number of layers: compare numbers of BERT-LiGCN layer.

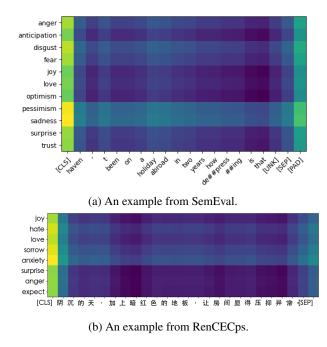


Figure 2: Visualization of word-label weights: brighter color indicates a larger value.

depressing, LiGCN attempts to pick out implicit and deeper reasons. Besides, one can see that our model highlights other three close emotions *anger*, *disgust* and *fear*. ²

We show another example from RenCECps test set in Figure 2b: <u>阴沉</u>的天,加上暗红色的地 板,让房间显得<u>压抑</u>异常。(*The gloomy sky*, *together with the dark red floor, made the room look very depressing*.) The ground truth labels are Sorrow and Anxiety. Our model successfully predicts these two class labels; moreover, the model also suggests that Hate is a possible label, which is reasonable in this particular example. Besides, in the annotation of the original dataset by (Quan and Ren, 2010), we find that two keywords are highlighted for this example: 阴沉 (gloomy): Surprise=0, Sorrow=0, Love=0, Joy=0, Hate=0, Expect=0, Anxiety=0.6, Anger=0; and 压 抑 (depressing): Surprise=0, Sorrow=0.5, Love=0, Joy=0, Hate=0, Expect=0, Anxiety=0.7, Anger=0. Our model also captures such a trend successfully by showing a higher score near or on these token columns.

Quantitative Analysis So far, we have demonstrated that our model is able to identify the triggering words for each individual class from the confidence score of the token-label edges. To quantitatively show the quality of identified triggering words, we compute MSE between our best performed model and the ground truth annotations for the test set of RenCECps. Similar to previous analysis, we first normalize the constructed token-label adjacency matrix A_{token_label} , then construct a token-label matrix Agolden from ground truth annotations (for each sentence, there is only a few keywords, we assign zero to other nonkeyword tokens). Then we are able to compute MSE score between the two aforementioned matrices: $MSE(A_{token_label}, A_{golden})$. We also reconstruct the token-label matrix from the BERT+single model as a comparison. RoBERTa has an MSE score of 0.0901 and RoBERTa-LiGCN has 0.0020. RoBERTa-LiGCN has a significant lower MSE score compared with RoBERTa. The T-test between the two models based on the predictions is 0.016, showing a significant difference. Since other datasets do not contain token-level annotations, so we fail to conduct quantitative analysis on them.

Highlighted Tokens Additionally, in Table 8, we show a case study selected from AAPD. We keep the top tokens highlighted only. This article is correctly classified as logic in computer science(cs.lo), programming languages (cs.pl) and software engineering (cs.se), marked by different colors. One can notice that the highlighted tokens are closely related to the class fields: *object-oriented software* and *Object Programs* are associated with cs.se; *reference expressions* is associated with cs.pl; *describing program semantics* is associated with cs.lo. Note that we omit highlighting of tokens that may appear in more than two classes for simplicity.

²When doing classification, both special tokens of BERT [CLS] and [SEP] contain useful semantic information of the whole sequence, so the color tends to be brighter.

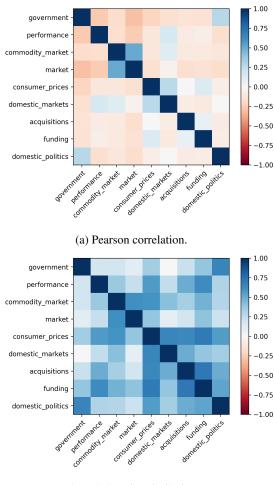
Verifying properties of object-oriented software requires a method for handling references in a simple and intuitive way, closely related to how
O-O programmers reason about their programs. The method presented here, a Calculus of Object Programs , combines four components:
compositional logic , a framework for describing program semantics and proving program properties; negative variables to address the specifics of
O-O programming, in particular qualified calls ; the alias calculus, which determines whether reference expressions can ever have the same value
Classes: software engineering (cs.se), programming languages (cs.pl), logic in computer science (cs.lo)

Table 8: Highlighting tokens: two random paper abstracts in AAPD (Meyer, 2011). Dark color means a higher correlation between token and classes.

5.3 Label Correlations

As we model class labels as nodes in the graph, we can then investigate if and how the learned label node representations are meaningful. After training LiGCN, we take the label node representations of the last LiGCN layer and calculate cosine similarity between each label pair. We assume that the meaningful representations of a label pair should have a small angle in the latent space (i.e. their cosine similarity tends to the value of 1) if they have a positive correlation, and a large angle if they have a negative correlation. We also investigate label correlations by looking at the model predictions. We collect model predictions in the test set and each label is represented as a binary vector with the dimension equal to the size of test set, and then calculate Pearson correlation between each label pair. Similarly, if Pearson correlation value tends to be 1, then it means a positive relationship; if the value tends to be -1, then it means a negative relationship.

Selected News Topics from RCV1 In RCV1 we select 9 topics to plot heatmaps randomly: government, financial performance, commodity market, consumer prices, domestic markets, acquisitions, funding and domestic politics. Due to the limited space, we only show Pearson correlations and cosine similarities between each pair of our LiGCN model with the best performance in Figure 3. For the Pearson correlation, we could notice that the model captures strong positive relationships between the following pairs: commodity market and market, government and domestic politics, consumer prices and domestic markets. These relationships are consistent with our real life, i.e., government news and domestic political news are very similar. We see a similar trend in the heatmap of cosine similarity for the mentioned label pairs. And in this way, more positive relations are found than negative ones, for example, negative correlation between acquisitions and consumer prices.



(b) Label cosine similarity. Figure 3: Visualization of selected topics on RCV1.

6 Conclusion

In this work, we propose a label-interpretable graph model, LiGCN, to solve the MLTC problem as a link prediction task. Our model is able to provide token-level explanation for the classification and therefore enjoys better label interpretability. Experiments on four public datasets show that our model achieved competitive scores. In the future, we will experiment with more complex graph encoders, extend this idea to single-label and extreme multi-label classification tasks (Li et al., 2019b).

References

- Jasmijn Bastings, Ivan Titov, Wilker Aziz, Diego Marcheggiani, and Khalil Sima'an. 2017. Graph convolutional encoders for syntax-aware neural machine translation. In *Proceedings of the 2017 Conference on Empirical Methods in Natural Language Processing*, pages 1957–1967, Copenhagen, Denmark. Association for Computational Linguistics.
- Christos Baziotis, Athanasiou Nikolaos, Alexandra Chronopoulou, Athanasia Kolovou, Georgios Paraskevopoulos, Nikolaos Ellinas, Shrikanth Narayanan, and Alexandros Potamianos. 2018. NTUA-SLP at SemEval-2018 task 1: Predicting affective content in tweets with deep attentive RNNs and transfer learning. In *Proceedings of The 12th International Workshop on Semantic Evaluation*, pages 245–255, New Orleans, Louisiana. Association for Computational Linguistics.
- G. Chen, D. Ye, Z. Xing, J. Chen, and E. Cambria. 2017. Ensemble application of convolutional and recurrent neural networks for multi-label text categorization. In 2017 International Joint Conference on Neural Networks (IJCNN), pages 2377–2383.
- J. Deng and F. Ren. 2020. Multi-label emotion detection via emotion-specified feature extraction and emotion correlation learning. *IEEE Transactions on Affective Computing*, pages 1–1.
- Jacob Devlin, Ming-Wei Chang, Kenton Lee, and Kristina Toutanova. 2019. Bert: Pre-training of deep bidirectional transformers for language understanding.
- H. Fei, D. Ji, Y. Zhang, and Y. Ren. 2020. Topicenhanced capsule network for multi-label emotion classification. *IEEE/ACM Transactions on Audio*, *Speech, and Language Processing*, 28:1839–1848.
- Shi Feng, Yaqi Wang, Kaisong Song, Daling Wang, and Ge Yu. 2018. Detecting multiple coexisting emotions in microblogs with convolutional neural networks. *Cognitive Computation*, 10(1):136–155.
- Mahsa Ghorbani, Mahdieh Soleymani Baghshah, and Hamid R. Rabiee. 2019. MGCN: semi-supervised classification in multi-layer graphs with graph convolutional networks. In ASONAM '19: International Conference on Advances in Social Networks Analysis and Mining, Vancouver, British Columbia, Canada, 27-30 August, 2019, pages 208–211. ACM.
- Chenyang Huang, Amine Trabelsi, and Osmar R Zaïane. 2019. Seq2emo for multi-label emotion classification based on latent variable chains transformation. *arXiv* preprint arXiv:1911.02147.
- Lianzhe Huang, Xin Sun, Sujian Li, Linhao Zhang, and Houfeng Wang. 2020. Syntax-aware graph attention network for aspect-level sentiment classification. In *Proceedings of the 28th International Conference on Computational Linguistics*, pages 799–810, Barcelona, Spain (Online). International Committee on Computational Linguistics.

- Mohammed Jabreel and Antonio Moreno. 2019. A deep learning-based approach for multi-label emotion classification in tweets. *Applied Sciences*, 9(6):1123.
- Yoon Kim. 2014. Convolutional neural networks for sentence classification. In *Proceedings of the* 2014 Conference on Empirical Methods in Natural Language Processing (EMNLP), pages 1746–1751, Doha, Qatar. Association for Computational Linguistics.
- Thomas N. Kipf and Max Welling. 2017. Semisupervised classification with graph convolutional networks. In 5th International Conference on Learning Representations, ICLR 2017, Toulon, France, April 24-26, 2017, Conference Track Proceedings. OpenReview.net.
- David D Lewis, Yiming Yang, Tony G Rose, and Fan Li. 2004. Rcv1: A new benchmark collection for text categorization research. *Journal of Machine Learning Research*, 5:361–397.
- Irene Li, Alexander Fabbri, Swapnil Hingmire, and Dragomir Radev. 2020a. R-VGAE: Relationalvariational graph autoencoder for unsupervised prerequisite chain learning. In *Proceedings of the 28th International Conference on Computational Linguistics*, pages 1147–1157, Barcelona, Spain (Online). International Committee on Computational Linguistics.
- Irene Li, Alexander R. Fabbri, Robert R. Tung, and Dragomir R. Radev. 2019a. What should I learn first: Introducing lecturebank for NLP education and prerequisite chain learning. In *The Thirty-Third AAAI Conference on Artificial Intelligence, AAAI 2019, The Thirty-First Innovative Applications of Artificial Intelligence Conference, IAAI 2019, The Ninth AAAI Symposium on Educational Advances in Artificial Intelligence, EAAI 2019, Honolulu, Hawaii, USA, January 27 - February 1, 2019*, pages 6674–6681. AAAI Press.
- Irene Li, Yixin Li, Tianxiao Li, Sergio Alvarez-Napagao, Dario Garcia, and Toyotaro Suzumura. 2020b. What are we depressed about when we talk about covid19: Mental health analysis on tweets using natural language processing. arXiv preprint arXiv:2004.10899.
- Irene Li, Michihiro Yasunaga, Muhammed Yavuz Nuzumlali, Cesar Caraballo, Shiwani Mahajan, Harlan M. Krumholz, and Dragomir R. Radev. 2019b. A neural topic-attention model for medical term abbreviation disambiguation. *CoRR*, abs/1910.14076.
- Qimai Li, Zhichao Han, and Xiao-Ming Wu. 2018. Deeper insights into graph convolutional networks for semi-supervised learning. In Proceedings of the Thirty-Second AAAI Conference on Artificial Intelligence, (AAAI-18), the 30th innovative Applications of Artificial Intelligence (IAAI-18), and the 8th AAAI Symposium on Educational Advances in Artificial Intelligence (EAAI-18), New Orleans, Louisiana, USA, February 2-7, 2018, pages 3538–3545. AAAI Press.

- Ran Li, Qingyi Si, Peng Fu, Zheng Lin, Weiping Wang, and Gang Shi. 2019c. A multi-channel neural network for imbalanced emotion recognition. In 2019 IEEE 31st International Conference on Tools with Artificial Intelligence (ICTAI), pages 353–360. IEEE.
- Hu Linmei, Tianchi Yang, Chuan Shi, Houye Ji, and Xiaoli Li. 2019. Heterogeneous graph attention networks for semi-supervised short text classification. In Proceedings of the 2019 Conference on Empirical Methods in Natural Language Processing and the 9th International Joint Conference on Natural Language Processing (EMNLP-IJCNLP), pages 4821– 4830, Hong Kong, China. Association for Computational Linguistics.
- Jingzhou Liu, Wei-Cheng Chang, Yuexin Wu, and Yiming Yang. 2017. Deep learning for extreme multilabel text classification. In Proceedings of the 40th International ACM SIGIR Conference on Research and Development in Information Retrieval, Shinjuku, Tokyo, Japan, August 7-11, 2017, pages 115–124. ACM.
- Yinhan Liu, Myle Ott, Naman Goyal, Jingfei Du, Mandar Joshi, Danqi Chen, Omer Levy, Mike Lewis, Luke Zettlemoyer, and Veselin Stoyanov. 2019a. Roberta: A robustly optimized BERT pretraining approach. *CoRR*, abs/1907.11692.
- Ziwei Liu, Zhongqi Miao, Xiaohang Zhan, Jiayun Wang, Boqing Gong, and Stella X. Yu. 2019b. Large-scale long-tailed recognition in an open world. In *IEEE Conference on Computer Vision and Pattern Recognition, CVPR 2019, Long Beach, CA, USA, June 16-20,* 2019, pages 2537–2546. Computer Vision Foundation / IEEE.
- Bertrand Meyer. 2011. Towards a calculus of object programs. *CoRR*, abs/1107.1999.
- Saif Mohammad, Felipe Bravo-Marquez, Mohammad Salameh, and Svetlana Kiritchenko. 2018. SemEval-2018 task 1: Affect in tweets. In Proceedings of The 12th International Workshop on Semantic Evaluation, pages 1–17, New Orleans, Louisiana. Association for Computational Linguistics.
- Jinseok Nam, Eneldo Loza Mencía, Hyunwoo J. Kim, and Johannes Fürnkranz. 2017. Maximizing subset accuracy with recurrent neural networks in multilabel classification. In Advances in Neural Information Processing Systems 30: Annual Conference on Neural Information Processing Systems 2017, December 4-9, 2017, Long Beach, CA, USA, pages 5413–5423.
- Hang Qi, Matthew Brown, and David G. Lowe. 2018. Low-shot learning with imprinted weights. In 2018 IEEE Conference on Computer Vision and Pattern Recognition, CVPR 2018, Salt Lake City, UT, USA, June 18-22, 2018, pages 5822–5830. IEEE Computer Society.

- Changqin Quan and Fuji Ren. 2010. A blog emotion corpus for emotional expression analysis in chinese. *Computer Speech & Language*, 24(4):726–749.
- Rahul Ragesh, Sundararajan Sellamanickam, Arun Iyer, Ramakrishna Bairi, and Vijay Lingam. 2021. Hetegcn: heterogeneous graph convolutional networks for text classification. In *Proceedings of the 14th* ACM International Conference on Web Search and Data Mining, pages 860–868.
- Duyu Tang, Bing Qin, and Ting Liu. 2015. Document modeling with gated recurrent neural network for sentiment classification. In *Proceedings of the 2015 Conference on Empirical Methods in Natural Language Processing*, pages 1422–1432, Lisbon, Portugal. Association for Computational Linguistics.
- Kshitij Tayal, Rao Nikhil, Saurabh Agarwal, and Karthik Subbian. 2019. Short text classification using graph convolutional network. In *NIPS workshop on Graph Representation Learning*.
- Yaqi Wang, Shi Feng, Daling Wang, Ge Yu, and Yifei Zhang. 2016. Multi-label chinese microblog emotion classification via convolutional neural network. In Asia-Pacific Web Conference, pages 567–580. Springer.
- Lin Xiao, Xiangliang Zhang, Liping Jing, Chi Huang, and Mingyang Song. 2021. Does head label help for long-tailed multi-label text classification. *CoRR*, abs/2101.09704.
- Peng Xu, Zihan Liu, Genta Indra Winata, Zhaojiang Lin, and Pascale Fung. 2020. Emograph: Capturing emotion correlations using graph networks.
- Pengcheng Yang, Xu Sun, Wei Li, Shuming Ma, Wei Wu, and Houfeng Wang. 2018. SGM: Sequence generation model for multi-label classification. In *Proceedings of the 27th International Conference on Computational Linguistics*, pages 3915–3926, Santa Fe, New Mexico, USA. Association for Computational Linguistics.
- Liang Yao, Chengsheng Mao, and Yuan Luo. 2019. Graph convolutional networks for text classification. In *Proceedings of the AAAI Conference on Artificial Intelligence*, volume 33, pages 7370–7377.
- Chen Zhang, Qiuchi Li, and Dawei Song. 2019. Aspectbased sentiment classification with aspect-specific graph convolutional networks. In Proceedings of the 2019 Conference on Empirical Methods in Natural Language Processing and the 9th International Joint Conference on Natural Language Processing (EMNLP-IJCNLP), pages 4568–4578, Hong Kong, China. Association for Computational Linguistics.
- Wenjie Zhang, Junchi Yan, Xiangfeng Wang, and Hongyuan Zha. 2018. Deep extreme multi-label learning. In Proceedings of the 2018 ACM on International Conference on Multimedia Retrieval, ICMR 2018, Yokohama, Japan, June 11-14, 2018, pages 100–107. ACM.

Boyan Zhou, Quan Cui, Xiu-Shen Wei, and Zhao-Min Chen. 2020. BBN: bilateral-branch network with cumulative learning for long-tailed visual recognition. In 2020 IEEE/CVF Conference on Computer Vision and Pattern Recognition, CVPR 2020, Seattle, WA, USA, June 13-19, 2020, pages 9716–9725. IEEE.