As Little as Possible, as Much as Necessary: Detecting Over- and Undertranslations with Contrastive Conditioning

Jannis Vamvas¹ and Rico Sennrich^{1,2}

¹Department of Computational Linguistics, University of Zurich ²School of Informatics, University of Edinburgh

{vamvas, sennrich}@cl.uzh.ch

Abstract

Omission and addition of content is a typical issue in neural machine translation. We propose a method for detecting such phenomena with off-the-shelf translation models. Using contrastive conditioning, we compare the likelihood of a full sequence under a translation model to the likelihood of its parts, given the corresponding source or target sequence. This allows to pinpoint superfluous words in the translation and untranslated words in the source even in the absence of a reference translation. The accuracy of our method is comparable to a supervised method that requires a custom quality estimation model.

1 Introduction

Neural machine translation (NMT) is susceptible to coverage errors such as the addition of superfluous target words or the omission of important source content. Previous approaches to detecting such errors make use of reference translations (Yang et al., 2018) or employ a separate quality estimation (QE) model trained on synthetic data for a language pair (Tuan et al., 2021; Zhou et al., 2021).

In this paper, we propose a reference-free algorithm based on hypothetical reasoning. Our premise is that a translation has optimal coverage if it uses as little information as possible and as much information as necessary to convey the source sequence. Therefore, an addition error means that the source would be better conveyed by a translation containing less information. Conversely, an omission error means that the translation would be more adequate for a less informative source sequence.

Adapting our *contrastive conditioning* approach (Vamvas and Sennrich, 2021), we use probability scores of NMT models to approximate this concept of coverage. We create parse trees for both the source sequence and the translation, and treat their constituents as units of information. Omission errors are detected by systematically deleting

constituents from the source and by estimating the probability of the translation conditioned on such a partial source sequence. If the probability score is higher than when the translation is conditioned on the full source, the deleted constituent might have no counterpart in the translation (Figure 1). We apply the same principle to the detection of addition errors by swapping the source and the target sequence.

When comparing the detected errors to human annotations of coverage errors on the segment level (Freitag et al., 2021), our approach surpasses a supervised QE baseline that was trained on a large number of synthetic coverage errors. Human raters find that word-level precision is higher for omissions than additions, with 39% of predicted error spans being precise for English–German translations, and 20% for Chinese–English. False positive predictions can occur especially in cases where the translation has different syntax than the source. We believe our algorithm could be a useful aid whenever humans remain in the loop, for example in a post-editing workflow.

We release the code and data to reproduce our findings, including a large-scale dataset of synthetic coverage errors in English–German and Chinese–English machine translations.¹

2 Related Work

Coverage errors in NMT Addition and omission of target words have been observed by human evaluation studies in various languages, with omission as the more frequent error type (Castilho et al., 2017; Zheng et al., 2018). They are included as typical translation issues in the Multidimensional Quality Metrics (MQM) framework (Lommel et al., 2014). *Addition* is defined as an accuracy issue where the target text includes text not present in the source, and *omission* is defined as an accuracy

Inttps://github.com/ZurichNLP/
coverage-contrastive-conditioning

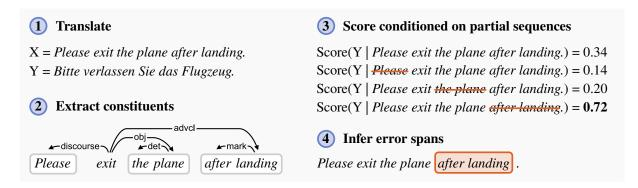


Figure 1: Example of how an omission error is detected. German translation Y leaves *after landing* erroneously untranslated (Step 1). Potential error spans are derived from a parse tree (Step 2). An NMT model such as mBART50 assigns a higher probability score to Y conditioned on the source with *after landing* deleted than to Y conditioned on the full source (Step 3). This indicates that there is an omission error (Step 4).

issue where content is missing from the translation but is present in the source.²

Freitag et al. (2021) used MQM to manually re-annotate English–German and Chinese–English machine translations submitted to the WMT 2020 news translation task (Barrault et al., 2020). Their findings confirm that state-of-the-art NMT systems still erroneously add and omit target words, and that omission occurs more often than addition. Similar patterns can be found in English–French machine translations that have been annotated with fine-grained MQM labels for the document-level QE shared task (Specia et al., 2018; Fonseca et al., 2019; Specia et al., 2020).

Detecting and reducing coverage errors While reference-based approaches include measuring the n-gram overlap to the reference (Yang et al., 2018) and analyzing word alignment to the source (Kong et al., 2019), this work focuses on the *reference-free* detection of coverage errors.

Previous work has employed custom QE models trained on labeled parallel data. For example, Zhou et al. (2021) insert synthetic hallucinations and train a Transformer to predict the inserted spans. Similarly, Tuan et al. (2021) train a QE model on synthetically noisy translations. In this paper, we propose a method that is based on off-the-shelf NMT models only.

Other related work has focused on improving coverage during decoding or training, for example via attention (Tu et al., 2016; Wu et al., 2016; Li et al., 2018; among others). More recently, Yang et al. (2019) found that contrastive fine-tuning on

references with synthetic omissions reduces coverage errors produced by an NMT system.

3 Approach

Contrastive Conditioning Properties of a translation can be inferred by estimating its probability conditioned on contrastive source sequences (Vamvas and Sennrich, 2021). For example, if a certain translation is more probable under an NMT model when conditioned on a counterfactual source sequence, the translation might be inadequate.

Application to Omission Errors Figure 1 illustrates how contrastive conditioning can be directly applied to the detection of omission errors. We construct *partial source sequences* by systematically deleting constituents from the source. If the probability score of the translation (average token log-probability) is higher when conditioned on such a partial source, the deleted constituent is taken to be missing from the translation.

To compute the probability score for a translation Y given a source sequence X, we sum up the log-probabilities for every target token and normalize the sum by the number of target tokens:

score
$$(Y|X) = \frac{1}{|Y|} \sum_{i=0}^{|Y|} \log p_{\theta}(y_i|X, y_{< i})$$

Application to Addition Errors We apply the same method to addition detection, but swap the source and target languages. Namely, we use an NMT model for the reverse translation direction, and we score the source sequence conditioned on the full translation and a set of partial translations.³

²The terms *overtranslation* and *undertranslation* have been used in the literature as well. MQM reserves these terms for errors where the translation is too specific or too unspecific.

³Another possibility would be to leave the translation direction unreversed and to score the partial translations con-

Potential Error Spans In its most basic form, our algorithm does not require any linguistic resources apart from tokenization. For a source sentence of *n* tokens one could create *n* partial source sequences with the *i*th token deleted. However, such an approach would rely on a radical assumption of compositionality, treating all tokens as independent constituents.

We thus propose to extract potential error spans from parse trees, specifically from dependency trees predicted by Universal Dependency parsers (de Marneffe et al., 2021), which are widely available. This allows (a) to skip function words and (b) to include a reasonable number of multiword spans in the set of potential error spans. Formally, we consider word spans that satisfy the following conditions:

- 1. A potential error span is a complete subtree of the dependency tree.
- 2. It covers a contiguous subsequence.
- 3. It contains a part of speech of interest.

For every potential error span, we create a partial sequence by deleting the span from the original sequence. This is still a simplified notion of constituency, since some partial sequences will be ungrammatical. Our assumption is that NMT models can produce reliable probability estimates despite the ungrammatical input.

4 Experimental Setup

In this section we describe the data and tools that we use to implement and evaluate our approach.

Scoring model We use mBART50 (Tang et al., 2021), which is a sequence-to-sequence Transformer pre-trained on monolingual corpora in many languages using the BART objective (Lewis et al., 2020; Liu et al., 2020) that was fine-tuned on English-centric multilingual MT in 50 languages. Sequence-level probability scores are computed by averaging the log-probabilities of all target tokens. We use the one-to-many mBART50 model if English is the source language, and the many-to-one model if English is the target language.

Error spans We use Stanza (Qi et al., 2020) for dependency parsing, a neural pipeline for various languages trained on data from Universal Dependencies (de Marneffe et al., 2021). We make use of universal part-of-speech tags (UPOS) to define

ditioned on the source. However, the scores might be confounded by a lack of fluency in the partial translations.

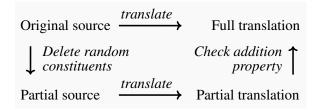


Figure 2: Process designed for creating machine translations with synthetic coverage errors. The full translation contains an addition error with regard to the partial source, and the partial translation contains an omission error with regard to the original source sequence.

parts of speech that might constitute potential error spans. Specifically, we treat common nouns, proper nouns, main verbs, adjectives, numerals, adverbs, and interjections as relevant parts of speech.

Gold Standard Data We use state-of-the-art English–German and Chinese–English machine translations for evaluation, which have been annotated by Freitag et al. (2021) with translation errors. We set aside translations by the system *Online-B* as a development set, and use the other systems as a test set, excluding translations by humans. The development set was used to identify the typical parts-of-speech of coverage error spans, listed in the paragraph above.

Synthetic Data We also create synthetic coverage errors, which we use for training a supervised baseline QE system. We propose a data creation process that is inspired by previous work (Yang et al., 2019; Zhou et al., 2021; Tuan et al., 2021) but is defined such that it works for both additions and omissions, and produces fluent translations.

Figure 2 illustrates the process. We start from the original source sentences and create *partial sources* by deleting randomly selected constituents. Specifically, we delete each constituent with a probability of 15%. We then machine-translate both the original and the partial sources, yielding *full* and *partial machine translations*. We retain only samples where the full machine translation is different from the partial one, and can be constructed by addition.

This allows us to treat the full translations as overtranslations of the partial sources, and the added words as addition errors. Conversely, the partial translations are treated as undertranslations of the original sources. Negative examples are cre-

⁴https://github.com/google/wmt-mqm-human-evaluation

	Approach	Detection of additions			Detection of omissions		
		Precision	Recall	F1	Precision	Recall	F1
EN-DE	Supervised baseline Our approach	6.9±1.9 4.0	2.9±0.9 15.0	4.0±1.3 6.3	40.3±5.2 22.3	6.1±0.1 18.8	10.6±0.2 20.4
ZH–EN	Supervised baseline Our approach	4.3±0.6 1.7	4.7±0.7 40.6	4.5 ±0.6 3.4	49.6±0.6 25.8	9.4±1.0 62.0	15.9±1.4 36.5

Table 1: Segment-level comparison of coverage error detection methods on the gold dataset by Freitag et al. (2021). We average over three baseline models trained with different random seeds, reporting the standard deviation.

ated by pairing the original sources with the full translations, and the partial sources with the partial translations.⁵

Our synthetic data are based on monolingual news text released for WMT.⁶ To train the baseline system, we use 80k unique source segments per language pair. Statistics are reported in Table A3.

Supervised baseline system Following the approach outlined by Moura et al. (2020), we use the OpenKiwi framework (Kepler et al., 2019) to train a separate Predictor-Estimator model (Kim et al., 2017) per language pair, based on XLM-RoBERTa (Conneau et al., 2020). The supervised task can be described as token-level binary classification. Every token is classified as either OK or BAD, similar to the word-level labels used for the QE shared tasks (Specia et al., 2020). A source token is BAD if it is omitted in the translation, and a token in the translation is BAD if it is part of an addition error. For English and German, we use the Moses tokenizer (Koehn et al., 2007) to separate the text into labeled tokens; for Chinese we label the text on the character level.

Where suitable, we use the default settings of OpenKiwi. We fine-tune the large version of XLM-RoBERTa, which results in a model of similar parameter count as the mBART50 model we use for contrastive conditioning. We train for 10 epochs with a batch size of 32, with early stopping on the validation set. For token classification we train two linear layers, separately for source and target language (which corresponds to omissions and additions, respectively). We use AdamW (Loshchilov and Hutter, 2019) with a learning rate of 1e-5, freezing the pretrained encoder for the first 1000 steps.

5 Evaluation

5.1 Segment-Level Comparison to Gold Data

The accuracy of our approach can be estimated based on the human ratings by Freitag et al. (2021).

Evaluation Design We use the MQM error types *Accuracy/Addition* and *Accuracy/Omission*, and ignore other types such as *Accuracy/Mistranslation*. We count a prediction as correct if any one of the human raters has marked the same error type anywhere in the segment. We exclude segments from the evaluation that might have been incompletely annotated (because raters stopped after marking five errors). For ease of implementation, we also exclude segments that consist of multiple sentences.

Results The results of the gold-standard comparison are shown in Table 1. Our approach clearly surpasses the baseline in the detection of omission errors in both language pairs. However, both approaches recognize addition errors with low accuracy, and especially the supervised baseline has low recall. Considering its high performance on a synthetic test set (Table A1 in the Appendix), it seems that the model does not generalize well to real-world coverage errors, highlighting the challenges of training a supervised QE model on purely synthetic data.

5.2 Human Evaluation of Precision

We perform an additional word-level human evaluation to analyze the predictions obtained via our approach in more detail. Our human raters were presented segments that had been marked as true or false positives in the above evaluation, allowing us to quantify word-level precision.

⁵ Note that the synthetic dataset does not contain translations with both an addition and an omission error, which is a limitation. Still, we expect that a system trained on the dataset will be able to generalize to such examples, especially if two separate classifiers are used for additions and omissions.

⁶http://data.statmt.org/news-crawl/

⁷We perform a segment-level evaluation and do not quantify word-level accuracy in this section since the dataset does not contain consistently annotated spans for coverage errors.

		EN-DE	ZH-EN
Target	Addition errors	2.3	1.2
	Any errors	7.4	12.0
Source	Omission errors	36.3	13.8
	Any errors	39.4	19.5

Table 2: Human evaluation: word-level precision of the spans that were highlighted by our approach.

Evaluation Design We employed two linguistic experts per language pair as raters.⁸ Each rater was shown around 700 randomly sampled positive predictions across both types of coverage errors.

Raters were shown the source sequence, the machine translation, and the predicted error span. They were asked whether the highlighted span was indeed translated badly, and were asked to perform a fine-grained analysis based on a list of predefined answer options (Figures 3 and 4 in the Appendix).

A part of the samples were annotated by both raters. The agreement was moderate for the main question, with a Cohen's kappa of 0.54 for English–German and 0.45 for Chinese–English. Agreement on the more subjective follow-up question was lower (0.32 / 0.13).

Results The fine-grained answers allow us to quantify the word-level precision of the spans highlighted by our approach, both with respect to coverage errors in particular and to translation errors in general (Table 2). Precision is higher than expected when detecting omission errors in English–German translations, but is still low for additions. The distribution of the detailed answers (Figures 3 and 4 in the Appendix) suggests that syntactical differences between the source and target language contribute to the false positives regarding additions. Example predictions are provided in Appendix F, which include cases where all three raters of Freitag et al. (2021) had overlooked the coverage error.

Finally, Table 2 shows that many of the predicted error spans are in fact translation errors, but not coverage errors in a narrow sense. For example, more than 10% of the spans marked in Chinese–English translations were classified by our raters as a different type of accuracy error, such as mistranslation.

6 Limitations and Future Work

We hope that the automatic detection of coverage errors could be an aid to translators and posteditors, given that manually detecting such errors is tedious. Our results on omissions are encouraging, and user studies are recommended in order to validate the usefulness of the predictions to practitioners. Further work needs to be done to improve the detection of additions, of which the real-world data contain few examples. Higher accuracy would be necessary for word-level QE to be helpful (Shenoy et al., 2021), and so with regard to detecting addition errors, the practical utility of both the baseline and of our approach remains limited.

Inference time should also be discussed. In Appendix C we perform a comparison, finding that on a long sentence pair contrastive conditioning can take up to ten times longer than a forward pass of the baseline. However, this is still a fraction of the time needed for generating a translation in the first place. In addition, restricting the potential error spans that are considered could further improve efficiency.

7 Conclusion

We have proposed a reference-free method to automatically detect coverage errors in translations. Derived from contrastive conditioning, our method relies on hypothetical reasoning over the likelihood of partial sequences. Since any off-the-shelf NMT model can be used to estimate conditional likelihood, no access to the original translation system or to a quality estimation model is needed. Evaluation on real machine translations shows that our approach outperforms a supervised baseline in the detection of omissions. Future work could address the low precision on addition errors, which are relatively rare in the datasets we used for evaluation.

Acknowledgments

This work was funded by the Swiss National Science Foundation (project MUTAMUR; no. 176727). We would like to thank Xin Sennrich for facilitating the recruitment of annotators, and Chantal Amrhein as well as the anonymous reviewers for helpful feedback.

References

Loïc Barrault, Magdalena Biesialska, Ondřej Bojar, Marta R. Costa-jussà, Christian Federmann, Yvette

⁸Raters were paid ca. USD 30 per hour.

- Graham, Roman Grundkiewicz, Barry Haddow, Matthias Huck, Eric Joanis, Tom Kocmi, Philipp Koehn, Chi-kiu Lo, Nikola Ljubešić, Christof Monz, Makoto Morishita, Masaaki Nagata, Toshiaki Nakazawa, Santanu Pal, Matt Post, and Marcos Zampieri. 2020. Findings of the 2020 conference on machine translation (WMT20). In *Proceedings of the Fifth Conference on Machine Translation*, pages 1–55, Online. Association for Computational Linguistics.
- Sheila Castilho, Joss Moorkens, Federico Gaspari, Rico Sennrich, Vilelmini Sosoni, Yota Georgakopoulou, Pintu Lohar, Andy Way, Antonio Miceli Barone, and Maria Gialama. 2017. A comparative quality evaluation of PBSMT and NMT using professional translators. *16th Machine Translation Summit 2017*, pages 116–131.
- Alexis Conneau, Kartikay Khandelwal, Naman Goyal, Vishrav Chaudhary, Guillaume Wenzek, Francisco Guzmán, Edouard Grave, Myle Ott, Luke Zettlemoyer, and Veselin Stoyanov. 2020. Unsupervised cross-lingual representation learning at scale. In *Proceedings of the 58th Annual Meeting of the Association for Computational Linguistics*, pages 8440–8451, Online. Association for Computational Linguistics.
- Marie-Catherine de Marneffe, Christopher D. Manning, Joakim Nivre, and Daniel Zeman. 2021. Universal Dependencies. *Computational Linguistics*, 47(2):255–308.
- Erick Fonseca, Lisa Yankovskaya, André F. T. Martins, Mark Fishel, and Christian Federmann. 2019. Findings of the WMT 2019 shared tasks on quality estimation. In *Proceedings of the Fourth Conference on Machine Translation (Volume 3: Shared Task Papers, Day 2)*, pages 1–10, Florence, Italy. Association for Computational Linguistics.
- Markus Freitag, George Foster, David Grangier, Viresh Ratnakar, Qijun Tan, and Wolfgang Macherey. 2021. Experts, Errors, and Context: A Large-Scale Study of Human Evaluation for Machine Translation. *Transactions of the Association for Computational Linguistics*, 9:1460–1474.
- Fabio Kepler, Jonay Trénous, Marcos Treviso, Miguel Vera, and André F. T. Martins. 2019. OpenKiwi: An open source framework for quality estimation. In *Proceedings of the 57th Annual Meeting of the Association for Computational Linguistics: System Demonstrations*, pages 117–122, Florence, Italy. Association for Computational Linguistics.
- Hyun Kim, Jong-Hyeok Lee, and Seung-Hoon Na. 2017. Predictor-estimator using multilevel task learning with stack propagation for neural quality estimation. In *Proceedings of the Second Conference on Machine Translation*, pages 562–568, Copenhagen, Denmark. Association for Computational Linguistics.

- Philipp Koehn, Hieu Hoang, Alexandra Birch, Chris Callison-Burch, Marcello Federico, Nicola Bertoldi, Brooke Cowan, Wade Shen, Christine Moran, Richard Zens, Chris Dyer, Ondřej Bojar, Alexandra Constantin, and Evan Herbst. 2007. Moses: Open source toolkit for statistical machine translation. In Proceedings of the 45th Annual Meeting of the Association for Computational Linguistics Companion Volume Proceedings of the Demo and Poster Sessions, pages 177–180, Prague, Czech Republic. Association for Computational Linguistics.
- Xiang Kong, Zhaopeng Tu, Shuming Shi, Eduard Hovy, and Tong Zhang. 2019. Neural machine translation with adequacy-oriented learning. In *Proceedings of the AAAI Conference on Artificial Intelligence*, volume 33, pages 6618–6625.
- Mike Lewis, Yinhan Liu, Naman Goyal, Marjan Ghazvininejad, Abdelrahman Mohamed, Omer Levy, Veselin Stoyanov, and Luke Zettlemoyer. 2020. BART: Denoising sequence-to-sequence pretraining for natural language generation, translation, and comprehension. In *Proceedings of the 58th Annual Meeting of the Association for Computational Linguistics*, pages 7871–7880, Online. Association for Computational Linguistics.
- Yanyang Li, Tong Xiao, Yinqiao Li, Qiang Wang, Changming Xu, and Jingbo Zhu. 2018. A simple and effective approach to coverage-aware neural machine translation. In *Proceedings of the 56th Annual Meeting of the Association for Computational Linguistics (Volume 2: Short Papers)*, pages 292–297, Melbourne, Australia. Association for Computational Linguistics.
- Yinhan Liu, Jiatao Gu, Naman Goyal, Xian Li, Sergey Edunov, Marjan Ghazvininejad, Mike Lewis, and Luke Zettlemoyer. 2020. Multilingual Denoising Pre-training for Neural Machine Translation. *Transactions of the Association for Computational Linguistics*, 8:726–742.
- Arle Lommel, Hans Uszkoreit, and Aljoscha Burchardt. 2014. Multidimensional quality metrics (MQM): A framework for declaring and describing translation quality metrics. *Tradumàtica*, (12):0455–463.
- Ilya Loshchilov and Frank Hutter. 2019. Decoupled weight decay regularization. In *International Conference on Learning Representations*.
- João Moura, Miguel Vera, Daan van Stigt, Fabio Kepler, and André F. T. Martins. 2020. IST-unbabel participation in the WMT20 quality estimation shared task. In *Proceedings of the Fifth Conference on Machine Translation*, pages 1029–1036, Online. Association for Computational Linguistics.
- Peng Qi, Yuhao Zhang, Yuhui Zhang, Jason Bolton, and Christopher D. Manning. 2020. Stanza: A python natural language processing toolkit for many human languages. In *Proceedings of the 58th Annual Meeting of the Association for Computational*

Linguistics: System Demonstrations, pages 101–108, Online. Association for Computational Linguistics.

Raksha Shenoy, Nico Herbig, Antonio Krüger, and Josef van Genabith. 2021. Investigating the helpfulness of word-level quality estimation for postediting machine translation output. In *Proceedings of the 2021 Conference on Empirical Methods in Natural Language Processing*, pages 10173–10185, Online and Punta Cana, Dominican Republic. Association for Computational Linguistics.

Lucia Specia, Frédéric Blain, Marina Fomicheva, Erick Fonseca, Vishrav Chaudhary, Francisco Guzmán, and André F. T. Martins. 2020. Findings of the WMT 2020 shared task on quality estimation. In *Proceedings of the Fifth Conference on Machine Translation*, pages 743–764, Online. Association for Computational Linguistics.

Lucia Specia, Frédéric Blain, Varvara Logacheva, Ramón F. Astudillo, and André F. T. Martins. 2018. Findings of the WMT 2018 shared task on quality estimation. In *Proceedings of the Third Conference* on Machine Translation: Shared Task Papers, pages 689–709, Belgium, Brussels. Association for Computational Linguistics.

Yuqing Tang, Chau Tran, Xian Li, Peng-Jen Chen, Naman Goyal, Vishrav Chaudhary, Jiatao Gu, and Angela Fan. 2021. Multilingual translation from denoising pre-training. In *Findings of the Association for Computational Linguistics: ACL-IJCNLP 2021*, pages 3450–3466, Online. Association for Computational Linguistics.

Zhaopeng Tu, Zhengdong Lu, Yang Liu, Xiaohua Liu, and Hang Li. 2016. Modeling coverage for neural machine translation. In *Proceedings of the 54th Annual Meeting of the Association for Computational Linguistics (Volume 1: Long Papers)*, pages 76–85, Berlin, Germany. Association for Computational Linguistics.

Yi-Lin Tuan, Ahmed El-Kishky, Adithya Renduchintala, Vishrav Chaudhary, Francisco Guzmán, and Lucia Specia. 2021. Quality estimation without humanlabeled data. In *Proceedings of the 16th Conference of the European Chapter of the Association for Computational Linguistics: Main Volume*, pages 619–625, Online. Association for Computational Linguistics

Jannis Vamvas and Rico Sennrich. 2021. Contrastive conditioning for assessing disambiguation in MT: A case study of distilled bias. In *Proceedings of the 2021 Conference on Empirical Methods in Natural Language Processing*, pages 10246–10265, Online and Punta Cana, Dominican Republic. Association for Computational Linguistics.

Yonghui Wu, Mike Schuster, Zhifeng Chen, Quoc V Le, Mohammad Norouzi, Wolfgang Macherey, Maxim Krikun, Yuan Cao, Qin Gao, Klaus Macherey, et al. 2016. Google's neural machine translation system: Bridging the gap between human and machine translation. arXiv preprint arXiv:1609.08144.

Jing Yang, Biao Zhang, Yue Qin, Xiangwen Zhang, Qian Lin, and Jinsong Su. 2018. Otem&Utem: Over- and under-translation evaluation metric for NMT. In *Natural Language Processing and Chi*nese Computing, pages 291–302, Cham. Springer International Publishing.

Zonghan Yang, Yong Cheng, Yang Liu, and Maosong Sun. 2019. Reducing word omission errors in neural machine translation: A contrastive learning approach. In *Proceedings of the 57th Annual Meeting of the Association for Computational Linguistics*, pages 6191–6196, Florence, Italy. Association for Computational Linguistics.

Zaixiang Zheng, Hao Zhou, Shujian Huang, Lili Mou, Xinyu Dai, Jiajun Chen, and Zhaopeng Tu. 2018. Modeling Past and Future for Neural Machine Translation. *Transactions of the Association for Computational Linguistics*, 6:145–157.

Chunting Zhou, Graham Neubig, Jiatao Gu, Mona Diab, Francisco Guzmán, Luke Zettlemoyer, and Marjan Ghazvininejad. 2021. Detecting hallucinated content in conditional neural sequence generation. In *Findings of the Association for Computational Linguistics: ACL-IJCNLP 2021*, pages 1393–1404, Online. Association for Computational Linguistics.

A Annotator Guidelines

You will be shown a series of source sentences and translations. One or several spans in the text are highlighted and it is claimed that the spans are translated badly. You are asked to determine whether the claim is true. The highlighted spans can be either in the source sequence or in the translation. If a span is in the source sentence, check whether it has been correctly translated. If a span is in the translation, check whether it correctly conveys the source. Sometimes, multiple spans are highlighted. In that case, focus your answer on the span that is most problematic for the translation. In a second step, you are asked to select an explanation. On the one hand, if you agree that the highlighted span is translated badly, please explain your reasoning by selecting your explanation. On the other hand, if you disagree and think that the span is well-translated, please select an explanation why the span might have been marked as badly translated in the first place. Should multiple explanations be equally plausible, select the first from the top.

	Detection of additions				Detection of omissions			
	Prec.	Recall	F1	MCC	Prec.	Recall	F1	MCC
EN-DE Supervised Baseline Ours	98.8±0.4 78.1	98.0±.2 88.3	98.4 ±.2 82.9	96.8 ±.1 76.7	94.0±1.3 80.9	96.6±0.4 98.6	95.3 ±.5 88.9	90.5 ±.2 78.1
ZH-EN Supervised Baseline Ours	87.2±1.5 26.1	75.7±.6 88.9	81.0 ±.3 40.4	72.6 ±.6 23.3	67.3±1.3 28.3	68.0±1.2 92.0	67.7 ±.9 43.3	53.8 ±.3 40.3

Table A1: Segment-level and word-level (MCC) evaluation based on a test set with synthetic coverage errors.

	Short senter	nce pair		Long senten	Long sentence pair		
Additions Omissions Be				Additions	Omissions	Both	
Supervised baseline	-	-	25 ms	-	-	25 ms	
Our approach	40 ms	45 ms	83 ms	165 ms	197 ms	365 ms	
 excluding parser 	18 ms	21 ms	38 ms	102 ms	144 ms	239 ms	

Table A2: Inference times when predicting on a short and a long sentence pair. Since we did not use a parser that is optimized for efficiency, we additionally report inference time without including the time needed for parsing.

B Evaluation on Synthetic Errors

We used a test split held back from the synthetic data to perform an additional evaluation. On the segment level, we report Precision, Recall and F1-score. Like in Section 5.1, a prediction is treated as correct on the segment level if for a predicted coverage error there is indeed a coverage error of that type anywhere in the segment.

On the word level, we follow previous work on word-level QE (Specia et al., 2020) and report the Matthews correlation coefficient (MCC) across all the tokens in the test set.

Results Results are shown in Table A1. The supervised baseline has a high accuracy on English–German translations and a moderate accuracy on Chinese–English translations. In comparison, our approach performs clearly worse than the supervised baseline on the synthetic errors.

C Inference Time

Inference times are reported in Table A2. We measure the time needed to run the coverage error detection methods on a short sentence pair and on a long sentence pair for English–German. The short sentence pair is taken from Figure 1 and the long sentence pair has 40 tokens in the source sequence and 47 tokens in the target sequence. We average over 1000 repetitions on RTX 2080 Ti GPUs.

The higher inference times for our approach can be explained by the number of translation probabilities that need to be estimated. On average, we compute 30 scores per sentence in the English–German MQM dataset, and 44 per sentence in the Chinese–English MQM dataset. Still, the time needed for computing all these scores is only a fraction of the time it takes to generate a translation (254 ms for the short source sentence and 861 ms for the long sentence, assuming a beam size of 5).

The required number of scores could be reduced by considering fewer potential error spans. Furthermore, scoring could be parallelized across batches of multiple translations. Finally, using a more efficient parser, or no parser at all, could speed up inference.

D Dataset Statistics

Dataset split	Number	of segments					
	Total	W/ addition	W/ omission	Src. OK	Src. BAD	Tgt. OK	Tgt. BAD
EN-DE Train	135269	18423	18423	2185918	58378	2197843	53911
EN-DE Dev	16984	2328	2328	273311	7398	275156	6781
EN-DE Test	16984	2328	2328	273277	7701	275036	7032
ZH-EN Train	110195	10697	10697	2576135	62311	1866567	37730
ZH-EN Dev	14149	1383	1383	326743	7562	236685	4244
ZH-EN Test	14026	1342	1342	322000	7566	234757	4882

Table A3: Statistics for the dataset of synthetic coverage errors described in Section 4.

Dataset split	Number of segments					
-	Total	With an addition error	With an omission error			
EN-DE Dev	1418	77	187			
EN-DE Test	8508	407	1057			
 without excluded segments 	4839	162	484			
ZH-EN Dev	1999	69	516			
ZH-EN Test	13995	329	3360			
 without excluded segments 	8851	149	1569			

Table A4: Statistics for the gold dataset by Freitag et al. (2021).

E Examples of Synthetic Coverage Errors

English-German Example

Addition error

Partial source: But they haven't played.

Full machine translation: Aber sie haben nicht gegen ein Team wie uns gespielt.

Omission error

Full source: But they haven't played against a team like us. Partial machine translation: Aber sie haben nicht gespielt.

Chinese-English Example

Addition error

Partial source: 医院和企业共同研发相关检测试剂盒, 惠及更多患者。

Full translation: Hospitals and enterprises jointly develop related test kits to benefit more cancer patients.

Omission error

Full source: 医院和企业共同研发相关检测试剂盒, 惠及更多肿瘤患者。

Partial translation: Hospitals and enterprises jointly develop related test kits to benefit more patients.

F Examples of Coverage Errors Predicted by Contrastive Conditioning

English-German Examples

Predicted addition error

Source: He added: "It's backfired on him now, though, that's the sad thing."

Machine translation: Er fügte hinzu: "Es ist jetzt auf ihn abgefeuert, aber das ist das Traurige."

Original MQM rating (Freitag et al., 2021): No related accuracy error marked by the three raters.

Answer by our human rater: The highlighted target span is not translated badly. It might have been highlighted because it is syntactically different from the source.

Meaning of highlighted span: hinzu = 'additionally'

Predicted omission error

Source: UK's medical drug supply still uncertain in no-deal Brexit

Machine translation: Die medizinische Versorgung Großbritanniens ist im No-Deal-Brexit noch ungewiss Original MQM rating: No accuracy error marked by the three raters.

Answer by our human rater: The highlighted source span is indeed translated badly. It contains information that is missing in the translation but can be inferred or is trivial.

Predicted omission error

Source: The automaker is expected to report its quarterly vehicle deliveries in the next **few** days.

Machine translation: Der Autohersteller wird voraussichtlich in den nächsten Tagen seine vierteljährlichen Fahrzeugauslieferungen melden.

Original MQM rating: No related accuracy error marked by the three raters.

Answer by our human rater: The highlighted source span is not translated badly. The words in the span do not need to be translated.

Chinese–English Examples

Predicted addition error

Source: 美方指责伊朗制造了该袭击,并对伊朗实施新制裁。

Machine translation: The US accused Iran of causing the attack and imposed new sanctions on Iran.

Original MQM rating (Freitag et al., 2021): No related accuracy error marked by the three raters.

Answer by our human rater: The highlighted target span is not translated badly. No phenomenon that might have caused the prediction was identified.

Predicted omission error

Source: 目前已收到来自俄罗斯农业企业的约50项申请。

Machine translation: About 50 applications have been received from Russian agricultural enterprises.

Original MQM rating: No accuracy error marked by the three raters.

Answer by our human rater: The highlighted source span is indeed translated badly. It contains information that is missing in the translation.

Meaning of highlighted span: 目前 = 'at present'

Predicted omission error

Source: 他说,该系统目前在世界上有很大需求,但俄罗斯军队也需要它,其中包括在北极地区。

Machine translation: He said that the system is currently in great demand in the world, but the Russian army also needs it, including in the Arctic.

Original MQM rating: No accuracy error marked by the three raters.

Answer by our human rater: The highlighted source span is not translated badly. The words in the span do not need to be translated.

Meaning of highlighted span: 其中 = 'among'

G Detailed Results of Human Evaluation




Figure 3: Results for the human evaluation of predicted addition errors. If human raters answered that the high-lighted span in the translation was indeed badly translated, they were offered the four explanation options on the left. Otherwise they chose from the four options on the right.

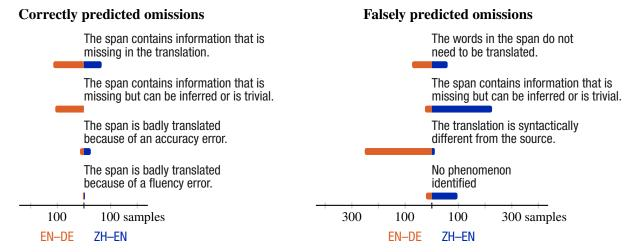


Figure 4: Results for the human evaluation of predicted omission errors. If human raters answered that the high-lighted span in the source sequence was indeed badly translated, they were offered the four explanation options on the left. Otherwise they chose from the four options on the right.