# It is AI's Turn to Ask Humans a Question: Question-Answer Pair Generation for Children's Story Books

**Bingsheng Yao**<sup>†</sup>
Rensselaer Polytechnic Institute

Dakuo Wang<sup>†</sup> IBM Research

**Tongshuang Wu** University of Washington

**Zheng Zhang**University of Notre Dame

**Toby Jia-Jun Li** University of Notre Dame

Mo Yu\*
WeChat AI, Tencent

**Ying Xu** \* University of California Irvine

### **Abstract**

Existing question answering (QA) techniques are created mainly to answer questions asked by humans. But in educational applications, teachers often need to decide what questions they should ask, in order to help students to improve their narrative understanding capabilities. We design an automated question-answer generation (QAG) system for this education scenario: given a story book at the kindergarten to eighth-grade level as input, our system can automatically generate QA pairs that are capable of testing a variety of dimensions of a student's comprehension skills. Our proposed QAG model architecture is demonstrated using a new expert-annotated FairytaleQA dataset, which has 278 child-friendly storybooks with 10,580 QA pairs. Automatic and human evaluations show that our model outperforms stateof-the-art QAG baseline systems. On top of our QAG system, we also start to build an interactive story-telling application for the future real-world deployment in this educational scenario.

# 1 Introduction

There has been substantial progress in the development of state-of-the-art (SOTA) question-answering (QA) models in the natural language processing community in recent years (Xiong et al., 2019; Karpukhin et al., 2020; Cheng et al., 2020; Mou et al., 2021). However, the opposite of QA tasks-question-answer generation (QAG) tasks that generate questions based on input text-is yet underexplored. We argue, being able to ask a reasonable question is also an important indicator whether the

# FAIRYTALEQA Dataset Source (Section)

Maie sighed, she knew well that her husband was right, but she could not give up the idea of a cow. the buttermilk no longer tasted as good as usual in the coffee;

... ..

they were students, on a boating excursion, and wanted to get something to eat.'bring us a junket, good mother,' cried they to Maie.'ah! if only i had such a thing!' sighed Maie.

#### **Ground-Truth**

- Q: What did the three young men ask for?
- A: A junket.

# 2-Step Baseline (Shakeri et al., 2020)

- Q: Why no more buttermilk for her husband to make?
- A: She could not give up the idea of a cow.

# PAQ Baseline (Lewis et al., 2021)

- Q: What did maie think of when she thought of buttermilk?
- A: Sweet cream and fresh butter.

### **Our System**

- Q: Why did the three young men want a junket?
- A: They wanted to get something to eat.

Table 1: A sample of FAIRYTALEQA story section as input and the QA pairs generated by human education experts, 2-step baseline model, PAQ baseline, and our QAG System.

reader comprehends the document, thus belongs to the reading comprehension(RC) task family. QAG also contributes to important real-world applications, such as building automated systems to support teachers to efficiently construct assessment questions (and its correct answer) for the students at a scale (Xu et al., 2021; Snyder et al., 2005).

Similar to training QA models, QAG model training requires high-quality and large-scale RC datasets (e.g., NarrativeQA (Kočiskỳ et al., 2018)). However, many of the existing datasets are either collected via crowd-sourcing (Rajpurkar et al., 2016; Kočiskỳ et al., 2018; Reddy et al., 2019), or using automated retrievers (Nguyen et al., 2016;

<sup>\*</sup> Equal contributions from the first authors: yaob@rpi.edu, dakuo.wang@ibm.com; Work was done while Mo was at IBM Research. \* Corresponding authors.

Joshi et al., 2017; Dunn et al., 2017; Kwiatkowski et al., 2019), thus risking the quality and validity of labeled QA-pairs. This risk becomes especially problematic when building applications in the education domain: While existing QA models may perform well for the general domain, they fall short in understanding what are the most useful QA pairs to generate for educational purposes. Specifically, RC is a complex skill vital for children's achievement (Snyder et al., 2005), the datasets should contain questions that focus on a well-defined construct (e.g., narrative comprehension) and measure a full coverage of sub-skills within this construct (e.g., reasoning causal relationship and understanding emotion within narrative comprehension) using items of varying difficulty levels (e.g., inference making and information retrieval) (Paris and Paris, 2003).

In this work, we aim to develop a QAG system to generate high-quality QA-pairs, emulating how a teacher or parent would ask children when reading stories to them (Xu et al., 2021). Our system is built on a novel dataset that was recently released, FAIRYTALEQA (Xu et al., 2022). This dataset focuses on narrative comprehension for elementary to middle school students and contains 10,580 QA-pairs from 278 narrative text passages of classic fairytales. As reported in Xu et al. (2022), FAIRYTALEQA was annotated by education experts and includes well-defined and validated narrative elements laid out in the education research (Paris and Paris, 2003), making it particularly appealing for RC research in the education domain.

Our QAG system design consists of a three-step pipeline: (1) to extract candidate answers from the given storybook passages through carefully designed heuristics based on a pedagogical framework; (2) to generate appropriate questions corresponding to each of the extracted answers using a state-of-the-art (SOTA) language model; and (3) to rank top QA-pairs with a specific threshold for the maximum amount of QA-pairs for each section.

We compare our QAG system with two existing SOTA QAG systems: a 2-step baseline system (Shakeri et al., 2020) fine-tuned on FAIRYTALEQA, and the other is an end-to-end generation system trained on a large-scale automatically generated RC dataset (PAQ) (Lewis et al., 2021). We evaluate the generated QA-pairs in terms of similarity by Rouge-L precision score with different thresholds on candidate QA-pair amounts and semantic as

well as syntactic correctness by human evaluation. We demonstrate that our QAG system performs better in both automated evaluation and human evaluation. Table 1 is a sample of FAIRYTALEQA story as input and the QA pairs generated by human education experts, 2-step baseline model, PAQ baseline, and our QAG System.

We conclude the paper by demoing an interactive story-telling application that built upon our QAG system to exemplify the applicability of our system in a real-world educational setting.

### 2 Related Work

# 2.1 General QA Datasets

There exists a large number of datasets available for narrative comprehension tasks. These datasets were built upon different knowledge resources and went through various QA-pair creating approaches. For instance, some focus on informational texts such as Wikipedia and website articles(Rajpurkar et al. (2016), Nguyen et al. (2016), Dunn et al. (2017), Kwiatkowski et al. (2019), Reddy et al. (2019)). Prevalent QA-pair generating approaches include crowd-sourcing (Rajpurkar et al., 2016; Kočiský et al., 2018; Reddy et al., 2019), using automated QA-pair retriever (Nguyen et al., 2016; Joshi et al., 2017; Dunn et al., 2017; Kwiatkowski et al., 2019), and etc. Datasets created by the approaches mentioned above are at risk of not consistently controlling the quality and validity of QA pairs due to the lack of well-defined annotation protocols specifically for the targeting audience and scenarios. Despite many of these datasets involving large-scale QA pairs, recent research (Kočiskỳ et al., 2018) found that the QA pairs in many RC datasets do not require models to understand the underlying narrative aspects. Instead, models that rely on shallow pattern matching or salience can already perform very well.

NarrativeQA, for instance, (Kočiskỳ et al., 2018) is a large dataset with more than 46,000 humangenerated QA-pairs based on abstractive summaries. Differing from most other RC datasets that can be answerable by shallow heuristics, the NarrativeQA dataset requires the readers to integrate information about events and relations expressed throughout the story content. Indeed, NarrativeQA includes a significant amount of questions that focus on narrative events and the relationship among events (Mou et al., 2021). One may expect that NarrativeQA could also be used for QAG tasks.

In fact, a couple of recent works use this dataset and train a network by combining a QG module and a QA module with a reinforcement learning approach(Tang et al., 2017). For example, Wang et al. (2017) use the QA result to reward the QG module then jointly train the two sub-systems. In addition, Nema and Khapra (2018) also explore better evaluation metrics for the QG system. However, the NarrativeQA dataset is in a different domain than the educational context of our focus. Thus the domain adaptation difficulty is unknown.

# 2.2 The FairytaleQA Dataset

As previously mentioned, the general-purpose QA datasets (*e.g.*, SQuAD (Rajpurkar et al., 2016), MS MARCO (Nguyen et al., 2016)) are unsuitable for children's education context, as they impose little structure on what comprehension skills are tested and heavily rely on crowd workers typically with limited education domain knowledge. FAIRYTALEQA (Xu et al., 2022) is a newly released RC dataset that precisely aims to solve those issues and complement the lack of a high-quality dataset resource for the education domain. This dataset contains over 10,000 high-quality QA-pairs from almost 300 children's storybooks, targeting students from kindergarten to eighth grade.

As discussed in Xu et al. (2022), FAIRY-TALEQA has two unique advantages that make it particularly useful for our project. the FairytaleQA was developed based on an evidence-based reading comprehension frame-(Paris and Paris, 2003), which comprehensively focuses on seven narrative elements/relations contributing to reading comprehension: character, setting, feeling, action, causal relationship, outcome resolution, and prediction (Detailed definition and example of each aspect is described in Appendix A). Second, the development of FAIRYTALEQA followed a rigorous protocol and was fulfilled by trained annotators with educational research backgrounds. This process ensured that the annotation guideline was followed, the style of questions generated by coders was consistent, and the answers to the questions were factually correct. FAIRYTALEQA was reported to have high validity and reliability through a validation study involving actual students (Xu et al., 2022).

# 2.3 QAG Task

A few years back, rule-based QAG systems (Heilman and Smith, 2009; Mostow and Chen, 2009; Yao and Zhang, 2010; Lindberg et al., 2013; Labutov et al., 2015) were prevalent, but the generated QA suffered from the lack of variety. Neural-based models for question generation tasks (Du et al., 2017; Zhou et al., 2017; Dong et al., 2019; Scialom et al., 2019; Zhao et al., 2022) have been an emerging research theme in recent years. But their focus are on the general domain QAG thus they only used the available general QA dataset for training, we have no idea how these models may perform in an education contxt.

In this paper, we use one recent work Shakeri et al. (2020) as our baseline. They proposed a two-step and two-pass QAG method that firstly generate questions (QG), then concatenates the questions to the passage and generates the answers in a second pass (QA). In addition, we include the recently-published Probably-Asked Questions (PAQ) (Lewis et al., 2021) work as a second baseline. The PAQ system is an end-to-end QAG system trained on the PAQ dataset, a very large-scale QA dataset containing 65M automatically generated QA-pairs from Wikipedia. The primary issue with deep-learning-based models in the targeted children education application is that existing datasets and models do not consider the specific audience's language preference and the educational purposes (Hill et al., 2015; Yao et al., 2012).

Because both rule-based and neural-network-based approaches have their limitations inherently, in our work, we combine these two approaches to balance both the controllability of what types of QA pairs should be generated to better serve the educational purpose, and the diversity of the generated QA sequences.

# 3 Pre-processing FairytaleQA Dataset

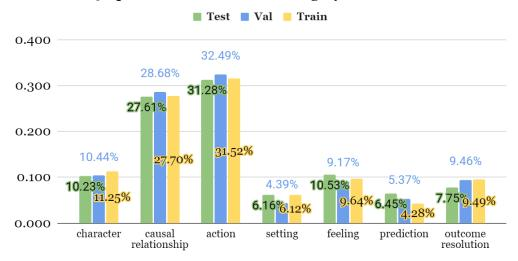
The released FAIRYTALEQA contained 10,580 QA-pairs from 278 books, and each question comes with a label indicating the narrative element(s)/relation(s) the question aims to assess.

We split the dataset into train/validation/test splits with 232/23/23 books and 8,548/1,025/1,007 QA pairs. The split is random, but the statistical distributions in each split are consistent. Table 2 shows core statistics of the FAIRYTALEQA dataset in each split, and Figure 1 shows the distribution of seven types of annotations for the QA pairs across

FAIRYTALEOA	Train					Validation				Test			
Dataset	232 Boo	oks with 8	548 QA-pairs   23 Books with 1025 QA-pairs					-pairs	23 Books with 1007 QA-pairs				
	Mean	S.D.	Min	Max	Mean	S.D.	Min	Max	Mean	S.D.	Min	Max	
# section per story	14.4	8.8	2	60	16.5	10.0	4	43	15.8	10.8	2	55	
# tokens per story	2160.9	1375.9	228	7577	2441.8	1696.9	425	5865	2313.4	1369.6	332	6330	
# tokens per section	149.6	64.8	12	447	147.8	56.7	33	298	145.8	58.6	24	290	
# questions per story	36.8	28.9	5	161	44.5	29.5	13	100	43.7	28.8	12	107	
# questions per section	2.8	2.440	0	18	2.9	2.3	0	16	3.0	2.4	0	15	
# tokens per question	10.2	3.2	3	27	10.9	3.2	4	24	10.5	3.1	3	25	
# tokens per answer	7.1	6.0	1	69	7.7	6.3	1	70	6.8	5.2	1	44	

Table 2: Core statistics of the FAIRYTALEQA dataset, which has 278 books and 10580 QA-pairs.

# **QA-pair Narrative Element Category Distribution**



Narrative Element Category

Figure 1: Distribution of the QA-pairs belongs to each of the seven narrative element categories in the FAIRYTALEQA dataset.

the three splits.

# 4 Question Answer Generation System Architecture

There are three sub-modules in our QA generation (QAG) pipeline: a heuristics-based answer generation module (AG), followed by a BART-based (Lewis et al., 2019) question generation module (QG) module fine-tuned on FAIRYTALEQA dataset, and a DistilBERT-based(Sanh et al., 2019) ranking module fine-tuned on FAIRYTALEQA dataset to rank and select top *N* QA-pairs for each input section. The complete QAG pipeline of our system is shown in Figure 2.

### 4.1 Heuristics-based AG Module

Based on our observation of the FAIRYTALEQA dataset, educational domain experts seem to have uniform preferences over certain types of question and answer pairs (Figure 1). This may be because these experts take the young children's learning objectives into consideration – children's learning

ability should be oriented toward specific types of answers to maximize their learning outcome. That is why educational experts rarely ask yes/no questions in developing or assessing children's reading comprehension. For automated QAG systems, we can design the system to mimic human behaviors either by defining heuristics rules for the answer extraction module, or leaving the filtering step to the end after the QA pairs are generated. However, the latter approach may have inherent risks that the training data could influence the types of answers generated.

We decided to develop and apply the heuristic rules to the answer extraction module. We observed that some narrative elements such as characters, setting, and feelings are mostly made up of name entities and noun chunks, for instance, the character name in a story, a particular place where the story takes place, or a specific emotional feeling. We then leverage the Spacy<sup>1</sup> English model for Part-of-speech tagging on the input content to

https://spacy.io/

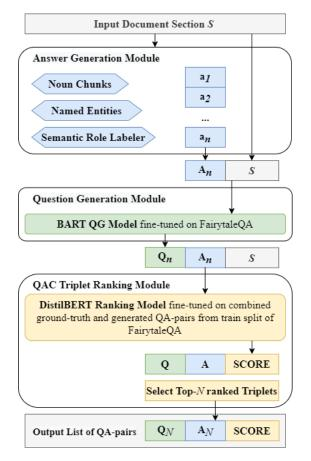


Figure 2: QAG system design with three steps: rule-based answer extraction, NN-based question generation, and NN-based ranking.

extract named entities and noun chunks as candidate answers to cover these three types of narrative elements.

We further observed that the QA pairs created by education experts around the action, causal relationship, prediction, and outcome resolution categories are all related to a particular *action event* in the story. Thus, the answers to these four types of questions are generally the description of the action event. We realize that Propbank's semantic roles labeler (Palmer et al., 2005) toolkit is constructive for extracting the action itself and the event description related to the action. We then leverage this toolkit to extract the trigger verb as well as other dependency nodes in the text content that can be put together as a combination of subject, verb, and object and use these as candidate answers for the latter four categories.

Our answer extraction module can generate candidate answers that cover all 7 narrative elements with the carefully designed heuristics.

QG Models Comparison for	Rouge-L	
Our QAG System	Validation    Test	
BART fine-tuned on NarrativeQA	0.424   0.442	
BART fine-tuned on FairytaleQA	0.527 0.527	
BART fine-tuned on NarrativeQA + FAIRYTALEQA	0.508 0.519	

Table 3: Comparison on FAIRYTALEQA dataset among QG models fine-tuned with different settings for the QG module of our QAG system.

# 4.2 BART-based QG Module

Following the answer extraction module that yields candidate answers, we design a QG module which takes a story passage and an answer as input, and generates the corresponding question as output. The QG task is basically a reversed QA task. Such a QG model could be either transfer-learned from another large QA dataset or fine-tuned on our FAIRY-TALEQA dataset. Mainstream QA datasets do cover various types of questions in order to comprehensively evaluate QA model's reading comprehension ability; for instance, NarrativeQA (Kočiskỳ et al., 2018) is a large-scale QA corpus with questions that examine high-level abstractions to test the model's narrative understanding.

We choose NarrativeQA dataset as an alternative option for fine-tuning our QG model because this dataset requires human annotators to provide a diverse set of questions about characters, events, etc., which is similar to the types of questions that education experts created for our FairytaleQA dataset. In addition, we leverage BART(Lewis et al., 2019) as the backbone model because of its superior performance on NarrativeQA according to the study in (Mou et al., 2021).

We perform a QG task comparison to examine the quality of questions generated for FairytaleQA dataset by one model fine-tuned on NarrativeQA, one on FairytaleQA, and the other on both the NarrativeQA and FairytaleQA. We fine-tune each model with different parameters and acquire the one with the best performance on the validation and test splits of FairytaleQA dataset. Results are shown in Table 3. We notice that the model fine-tuned on FairytaleQA alone outperforms the other methods. We attribute this to the domain and distribution differences between the two datasets. That is why the model fine-tuned on both NarrativeQA and FairytaleQA may be polluted by the NarrativeQA training. The best-performing model

is selected for our QG module in the QAG pipeline.

# 4.3 DistilBERT-based Ranking Module

Our QAG system has generated hundreds of candidate QA-pairs through the first two modules. However, we do not know the quality of these generated QA-pairs by far, and it is unrealistic to send back all the candidate QA-pairs to users in a real-world scenario. Consequently, a ranking module is added to rank and select the top candidate QA-pairs, where the user is able to determine the upper limit of generated QA-pairs for each input text content. Here, the ranking task can be viewed as a classification task between the ground-truth QA-pairs created by education experts and the generated QA-pairs generated by our systems.

We put together QA-pairs generated with the first two modules of our QAG system as well as groundtruth QA-pairs from the train/validation/test splits of FairytaleQA dataset, forming new splits for the ranking model, and fine-tuned on a pre-trained DistilBERT model. We test different input settings for the ranking module, including the concatenation of text content and answer only, as well as the concatenation of text content, question, and answer in various orders. Both input settings can achieve over 80% accuracy on the test split, while the input setting of the concatenation of text content, question, and answer can achieve F1 = 86.7% with a leading more than 5% over other settings. Thus, we acquire the best performing ranking model for the ranking module in our QAG system and allow users to determine the amount of top N generated QA-pairs to be outputted.

# 5 Evaluation

We conduct both automated evaluation and human evaluation for the QAG task. The input of the QAG task is a section of the story (may have multiple paragraphs), and the outputs are generated QA pairs. Unlike QA or QG tasks that each input corresponds to a single generated output no matter what model is used, the QAG task does not have a fixed number of QA-pairs to be generated for each section. Besides, various QAG systems will generate different amounts of QA-pairs for the same input content. Therefore, we carefully define an evaluation metric that is able to examine the quality of generated QA-pairs over a different amount of candidate QA-pairs. The comparison is on the validation and test splits of FAIRYTALEQA.

QA Models for		Rouge	-L
2-Step Baseline		Validation	Test
BART fine-tuned on NarrativeQA		0.475	0.492
BART fine-tuned on FAIRYTALEQA		0.533	0.536
BART fine-tuned on NarrativeQA + FAIRYTALEQA	.	0.584	0.601

Table 4: Comparison on FAIRYTALEQA dataset among QA models fine-tuned with different settings for the 2-Step Baseline system (Shakeri et al., 2020).

### 5.1 Automated Evaluation of QAG Task

# **5.1.1** Baseline QAG Systems

We select a SOTA QAG system that uses a two-step generation approach (Shakeri et al., 2020) as one baseline system (referred as 2-Step Baseline). In the first step, it feeds a story content to a QG model to generate questions; then, it concatenates each question to the content passage and generates a corresponding answer through a QA model in the second pass. The quality of generated questions not only relies on the quality of the training data for the QG and QA models but also is not guaranteed to be semantically or syntactically correct because of the nature of neural-based models.

We replicate this work by fine-tuning a QG model and a QA model on FAIRYTALEQA dataset with the same procedures that help us select the best model for our QG module. We use pre-trained BART just like ours as the backbone model to ensure different model architectures do not influence the evaluation results. Unlike our OG module that takes both an answer and text content as the input, their QG model only takes the text content as input. Thus, we are not able to evaluate the QG model solely for this baseline. We replicate the fine-tuning parameters for our QG module to finetune the baseline QG model. For the selection of QA model used in the 2-Step Baseline, similar to the QG experiments we present in Table 3, we fine-tune a pre-trained BART on each of the three settings: NarrativeQA only, FAIRYTALEQA only, and both datasets. According to Table 4, the model that fine-tuned on both NarrativeQA and FAIRYTALEQA datasets performs much better than the other settings and outperforms the model that fine-tuned on FairytaleQA only by at least 6%. We leverage the best performing QA model for the 2-Step Baseline system.

In addition, we also include the recently published Probably-Asked Questions (PAQ) work as a

second baseline system (Lewis et al., 2021). PAQ dataset is a semi-structured, very large scale Knowledge Base of 65M QA-pairs. PAQ system is an endto-end QA-pair generation system that is made up of four modules: Passage Scoring, Answer Extraction, Question Generation, and Filtering Generated QA-pairs. The PAQ system is trained on the PAQ dataset. It is worth pointing out that during the end-to-end generation process, their filtering module requires loading the complete PAQ corpus into memory for passage retrieval, which leads us to an out-of-memory issue even with more than 50G RAM. <sup>2</sup> In comparison, our QAG system requires less than half of RAM in the fine-tuning process. In Table 1, we show a sample of FAIRYTALEQA story section as input and the QA pairs generated by human education experts, 2-step baseline model, PAQ baseline, and our QAG System. A few more examples are provided in Appendix C.

# **5.1.2** Evaluation Metrics

Since the goal of QAG is to generate QA-pairs that are most similar to the ground-truth QA-pairs given the same text content, we concatenate the question and answer to calculate the Rouge-L precision score for every single QA-pair evaluation. However, the amount of QA-pairs generated by various systems is different. It is unfair and inappropriate to directly compare all the generated QA-pairs from different systems. Moreover, we would like to see how QAG systems perform with different thresholds on candidate QA-pair amounts. In other words, we are looking at ranking metrics that given an upper bound N as the maximum number of QA-pairs can be generated per section, how similar the generated QA-pairs are to the groundtruth QA-pairs.

Generally, there are three different ranking metrics: Mean Reciprocal Rank (MRR), Mean Average Precision (MAP), and Normalized Discounted Cumulative Gain (NDCG). While MRR is only good to evaluate a single best item from the candidate list and NDCG requires complete rank ratings for each item, neither metric is appropriate in our case. As a result, We decide to use MAP@N, where  $N \in [1, 3, 5, 10]$ , as our evaluation metric for the QAG generation task. Furthermore, since the average amount of ground-truth answers are close to 3 per section in FAIRYTALEQA dataset (Table 2), we expect the MAP@3 is the most similar to the

actual use case, and we provide four *N* to describe the comparison results and trends for QAG systems on the FAIRYTALEQA.

Here is the detailed evaluation process on MAP@N: for each ground-truth QA-pair, we find the highest Rouge-L precision score on the concatenation of generated question and answer, among top N generated QA-pairs from the same story section. Then we average overall ground-truth QA-pairs to get the MAP@N score. This evaluation metric evaluates the QAG system's performance on different candidate levels and is achievable even there is no ranking module in the system. For our QAG system, we just need to filter top N QA-pairs from our ranking module; for the 2-Step Baseline and the PAQ baseline system, we simply adjust a topN parameter in the configuration.

#### **5.1.3** Evaluation Results

Table 5 presents the evaluation results of our system and two SOTA baseline systems in terms of  $MAP@N, N \in [1, 3, 5, 10]$ . We observe our system outperforms both the 2-Step baseline system and PAQ system in all settings with significantly better Rouge-L precision performance on both the validation and test splits of FAIRYTALEQA dataset. According to the evaluation results, the 2-Step baseline system suffers from the inherent lack of quality control of neural models over both generated answers and questions. We notice that the ranking module in our QAG system is an essential component of the system in locating the best candidate QA-pairs across different limits of candidate QA-pair amounts. The more candidate QA-pairs allowed to be selected for each section, the better our system performs compared to the other two baseline systems. Still, the Rouge-L score lacks the ability to evaluate the syntactic and semantic quality of generated QA-pairs. As a result, we further conduct a human evaluation to provide qualitative interpretations.

# 5.2 Human Evaluation of QA Generation

We recruited five human participants (N = 5) to conduct a human evaluation to evaluate further our model generated QA quality against the ground-truth and the baseline (only against PAQ system as it outperforms the 2-Step Baseline).

In each trial, participants read a storybook section and multiple candidate QA pairs for the same section: three generated by the baseline PAQ system, three generated by our system (top-3), and the

<sup>&</sup>lt;sup>2</sup>We do not use the filtering module for PAQ system because of unable to solve the memory issue with their provided code.

	MAP@N with Rouge-L Precision on Q+A for val/test splits									
QAG Systems	N = 10		<i>N</i> = 5		<i>N</i> = 3		N = 1			
Ours	0.620 / 0.596		0.543 / 0.523		0.485 / 0.452		0.340 / 0.310			
2-Step Baseline	0.443 / 0.422		0.370 / 0.353		0.322 / 0.305		0.225 / 0.216			
PAQ Baseline	0.504 / 0.485		0.436 / 0.424		0.387 / 0.378		0.288 / 0.273			

Table 5: Results of QAG task by our system and two baseline systems. Left numbers are for validation split and right numbers are for test split.

	Ours			PAQ	PAQ Baseline			Groundtruth		
	M		SD	M		SD		M		SD
Readability** (1 to 5)	4.71		0.70	4.08		1.13		4.95		0.28
Question Relevancy* (1 to 5)	4.39		1.15	4.18		1.22		4.92		0.33
Answer Relevancy (1 to 5)	3.99		1.51	3.90		1.62		4.83		0.57

Table 6: Human evaluation results.

others were the ground-truth. Participants did not know which model each QA pair was from. The participant was asked to rate the QA pairs along three dimensions using a five-point Likert-scale.

- *Readability*: The generated QA pair is in readable English grammar and words.
- *Question Relevancy*: The generated question is relevant to the storybook section.
- Answer Relevancy: The generated answer is relevant to the question.

We first randomly selected 7 books and further randomly selected 10 sections out of these 7 books (70 QA pairs). Each participant was asked to rate these same 70 QA pairs to establish coding consistency. The intercoder reliability score (Krippendoff's alpha (Krippendorff, 2011)) among five participants along the four dimensions are between 0.73 and 0.79, which indicates an acceptable level of consistency.

Then, we randomly selected 10 books (5 from test and 5 from validation splits), and for each book, we randomly selected 4 sections. Each section, on average, has 9 QA-pairs (3 from each model). We assigned each section randomly to two coders. In sum, each coder coded 4 books (i.e. 16 sections and roughly 140 QA-pairs), and in total 722 QA-pairs were rated.

We conducted *t-tests* to compare each model's performance. The result (Table 6) shows that for the *Readability* dimension, our model (avg=4.71, s.d.=0.70) performed significantly better than the PAQ model (avg=4.08, s.d.=1.13, t(477) = 7.33, p < .01), but was not as good as the ground-truth (avg=4.95, s.d.=0.28, t(479) = -4.85, p < .01).

For the *Question Relevancy* dimension, ground-truth also has the best rating (avg=4.92, s.d.=0.33), which was significantly better than the other two models. Our model (avg=4.39, s.d.=1.15) comes in second and outperforms baseline (avg=4.18, s.d.=1.22, t(477) = 1.98, p < .05). The result suggests that questions generated by our model can generate more relevant to the story plot than those generated by the baseline model.

For the *Answer Relevancy* dimension, in which we consider how well the generated answer can answer the generated question, the ground-truth (avg=4.83,s.d.=0.57) significant outperformed two models again. Our model (avg=3.99, s.d.=1.51) outperformed PAQ baseline model (avg=3.90, s.d.=1.62, t(477) = 0.58, p = .56), but the result is not significant.

All results show our model has above-average (>3) ratings, which suggests it reaches an acceptable user satisfaction along all three dimensions.

# 5.3 Question Answer Generation in an Interactive Storytelling Application

To exemplify the real-world application of our QAG system, we developed an interactive story-telling application built upon our QAG system. This system is designed to facilitate the language and cognition development of pre-school children via interactive QA activities during a storybook reading session. For example, as children move on to a new storybook page, the back-end QAG system will generate questions for the current section. Furthermore, to optimize child engagement in the QA session, the QAG system also generates follow-up questions for each answered question

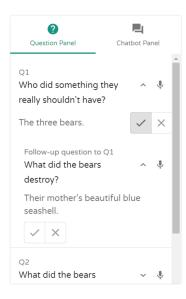


Figure 3: The QA panel of our interactive storytelling application built upon our QAG system. The full user interface is shown in Appendix D.

as shown in Figure 3. A conversational chatbot interacts with children, reads the story, facilitates questioning-and-answering via speech. The system can also keep track of child performance for the parents.

A preliminary user study with 12 pairs of parents and children between the ages of 3-8 suggests that this application powered by our QAG system can successfully maintain engaging conversations with children about the story content. In addition, both parents and children found the system useful, enjoyable, and easy to use. Further evaluation and deployment details of this interactive storytelling system can be found in (Zhang et al., 2022).

# 6 Conclusion and Future Work

In this work, we explore the question-answer pair generation task (QAG) in an education context for young children. Leveraging a newly-constructed expert-annotated QA dataset built upon child-oriented fairytale storybooks (FairytaleQA), we implemented a QA-pair generation pipeline which, as observed in human and automated evaluation, effectively supports our objective of automatically generating high-quality questions and answers at scale. To examine the model's applicability in the real world, we further built an interactive conversational storybook reading system that can surface the QAG results to children via speech-based interaction.

Our work lays a solid foundation for the promising future of using AI to automate educational question answering tasks. In the future, we plan to recruit educational experts to evaluate the educational efficacy of the QA-pairs as an additional evaluation dimension. Another future direction is to develop a context-aware multi-turn QAG system grounded by the story narratives (similar to (Li et al., 2021)), where the generation of a new turn of QA is conditioned on previous generations as well as the book, so that it can enable new automated dialogue systems in the education setting.

# Acknowledgements

This work was supported by the Rensselaer-IBM AI Research Collaboration (http://airc.rpi.edu), part of the IBM AI Horizons Network (http://ibm.biz/AIHorizons). The FAIRYTALEQA dataset portion of the project is funded by Schmidt Futures.

# References

- Hao Cheng, Ming-Wei Chang, Kenton Lee, and Kristina Toutanova. 2020. Probabilistic assumptions matter: Improved models for distantly-supervised document-level question answering. *arXiv* preprint *arXiv*:2005.01898.
- Li Dong, Nan Yang, Wenhui Wang, Furu Wei, Xiaodong Liu, Yu Wang, Jianfeng Gao, Ming Zhou, and Hsiao-Wuen Hon. 2019. Unified language model pre-training for natural language understanding and generation. *arXiv* preprint arXiv:1905.03197.
- Xinya Du, Junru Shao, and Claire Cardie. 2017. Learning to ask: Neural question generation for reading comprehension. *arXiv preprint arXiv:1705.00106*.
- Matthew Dunn, Levent Sagun, Mike Higgins, V Ugur Guney, Volkan Cirik, and Kyunghyun Cho. 2017. Searchqa: A new q&a dataset augmented with context from a search engine. *arXiv preprint arXiv:1704.05179*.
- Michael Heilman and Noah A Smith. 2009. Question generation via overgenerating transformations and ranking. Technical report, Carnegie-Mellon Univ Pittsburgh pa language technologies insT.
- Felix Hill, Antoine Bordes, Sumit Chopra, and Jason Weston. 2015. The goldilocks principle: Reading children's books with explicit memory representations. *arXiv preprint arXiv:1511.02301*.
- Mandar Joshi, Eunsol Choi, Daniel S Weld, and Luke Zettlemoyer. 2017. Triviaqa: A large scale distantly supervised challenge dataset for reading comprehension. *arXiv preprint arXiv:1705.03551*.
- Vladimir Karpukhin, Barlas Oğuz, Sewon Min, Patrick Lewis, Ledell Wu, Sergey Edunov, Danqi Chen, and Wen-tau Yih. 2020. Dense passage retrieval for open-domain question answering. arXiv preprint arXiv:2004.04906.
- Tomáš Kočiský, Jonathan Schwarz, Phil Blunsom, Chris Dyer, Karl Moritz Hermann, Gábor Melis, and Edward Grefenstette. 2018. The narrativeqa reading comprehension challenge. *Transactions of the Association for Computational Linguistics*, 6:317–328.
- Klaus Krippendorff. 2011. Computing krippendorff's alpha-reliability.
- Tom Kwiatkowski, Jennimaria Palomaki, Olivia Redfield, Michael Collins, Ankur Parikh, Chris Alberti, Danielle Epstein, Illia Polosukhin, Jacob Devlin, Kenton Lee, et al. 2019. Natural questions: A benchmark for question answering research. *Transactions of the Association for Computational Linguistics*, 7:452–466.
- Igor Labutov, Sumit Basu, and Lucy Vanderwende. 2015. Deep questions without deep understanding. In *Proceedings of the 53rd Annual Meeting of the Association for Computational Linguistics and the*

- 7th International Joint Conference on Natural Language Processing (Volume 1: Long Papers), pages 889–898.
- Mike Lewis, Yinhan Liu, Naman Goyal, Marjan Ghazvininejad, Abdelrahman Mohamed, Omer Levy, Ves Stoyanov, and Luke Zettlemoyer. 2019. Bart: Denoising sequence-to-sequence pre-training for natural language generation, translation, and comprehension. arXiv preprint arXiv:1910.13461.
- Patrick Lewis, Yuxiang Wu, Linqing Liu, Pasquale Minervini, Heinrich Küttler, Aleksandra Piktus, Pontus Stenetorp, and Sebastian Riedel. 2021. Paq: 65 million probably-asked questions and what you can do with them. *arXiv preprint arXiv:2102.07033*.
- Yu Li, Baolin Peng, Yelong Shen, Yi Mao, Lars Liden, Zhou Yu, and Jianfeng Gao. 2021. Knowledge-grounded dialogue generation with a unified knowledge representation. *arXiv preprint arXiv:2112.07924*.
- David Lindberg, Fred Popowich, John Nesbit, and Phil Winne. 2013. Generating natural language questions to support learning on-line. In *Proceedings of the 14th European Workshop on Natural Language Generation*, pages 105–114.
- Jack Mostow and Wei Chen. 2009. Generating instruction automatically for the reading strategy of self-questioning. In *AIED*, pages 465–472.
- Xiangyang Mou, Chenghao Yang, Mo Yu, Bingsheng Yao, Xiaoxiao Guo, Saloni Potdar, and Hui Su. 2021. Narrative question answering with cutting-edge open-domain qa techniques: A comprehensive study. *Transactions of the Association for Computational Linguistics*, 9:1032–1046.
- Preksha Nema and Mitesh M Khapra. 2018. Towards a better metric for evaluating question generation systems. *arXiv preprint arXiv:1808.10192*.
- Tri Nguyen, Mir Rosenberg, Xia Song, Jianfeng Gao, Saurabh Tiwary, Rangan Majumder, and Li Deng. 2016. Ms marco: A human generated machine reading comprehension dataset. In *CoCo@ NIPS*.
- Martha Palmer, Daniel Gildea, and Paul Kingsbury. 2005. The proposition bank: An annotated corpus of semantic roles. *Computational linguistics*, 31(1):71–106.
- Alison H Paris and Scott G Paris. 2003. Assessing narrative comprehension in young children. *Reading Research Quarterly*, 38(1):36–76.
- Pranav Rajpurkar, Jian Zhang, Konstantin Lopyrev, and Percy Liang. 2016. Squad: 100,000+ questions for machine comprehension of text. *arXiv* preprint *arXiv*:1606.05250.
- Siva Reddy, Danqi Chen, and Christopher D Manning. 2019. Coqa: A conversational question answering challenge. *Transactions of the Association for Computational Linguistics*, 7:249–266.

- Victor Sanh, Lysandre Debut, Julien Chaumond, and Thomas Wolf. 2019. Distilbert, a distilled version of bert: smaller, faster, cheaper and lighter. *arXiv* preprint arXiv:1910.01108.
- Thomas Scialom, Benjamin Piwowarski, and Jacopo Staiano. 2019. Self-attention architectures for answer-agnostic neural question generation. In *Proceedings of the 57th annual meeting of the Association for Computational Linguistics*, pages 6027–6032.
- Siamak Shakeri, Cicero Nogueira dos Santos, Henry Zhu, Patrick Ng, Feng Nan, Zhiguo Wang, Ramesh Nallapati, and Bing Xiang. 2020. End-to-end synthetic data generation for domain adaptation of question answering systems. *arXiv preprint arXiv:2010.06028*.
- Lynn Snyder, Donna Caccamise, and Barbara Wise. 2005. The assessment of reading comprehension: Considerations and cautions. *Topics in Language Disorders*, 25(1):33–50.
- Duyu Tang, Nan Duan, Tao Qin, Zhao Yan, and Ming Zhou. 2017. Question answering and question generation as dual tasks. *arXiv preprint arXiv:1706.02027*.
- Tong Wang, Xingdi Yuan, and Adam Trischler. 2017. A joint model for question answering and question generation. *arXiv* preprint arXiv:1706.01450.
- Wenhan Xiong, Jingfei Du, William Yang Wang, and Veselin Stoyanov. 2019. Pretrained encyclopedia: Weakly supervised knowledge-pretrained language model. *arXiv preprint arXiv:1912.09637*.
- Ying Xu, Dakuo Wang, Penelope Collins, Hyelim Lee, and Mark Warschauer. 2021. Same benefits, different communication patterns: Comparing children's reading with a conversational agent vs. a human partner. *Computers & Education*, 161:104059.
- Ying Xu, Dakuo Wang, Mo Yu, Daniel Ritchie, Bingsheng Yao, Tongshuang Wu, Zheng Zhang, Toby Jia-Jun Li, Nora Bradford, Branda Sun, Tran Bao Hoang, Yisi Sang, Yufang Hou, Xiaojuan Ma, Diyi Yang, Nanyun Peng, Zhou Yu, and Mark Warschauer. 2022. Fantastic questions and where to find them: FairytaleQA an authentic dataset for narrative comprehension. Association for Computational Linguistics.
- Xuchen Yao, Gosse Bouma, and Yi Zhang. 2012. Semantics-based question generation and implementation. *Dialogue & Discourse*, 3(2):11–42.
- Xuchen Yao and Yi Zhang. 2010. Question generation with minimal recursion semantics. In *Proceedings of QG2010: The Third Workshop on Question Generation*, pages 68–75. Citeseer.
- Zheng Zhang, Ying Xu, Yanhao Wang, Bingsheng Yao, Daniel Ritchie, Tongshuang Wu, Mo Yu, Dakuo Wang, and Toby Jia-Jun Li. 2022. Storybuddy: A

- human-ai collaborative agent for parent-child interactive storytelling with flexible parent involvement. In *Proceedings of the 2022 CHI Conference on Human Factors in Computing Systems*, CHI '22. ACM.
- Zhenjie Zhao, Yufang Hou, Dakuo Wang, Mo Yu, Chengzhong Liu, and Xiaojuan Ma. 2022. Educational question generation of children storybooks via question type distribution learning and event-centric summarization. Association for Computational Linguistics.
- Qingyu Zhou, Nan Yang, Furu Wei, Chuanqi Tan, Hangbo Bao, and Ming Zhou. 2017. Neural question generation from text: A preliminary study. In *National CCF Conference on Natural Language Processing and Chinese Computing*, pages 662–671. Springer.

Narrative Element	Definition	Example
Character	Ask test takers to identify the character of the story or describe characteristics of characters	Q: Who does Cassim marry after the death of their father? A: A wealthy woman
Setting	Ask about a place or time where/when story events take place and typically start with "Where" or "When."	Q: Where did Lucdina and Jane Doll-cook buy their groceries? A: Ginger and Pickles
Feeling	Ask about the character's emotional status or reaction to certain events and are typically worded as "How did/does/do feel"	Q: How did Ivan and Marie feel when Snowflake disappeared? A: sad
Action	Ask characters' behaviors or additional information about that behavior	Q: What does Ali Baba do when his brother does not come back? A: goes to the cave to look for him
Casual Relationship	Focus on two events that are causally related where the prior events have to causally lead to the latter event in the question. This type of question usually begins with "Why" or "What made/makes."	Q: Why does Cassim forget the magic words to seal the cave? A: his greed and excitement over the treasures
Outcome Resolution	Ask for identifying outcome events that are causally led to by the prior event in the question. This type of question is usually worded as "What happened/happens/has happenedafter"	Q: What happened when January 1st came? A: There was still no money, and Pickles was unable to buy a dog license
Prediction	Ask for the unknown outcome of a focal event. This outcome is predictable based on the existing information in the text	Q: What will happen to the Snow-man when the weather changes? A: thaw

Table 7: Definitions and examples for 7 narrative elements labeled in FAIRYTALEQA Dataset

# **Appendix**

# A Definitions and examples for 7 narrative elements labeled in FAIRYTALEOA Dataset

Table 7 shows detailed definition and example for each of the 7 narrative elements in FAIRYTALEQA dataset.

# B Distribution of FAIRYTALEQA annotations on 7 narrative elements

Table 8 shows the distribution of QA-pair annotations on 7 essential narrative elements that are defined in (Paris and Paris, 2003) of FAIRYTALEQA dataset. The distribution of narrative elements is consistent across train/validation/test splits.

# C QAG generation examples with 3 systems

Table 9 shows two more examples of FAIRYTALEQA story section as input and the QA pairs generated by human education experts, 2-step baseline model, PAQ baseline, and our QAG System.

# D User Interface of down-streaming application

Figure 4 is a screenshot of the interactive story-telling system interface StoryBuddy (Zhang et al., 2022) for the down-streaming task of our QAG system in a real-world use scenario. Children can listen to the automatic story reading and try to answer the plot-relevant questions generated by the QAG system. They can answer the question via a microphone, and the system will judge the correctness of their answer. After answering a 'parent' question, children can go further to answer a follow-up question or try out other 'parent' questions.

# **E** Fine-tuning Parameters

For fine-tuning the QA model for the 2-Step Baseline, we select the best performing model with the following hyper-parameters: *learning rate* =  $5e^{-6}$ ; *batch size* = 1; *epoch* = 1.

For fine-tuning the QG model for our QAG system, we select the best performing model with the following hyper-parameters:  $learning \ rate = 5e^{-6}$ ;  $batch \ size = 1$ ; epoch = 3.

Category	'	Train	Va	lidation	Test		
	Count	Percentage	Count	Percentage	Count	Percentage	
Character	962	0.112	107	0.104	103	0.102	
Causal Relationship	2368	0.277	294	0.286	278	0.276	
Action	2694	0.315	333	0.324	315	0.312	
Setting	523	0.061	45	0.043	62	0.061	
Feeling	824	0.096	94	0.091	106	0.105	
Prediction	366	0.0428	55	0.053	65	0.064	
Outcome Resolution	811	0.094	97	0.094	78	0.077	

Table 8: The number of QA-pairs belongs to each of the seven narrative element categories in the FAIRYTALEQA dataset, inspired by (Paris and Paris, 2003).

# FAIRYTALEQA Dataset Source (Section)

... ..

Then they passed through the dark cavern of horrors, when she'd have heard the most horrible yells, only that the fairy stopped her ears with wax. she saw frightful things, with blue vapours round them, and felt the sharp rocks and the slimy backs off rogs and snakes.when they got out of the cavern, they were at the mountain of glass; and then the fairy made her slippers so sticky with a tap of her rod that she followed the young corpse quite easily to the top. there was the deep sea a quarter of a mile under them, and so the corpse said to her, "go home to my mother, and tell her how far you came to do her bidding.farewell!" he sprung head-foremost down into the sea, and after him she plunged, without stopping a moment to think about it.

#### ... ...

# **Ground-Truth**

- **Q**: What did the fairy do to the youngest on the mountain of glass?
- A: Made her slippers so sticky with a tap of her rod.

# 2-Step Baseline (Shakeri et al., 2020)

- Q: What was the corpse doing?
- A: Go home to my mother, and tell her how far you came.

# PAQ Baseline (Lewis et al., 2021)

- Q: What did the fairy stop her ears with?
- A: Wax.

# **Our System**

- Q: What did the youngest princess see when she entered into the dark cavern of horrors?
- A: She saw frightful things, with blue vapours round them.

# FAIRYTALEQA Dataset Source (Section)

... ...

Once upon a time there was a scholar, who wandered away from his home and went to emmet village. there stood a house which was said to be haunted. yet it was beautifully situated and surrounded by a lovely garden. so the scholar hired it. one evening he was sitting over his books, when several hundred knights suddenly came galloping into the room. they were quite tiny, and their horses were about the size of flies. they had hunting falcons and dogs about as large as gnats and fleas.they came to his bed in the corner of the room, and there they held a great hunt, with bows and arrows: one could see it all quite plainly.they caught a tremendous quantity of birds and game, and all this game was no larger than little grains of rice.

# Ground-Truth

... ...

- Q: Who wandered away from his home and went to emmet village?
- A: A scholar.

# 2-Step Baseline (Shakeri et al., 2020)

- Q: What happened one evening?
- A: Several hundred knights suddenly came galloping into the room.

# PAQ Baseline (Lewis et al., 2021)

- Q: Where did the scholar go when he wandered away from home?
- A: Emmet village.

# **Our System**

- Q: Who wandered away from his home and went to emmet village?
- A: A scholar.

Table 9: Two more samples of FAIRYTALEQA story as input and the QA pairs generated by human education experts, 2-step baseline model, PAQ baseline, and our QAG System.

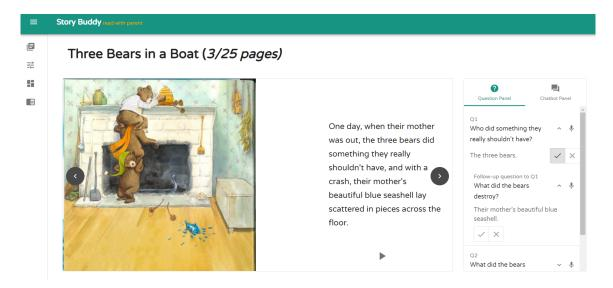


Figure 4: The user interface of our down-streaming interactive storytelling system