

IBM I ILLINOIS

A MULTI-AXIS ANNOTATION SCHEME FOR EVENT TEMPORAL RELATIONS




Qiang Ning, Hao Wu, and Dan Roth 07/17/2018

University of Illinois, Urbana-Champaign & University of Pennsylvania

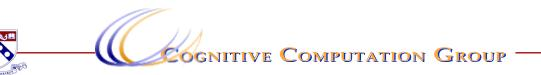




TOWARDS NATURAL LANGUAGE UNDERSTANDING



11. Reasoning about Time





TIME IS IMPORTANT

 [June, 1989] Chris Robin lives in England and he is the person that you read about in Winnie the Pooh. As a boy, Chris lived in Cotchfield Farm. When he was three, his father wrote a poem about him. His father later wrote Winnie the Pooh in 1925.

□ Where did Chris Robin live?



TIME IS IMPORTANT

- [June, 1989] Chris Robin lives in England and he is the person that you read about in Winnie the Pooh. As a boy, Chris lived in Cotchfield Farm. When he was three, his father wrote a poem about him. His father later wrote Winnie the Pooh in 1925.
 - Where did Chris Robin live?
 - This is time sensitive.
 - When was Chris Robin born?



TIME IS IMPORTANT

- [June, 1989] Chris Robin lives in England and he is the person that you read about in Winnie the Pooh. As a boy, Chris lived in Cotchfield Farm. When he was three, his father wrote a poem about him. His father later wrote Winnie the Pooh in 1925.
 - Where did Chris Robin live?
 - This is time sensitive.
 before
 - □ When was Chris Robin born? poem [Chris at age 3] →
 - Based on text: <=1922 (Wikipedia: 1920)
 Winnie the Pooh [1925]
 - □ Requires identifying **relations** between events, and temporal reasoning.
 - Temporal relation extraction "Time" could be expressed implicitly
 - "A" happens BEFORE/AFTER "B";
 - Events are associated with time intervals: $[t_{start}^1, t_{end}^1], [t_{start}^2, t_{end}^2]$

COGNITIVE COMPUTATION GROUP

12 temporal relations in every 100 tokens (in TempEval3 datasets)

TEMPORAL RELATIONS: A KEY COMPONENT

- Temporal Relation (TempRel): / turned off the lights and left.
- **Challenges** faced by existing datasets/annotation schemes:
 - □ Low inter-annotator agreement (IAA)
 - TB-Dense: Cohen's *κ* 56%~64%
 - RED: F1<60%
 - EventTimeCorpus: Krippendorff's $\alpha \approx 60\%$
 - □ Time consuming: Typically, 2-3 hours for a single document.
- Our goal is to address these challenges,
 - □ And, understand the task of temporal relations better.



HIGHLIGHTS AND OUTLINE

What we did:

- 276 docs: Annotated the 276 documents from TempEval3
- **1 week:** Finished in about one week (using crowdsourcing)
- \$10: Costs roughly \$10/doc
- 80%: IAA improved from literature's 60% to 80%
- Re-thinking identifying temporal relations between events
 - Results in re-defining the temporal relations task, and the corresponding annotation scheme, in order to make it feasible
- Outline of our approach (3 components)
 - □ **Multi-axis:** types of events and their temporal structure
 - □ Start & End points: end-points are a source of confusion/ambiguity
 - **Crowdsourcing:** collect data more easily while maintaining a good quality

VE COMPUTATION GROUP

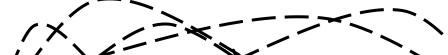


1. TEMPORAL STRUCTURE MODELING: EXISTING ANNOTATION SCHEMES

- "Police tried to eliminate the pro-independence army and restore order. At least 51 people were killed in clashes between police and citizens in the troubled region."
- Task: to annotate the TempRels between the **bold** faced events (according to their <u>start-points</u>).
- Existing Scheme 1: General graph modeling (e.g., TimeBank, ~2007)
 - □ Annotators *freely* add TempRels between those events.
 - □ It's *inevitable* that some TempRels will be missed,
 - Pointed out in many works.
 - E.g., only one relation between "eliminate" and "restore" is annotated in TimeBank, while other relations such as "tried" is before "eliminate" and "tried" is also before "killed" are missed.



1. TEMPORAL STRUCTURE MODELING: EXISTING ANNOTATION SCHEMES



Police tried to eliminate the pro-independence army and restore order. At least 51 people were killed in clashes between police and citizens in the troubled region."

Existing Scheme 2: Chain modeling (e.g., TimeBank-Dense ~2014)

- <u>All</u> event pairs are presented, one-by-one, and an annotator <u>must</u> provide a label for each of them.
- □ <u>No</u> missing relations anymore.
- <u>Rationale</u>: In the physical world, time is one dimensional, so we should be able to temporally compare any two events.

Computation Group

- However, some pairs of events are very <u>confusing</u>, resulting in <u>low</u> agreement.
- □ E.g., what's the relation between *restore* and *killed*?



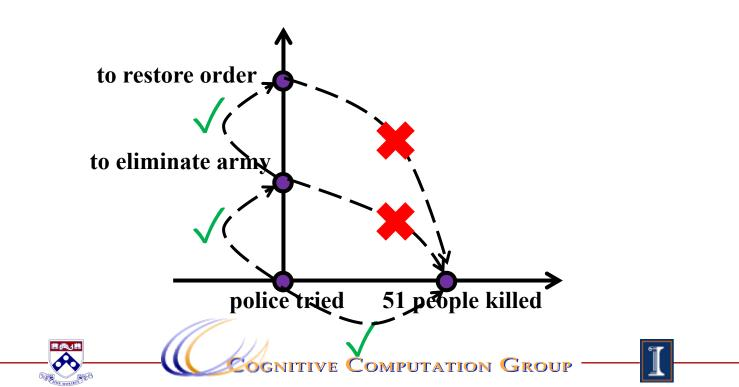
1. TEMPORAL STRUCTURE MODELING: DIFFICULTY

- "Police tried to eliminate the pro-independence army and restore order. At least 51 people were killed in clashes between police and citizens in the troubled region."
- Why is *restore* vs *killed* confusing?
 - One possible explanation: the text doesn't provide evidence that the *restore* event actually happened, while *killed* actually happened
 - □ So, non-actual events don't have temporal relations?
- We don't think so:
 - □ *tried* is obviously before *restore*: actual vs non-actual
 - eliminate is obviously before restore: non-actual vs non-actual
 - □ So relations may exist between non-actual events.

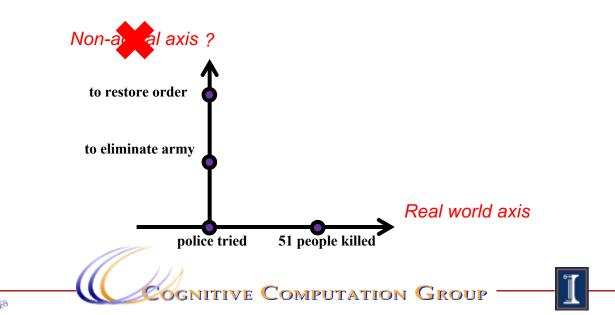


1. TEMPORAL STRUCTURE MODELING: MULTI-AXIS

- "Police tried to eliminate the pro-independence army and restore order. At least 51 people were killed in clashes between police and citizens in the troubled region."
- We suggest that while time is 1-dimensional in the physical world, multiple temporal axes may exist in natural language.

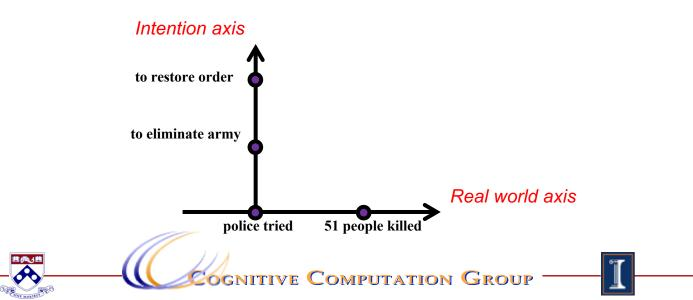


- 1. MULTI-AXIS MODELING: NOT SIMPLY ACTUAL VS NON-ACTUAL
- Police tried to eliminate the pro-independence army and restore order. At least 51 people were killed in clashes between police and citizens in the troubled region."
- Is it a "non-actual" event axis?—We think no.
 - □ First, *tried, an actual event,* is on both axes.
 - Second, whether *restore* is non-actual is questionable. It's very likely that order was indeed *restored* in the end.



1. MULTI-AXIS MODELING

- Police tried to eliminate the pro-independence army and restore order. At least 51 people were killed in clashes between police and citizens in the troubled region."
- Instead, we argue that it's an <u>Intention Axis</u>
- It contains events that are intentions: *restore* and *eliminate*
 - and intersects with the real world axis at the event that invokes these intentions: *tried*



INTENTION VS ACTUALITY

 Identifying "intention" can be done <u>locally</u>, while identifying "actuality" often <u>depends on other events</u>.

Text	Intention?	Actual?
I called the police to report the body.	Yes	Yes



1. MULTI-AXIS MODELING

- So far, we introduced the *intention* axis and distinguished it from (non-) *actuality* axis.
- The paper extends these ideas to more axes and discusses their difference form (non-)actuality axes
 - □ Sec. 2.2 & Appendix A; Sec. 2.3.3 & Appendix B.

Event Type	Time Axis	%
intention, opinion	orthogonal axis	~20
hypothesis, generic	parallel axis	
Negation	not on any axis	~10
static, recurrent	not considered now	
all others	main axis	~70



SCOGNITIVE COMPUTATION GROUP

1. MULTI-AXIS MODELING: A BALANCE BETWEEN TWO SCHEMES

Our proposal: Multi-axis modeling – balances the extreme schemes.

Allows dense modeling, but only within an axis.



- E.g., TimeBank
- No restrictions on modeling
- Relations are inevitably missed

Scheme 2: Chain modeling

- E.g., TimeBank-Dense
- A strong restriction on modeling
- Any pair is comparable
- But many are confusing



OVERVIEW: MULTI-AXIS ANNOTATION SCHEME

- Step 0: Given a document in raw text
- Step 1: Annotate all the events
- Step 2: Assign axis to each event (intention, hypothesis, ...)
- Step 3: On each axis, perform a "dense annotation" scheme
- In this paper, we use events provided by TempEval3, so we skipped Step 1.
- Our second contribution is successfully using <u>crowdsourcing</u> for Step 2 and Step 3, while maintaining a good quality.



2. CROWDSOURCING

- Platform: CrowdFlower <u>https://www.crowdflower.com/</u>
- Annotation guidelines: Find at <u>http://cogcomp.org/page/publication_view/834</u>
- Quality control: A gold set is annotated by experts beforehand.
 - Qualification: Before working on this task, one has to pass with <u>70%</u> accuracy on <u>sample gold</u> questions.
 - Important: with the older task definition, annotators did not pass the qualification test.
 - Survival: During annotation, gold questions will be given to annotators without notice, and one has to maintain 70% accuracy; otherwise, one will be kicked out and all his/her annotations will be discarded.
 - Majority vote: At least 5 different annotators are required for every judgement and by default, the majority vote will be the final decision.



3. AN INTERESTING OBSERVATION: AMBIGUITY IN END-POINTS

• Given two time intervals: $[t_{start}^1, t_{end}^1], [t_{start}^2, t_{end}^2]$

Metric	Pilot Task 1 $t_{start}^1 vs t_{start}^2$	Pilot Task 2 $t_{end}^1 vs t_{end}^2$	Interpretation
Qualification pass rate	50%	11%	Comparing the end-points is
Survival rate	74%	56%	significantly harder than comparing the start-points.
Accuracy on gold	67%	37%	the start-points.
Avg. response time	33 sec	52 sec	Task 2 is also significantly slower.

- How durative events are expressed (by authors) and perceived (by readers):
 - <u>Readers</u> usually take longer to perceive durative events than punctual events, e.g., "*restore* order" vs. "*try* to restore order".
 - <u>Writers</u> usually assume that readers have a prior knowledge of durations (e.g., college takes 4 years and watching an NBA game takes a few hours)

GNITIVE COMPUTATION GROUP

 We <u>only annotate start-points</u> because duration annotation should be a different task and follow special guidelines.



OVERVIEW: MULTI-AXIS ANNOTATION SCHEME

- Step 0: Given a document in raw text
- Step 1: Annotate all the events
- Step 2: Assign axis to each event (intention, hypothesis, ...)
- Step 3: On each axis, perform a "dense annotation" scheme according to events' start-points



QUALITY METRICS OF OUR NEW DATASET

		Step 2: Axis	Step 3: TempRel
Expert (~400 random relations)		$\kappa = 85\%$	$\kappa = 84\%$, $F_1 = 90\%$
Crowdsourcing (same docs in TBDense)	Accuracy	86%	88%
	Agreement (WAWA)	79%	81%

- Remember: Literature expert κ/F_1 values are around 60%
- For interested readers, please refer to our paper for more analysis regarding <u>each individual label</u>.
- Worker Agreement With Aggregate (WAWA): assumes that the aggregated annotations are gold and then compute the accuracy.



RESULT ON OUR NEW DATASET

- We implemented a baseline system, using <u>conventional features</u> and the sparse averaged <u>perceptron</u> algorithm
- The overall performance on the proposed dataset is <u>much better</u> than those in the literature for TempRel extraction, which used to be in the low 50's (Chambers et al., 2014; Ning et al., 2017).
 - We do NOT mean that the proposed baseline is better than other existing algorithms
 - Rather, the proposed annotation scheme <u>better defines the machine</u> <u>learning task</u>.

Annotation	Training Set	Test Set	Training			Test		
			Ρ	R	F	Ρ	R	F
TBDense	Same-axis & Cross-axis	Same-axis	44	67	53	40	60	48
Proposed	Same-axis	Same-axis	73	81	77	66	72	69
			~		1			\bigcirc
COMPUTATION GROUP				23				

CONCLUSION

- We proposed to re-think the important tasks of identifying temporal relations, resulting in a new annotation scheme it.
- Three components:
 - Multi-axis modeling: a balance between general graphs and chains
 - □ Identified that "end-point" is a major source of confusion
 - Showed that the new scheme is well-defined even for non-experts and crowdsourcing can be used.
- The proposed scheme significantly improves the inter-annotator agreement level, by ~20%.
- The resulting dataset defines an easier machine learning task.
- We hope that this work can be a good start for further investigation in this important area.

