

A Cluster-Based Representation for Multi-System MT Evaluation

Nicolas Stroppa and Karolina Owczarzak National Centre for Language Technology School of Computing, Dublin City University

Overview

- Evaluating Machine Translation (MT)
 - automatic metrics
 - human judgement
 - "My MT is better than yours": unreliability of system rankings
- The need for statistical significance
 - bootstrap
 - approximate randomization
- Cluster representation
 - "My MT might not be better than yours, but it's definitely better than his": groupings and confidence levels
- Automatic metrics vs. human judgement on the cluster level: cluster comparison

Automatic metrics in MT evaluation

- Fast and cheap way to evaluate Machine Translation quality
- Used for system development or cross-system comparison
- Most popular: BLEU, NIST, GTM, METEOR
- Criticism of string-level comparison and inadequate correlations with human judgement
- Small differences in automatic scores between systems due to chance: data type, missing punctuation, unknown word, weather, butterfly flapping its wings in Ecuador
- Hard rankings of systems based on raw evaluation results not advisable
- Statistical significance testing necessary

Humans in MT Evaluation

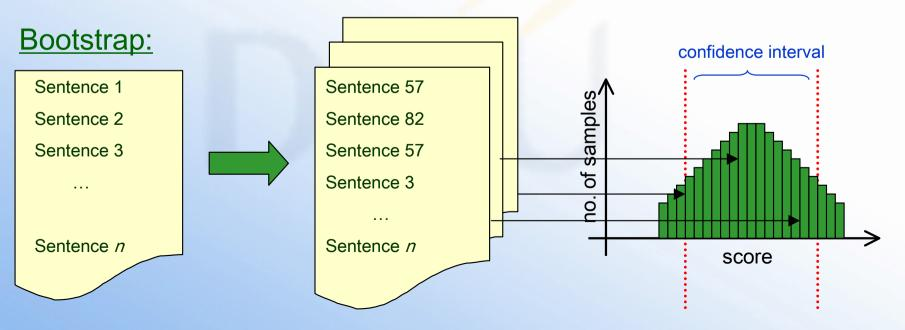
- National Centre for Language Technology
- Slow and expensive way to evaluate Machine Translation quality
- Used in shared tasks (ACL SMT workshop 2007)
- Standard scale: Adequacy 1-5, Fluency 1-5
- Standard frame of reference for developing automatic metrics
- Human evaluation not so consistent either:
 - inter-annotator $K \sim 0.23$
 - intra-annotator $K \sim 0.5$

(Callison-Burch et al. 2007)

- Small differences in human scores between systems due to chance: personal writing style preferences, imperfect knowledge or understanding, tiredness, distraction, the fact that it's Tuesday – humans are unreliable and inconsistent! (I, for one, welcome our new Al overlords)
- Hard rankings of systems based on human evaluation results not advisable
- Statistical significance testing necessary

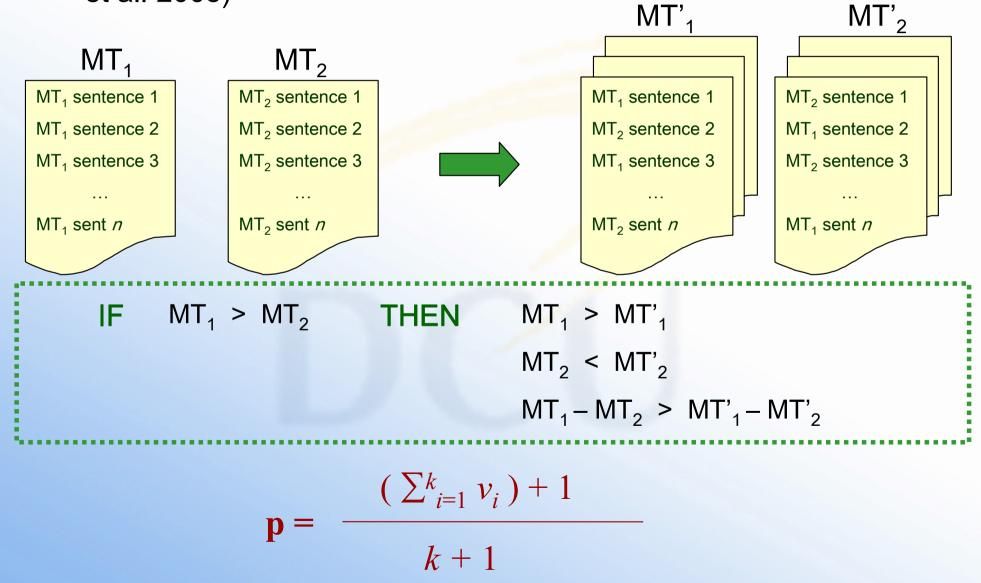
Statistical Significance Testing

- Null hypothesis: two MT systems are of the same quality
- Difference between their scores only significant if statistical evidence against null hypothesis
- Significance testing for MT evaluation: non-parametric methods
 - bootstrap (Efron and Tibshirani 1993, Koehn 2004)
 - approximate randomization (Noreen 1989, Riezler and Maxwell 2005)



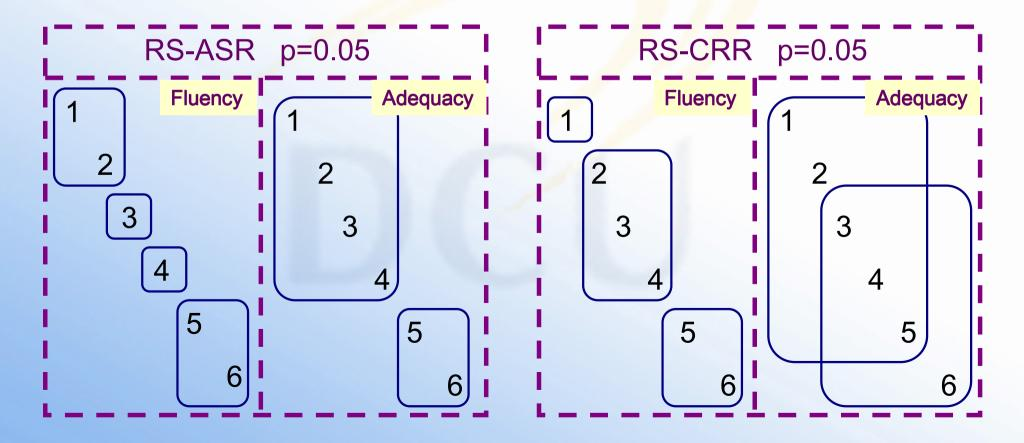
Approximate randomization

 More appropriate to MT eval (Riezler and Maxwell 2005; Collins et al. 2005)



Cluster-based representation

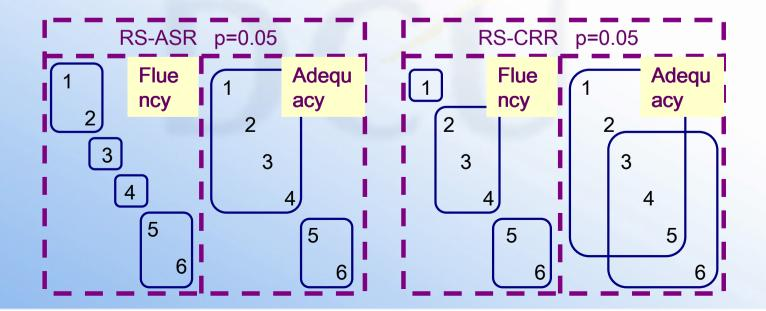
- Approximate randomization likely to show some MT systems cannot be distinguished (at a certain confidence level)
- Clusters contain MT systems that are pairwise indistinguishable
- Clusters can overlap: A !> B, B !> C, A > C



Comparing clusters

- Adaptation of the Rand statistics (Haldiki et al. 2001)
- Compare relationships of *pairs of MT systems* across cluster rankings

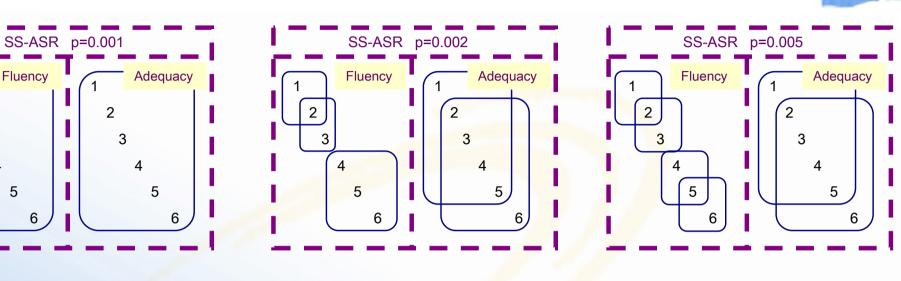
score(rel1,rel2) =
$$\begin{cases} 1 & \text{if (rel1 = rel2)} \\ -1 & \text{if (rel1 = '<<' and rel2 = '>>')} \\ -1 & \text{if (rel1 = '>>' and rel2 = '<<')} \\ 0 & \text{otherwise} \end{cases}$$
score(ranking1,ranking2) =
$$\frac{2 * \sum_{i=1}^{n-1} \sum_{j=i+1}^{n} \text{ score}(C(i, j), D(i, j))}{n * (n-1)}$$



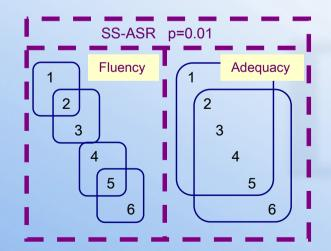
Experiment – clusters and comparisons

- Data: IWSLT 2006 Chinese-English translations
 - 500 segments
 - six MT systems
 - three conditions: spontaneous speech (SS-ASR), read speech with automatic speech recognition (RS-ASR), read speech with correct recognition (RS-CRR)
 - human evaluation (adequacy and fluency) for all translations
 - evaluated with BLEU, NIST, GTM, METEOR
- Approximate randomization on all scorings
 - varying confidence levels (p=0.001, p=0.002, p=0.005, p=0.01, p=0.02, p=0.05)
 - analysis of resulting clusters
- Comparison of clusters based on human and automatic scores
- Comparison of clusters based on different automatic scores
- Relationship between confidence level and human automatic correlation

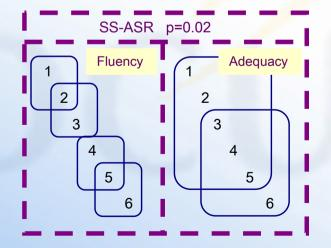
Clusters and confidence levels

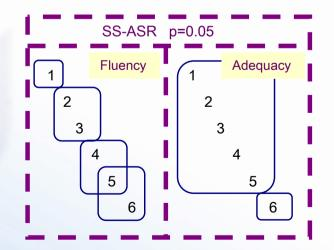


National Centre for Language Technology



Fluency





Comparison of human and automatic clusters

National Centre for Language Technology

p = 0.05

METEOR

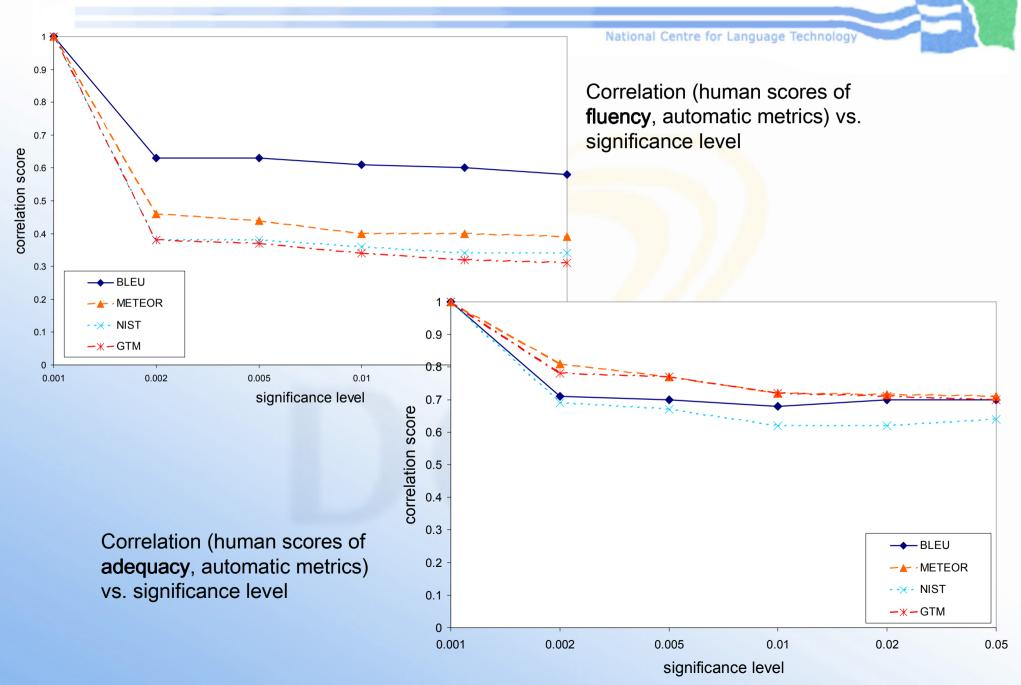
-

-

0.86

p = 0.05		Fluency	Adequacy	1			
SS-ASR	BLEU	0.47	0.4	1			
	NIST	0	0.6				
	METEOR	0	0.53				
	GTM	-0.13	0.6				
RS-ASR	BLEU	<mark>0.47</mark>	0.33				
	NIST	0.4	0.27				
	METEOR	0.33	0.13				
	GTM	0.2	0.2				
RS-CRR	BLEU	0.73	0.47				
	NIST	0.4	0.27				
	METEOR	0.53	0.26		Comparing automatic metrics (Mixed Track)		
	GTM	0.33	0.33		acr)		
Mixed Track	BLEU	0.58	0.7		BLEU	NIST	Т
	NIST	0.34	0.64	NIST	0.64	-	T
	METEOR	0.39	0.71	METEOR	0.77	0.79	T
	GTM	0.31	0.7	GTM	0.7	0.79	T

Correlations and confidence levels



Discussion and conclusions

- Small differences in (human or automatic) scores may be accidental
- Statistical significance testing necessary for Truth and Justice (and A Hard-Boiled Egg)
- Produce clusters of MT systems at given significance level
- Trade-off: as level of required confidence increases, it's more difficult to distinguish between MT systems
- Cluster comparison another method for comparison of system-level human and automatic scores
- Evaluating automatic metrics necessary at both system and segment level
 - metrics with high system-level correlations good for multiple MT system comparisons (shared tasks etc.)
 - metrics with high segment-level correlations good for MT development
- Automatic metrics cannot reflect well fluency and adequacy at the same time

References

Satanjeev Banerjee and Alon Lavie. 2005. METEOR: An automatic metric for mt evaluation with improved correlation with human judgments. In *Proceedings of the ACL Workshop on Intrisic and Extrinsic Evaluation Measures for MT and/or Summarization*, pages 65–72, Ann Arbor, MI.

Chris Callison-Burch, Cameron Fordyce, Philipp Koehn, Christof Monz, Josh Schroeder. 2007. (Meta-) Evaluation of Machine Translation. In *Proceedings of the ACL 2007 Workshop on Statistical Machine Translation*, pages 136-158, Prague, Czech Republic.

Michael Collins, Philipp Koehn, and Ivona Kucerova. 2005. Clause restructuring for statistical machine translation. In *Proceedings of ACL 2005*, pages 531–540, Ann Arbor, MI.

George Doddington. 2002. Automatic evaluation of machine translation quality using n-gram cooccurrence statistics. In *Proceedings of HLT 2002*, pages 128–132, San Diego, CA.

Bradley Efron and Robert J. Tibshirani. 1993. An Introduction to the Bootstrap. Chapman & Hall.

- Philipp Koehn. 2004. Statistical significance tests for machine translation evaluation. In *Proceedings of EMNLP 2004*, pages 388–395, Barcelona, Spain.
- I. Dan Melamed, Ryan Green, and Joseph P. Turian. 2004. Precision and recall of machine translation. In *Proceedings of HLT-NAACL 2003*, volume 2, pages 61–63, Edmonton, Canada.
- Eric W. Noreen. 1989. Computer-Intensive Methods for Testing Hypotheses: An Introduction. Wiley-Interscience, New York, NY.
- Kishore Papineni, Salim Roukos, Todd Ward, and Wei-Jing Zhu. 2002. BLEU: a method for automatic evaluation of machine translation. In *Proceedings of ACL 2002*, pages 311–318, Philadelphia, PA.

Stefan Riezler and John Maxwell. 2005. On some pitfalls in automatic evaluation and significance testing for MT. In *Proceedings of the the ACL Workshop on Intrisic and Extrinsic Evaluation Measures for MT and/or Summarization*, pages 57–64, Ann Arbor, MI.