Additive manifesto decomposition: A policy domain aware method for understanding party positioning

Tanise Ceron Dmitry Nikolaev Sebastian Padó

Institute for Natural Language Processing, University of Stuttgart, Germany {tanise.ceron,dmitry.nikolaev,sebastian.pado}@ims.uni-stuttgart.de

Abstract

Automatic extraction of party (dis)similarities from texts such as party election manifestos or parliamentary speeches plays an increasing role in computational political science. However, existing approaches are fundamentally limited to targeting only *global* party (dis)similarity: they condense the relationship between a pair of parties into a single figure, their similarity. In aggregating over all *policy domains* (e.g., health or foreign policy), they do not provide any qualitative insights into which domains parties agree or disagree on.

This paper proposes a workflow for estimating policy domain aware party similarity that overcomes this limitation. The workflow covers (a) definition of suitable policy domains; (b) automatic labeling of domains, if no manual labels are available; (c) computation of domainlevel similarities and aggregation at a global level; (d) extraction of interpretable party positions on major policy axes via multidimensional scaling. We evaluate our workflow on manifestos from the German federal elections. We find that our method (a) yields high correlation when predicting party similarity at a global level and (b) provides accurate party-specific positions, even with automatically labelled policy domains.

1 Introduction

Party competition is a fundamental process in democracies. It provides space for different political stances to emerge, allowing people to choose which of them they most identify with. Investigating this process is relevant for understanding the reasons behind the choice of voters in elections as well as the behavior of parties in policy decisionmaking once in power (Benoit and Laver, 2006).

Within political science, the positioning of parties is investigated under the umbrella term of "party competition". Some studies look at specific policies such as "welcoming refugees", others, at broader domains such as "economy". Traditionally, the positioning of parties within these policies or domains is scaled down to a reduced number of political dimensions such as the well-established left-right or the libertarian-authoritarian axes in order to facilitate the comparison among parties and their ideologies (Heywood, 2021). Analyses are usually carried out by experts, who gather policy and ideological stances of members of the political parties in several countries in Europe and beyond (Jolly et al., 2022). Alternatively, electoral programs are manually annotated following a specific codebook that takes into account the position of the parties on policies so that the salience of the labels can be scrutinised (Burst et al., 2021).

Recently, computational approaches have been developed to automate and scale up party position analysis to larger amounts of text (Slapin and Proksch, 2008; Däubler and Benoit, 2021; Ceron et al., 2022). This development has the potential of alleviating the burden of annotation, but has so far been realised only at an *aggregated* level: party positions are projected on the left-right scale or on a distance-based approach between party pairs according to several policies, not providing insights at the level of policy domains. This requires political scientists either to manually check for sections of the text of their interest in case the objective is to understand the positioning of parties on a more fine-grained level or to make assumptions about a policy considering the entire document.

In this paper, we extend the previous studies to provide a computational model for party positions and party similarity *at the level of policy domains*. To do so, we semi-automatically decompose the texts into interpretable thematic blocks based on an updated inventory of annotated labels from the Comparative Manifesto Project (CMP). Sentence embeddings leverage well the grouping of finergrained categories into these blocks, which we call policy domain from now on. Then, they are used to

Party	Text	Category
AfD	The principles of equality before the law.	Equality: Positive
CDU	We are explicitly committed to NATO's 2% target.	Military: Positive
FDP	And with a state that is strong because it acts lean and modern	Government and
гDГ	instead of complacent, old-fashioned and sluggish.	Admin. Efficiency
SPD	There need to be alternatives to the big platforms - with real opportunities for local suppliers.	Market Regulation
Grüne	We will ensure that storage and shipments are strictly monitored.	Law and Order: Posi.
DieLinke	Blocking periods and sanctions are abolished without exception.	Labour groups: Posi.

Table 1: Translated examples of sentences from German federal election manifestos (2021) with their categories a	lS
annotated by the Comparative Manifesto Project.	

compute pairwise policy differences between parties. The results show that this re-grouping of categories into higher policy domains performs well not only at an aggregate level in comparison with the ground truths, but that they also match the positioning of parties within the political dimensions at the individual level of policy domains.

Besides shedding light on the positioning of parties regarding where they most (dis)agree, we also avoid relying on the *salience* (i.e., frequency) of the categories. This assumption is implicit in many existing party positioning models including our own prior work (Ceron et al., 2022) and is motivated on the grounds that major domains, such as economic and social policy, should play a more prominent role. At the same time, there is strong evidence that voters re-weigh domains by their priorities (Iversen, 1994). We take this as evidence that models would benefit from focusing on modeling *within*-domain similarities and differences between parties.

We evaluate the extent to which annotations can be forgone by evaluating several classifiers to automatically predict the policy domains of the 2021 German federal elections based on annotated manifestos from previous elections. Comparing the party positioning given by the manually annotated and the predicted labels, we find that the classifier can substitute annotations at an aggregate level and also in most policy domains, allowing new, unannotated documents to be analysed automatically. We make our code freely available.¹

2 Related Work

The Comparative Manifesto Project. Party manifestos, also known as electoral programs or party platforms, condense parties' ideologies and stances towards various policies (Budge, 2003). The Comparative Manifesto Project² annotates manifestos from multiple countries around the world following a codebook that takes into account the positioning of parties according to the left-right political dimension (Budge et al., 2001). The codebook contains 143 fine-grained categories. Table 1 shows some examples. The categories are labelled according to policies and may or may not contain the stance towards the policy as well. For example, there are two labels for Military: Military: Positive and Military: Negative, but there is only one category for Peace because no party is against it. In most cases, the annotations are assigned to every sentence of the manifesto, however, sentences are split into smaller parts whenever there is more than one self-contained category.

Computational models of party positioning. Party manifestos, which provide a particularly rich source of information on parties' positions, have been extensively used in computational political science. In the pre-neural era, they mainly focused on word/token distributions to position parties along a scale; thus, the Wordscore approach used the distributions extracted from reference texts to determine party positioning of new texts (Laver et al., 2003). Slapin and Proksch (2008) focus on overcoming the disadvantageous dependence on reference texts which assumes that political discourse does not change significantly over time and that the reference corpus always contains good representations of extreme policy positions.

Arguably, the adoption of (static) word embeddings such as Word2Vec (Mikolov et al., 2013) instead of word distributions constituted a step forward for computational models of party positioning. For example, Glavaš et al. (2017) take advantage of

¹https://github.com/tceron/additive_manifesto_ decomposition

²https://manifesto-project.wzb.eu/

the possibility to align word embeddings across languages to present a multilingual model for extracting party positions from speeches of the European parliament. Rheault and Cochrane (2020) exploit another property of embedding spaces, namely the information on graded word similarity implicit in them. They build combined representations from word embeddings and political metadata and then estimate the positions of different parties through dimensionality reduction. The embeddings are reduced to two dimensions and their projection in the space shows the alignment of parties from Britain, Canada, and the US on a left-right axis.

The recent shift from static word embeddings to contextualized embeddings was a second important step. Contextualized embedding models, like BERT (Devlin et al., 2019), are not only able to pick up on corpus-specific usage of words, but can also be fine-tuned for specific tasks, which greatly improves the quality of the representations. In previous work (Ceron et al., 2022), we predicted global party similarity using Sentence-BERT (SBERT, Reimers and Gurevych 2019), a model for the task of sentence-similarity prediction. It uses a Siamese network with a triplet loss function that aims at placing mutually similar sentences close to one another in embedding space and pushing dissimilar ones apart. We found that SBERT representations can profit substantially from tuning by party, forcing the model to place sentences from the same party closely together in the semantic space.

Architectures similar to SBERT with modifications in the loss function have followed such as different types of contrastive and non-contrastive self-supervised learning (Gao et al., 2021) and normalization techniques in the distribution through an unsupervised objective during training (Li et al., 2020). The original SBERT architecture, though, remains the most widely used and numerous pretrained models, including multilingual ones, have been made publicly available (Ceron et al., 2022).

Despite these successes, the computational studies mentioned above have not proposed a general way of capturing the positioning of parties within specific policy domains, opting for narrowly applicable ad-hoc modifications of existing algorithms. For example, Laver et al. (2003) adapt their reference values (related to the word distribution) to few chosen domains, and Slapin and Proksch (2008) manually identify sections of the manifestos that discuss economic issues.

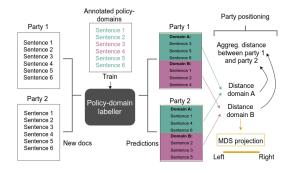


Figure 1: The workflow of additive manifesto decomposition for party positioning analysis.

3 Methodology

3.1 Workflow

The goal of the additive manifesto decomposition method we propose is to computationally analyse the positioning of parties both at the level of policy domains and at an aggregated level of information. Figure 1 illustrates the four steps in which we decompose this analysis: (1), we define policy domains (visualized as colors). This is discussed in Section 3.2. (2), we label manifestos with the policy domains. Unless manual annotation is available, this involves training a policy domain labeller. This is discussed in Section 3.3. (3), we represent parties' positions on policy domains by vectors and compute the similarities between these vectors, which can later be aggregated to obtain global similarities. This is discussed in Section 3.4. Finally, (4), we apply a dimensionality reduction technique to the parties' policy domain distance matrix to be able to inspect their positions.

We apply the methods that we propose to corpora from the Comparative Manifesto Project (CMP, cf. Section 2) and use examples from the CMP below for illustration. However, we believe that the CMP is fairly typical regarding size and annotation granularity for resources in computational political science. We are confident that our methods generalize to other corpora.

3.2 Policy Domain Grouping

Given that the objective is to understand where parties (dis)agree the most according to the way they expose their stances and ideologies in the manifestos rather than on the salience of mentions of a policy, we first have to decompose the manifestos into interpretable thematic blocks, which we identify as policy domains. Policy domains are in principle freely definable in an inductive fashion (Waldherr et al., 2019) but must fulfil three requirements to be useful:

- (1) Domains must be coherent and interpretable in the context of policies to support the goal of understanding in which domains parties are most similar and dissimilar
- (2) Domains must be neutral with regard to stance. In other words, the categories with opposite stances (positive and negative) vis-a-vis a certain problem (e.g., immigration) should belong to the same policy domain.
- (3) Domains must be located at the right level of granularity: they must be detailed enough to be informative (cf. (1)), but not so detailed that accurate classification becomes impossible in practice. For example, the original CMP categories are arguably too fine-grained (such as the examples in Table 1).

We propose that a reasonable granularity for party positioning can typically be achieved by *cluster-ing* fine-grained category annotations from sources such as the CMP codebook.

To do so, we represent the texts through sentence embeddings as state-of-the-art representations (cf. Section 2). This already enables us to compute cosine distances between all pairs of sentences belonging to two categories and use their average as a distance measure of topical coherence between two given categories. Formally, given a set of sentences $\{s_1, s_2, \ldots, s_n\}$ and a disjoint collection of categories $\{C_1, C_2, \ldots, C_k\}$, for each category pair (C_p, C_q) , we compute

$$\operatorname{dist}(C_p, C_q) = \frac{1}{N} \sum_{i \in C_p, j \in C_q} 1 - \operatorname{cosine}(s_i, s_j)$$

where N is the number of sentence pairs.

The resulting distance matrix between low-level CMP categories can then serve as input for an average-linkage hierarchical-clustering algorithm, which produces a tree of categories, from which a suitable level of abstraction can be selected that meets the requirements laid out above. Inspection of candidate policy domains is also adopted as a sanity check for the sentence embedding model.

3.3 Policy Domain Prediction

For texts without policy domain annotation, we predict policy domains for all sentences using existing annotated corpora as training data. Technically, this is a labeling task where each token is a sentence (or segment thereof) which can be solved by any state-of-the-art classifier architecture. It has two main challenges. The first one is the high contextual dependence on political discourse. As a result, the classification of individual sentences is often challenging. For example, a vague formulation, such as *There is still a lot to do*, must take into account based on the category of the previous sentence, a possibility explicitly acknowledged by the CMP codebook. This clearly indicates that it is sensible to approach domain prediction as a *sequence* labeling task.

The second challenge is that training and test data are always bound to be "out of domain", since they will differ in either country or time: we either need to project from past elections to new ones, or across countries, and thus political cultures. Since both of these settings can introduce strong concept drift, this makes the task an example of out-ofdomain prediction.

The end result of policy domain prediction is then a decomposition of a party manifesto pinto a disjoint collection of k policy domains $\{D_1^p, D_2^p, \ldots, D_k^p\}$. Note that the set of sentences associated with any domain may be empty.

3.4 Computing Party (Dis)similarities

After decomposing the sentences of manifestos into policy domains, we compute the similarity between parties by domain. We re-use the simple coherence measure from the policy domain grouping (cf. Section 3.2). Again, this involves choosing a sentence embedding model, a parameter of our method. Given two parties' manifestos p and q, we interpret $dist(D_i^p, D_i^q)$, the average pairwise distance among sentences for policy i as the distance between parties p and q for this domain.

To obtain an aggregated party distance, we simply *average* the distances of all policy domains. As argued in Section 1, this removes the effect of domain salience from the model and arguably obtains the clearest party positioning as perceived by a "neutral" voter (Iversen, 1994).

3.5 Multidimensional Scaling

The results of the previous step can be represented as a square matrix of the distances between every party pair. In order to enable a more qualitative analysis of the results by policy domain, we apply a multi-dimensional scaling (MDS) technique which maps a distance matrix onto a one-dimensional scale while respecting the distances as well as possible. MDS models are well established for visualization in political science (Rheault and Cochrane, 2020; Heywood, 2021). We utilize Principal Component Analysis is chosen because the first component explains well the variability in the data.

4 Experimental Setup

4.1 Data

We analyze the positions of the six German parties which obtained parliamentary seats in 2021 based on their 2021 federal election manifestos. These are Die Linke, Bündnis 90/Die Grünen, Christian Democratic Union (CDU), Free Democratic Party (FDP), Social Democratic Party for Germany (SPD), and Alternative for Germany (AfD).

We train a policy domain labelled for these manifestos based on the annotated data provided by the CMP. We experiment with two training sets: DE_{train} contains only manifestos from Germany dating from 2002 to 2017. The second instead, DACH_{train} consists of manifestos from the majority German-speaking countries (Germany, Austria, and Switzerland) for all elections from 2002 to 2019. This allows us to understand whether the classifier benefits more from focused data of a single country (the country of interest for the analysis) or if the raw amount of data is more relevant. Appendix A provides details on data statistics.

4.2 Policy Domain Grouping

To define our policy domains, we concatenate the manifestos of six German major political parties from the 2021 elections, together with their CMP annotations, into a single corpus. It contains a total of 69 annotated categories, however, only the ones with 10 occurrences or more are included in the grouping - a total of 61. We employ multilingual-mpnet-base-v2, the vanilla SBERT model to compute similarities³ in order to make the clustering more general. It is a vanilla multi-lingual model with the base-size version of XLM-RoBERTa (Conneau et al., 2020) as the encoder trained on more than 50 languages.⁴

Representations from the multilingual SBERT model are post-processed with whitening transformation (Su et al., 2021), as suggested by experiments finding that more isotropic embeddings capture political text similarity substantially better (Ceron et al., 2022).

Hierarchical agglomerative clustering led to a clustering that consistently grouped thematically close categories with opposite valences into single domains, as shown in Fig. 3 in Appendix B. In the inspection of the clustering tree, we verify that all 10 categories that contained positive and negative labels fall in the same cluster in order to satisfy requirement 2. We then selected the tightest possible clusters of categories that together formed coherent policy domains (fulfilling requirements 1 and 3). The remaining 8 categories (that were not included in the clustering) are added to the formed clusters manually. We consulted with political scientists and related work (Benoit and Laver, 2006; Jolly et al., 2022) to verify the result. The full list of CMP categories falling into each of our issues is presented in Appendix B.

4.3 Policy Domain Labelling

As stated above in Section 3.3, domain labels in manifestos are context-dependent. Therefore, we give up the assumption of previous analyses of manifestos (Däubler and Benoit, 2021) that annotated sentences are independent units of information. Instead, we treat policy domain labelling as a sequence labelling task. Our preliminary experiments showed that incorporating sequence information is indeed beneficial for prediction quality, and we chose a simple "bigram"-based model: pairs of subsequent sentences from manifestos were concatenated, and the model was tasked with predicting the label of the second one.⁵

We use averaged token embeddings from xlm-roberta-large and pooled representations from the multilingual version of mpnet-base-v2 fine-tuned on paraphrase detection as sentence-pair embeddings⁶ as encoded representations and use a two-layer MLP with tanh activation as the classification head. The system is then trained end-to-end for two epochs. As a first baseline, we choose the majority baseline between the 14 categories (13 policy domains in addition to the category "Other" which does not belong to any domain). The second baseline instead follows the same bi-gram idea

³Provided by HuggingFace as a part of sentence-transformers collection.

⁴https://huggingface.co/sentence-transformers/ paraphrase-multilingual-mpnet-base-v2

⁵I.e. we are not using the label of the first sentence. Using it could help with training but may lead to increased variance on new data where an incorrect label for a sentence would then bias the prediction for the next one.

⁶xlm-roberta-large is nearly twice as big as the sentence transformer but benefited from less sentence-focused training.

in terms of input and is logistic regression fed with the representation taken from frozen SBERT mpnet-base-v2.

4.4 Party (dis)similarity – sentence encoders

We experiment with four different sentence encoding models when computing party similarities (as explained in Section 3.4). Our baseline is FastText for German based on character n-gram embeddings (Bojanowski et al., 2017).⁷ The second model is a base-sized cased version of BERT trained on German data, a monolingual Transformer-based model. The representation of a given sentence from these models is an average of its token embeddings. Then, as end-to-end sentence encoders we use two versions of SBERT. The first is the vanilla SBERT pre-trained model multilingual-mpnet-base-v2. The second is SBERT_{domain}, a pre-trained model from our prior work (Ceron et al., 2022), which we fine-tuned on German CMP data from before 2019 to distinguish between 6 higher-level domains from the CMP codebook.

Our preliminary experiments showed that applying post-processing with whitening improves all models. Therefore, all sentence representations in this step are whitened as in Section 4.2.

4.5 Evaluation

4.5.1 Ground Truth

We evaluate our additive manifesto decomposition method against two sources of ground truth.

RILE index. The RILE index is a widely used way of computing the positioning of parties on certain policy domains or in aggregate. Laver and Budge (1992) selected 12 categories from the CMP codebook as left-leaning and 12 others as right-learning.⁸ The score is then computed as RILE = (R - L)/N, where R and L are counts of sentences from the right and left categories, respectively. Dividing by N, the manifesto length, results in a normalized score between -1 and 1.

As our approach returns a distance matrix, we need to use dimensionality reduction to obtain a single estimate per party. For this purpose, we extract the first axis of the classical MDS algorithm applied to distance matrices – corresponding to the first principal component in PCA analysis.

CMP-category salience. Given that the RILE index makes use of only 24 out of the 143 categories from the CMP codebook, we used another type of ground truth that takes into account all categories and corresponds to the traditional political science approach of comparing domain saliences, i.e. relative prominences of different policy categories in manifestos (Budge et al., 2001). Each party is represented as a vector of relative frequencies of categories normalized by the manifesto length. Euclidean distances between these representations are then used to create a party distance matrix.

4.6 Evaluation Metrics

We evaluate the results of the first principal component analysis against the RILE score with Pearson correlation in order to understand the extent to which our models capture the aggregated left-right dimension of the political spectrum through textual similarity. For checking how well our method captures the more nuanced method of measuring partyplatform dissimilarities from category saliences, we use the Mantel test (Mantel, 1967). For both metrics, both by-domain and aggregate agreement scores can be computed.

For experiments with unannotated manifestos, we predict the policy domain labels using the bestperforming classifier and then repeat the evaluation in the same way using the predicted labels.

5 Results and Discussion

5.1 Annotated Setup

In the *annotated setup*, we use the ground truth of policy domains as annotated in the CMP dataset. We evaluate party-positioning landscape extracted using our method, both in aggregate and for different policy domains, against the ground truths: the RILE scores and the distances computed using CMP-category saliences.

Aggregated similarity. Table 2 illustrates the correlation of the aggregated similarity computation with the ground truths. Correlations are very high in both ground truths with small differences across models. FastText, our baseline, performs best in predicting the Rile index (Mantel r = 0.94) and second in the CMP distance (r = 0.80). We believe that the excellent performance of this model is

⁷Pre-trained model downloaded from fasttext.cc

⁸The table of categories can be found at https://manifesto-project.wzb.eu/down/tutorials/ main-dataset.html

	Policy Domains are				
	Anno	otated	Predicted		
Model	Rile CMP		Rile	CMP	
WIOUEI	r	Man	r	Man.	
FastText	0.94*	0.80*	0.67	0.76*	
BERT _{German}	0.84*	0.77*	0.59	0.79*	
SBERT _{vanilla}	0.91*	0.80*	0.56	0.71*	
SBERT _{domain}	0.87*	0.84*	0.79*	0.80*	

Table 2: Correlations of party distances produced by our method with ground truths. For comparison with the RILE index, the first axis of an MDS projection computed based on the distance matrix is used. CMP domain-based distances form their own distance matrix. * means p < 0.05.

given due to the similarity computation. The comparison between sentences from the same policy domain (theme) might help in capturing fine-grained differences in stances between parties. BERT_{German} is the model that performs the worst even though for a slim difference – as previous research suggested, the quality of BERT for sentence representation is low (Li et al., 2020). Finally, SBERT_{vanilla} and SBERT_{domain} have comparable results. While the former performed the best on RILE (r = 0.91) in comparison with the latter (r = 0.87), the latter comes out first in the CMP distances (r = 0.84vs. 0.80). This suggests that the non-fine-tuned model can still excel in the task of text similarity on out-of-domain data. Depending on the purpose, however, the fine-tuned version might be a better option, in line with previous results on representing political text (Ceron et al., 2022).

Similarity by policy domains. We further analyze the output of the best model, namely SBERT_{domain}. Figure 2 shows the results of the application of MDS to the policy domain distance matrices. On the left-handed side of the plot lies the name of policy domains and on the right-handed side the Pearson's r with respect to the RILE score.

The higher the (absolute value of the) correlation coefficient, the more the scale in question follows the classic left-right scale as measured by RILE. As expected, some policy domains yield high correlation whereas others do not. Importantly, this is not a measure of model quality. Rather, as it has often been observed in the political-science literature, the left-right scale cannot explain the complete picture of party positioning (Heywood, 2021). Therefore, quantitative analysis has to be complemented by

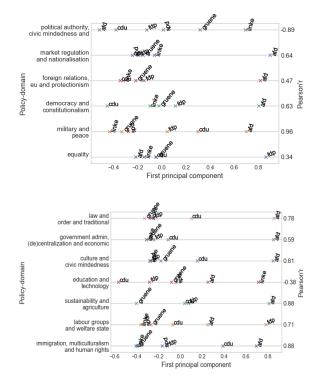


Figure 2: First axis of MDS projections derived from the SBERT_{domain} by-policy-domain distance matrices. Pearson r values give correlation to Rile scores. See Appendix A.1 for full party names.

qualitative judgments about the appropriateness of the predictions.

Indeed, the results mirror some well-known facts about German politics. For example, in *foreign* relations, EU and protectionism – which is only moderately correlated with the left-right scale at r= 0.47 – the AfD is an outlier compared to other parties, arguably because it is against being part of the European Union and has a different stance with regard to having ties with Russia as compared with the other parties, which all fall in the same region. Another case is *education and technology* where AfD and Die Linke, who are generally can be regarded as the opposite pole of the left-right spectrum, happen to share a lot of common ground in their stance toward the expansion of education and investment in technology and infrastructure (r= -0.38). On the other hand, in policy domains such as military and peace and immigration and multiculturalism, party positions align very well with the overall left-right scale (r > 0.85), with right-leaning parties being more militaristic and immigration averse.

In sum, we take the results of this analysis as evidence that our workflow produces accurate finegrained characterizations of party positions.

Model	DE_{train}	DACH_{train}
Majority Baseline	14.5%	14.5%
SBERT _{frozen} +log. reg.	55.3%	56.7%
RoBERTa _{xlm} +MLP	62.5%	64.5%
SBERT _{tune} +MLP	60.4%	63.1%

Table 3: Accuracy score of the classifier on the test set (same test set for both training datasets).

5.2 Predicted Setup

In the *predicted setup*, we do not use the CMP annotations of policy domains but predict the policy domains instead.

Policy domain labeller. Table 3 shows the accuracy of the models and the majority baseline on the test set. Overall, the larger but more varied training set including all German-speaking countries (DACH_{train}) performs better than DE_{train} (data only from Germany) in all models, suggesting that it is not necessary to exclusively have data from the same country of analysis - given the similarity in the political scenario. As expected, the SBERT_{frozen} which is not fine-tuned for the task, performed the worst (55.3% and 56.7%). Whereas SBERT+MLP performed second (60.4%) and 63.1%) and the best model is XLM-RoBERTalarge+MLP (62.5% and 64.5%), whose bigger size likely won over additional pretraining of a smaller model. The results of the XLM-RoBERTa-large model fine-tuned on $DACH_{train}$ are used for the rest of this analysis.

Aggregated similarity. We evaluate how the predictions of our policy domain labeller perform in a scenario where there are new upcoming elections and no annotations are available. Table 2 shows that even though even results are not as incisive as in the annotated scenario, the correlation scores are still high for CMP saliences. In terms of models, SBERT_{domain} is the best-performing model (Mantel r = 0.80), similarly to the annotated scenario SBERT_{vanilla} is the worst performing encoder (r = 0.71), with FastText (r = 0.76)and BERT_{German} (r = 0.79) in between. As for the RILE score, only SBERT_{domain} demonstrates a statistically significant correlation. These results confirm that the additive manifesto decomposition is dependent on the precision of the policy domains labels but can also provide interpretable results for unannotated data.

Policy domain	Mantel	Acc.	
culture & civic minded-	0.51	58.2%	
ness			
democracy & constitution-	0.92*	62.8%	
alism			
education & technology	0.89*	61.8%	
equality	0.94*	70.7%	
foreign relations, eu & pro-	0.96*	70.5%	
tectionism			
government admin, de-	0.91*	53.0%	
centralization & econo			
immigration, multicultur-	0.96*	53.8%	
alism & human rights			
labour groups & welfare	0.69*	72.7%	
state			
law and order &	0.78*	71.8%	
traditional morality	0.78	/1.070	
market regulation &	0.83*	72.0%	
nationalisation	0.85	12.0%	
military & peace	0.88*	86.9%	
political authority,	0.34	27.00%	
civic mindedness & anti	0.34	27.9%	
sustainability &	0.97*	77 10%	
agriculture	0.97*	77.4%	

Table 4: Mantel correlation between the distance matrices of the annotated and the predicted setups. * means p < 0.05. Acc.: accuracy of classifier within each policy domain.

Similarity by policy domains. Our sources of ground truth do not provide us with gold measures of the similarity within each policy domain. Therefore, we cannot directly evaluate by-domain matrices produced with the predicted data. However, we can indirectly evaluate their usefulness by comparing them to the matrices produced using the gold annotations, which we already know to be highly meaningful.

Table 4 shows the Mantel correlations between the distance matrices produced with the annotated setup and the one from the predicted setup for each policy domain. Mantel correlation is 0.78 or higher in 10 out of 13 policy domains. Negative outliers are *culture and civic mindedness, political authority* and *labour groups and welfare state*. We further investigate whether there is a correlation between the number of correctly labelled sentences by classifier (measured by accuracy) and Mantel correlation of the results. We find that there is a relatively strong correlation (Pearson r = 0.59, p = 0.03). This suggests that one can predict which policy domains will yield the most faithful results in an unsupervised scenario on the basis of their accuracy in the policy domain labeling part of the workflow.

6 Conclusion

In our first contribution, we introduce Additive Manifesto Decomposition, a workflow for efficient analysis of party platforms, both in aggregate and across a range of policy issues. It builds on state-of-the-art sentence-representation models, which it uses for three operations on policy domains: definition, prediction, and (cross-party) similarity computation. In this manner, our workflow can incorporate advances on the representational level (Reimers and Gurevych, 2019; Ceron et al., 2022) but complements them with a crucial level of reflection and analysis at the informative level of policy domains.

Our second contribution is a study of the political landscape in Germany using our workflow. The results we obtain match well with expert judgements, suggesting that our workflow yields a reliable technique to automatically study the similarity between parties across policy domains. In addition to analysing the implicit stance space, operationalized through distance matrices derived from text similarity, we show that our method makes it possible to recover the traditional scaling analyses of the political science literature: we can efficiently approximate the aggregate RILE (right-left) scores provided by experts in the aggregate settings, and when proceeding by domain, we see that our methods recover non-trivial policy configurations, e.g., the agreement of the far-right and far-left parties in Germany on the subject of EU and the expansion of education. Moreover, we show that classifiers substitute the annotations of these high-level domains and still yield similar results as compared to the fully annotated scenario.

Germany provided an appropriate target for our case study, given both the large number of annotated manifestos and large body of expert analyses. Nevertheless, an important direction for future work is testing the applicability of our workflow to other countries, in particular regarding the training of policy domain labelers given the challenging concept drift between elections, and the possible cross-lingual application of our model components despite differences between political cultures (Braun and Schmitt, 2020). Lastly, our methodology does not only suit the identification of the positioning in the political domain, but more broadly it can be seen as a different way of identifying the stance of an entity (person, organization, group). It can be applied whenever there is some aggregation of texts with regard to a set of entities. The distinction lies in the more fine-grained identification of stances: we (a) take larger chunks of text as input and (b) position the entities on a scale rather than characterizing them as in favor, neutral or against a given topic.

7 Limitations

The main limitation of the proposed study is the relatively small scale of the dataset it is based on. The proposed method is scalable and computationally undemanding (all of the analyzed models can be trained on a single GPU with 12G of memory), and it is feasible to apply it to other countries in the CMP dataset. However, in order to arrive at interpretable results that could be verified in terms of policy substance based on the experts' knowledge of the political spectrum, we had to focus the evaluation part on the materials of a single election cycle in one country. Potentially, the method can be applied to any country whose manifestos have CMP annotations, however, further investigation with data from other countries needs to be carried out to verify that.

While most policies are recurrent in manifestos, there may be a few topics appearing in upcoming elections, adding some variability in debate across election years. The policy domain labeller might need to be updated every now and then with current topics of interest (e.g. Covid, a sudden expansion of the military). Therefore, the effect of news electoral programs in the classification step requires more investigation namely, the feasibility of further training with new topics of the current debate or the necessity to re-train the whole classifier with new manifestos over again. That being said, the CMP codebook has remained the same for over two decades now. We take this as evidence that the policy domains do not need to change, only the ability of the classifier to correctly identify sentences with unseen topics.

Acknowledgements

We are thankful for the insights on policy and party positioning contributed by Nils Düpont, Sebastian Haunss and Nico Blokker. We acknowledge funding by Deutsche Forschungsgemeinschaft (DFG) for project MARDY 2 (375875969) within the priority program RATIO.

References

- Kenneth Benoit and Michael Laver. 2006. Party policy in modern democracies. Routledge.
- Piotr Bojanowski, Edouard Grave, Armand Joulin, and Tomas Mikolov. 2017. Enriching word vectors with subword information. *Transactions of the Association for Computational Linguistics*, 5:135–146.
- Daniela Braun and Hermann Schmitt. 2020. Different emphases, same positions? The election manifestos of political parties in the EU multilevel electoral system compared. *Party Politics*, 26(5):640–650.
- Ian Budge. 2003. Validating the Manifesto Research Group approach: theoretical assumptions and empirical confirmations. In *Estimating the policy position of political actors*, pages 70–85. Routledge.
- Ian Budge, Hans-Dieter Klingemann, Andrea Volkens, Judith Bara, and Eric Tanenbaum, editors. 2001. Mapping Policy Preferences: Estimates for Parties, Electors, and Governments 1945-1998. Oxford University Press, Oxford, New York.
- Tobias Burst, Werner Krause, Pola Lehmann, Jirka Lewandowski, Theres Matthieß, Nicolas Merz, Sven Regel, and Lisa Zehnter. 2021. Manifesto corpus. version: 2021.1. *Berlin: WZB Berlin Social Science Center.*
- Tanise Ceron, Nico Blokker, and Sebastian Padó. 2022. Optimizing text representations to capture (dis)similarity between political parties. In Proceedings of the 26th Conference on Computational Natural Language Learning (CoNLL), pages 325–338, Abu Dhabi, United Arab Emirates (Hybrid). Association for Computational Linguistics.
- Alexis Conneau, Kartikay Khandelwal, Naman Goyal, Vishrav Chaudhary, Guillaume Wenzek, Francisco Guzmán, Edouard Grave, Myle Ott, Luke Zettlemoyer, and Veselin Stoyanov. 2020. Unsupervised cross-lingual representation learning at scale. In Proceedings of the 58th Annual Meeting of the Association for Computational Linguistics, pages 8440– 8451, Online. Association for Computational Linguistics.
- Thomas Däubler and Kenneth Benoit. 2021. Scaling hand-coded political texts to learn more about left-right policy content. *Party Politics*, page 13540688211026076.
- Jacob Devlin, Ming-Wei Chang, Kenton Lee, and Kristina Toutanova. 2019. BERT: Pre-training of deep bidirectional transformers for language understanding. In *Proceedings of the 2019 Conference of the North American Chapter of the Association for*

Computational Linguistics: Human Language Technologies, Volume 1 (Long and Short Papers), pages 4171–4186, Minneapolis, Minnesota. Association for Computational Linguistics.

- Tianyu Gao, Xingcheng Yao, and Danqi Chen. 2021. SimCSE: Simple contrastive learning of sentence embeddings. In Proceedings of the 2021 Conference on Empirical Methods in Natural Language Processing, pages 6894–6910, Online and Punta Cana, Dominican Republic. Association for Computational Linguistics.
- Goran Glavaš, Federico Nanni, and Simone Paolo Ponzetto. 2017. Unsupervised cross-lingual scaling of political texts. In *Proceedings of the 15th Conference of the European Chapter of the Association for Computational Linguistics: Volume 2, Short Papers*, pages 688–693, Valencia, Spain. Association for Computational Linguistics.
- Andrew Heywood. 2021. *Political ideologies: An introduction*. Bloomsbury Publishing.
- Torben Iversen. 1994. Political leadership and representation in West European democracies: A test of three models of voting. *American Journal of Political Science*, 38(1):45–74.
- Seth Jolly, Ryan Bakker, Liesbet Hooghe, Gary Marks, Jonathan Polk, Jan Rovny, Marco Steenbergen, and Milada Anna Vachudova. 2022. Chapel Hill expert survey trend file, 1999–2019. *Electoral Studies*, 75:102420.
- Michael Laver, Kenneth Benoit, and John Garry. 2003. Extracting policy positions from political texts using words as data. *American political science review*, 97(2):311–331.
- Michael J Laver and Ian Budge. 1992. Measuring policy distances and modelling coalition formation. In *Party policy and government coalitions*, pages 15–40. Springer.
- Bohan Li, Hao Zhou, Junxian He, Mingxuan Wang, Yiming Yang, and Lei Li. 2020. On the sentence embeddings from pre-trained language models. In Proceedings of the 2020 Conference on Empirical Methods in Natural Language Processing (EMNLP), pages 9119–9130, Online. Association for Computational Linguistics.
- Ilya Loshchilov and Frank Hutter. 2019. Decoupled weight decay regularization. In Proceedings of the 7th International Conference on Learning Representations, New Orleans, 6-9 May 2019.
- Nathan Mantel. 1967. The detection of disease clustering and a generalized regression approach. *Cancer research*, 27(2):209–220.
- Tomas Mikolov, Kai Chen, Gregory S. Corrado, and Jeffrey Dean. 2013. Efficient estimation of word representations in vector space. In *Proceedings of the International Conference on Learning Representations*.

- Nils Reimers and Iryna Gurevych. 2019. Sentence-BERT: Sentence embeddings using Siamese BERTnetworks. In Proceedings of the 2019 Conference on Empirical Methods in Natural Language Processing and the 9th International Joint Conference on Natural Language Processing (EMNLP-IJCNLP), pages 3982–3992, Hong Kong, China. Association for Computational Linguistics.
- Ludovic Rheault and Christopher Cochrane. 2020. Word embeddings for the analysis of ideological placement in parliamentary corpora. *Political Analysis*, 28(1):112–133.
- Jonathan B Slapin and Sven-Oliver Proksch. 2008. A scaling model for estimating time-series party positions from texts. *American Journal of Political Science*, 52(3):705–722.
- Jianlin Su, Jiarun Cao, Weijie Liu, and Yangyiwen Ou. 2021. Whitening sentence representations for better semantics and faster retrieval. *ArXiv*, abs/2103.15316.
- Annie Waldherr, Lars-Ole Wehden, Daniela Stoltenberg, Peter Miltner, Sophia Ostner, and Barbara Pfetsch. 2019. Inductive codebook development for content analysis: Combining automated and manual methods. *Forum Qualitative Sozialforschung / Forum: Qualitative Social Research*, 20(1).

A Data Statistics and Handling

A.1 Data for the party positioning analysis

Party	2021
The Left (Die Linke)	4850
Social Democratic Party of Germany (SDP)	1665
Alternative for Germany (AfD)	1574
Christian Democratic Union/Christian Social Union (CDU)	2775
Alliance'90/Greens (Grüne)	3947
Free Democratic Party (FDP)	2239

Table 1: Number of sentences per party per year from the 2021 German elections.

A.2 Data for training the policy domain classifiers

Preprocessing. The CMP annotations contain the H and 0 labels for some sentences. While Hs are excluded from all the modelling because they represent the heading of a section. The 0 label is kept for the classifier in order to emulate a real world case scenario where there are labels that do not represent any policy domain/category.

The "Germany" training regime with manifestos from Germany only contains 57,259 instances whereas the "German" regime with data from German-speaking countries has 106,724 instances in total. 10% of each of them is used as the validation set.

	2017	2002	2005	2009	2013
Alliance'90/Greens	3826	1644	1860	3578	5382
Alternative for Germany	1003	0	0	0	72
The Left	3926	0	0	1660	2453
Free Democratic Party	2053	1971	1398	2230	2560
Party of Democratic Socialism	0	840	0	0	0
Christian Democratic Union/Christian Social Union	1340	1293	769	1975	2534
Social Democratic Party of Germany	2631	1591	880	2181	2873
The Left. Party of Democratic Socialism	0	0	572	0	0
Pirates	0	0	0	0	1755

Table 2: Number of sentences per party per year from the German elections.

Party	2007	2019	2011	2015
Christian Democratic People's Party of Switzerland	125	313	148	278
FDP. The Liberals	126	784	207	110
Swiss People's Party	1035	1423	120	1329
Conservative Democratic Party of Switzerland	0	974	72	329
Swiss Labour Party	104	673	0	353
Green Liberal Party	94	144	68	225
Christian Social Party	172	0	270	0
Social Democratic Party of Switzerland	1133	122	71	129
Federal Democratic Union	40	637	0	0
Green Party of Switzerland	800	571	411	506
Protestant People's Party of Switzerland	89	129	25	553

Table 3: Number of sentences per party per year from the Swiss elections.

Party	2017	2019	2002	2006	2008	2013
The New Austria and Liberal Forum	126	1170	0	0	0	1006
Team Stronach for Austria	0	0	0	0	0	1195
Austrian Communist Party	0	0	0	0	113	0
Austrian People's Party	2793	719	2163	2051	602	1157
Austrian Freedom Party	452	220	2667	325	461	115
Peter Pilz List	71	0	0	0	0	0
Austrian Social Democratic Party	2722	1893	1139	714	1189	716
Alliance for the Future of Austria	0	0	0	551	342	0
The Greens	1084	2248	683	693	691	2369

Table 4: Number of sentences per party per year from the Austrian elections.

Country	equality	military and peace	democracy and constitutionalism	foreign relations, eu and protectionism	market regulation and nationalisation	political authority, civic mindedness and anti-imperialism	immigration, multiculturalism and human rights
Austria	3348	555	2301	2369	2181	976	1905
Germany	5462	1614	2784	3903	5182	2744	5094
Switzerland	779	403	431	1388	1218	763	1070
Total	9589	2572	5516	7660	8581	4483	8069
Country	labour groups and welfare state	sustainability and agriculture	education and technology	culture and civic mindedness	government admin, (de)centralization and economic planning	law and order and traditional morality	other
Country	and welfare state 5222	and agriculture 3288	and technology 4238	civic mindedness	(de)centralization and economic planning 3450	and traditional	224
•	and welfare state	and agriculture	and technology	civic mindedness	(de)centralization and economic planning	and traditional morality	
Austria	and welfare state 5222	and agriculture 3288	and technology 4238	civic mindedness	(de)centralization and economic planning 3450	and traditional morality 3131	224

Table 5: Number of sentences per label and country for training the policy domain labeller.

A.3 Models' hyperparameters and libraries

SBERT_{frozen}+Logistic Regression:

- No hyperparameter optimization for the logistic regression model default parameters from the library Scikit-learn
- Frozen SBERT model: paraphrase-multilingual-mpnet-base-v2

RoBERTa_{*xlm*} + Multi-layer perception (MLP):

- RoBERTa model: xlm-roberta-large
- First linear layer's input size: \mathbb{R}^{Nx1024}
- One tahn activation layer
- Second linear layer's input size: \mathbb{R}^{Nx14}
- 5 epochs
- AdamW optimizer (Loshchilov and Hutter, 2019)
- Learning rate: 10^{-5}
- HuggingFace for implementation

SBERT_{tune} + Multi-layer perception (MLP):

- SBERT model: paraphrase-multilingual-mpnet-base-v2
- First linear layer's input size: \mathbb{R}^{Nx768}
- One tahn activation layer
- Second linear layer's input size: \mathbb{R}^{Nx14}
- 5 epochs
- AdamW optimizer (Loshchilov and Hutter, 2019)
- Learning rate: 10^{-5}
- SBERT HuggingFace for implementation

Hardware information for all experiments:

- System CPU: 2 x Intel Xeon E5-2650 v4, 2,20GHz, 12 Core
- 24 cores
- 256 GByte of memory
- GPU: 4 x Nvidia GeForce GTX 1080 Ti, 12 GB

B Appendix

B.1 Hierarchical clustering with CMP categories

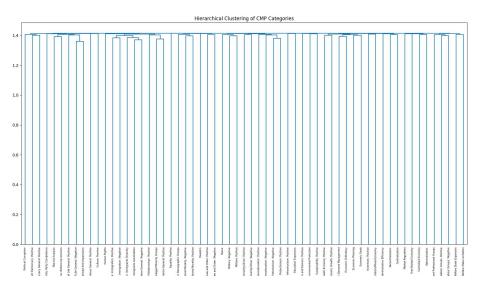


Figure 3: Results of the hierarchical clustering of lower-categories from the manifestos.

policy domain	Categories from CMP
equality	Equality: Positive
military and peace	Military: Negative, Peace, Military: Positive
democracy and constitutionalism	Political Corruption, Direct Democracy: Positive, Democracy General: Positive, Constitutionalism: Negative, Representative Democracy: Positive, Constitutionalism: Positive, Democracy General: Negative, Democracy
foreign relations, eu and protectionism	Internationalism: Negative, European Community/Union: Positive, Protectionism: Negative, Protectionism: Positive, Internationalism: Positive, European Community/Union: Negative
market regulation and nationalisation	Nationalisation, Controlled Economy, Free Market Economy, Market Regulation
political authority, civic mindedness and anti-imperialism	Civic Mindedness: Bottom-Up Activism, Political Authority: Party Competence, Anti-Imperialism: State Centred Anti-Imperialism, Marxist Analysis, National Way of Life General: Negative, National Way of Life General: Positive, Transition: Rehabilitation and Compensation, Political Authority: Personal Competence, Political Authority, Political Authority: Strong government, Transition: Pre-Democratic Elites: Negative, Civic Mindedness: Positive, Anti-Imperialism, Anti-Imperialism: Foreign Financial Influence
immigration, multiculturalism and human rights	National Way of Life: Immigration: Negative, Human Rights, Underprivileged Minority Groups, Multiculturalism General: Negative, Multiculturalism: Immigrants Assimilation, Foreign Special Relationships: Positive, Multiculturalism General: Positive, Multiculturalism: Immigrants Diversity, National Way of Life: Immigration: Positive, Freedom and Human Rights, Multiculturalism: Indigenous rights: Positive, Multiculturalism: Positive, National Way of Life: Positive, National Way of Life: Negative, Multiculturalism: Negative, Foreign Special Relationships: Negative
labour groups and welfare state	Welfare State Limitation, Middle Class and Professional Groups, Labour Groups: Positive, Labour Groups: Negative, Welfare State Expansion
sustainability and agriculture	Environmental Protection, Agriculture and Farmers: Positive, Sustainability: Positive, Agriculture and Farmers: Negative, Agriculture and Farmers: Positive
education and technology	Technology and Infrastructure: Positive, Education Expansion, Education Limitation
culture and civic mindedness	Culture: Positive, Civic Mindedness General: Positive
government admin, (de)centralization and economic planning	Governmental and Administrative Efficiency, Corporatism/Mixed Economy, Anti-Growth Economy: Positive, Keynesian Demand Management, Centralisation, Economic Growth: Positive, Decentralization, Incentives: Positive, Economic Goals, Economic Planning, Economic Orthodoxy, Anti-Growth Economy: Positive
law and order and traditional morality	Law and Order: Negative, Traditional Morality: Negative, Non-economic Demographic Groups, Freedom, Law and Order: Positive, Traditional Morality: Positive, Law and Order: Positive

B.2 CMP categories clustered across Germany, Switzerland, and Austria

Table 6: Categories of CMP in final policy domain clusters. The ones in blue are the results of the policy domain grouping approach with SBERT whereas the ones in purple refer to the categories that occurred less than 10 times in the 2021 German manifestos, and therefore, are added manually in the clusters. The ones in black are also manually added because they were annotated in the manifestos used for the classification, but not for the analysis.

ACL 2023 Responsible NLP Checklist

A For every submission:

- ✓ A1. Did you describe the limitations of your work? Section 7 (Limitations)
- A2. Did you discuss any potential risks of your work?Because there are no risks concerning this work, to the best of our knowledge.
- A3. Do the abstract and introduction summarize the paper's main claims? *Abstract and section 1 (Introduction)*
- A4. Have you used AI writing assistants when working on this paper? *Left blank.*

B Z Did you use or create scientific artifacts?

Left blank.

- □ B1. Did you cite the creators of artifacts you used? *No response.*
- □ B2. Did you discuss the license or terms for use and / or distribution of any artifacts? *No response.*
- □ B3. Did you discuss if your use of existing artifact(s) was consistent with their intended use, provided that it was specified? For the artifacts you create, do you specify intended use and whether that is compatible with the original access conditions (in particular, derivatives of data accessed for research purposes should not be used outside of research contexts)? *No response.*
- □ B4. Did you discuss the steps taken to check whether the data that was collected / used contains any information that names or uniquely identifies individual people or offensive content, and the steps taken to protect / anonymize it? *No response.*
- □ B5. Did you provide documentation of the artifacts, e.g., coverage of domains, languages, and linguistic phenomena, demographic groups represented, etc.?
 No response.
- □ B6. Did you report relevant statistics like the number of examples, details of train / test / dev splits, etc. for the data that you used / created? Even for commonly-used benchmark datasets, include the number of examples in train / validation / test splits, as these provide necessary context for a reader to understand experimental results. For example, small differences in accuracy on large test sets may be significant, while on small test sets they may not be. *No response.*

C ☑ Did you run computational experiments?

Sections 3 (Methodology) and 4 (Experimental Setup)

 C1. Did you report the number of parameters in the models used, the total computational budget (e.g., GPU hours), and computing infrastructure used?
 Left blank.

The Responsible NLP Checklist used at ACL 2023 is adopted from NAACL 2022, with the addition of a question on AI writing assistance.

- ✓ C2. Did you discuss the experimental setup, including hyperparameter search and best-found hyperparameter values?
 Section 4 (Experimental Setup)
- C3. Did you report descriptive statistics about your results (e.g., error bars around results, summary statistics from sets of experiments), and is it transparent whether you are reporting the max, mean, etc. or just a single run? *Section 4 (Experimental Setup)*
- C4. If you used existing packages (e.g., for preprocessing, for normalization, or for evaluation), did you report the implementation, model, and parameter settings used (e.g., NLTK, Spacy, ROUGE, etc.)?

Sections 3 (Methodology) and 4 (Experimental Setup) and in the Appendix.

- **D** Z Did you use human annotators (e.g., crowdworkers) or research with human participants? *Left blank.*
 - □ D1. Did you report the full text of instructions given to participants, including e.g., screenshots, disclaimers of any risks to participants or annotators, etc.? *No response.*
 - □ D2. Did you report information about how you recruited (e.g., crowdsourcing platform, students) and paid participants, and discuss if such payment is adequate given the participants' demographic (e.g., country of residence)?
 No response.
 - □ D3. Did you discuss whether and how consent was obtained from people whose data you're using/curating? For example, if you collected data via crowdsourcing, did your instructions to crowdworkers explain how the data would be used? No response.
 - □ D4. Was the data collection protocol approved (or determined exempt) by an ethics review board? *No response.*
 - D5. Did you report the basic demographic and geographic characteristics of the annotator population that is the source of the data?
 No response.