# Machine Translation Post-Editing (MTPE) from the Perspective of Translation Trainees: Implications for Translation Pedagogy

Dominika Cholewska Supervisor: Beata Piecychna, PhD





UNIVERSITY OF BIALYSTOK

# **Table of Contents**

01

#### Introduction

The purpose of the study

02

### Methodology

Procedure, Techniques and tools, Participants, Limitations of the study

03

## **Data analysis**

Participants questions, Tasks evaluation, Interview analysis, 04

# Conclusions and discussion

MTPE course proposal

# 01 Introduction

MTPE in Higher Education System in Poland

# "new paths should be explored instead of keeping to one approach to translation or to its teaching"

(González Davies 2004: 4)

## **MTPE in Higher Education System in Poland**

		BA/MA studie	Postgradua	ate studies	
Institution:	CAT	MT	MTPE	CAT	MT
Jagiellonian University in Kraków	Yes	Yes	Yes	Yes	No
University of Warsaw	Yes	Yes	Yes	Yes	No
Adam Mickiewicz University, Poznań	Yes	No	No	No	No
Maria Curie-Skłodowska University, Lublin	No	No	No	No	No
University of Gdańsk	No	No	No	Yes	No
University of Bialystok	No	No	No	No	No
University of Szczecin	No	No	No	No	No
University of Opole	Yes	Yes	No	No	No
University of Rzeszów	Yes	No	No	No	No
Kazimierz Wielki University in Bydgoszcz	No	No	No	No	No
Jan Kochanowski University in Kielce	Yes	Yes	No	No	No
Siedlce University of Natural Sciences and Humanities	Yes	No	No	Yes	No
University of Łódź	Yes	No	No	Yes	No

# **02**Methodology

Procedure, Techniques and tools, Participants, Limitations of the study

# **Research questions**

What is the participants' (English Philology and Translation students) attitude towards MTPE?

٦

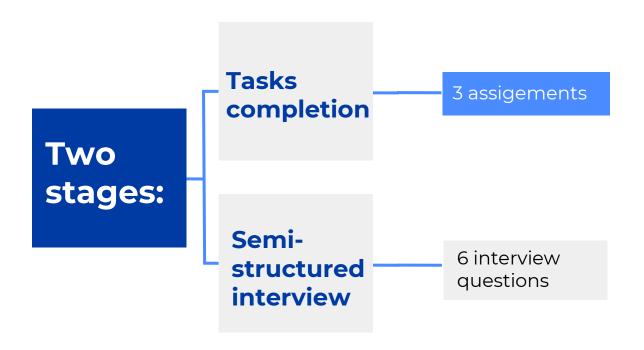
What are the implications for teaching the MTPE process?

2

What is the state of the participants' knowledge about MTPE?

3

# Procedure of the research



# Task 1



#### Ex. 1 Comparison of MT versions

Please read the following three outputs of MT: Yandex Translate, Google Translate and DeepL. Next, decide which one is, in your opinion, the best and why. Write your answer: max 1-3 sentences.

#### 1. Yandex Translate:

Zacznę od wyzwania. Chcę, żebyście wyobrażali sobie każdą z tych dwóch scen tak szczegółowo, jak tylko możecie. Scena numer jeden: "Dali nam serdecznie powitanie. "(...) Kim są ludzie, którzy serdecznie witają? Co oni mają na sobie? Co oni piją? OK, scena druga: "Dali nam serdeczne przyjęcie. "(...) Jak stoją ci ludzie? Jakie wyrażenia są na ich twarzach? Co oni noszą i piją? Napraw te zdjęcia w oku twojego umysłu, a następnie zanotować zdanie lub dwa, aby je opisać. Wrócimy do nich później.

Your answer:	

Thank you for completing the first task.

Now open the second document named Post-editing ex 2.



# Task 2

#### Ex 2 Pre-editing:

From the above original text in English choose from three to five most problematic sentences and try to rewrite them using English Controlled Language rules (pdf file named: Controlled Language Optimized for Uniform Translation (CLOUT)). Then, translate the rewritten versions of the sentences into Polish using the tool you have selected in the previous assignment:

- https://translate.yandex.com/
   https://www.deepl.com/pl/translator
  - https://translate.google.com/



#### Original text 1:

I am going to start with a challenge. I want you to imagine each of these two scenes in as much detail as you can. Scene number one: "They gave us a hearty welcome." Well, who are the people who are

#### Your answer:

Chosen sentences:	Translation:

Jupi! Second task completed Now, it will be all fun and games. Open the third file named Post-editing ex 3, and follow the instructions.

### **Controlled Language Optimized for Uniform Translation (CLOUT)**

#### RULE 1:

Write sentences that are shorter than 25 words.

#### Write:

The author performs the following tasks:

- · Collect the necessary information.
- Analyze and evaluate the information.
- · Write a structured draft.

#### Do not write:

Authors will approach any writing project by collecting the necessary information first, and after carefully analyzing and evaluating it, they will create a structured draft.

#### **RULE 2:**

Write sentences that express only one idea.

#### Write:

Authors who optimize their texts for easy comprehension facilitate the translation process.

These texts enable human translators and machine translation systems to produce better translation.

#### RULE 5:

Write sentences that have a simple grammatical structure.

#### Write:

Show that you can organize your thoughts by using a simple sentence structure in your texts.

#### Do not write:

You, in your texts, to show that you can organize your thoughts, should use a simple sentence structure.

#### RULE 6:

Write sentences in the active form.

#### Write:

The program manager will send a summary of questions to the responsible individuals.

#### Do not write:

A summary of questions will be sent to the responsible individuals.

# Task 3

"MACHINE
TRANSLATION
WILL DISPLACE
ONLY THOSE
HUMANS WHO
TRANSLATE
LIKE MACHINES."

#### Ex. 3 Full post-editing process

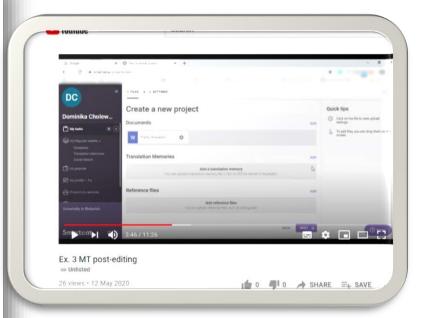
Now, you will combine all skills acquired in the two previous assignments:

- First, watch an instruction video prepared for this exercise: https://youtu.be/L30xdvqAF0U
- Next, create a project in smartcat.ai as it is shown in the video.
- Add the previously made glossary and implement it in your project. Finally, translate the sample text on smartcat ai platform.
- Send your translation and previous two answers to <u>domicholewska@gmail.com</u>
- Open zoom meeting (on zoom.us) as scheduled, where I would like to talk to you about the

tasks you have completed and your opinion on machine translation post-editing.

Thank you

Dominika



# **SEMI-STRUCTURED INTERVIEW**

- 1. Have you ever used machine translation tools like Goggle Translate? If so, which ones?
- 2. In the first task, you were asked to choose, in your opinion, the best machine translation and to justify your choice. Were you surprised that the versions of these translations can differ? Were you surprised by the quality of the translations?
- 3. In the second task, you were asked to translate selected problematic sentences into English using the English Controlled Language rules (ECL) and then translate chosen units employing a preferred tool. In your opinion, was the final version better due to this procedure (ECL rules) or was it not significantly different? Do you find practising these rules necessary? Would that be useful in your work as a translator?

# **SEMI-STRUCTURED INTERVIEW**

- 4. In the third task, you were asked to translate an extract from an article using a CAT (Computer-Assisted translation) programme, in this case, available on the SmartCat.com platform. Have you ever employed such a programme? Which one? Did you find the programme helpful? In this exercise, you also used the prepared earlier glossary. Did you find the glossary helpful? Do you think it is worth preparing for translation and post-editing in this way?
- 5. What is your overall attitude towards the performed tasks? Do you think that you have learned something by completing them?
- 6. Would you like the post-editing exercises to be included in your educational programme at university?

# 03 Data analysis

Three stages

# Procedure of the research

Participants questions

Tasks evaluation

Interview analysis

What questions participants asked and what they can tell us.

How the performance of participants can be assessed.

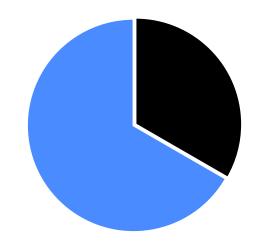
What emerged from the interviews with the participants.

# **Participants questions**

Questions asked before tasks completion	S3	S4	<b>S9</b>
Questions concerning the procedure of Task 2.	Hey, quick question, should I enter the already corrected sentences and their translation in task two?		Do I understand the task 2 correctly? I have to choose some of these sentences and rewrite them in my own way with the instructions, but still in English, and then put them into the translator, yes?
Questions concerning ST in Task 3.	()I have a question, in catsmart we translate all the text that is on the nyt site?	I refer to exercise 3, should I use the sentences from exercise 2? Or should I just do exactly as in the instructional video?	Where can I find the content of the task 3?
Questions concerning the procedure of Task 3.		So, in general we don't show any creativity and we do exactly what we see on the video, yes?	Can I split sentences if I want to?

### Tasks evaluation: Task 1

Percentage distribution of the chosen MT output.

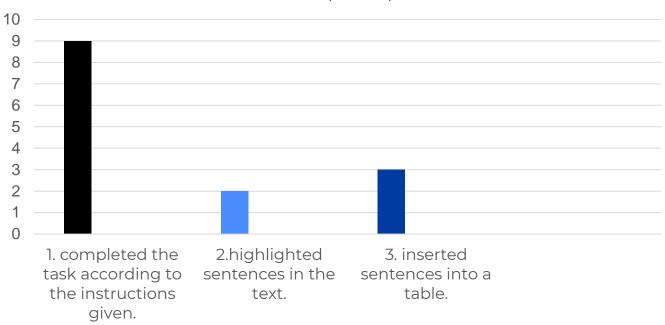


1. Fallack Flatiolate E. Coogle Flatiolate C. Doopl	<b>1</b> .	Yandex	Translate	■ 2. Google	Translate	3. DeepL
---	------------	--------	-----------	-------------	-----------	----------

	S1	S2	<b>S3</b>	<b>S4</b>	<b>S5</b>	<b>S6</b>	<b>S7</b>	<b>S8</b>	S9
Stylistics	1	1							
Readability	1	1		1		1	1		
Consistency /accuracy			1				1		
Grammar							1	1	
Errors		1			1	1			1
Vocabulary				1					

#### Tasks evaluation: Task 2





#### Tasks evaluation: Task 3

Errors	S1	S2	S3	S4	S5	S6	S7	S8	<b>S</b> 9
firma SpaceX									
wystrzelił									
	1	1	1	-	1	1	1	1	-
[orig: SpaceX									
launched]									
partię swoich									
satelity									
_	4	4	4		4	4	4	4	
[orig: the first	1	1	1	-	1	1	1	1	-
batch of its									
Starlink]									

- (1) S4: [So in general we don't show any creativity and we do exactly what we see on the video, yes?]
- (2) S9: [Can I split sentences if I want to?]

	Number of participants familiar with enumerated machine translation tools
Google Translate	9
DeepL	4
SmartCat	1
PONS	1

	Interview Question 2		S1	S2	<b>S</b> 3	S4	<b>S5</b>	S6	<b>S7</b>	S8	S9
	Were you surprised that the versions of these translations can						1	1			
	differ?	No	1	1	1	1			1	1	1
	Were you surprised by the quality of the translations?		1		1	1	1	1			1
				1					1	1	

Interview Question 3		SI	S2	S3	<b>S4</b>	S5	<b>S6</b>	<b>S7</b>	<b>S8</b>	<b>S9</b>
	It was better	1	1	1	1	1		1	1	
In your opinion, was the final version better due to this procedure (ECL rules) or was it not significantly different?	It was not significantly different									
	Other						1			1
Do you find practising these	Yes	1	1	1	1	1	1	1	1	
rules necessary? Would that be	No									
useful in your work as a translator?	Other									1

Interview Question 4		SI	S2	<b>S3</b>	<b>S4</b>	<b>S5</b>	S6	<b>S7</b>	<b>S8</b>	S9
Have you ever employed such a programme?										1
		1	1	1	1	1	1	1	1	
		1		1	1	1	1	1	1	1
Did you find the programme helpful?	No									
a.y .aa a.r.a programme merpram			1							
Did you find the glossary helpful? Do you think it is worth preparing for translation and postediting in this way?		1	1	1	1	1	1	1	1	1

Participants' attitude to and comments on the		Number of participants
tasks performed		
Beneficial experience		9
in terms of:	<ul> <li>familiarising themselves with CAT software</li> </ul>	7
in terms of:	<ul> <li>acquiring new skills</li> </ul>	1
	<ul> <li>improving skills</li> </ul>	1
Challenging experience		1
Experience that showed the importance of the translator's role in the MTPE process		1

Interview Question 6		Number of participants
Would you like the post-editing exercises to be included in your educational programme at university?	Yes	9
Other comments:	• it would help in career as a translator	5
	it would be interesting	3
	<ul> <li>it would be an adaptation to today's technologically developed approach to translation</li> </ul>	3
	<ul> <li>it would improve and simplify the translator's work</li> </ul>	2
	<ul> <li>it is odd that there is no class concerning CAT tool</li> </ul>	1

# O4 Conclusions and discussion

(MTPE course proposal)

# **Conclusions**

- the participants evaluate the training on post-editing of machine translations as positive and beneficial,
- they would like the MTPE training to be included in the educational programme, as it would make their future work as a translator easier, simpler and more efficient
- they see the MTPE course as a positive adaptation in the educational system, corresponding to today's technologically developed approach to translation,
- the application of ECL principles, the CAT programme and terminology management support translator's work,

# **Conclusions**

- changes should be made to both the instructions and the structure of Task 3, ideally breaking it into separate exercises,
- the tasks should be carefully designed, taking into account each stage of the student's work,
- the ECL rules could be enriched with the issue of metaphors or other phraseological compounds,
- although all the participants are familiar with MT tools, their knowledge of the subject is not extensive.

# **Limitations**

- the results are not generalisable beyond the participants studied,
- students' experiences (from universities that have at least CAT in their curriculum) with MTPE and the tools discussed may be different from those reported in this study,
- it is also worth noting that since the main hypothesis of the study is the need to integrate MTPE training into the university teaching system in institutions where MTPE courses are already taught, such a study would not be justified.

# **Future research directions**

- introduction and analysis of the MTPE course,
- adaptation (or construction) of specific guidelines and principles (MTPE) for different disciplines (literary, scientific, journalistic, legal and medical texts)

# MTPE course proposal

- Click on 'Setting on the left' (\*)
- From the list of MT, choose every possible option to see the differences later
- Click SAVE
- Click FINISH
- Under the segment Documents, click OPEN next to the name of the created project
- · Translate the first unit using MT suggestions on the right
- Confirm the translation by clicking CTRL+ENTER.

#### Post-activities:

- Discussion (5min): the participants evaluate their experience with the CAT tool and comment on Task 3. It is also time for any questions the participants may have after using the CAT tool for the first time.
- <u>Supplementary sources of information:</u> "Computer-aided translation" Lynne Bowker, Desmond Fisher, Published online: 28 October 2010https://doi.org/10.1075/hts.1.comp2.

#### Lesson 7

- Subject: CAT part two: CAT functions/possibilities and finishing the first project
- Objective: the class aims to
  - continue to develop the participants' skills and extend knowledge on CAT programmes;
  - · familiarise the participants with CAT functions.
- Method: game, translation individual work.
- Materials:

- 1. Introduction to MTPE process: MT tools
- Three types of MT tools. Rules-based machine translation,
   Statistical machine translation, Neural machine translation.
- 3. MT Finding and naming errors.
- 4. Controlled Language (CL) rules for MT: create your own list of pre-editing rules.
- 5. Pre-editing: creating a glossary
- 6. Introduction to CAT: possibilities, different tools
- 7. CAT part one: Creating CAT project
- 8. CAT part two: Creating and implementing glossary
- CAT part three: working on project with implemented glossaries
- 10. CAT part four: downloading texts and checking
- 11. CAT part five: Translation memories
- 12. Creating new project with glossary and TM
- 13. Competition: Human VS MT
- 14. Website MT translation
- 15. MT spoken translation implications for future development

# Thank you

Do you have any questions?

domicholewska@gmail.com





CREDITS: This presentation template was created by **Slidesgo**, including icons by **Flaticon**, and infographics & images by **Freepik**