# Language Prior Is Not the Only Shortcut: A Benchmark for Shortcut Learning in VQA

Qingyi Si<sup>1,2</sup>, Fandong Meng<sup>3</sup>, Mingyu Zheng<sup>1,2</sup>, Zheng Lin<sup>1,2\*</sup> Yuanxin Liu<sup>1,4</sup>, Peng Fu<sup>1</sup>, Yanan Cao<sup>1,2</sup>, Weiping Wang<sup>1</sup>, Jie Zhou<sup>3</sup>

<sup>1</sup>Institute of Information Engineering, Chinese Academy of Sciences, Beijing, China <sup>2</sup>School of Cyber Security, University of Chinese Academy of Sciences, Beijing, China <sup>3</sup>Parttern Recognition Center, WeChat AI, Tencent Inc, China <sup>4</sup>Peking University

 $\{ \texttt{siqingyi}, \texttt{zhengmingyu}, \texttt{linzheng}, \texttt{fupeng}, \texttt{caoyanan}, \texttt{wangweiping} \} \texttt{@iie.ac.cn}, \\$ 

liuyuanxin@stu.pku.edu.cn,{fandongmeng,withtomzhou}@tencent.com

#### Abstract

Visual Question Answering (VQA) models are prone to learn the shortcut solution formed by dataset biases rather than the intended solution. To evaluate the VQA models' reasoning ability beyond shortcut learning, the VQA-CP v2 dataset introduces an answer distribution shift between the training and test set given a question type. In this way, the model cannot use the training set shortcut to perform well on the test set. However, VQA-CP v2 only considers one type of shortcut (from question type to answer) and thus still cannot guarantee that the model relies on the intended solution rather than a solution specific to this shortcut. To overcome this limitation, we propose a new dataset that considers varying types of shortcuts by constructing different distribution shifts in multiple OOD test sets. In addition, we overcome three troubling practices in the use of VQA-CP v2, e.g., selecting models using OOD test sets, and further standardize OOD evaluation procedure. Our benchmark provides a more rigorous and comprehensive testbed for shortcut learning in VQA. We benchmark recent methods and find that methods specifically designed for particular shortcuts fail to simultaneously generalize to our varying OOD test sets. We also systematically study the varying shortcuts and provide several valuable findings, which may promote the exploration of shortcut learning in VQA.<sup>1</sup>

#### 1 Introduction

Visual Question Answering (VQA) (Antol et al., 2015) is a multi-modal task, involving the comprehension and reasoning on vision and language. Despite the remarkable performance on many VQA datasets such as VQA v2 (Goyal et al., 2017), VQA models have been criticized for their tendency to depend on the biases in training set. That is, they

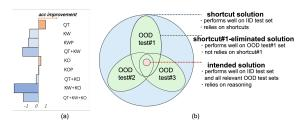


Figure 1: (a) The acc improvement of LMH over its backbone model UpDn on nine OOD test sets. (The acronyms, like QT, are defined in Sec. 3.2) (b) Solutions possibly learnd by models.

tend to directly output the answer according to question type (shortcut solutions) without actual reasoning (Kervadec et al., 2021) (intended solution) (Agrawal et al., 2018, 2016; Manjunatha et al., 2019). This widely studied language priors problem is a typical symptom of **Shortcut Learning** (Geirhos et al., 2020) (**App. A.1**). In spite of such defect, the models can still reach artificially excellent performance on VQA v2 whose test distribution is the same as the training distribution, i.e., under the in-distribution (IID) setting.

To address this problem, VQA-CP v2 (Agrawal et al., 2018) was constructed by re-organizing VQA v2 dataset such that answer distributions of the same question type are different between the training set and the test set, i.e., under the OOD setting. VQA-CP v2 can make the shortcut (from the question type to the answer) in the training set invalid in the test set and it has become a widely-used OOD benchmark in VQA community. With models' performance on VQA-CP v2 continually improving, it seems that existing methods (Clark et al., 2019; Si et al., 2021; Gokhale et al., 2020; Liang et al., 2021) have been able to overcome the shortcut learning problem. However, through analyzing VQA-CP v2 and existing methods, we point out that there are two aspects needed to be improved:

First, VQA-CP v2 introduces only one specific type of controlled distribution shift, and thus its

<sup>\*</sup>Corresponding author: Zheng Lin.

<sup>&</sup>lt;sup>1</sup>Joint work with Pattern Recognition Center, WeChat AI, Tencent Inc, China. The code and data are available at https: //github.com/PhoebusSi/VQA-VS.

OOD setting can only evaluate the model's reasoning ability beyond one specific shortcut rather than the intended solution. As shown in Fig. 1(a), despite performing well on VQA-CP v2, the debiasing method LMH (Clark et al., 2019), can only boost its backbone model UpDn on few certain OOD test sets while fails to generalize to other OOD sets. This shows VQA-CP v2 cannot identify whether the models rely on other types of shortcuts (e.g., correlations between visual objects and answers). Therefore, as shown in Fig. 1(b), more OOD test sets are needed to measure the reliance of the model on different types of shortcuts. As the performance on more OOD test sets is improved simultaneously, the more confidently can the model be deemed to have learned the intended solution. Moreover, some studies (Kervadec et al., 2021; Dancette et al., 2021) demonstrate that abundant shortcuts in data are derived from the real-world stereotypes, e.g., the sky is blue. Thus, to establish a reliable diagnostic for VQA models, constructing a new benchmark with multiple OOD test sets corresponding to varying types of shortcuts is an urgent need.

Second, three troubling practices (Teney et al., 2020b) exist in the experimental setup and the design of existing methods: 1) The training and the test distribution of VQA-CP v2 are almost inverse against each other, and this known construction of the OOD setting can be easily exploited to achieve good performance; 2) using the OOD test set for model selection; 3) IID performance is evaluated after retraining. These practices do not conform with the real-world OOD scenarios, and thus making the evaluated OOD performance unreliable.

To alleviate the single-shortcut limitation and overcome three above-mentioned issues, we construct and publicly release a new VQA benchmark considering Varying Shortcuts (Sec. 3.2), named VQA-VS, and further standardize the OOD testing procedure (Sec. 2.2). In particular, we select varying shortcuts including language-based, visual-based and multi-modality ones, which aims at covering different types of superficial correlations. For each selected shortcut, we propose a method based on mutual information to select the shortcut-specific concepts. Then we utilize the concepts to group samples, and further introduce nine distribution shifts, based on a Shannon entropy method, to construct nine OOD test sets according to varying shortcuts. Besides, our benchmark also

presents an IID validation set and an IID test set for evaluating the IID performance.

We benchmark a series of state-of-the-art models on VQA-VS, and find that it may provide more reliable evaluation of the reasoning ability compared to existing benchmarks. Moreover, adequate experiments are conducted to present the first systematic study on multiple shortcuts, which may promote the development of shortcut learning in VQA.

### 2 Motivation

### 2.1 A Causal Perspective

Schölkopf et al. (2021) describe the notion of OOD generalization as the empirical risk minimization for different interventions on one or several causal variables. Inspired by them, we formalize the OOD testing task for VQA and explain the motivation of the proposed benchmark from a causal perspective.

We can access to a training data from a distribution P((V,Q), A) and VQA task is to minimize the empirical risk:

$$\hat{R}_{P((V,Q),A)}(f) = \mathbb{E}_{P((V,Q),A)}[loss(f(V,Q),A)]$$
(1)

where f is the predictor, i.e., the model predicting answers A from the given image-question pairs, (V, Q), and *loss* is the loss function for model training.  $\mathbb{E}_{P((V,Q),A)}$  denotes the empirical mean obtained from the samples drawn from the training distribution P((V,Q),A). We aim at finding the optimal predictor  $f^*$  in a hypothesis space H:

$$f^* = \arg\min_{f \in H} \hat{R}_{P((V,Q),A)}(f) \tag{2}$$

The existing OOD benchmarks<sup>2</sup> for VQA, e.g., VQA-CP v2, evaluate the robustness of models by the small expected risk for a single different distribution P'((V,Q), A):

$$R^{OOD}_{P'((V,Q),A)}(f) = \mathbb{E}_{P'((V,Q),A)}[loss(f(V,Q),A)]$$
(3)

How different the test distribution P' is from the training distribution P determines the gap between  $\hat{R}_{P((V,Q),A)}(f)$  and  $R_{P'((V,Q),A)}^{OOD}(f)$ . Under the IID settings, the test distribution is the same as training distribution, i.e., P = P'.

The novel test distribution P' can be restricted to the result of a collection of distribution shifts, which are introduced by the interventions on one or several causal variables in the causal graph g of

<sup>&</sup>lt;sup>2</sup>Related works are discussed in **App.** A.2.

VQA. We denote by  $\mathbb{P}_g$  all the possible interventional distributions over the whole causal graph g, including the unknown and observed causal variables. To stay robust against distribution shifts on possible causal variables, we focus on the overall OOD risk (instead of the worst case OOD risk):

$$R^{OOD}_{\mathbb{P}_g}(f) = \sum_{P' \in \mathbb{P}_g} \mathbb{E}_{P'((V,Q),A)}[loss(f(V,Q),A)]$$
(4)

In practice, to achieve better estimation of the true OOD risk, we should specify **an available** (observed) subset of interventional distributions  $\varepsilon \subset \mathbb{P}_g$ , where  $\varepsilon$  should coincide with  $\mathbb{P}_g$  (Arjovsky et al., 2019; David et al., 2010), for a robust predictor by solving:

$$f^* = \arg\min_{f \in H} \sum_{P' \in \varepsilon} \mathbb{E}_{P'((V,Q),A)}[loss(f(V,Q),A)]$$
(5)

### 2.2 Overcoming Current OOD Testing Issues

VQA-VS aims to further correct three troubling issues (Teney et al., 2020b) in the use of VQA-CP  $v2^3$  and the design of debiasing methods (see **App. A.3** for details), and standardize the OOD testing paradigm.

Issue 1: In VQA-CP v2, the answer distributions under the same question type are almost inverse between training and testing. This known construction of the OOD splits in VQA-CP v2 is easily exploited by existing debiasing methods. For example, they answer mostly "yes" when the frequent training answer is "no". To achieve this, the debiasing SoTAs (Liang et al., 2021; Cadene et al., 2019) prevent models from learning the frequent training samples. Some ones (Clark et al., 2019; Si et al., 2021) even purposely use the annotation of question type. These dataset-specific solutions are unlikely to generalize to other datasets which do not have this character. Unlike the handcrafted inverse training/test distributions in VQA-CP v2, we follow Kervadec et al. and select the rare VQA samples as OOD samples. This construction procedure does not artificially change the training distribution in order to remain its natural tendencies, and thus it is hard to be exploited by the debiasing methods.

**Issue 2**: Nearly all methods directly use the test set for model selection due to the lack of val sets, which does not concur with the best practice of

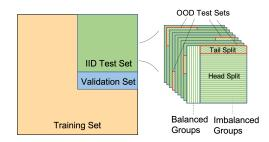


Figure 2: The splitting of our dataset.

machine learning. Kervadec et al. noticed this issue and presented a dataset GQA-OOD with an OOD val set. However, in real-world applications, the information about the OOD distribution should also be unavailable until we evaluate the model. Therefore, this paper argues that using IID val set for model selection is a demand in the standard OOD testing procedure (discussed in Sec. 5.3).

Issue 3: Existing works usually retrain their models on the VQA v2 dataset to evaluate the IID performance (refer to App. A.4 for reasons). This leads to two problems: (i) Training a model for each distribution separately is not in line with the realistic scenarios. (ii) Ideally, a robust VQA system which learns the intended solution will exhibit minor difference between the performance on the IID and OOD test sets. Therefore, the difference between IID and OOD accuracy is a suitable metric (Chen et al., 2020; Gokhale et al., 2020; Si et al., 2021). However, directly comparing the OOD performance evaluated on the VQA-CP v2 and the IID performance evaluated on the VQA v2 is not fairly because the training sets are different. This hinders the reliability of this metric. To alleviate this issue, VQA-VS includes both an IID test set and OOD test sets, which makes it possible to directly compare the same model's IID and OOD performance based on the identical training set.

#### **3** Dataset Construction

### 3.1 Merging and Splitting Data

Fig. 2 shows how we split our dataset. First of all, we merge the samples from the train and val sets of VQA v2 dataset together (the largest square). Formally, the whole VQA dataset can be notated as  $D = \{V, Q, A\}$ , where V, Q and A are the questions, images and answers. Then, 70% and 5% of the samples are randomly sampled from the merged data D and constitute the training set  $D_{tr}$  and validation set  $D_{val}$  of our benchmark ( $D_{tr} \cap D_{val} = \emptyset$ ).

 $<sup>^{3}</sup>$ We build up a collection of the debiasing methods designed for VQA-CP v2 and their main issues. (see Tab. 5)

Finally, the rest 25% samples constitute the IID test set  $D_{te}^{IID}$ . This sampling process ensures that the samples of validation and test sets follow the same training distribution (see **App. B.1**).

### 3.2 Selection of Shortcuts

Kervadec et al.; Dancette et al. demonstrate that the shortcuts in data are derived from the multifarious real-world stereotypes. The single shortcut introduced in VOA-CP v2 is far from covering the abundant shortcuts in the real world. Considering the important elements from the question, image and cross modalities, we derive the language-based, visual-based and multi-modality shortcuts respectively to cover as many shortcuts as possible. These elements are Question Type (QT), Keyword (KW), Keyword Pair (KWP), Composite of Question Type and Keyword (QT+KW), Key Object (KO), Key Object Pair (KOP), Composite of Question Type and Key Object (QT+KO), Composite of Keyword and Key Object (KW+KO) as well as Composite of Ouestion Type, Keyword and Key Object (QT+KW+KO). These elements are very likely to form a superficial correlation with the answer and result in diverse and all-around shortcuts. Next we introduce the selected shortcuts in detail<sup>4</sup>.

QT, KW, KWP and QT+KW are the languagebased shortcuts. QT shortcut is the main cause of the language prior phenomenon, which focuses on the correlation between the question type and the answer (e.g, the answer "tennis" is always right for the question with the type "what sport" ). In addition to the question type, some keywords or word pairs in the rest part of the question sentence may also have a superficial connection with the answer. For example, the word "grass" has a frequent co-occurrence with the answer "green". Therefore, we choose the KW, KWP shortcuts. Besides, QT shortcut alone is too coarse-grained: though answer "black" or "white" is correct for most "what color" questions, in some special cases, we may have a different answer due to the influence of the keyword (e.g., the keyword "banana" leads to the answer "yellow"). Thus we take QT+KW shortcuts into account as well.

KO and KOP are the visual-based shortcuts. Compared to KW and KWP which consider keywords, KO and KOP consider the co-occurrence between some visual features and the answer, e.g.,




Figure 3: Examples from our dataset. Each sample is labeled with nine shortcut-specific concepts.

the object "grass" in the image rather than the word "grass" in the question.

QT+KO, KW+KO and QT+KW+KO are the multi-modality shortcuts which involve both language and visual information. For example, the answer "tennis" is always right when the question type "what sport is" co-occurs with an image with the object "racket". With the increasing concern for shortcut learning in the multi-modal task (Geirhos et al., 2020; D'Amour et al., 2020; Dancette et al., 2021), we combine different textual elements, QT, KW and QT+KW, with KO respectively to explore the QT+KO, KW+KO and QT+KW+KO shortcuts under the multi-modal circumstances.

### 3.3 Selection of Shortcut-specific Concepts

To simulate the distribution for nine shortcuts, we label each sample with nine shortcut-specific concepts based on mutual information. A concept can be viewed as an instance of the corresponding shortcut and represents the most salient information that is likely to be associated with the answer. For example, given a sample with the question "What color is the banana?", "what color" is the concept selected for the QT shortcut, and "banana" is the concept selected for the KW shortcut. Fig. 3 shows examples with nine shortcut-specific concepts (see **App. B.2** for more examples). In the following, we elaborate the process of determining the sample's specific concept of each shortcut.

**QT**: We use the question types (i.e., 65 question prefixes in the annotation of original VQA datasets) as the QT concepts.

**KW**: Given a sample (v, q, a), (where  $v \in V$ ,  $q \in Q$  and  $a \in A$ ), we utilize the mutual information to measure the mutual dependence between the answer a and each token  $w \in q$  in the question

<sup>&</sup>lt;sup>4</sup>For simplicity, we name the shortcuts from question type (QT) to answer as QT shortcuts.

sentence (which excludes the question type part). The mutual information of the word<sup>5</sup> w and the answer a is:

$$MI(w,a) = \log \frac{f(w,a)}{f(w) * f(a)/K}$$
(6)

where f(w), f(a) and f(w, a) respectively represent the total numbers of samples in which w, a and their co-occurrence occur. K is the total number of samples in the dataset. Richer mutual information means stronger correlation between the word and the answer. We choose the word with the highest value of mutual information as the KW concept for this sample. As shown in Fig. 3, we can always find the the most relevant keyword to the answer in the question.

**KWP**: We choose two words with the top two mutual information as the KWP concept<sup>6</sup> for a given sample. As shown in Fig. 3(b), the KWP concept "material + wall" may bias the model to output the frequent material of wall directly.

**QT+KW**: We put the QT and KW concepts together in a sequence to obtain the QT+KW concept for the given VQA sample.

**KO/KOP/QT+KO** concepts can be determined in a way similar to KW/KWP/QT+KW (see **App. B.3** for details).

**KW+KO**: KW+KO concept for each sample is obtained by combining its KW and KO concepts.

**QT+KW+KO**: Given a sample, we put its QT, KW and KO together in a sequence as the QT+KW+KO concept. Refer to Fig. 3(b), the QT+KW+KO might bias the model to the most frequent material type of chair while the question intends to focus on the material type of wall.

After labeling all samples, we have nine concept sets  $[\{C_{QT}^n\}_{n=1}^{N_{QT}}, \{C_{KW}^n\}_{n=1}^{N_{KW}}, \cdots, \{C_{QT+KW+KO}^n\}_{n=1}^{N_{QT+KW+KO}}]$  where  $N_{KW}$  is the number of all unique KW concepts.

### 3.4 Construction of OOD Test Sets

Kervadec et al. experimentally validates that the rare VQA samples are OOD samples and they are more suited to evaluate the reasoning abilities. For each shortcut, we follow their procedure (i.e., the following 3 steps) to find the rare samples to construct the corresponding OOD test set. We first group the samples according to their shortcutspecific concepts, and then select the samples from the tail part of the most imbalanced groups as OOD samples.

**Grouping samples.** As shown in Fig. 2, we produce nine copies of the IID test set in VQA-VS. Each copy corresponds to a shortcut, and we divide all the IID samples (for each copy) into groups according to the shortcut concepts. For example, the samples with the same keyword (e.g.,  $C_{KW}^n$ ) are put together, and thus we have  $N_{KW}$  groups for KW shortcut ,i.e.,  $\{G_{KW}^n\}_{n=1}^{N_{KW}}$ . The number of groups of different shortcuts varies, and the detailed group statistics are shown in Tab. 1.

**Measuring group imbalance.**<sup>7</sup> We measure the imbalanced degree of a group based on the Shannon entropy and select the most imbalanced groups. The lower the entropy of an answer distribution, the more imbalanced the group. We compute the entropy of the  $n_{th}$  group for KW shortcut as:

$$e(G_{KW}^n) = -\sum_{m=0}^M p(a_m) logp(a_m)$$
(7)

where  $p(a_m)$  is the proportion of the samples with answer  $a_m$  in the group. M denotes the number of answer classes. Because the entropy is highly dependent on the number of classes of answers, we normalize the entropy through  $\hat{e}(G_{KW}^n) = \frac{e(G_{KW}^n)}{\log(M)}$ . The normalized entropy denotes how close the answer distribution of the group is to the same-dimension uniform distribution, whose entropy is log(M). Following Kervadec et al. (2021), we determine a group as imbalanced if its normalized entropy is lower than 0.9.

Selection of OOD samples. Given an imbalanced group, samples with the rarest answer classes in the group are considered as OOD samples, and will be assigned to the tail split while the other samples are assigned to the head split. Empirically, we determine an answer class as rare if its number of samples is smaller than 1.2 times the average number of samples of all answer classes. We merge the tail splits <sup>8</sup> of all imbalanced groups as the final OOD test set for each shortcut, i.e.,  $D_{te}^{OOD} = \{D_{te}^{QT}, D_{te}^{KW}, ...\}.$ 

 $<sup>^{5}</sup>$ A word w that appears multiple times in the question of a sample is not counted repeatedly.

<sup>&</sup>lt;sup>6</sup>KWP concept is sequence-dependent (i.e., the same two words with different sequences represent different concepts).

<sup>&</sup>lt;sup>7</sup>We discuss the relationship between the existence of shortcut and the imbalanced nature of dataset in **App. B.4**.

<sup>&</sup>lt;sup>8</sup>The head splits are excluded from VQA-VS, but they are considered in the experiments to explore shortcut learning.

Training #Samples		Val	#Samples	IID Test #Samples		
461,124		3	32,723	164,264		
	Training	Test #Groups		Test #Samples		
shortcuts	#Groups	all imbalanced		head	tail (OOD)	
QT	65	65	52	123,450	23816	
KW	16,932	11,369	1,651	92,139	27,730	
KWP	119,900	61,737	2,137	37,907	14,358	
QT+KW	61,020	35,836	2,200	49,285	17,630	
KO	81	81	79	125,306	38,423	
KOP	3,995	3,285	962	107,275	42,806	
QT+KO	4,992	4,721	2,003	93,209	27,484	
KW+KO	101,042	53,387	3,257	50,179	17,447	
QT+KW+KO	183,683	86,324	2,521	25,708	9,249	

Table 1: Data statistics of VQA-VS (bold) and nine shortcuts.

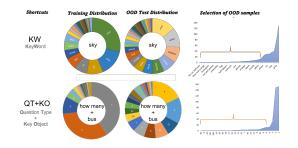


Figure 4: Left: Comparison between the answer distributions of training set and OOD test set. Right: Different OOD answer proportions for varying groups.

#### **4** Dataset Analysis

**Statistics.** Tab. 1 shows the data statistics of VQA-VS, and the group and sample statistics for each shortcut. The total numbers of groups vary significantly among different shortcuts (65 ~183683).

**Visualization of Answers' Distribution.** Fig. 4 (left) shows that the answers' distribution under the same concept of the training and OOD test set are significantly different. Fig. 4 (right) shows the process of selecting OOD samples, and we can always dynamically select the tail samples out with an appropriate proportion according to different distribution. See **App. B.5** for more examples.

**Relevance of Shortcuts.** The samples of head splits, which are frequent and dominating the model training (Goyal et al., 2017), are the main cause of the shortcuts in training data. Therefore, we use the relevance of two shortcuts' head splits in training set to analyze the relevance of two shortcuts. As shown in Fig. 5(a), the Jaccard Simliarity Coefficient between QT and KO shortcuts is obviously higher. A possible explanation is that there is a strong correlation between question types and key-object types. For example, the question type "who is" and key-object type "person" co-occur




Figure 5: (a) The Jaccard Similarity Coefficients between all head splits of the training set. The higher the value, the closer the two types of shortcuts. (b) The coincidence ratios between all OOD test sets. The square with coordinate (KO, QT) denotes that the proportion of the duplicate samples between KO and QT in the QT OOD test set.

frequently. Moreover, the KOP shortcut is closely relevant with KO because the shortcut concepts of KOP are involved with KO concepts. Consequently, QT is highly relevant with KOP. The relevance extends to some of the other shortcuts in the same way, which can explain the light pink squares of Fig. 5(a). Differently, the coarse-grained QT and the fine-grained QT+KW have a low relevance even though the concepts of QT+KW include the QT concepts. This shows the necessity of introducing more fine-grained shortcuts which focus on a large number of concepts.

**Overlaps Between OOD Test Sets.** Intuitively, if two OOD test sets share too many samples, there is no need to separately evaluate the model on the two OOD test sets. To rule out this possibility and valid the necessity of nine OOD test sets, we count the numbers of duplicate samples between all OOD test sets and compute corresponding coincidence rates. From Fig. 5(b), we find that the coincidence ratios between most OOD test sets are low. Although (KO, QT) has a high coincidence rate 0.79, the coincidence rate of (QT, KO) is much lower, 0.49, which shows the KO has a different emphasis compared with QT.

### **5** Experiments and Analysis

#### 5.1 Baselines and Experimental Settings

The models we evaluate are as follows : **S-MRL** (Cadene et al., 2019), **UpDn** and **BAN** (Kim et al., 2018) are base VQA models without any debiasing design; **RUBi** (Cadene et al., 2019), **LPF** (Liang et al., 2021) and **LMH** (Clark et al., 2019) are the SoTA debiasing methods which prevent from learning the frequent samples contain; **SSL** (Zhu

	VQA-VS OOD Test Sets												
	Language-based		Visual-based		multi-modality				IID Test Set	VQA-CP v2	VQA v2		
Model	QT	KW	KWP	QT+KW	КО	KOP	QT+KO	KW+KO	QT+KW+KO	mean			
S-MRL	27.33	39.80	53.03	51.96	27.74	35.55	42.17	50.79	55.47	42.65	62.03	37.23	63.08
UpDn	32.43	45.10	56.06	55.29	33.39	41.31	46.45	54.29	56.92	46.80	65.20	41.57	65.32
+LMH	33.36	43.97	54.76	53.23	33.72	41.39	46.15	51.14	54.97	45.85	56.89	52.01	56.35
+LMH-L	31.42	45.23	56.57	56.10	32.19	39.96	45.37	54.39	57.37	46.51	64.01	47.12	62.95
+LMH-V	31.77	44.35	55.62	54.96	33.12	40.74	46.17	53.80	56.87	46.38	64.67	40.69	64.51
+SSL	31.41	43.97	54.74	53.81	32.45	40.41	45.53	52.89	55.42	45.62	64.81	57.59	63.73
BAN	33.75	46.64	58.36	57.11	34.56	42.45	47.92	56.26	59.77	48.53	66.32	39.73	65.56
LXMERT	36.46	51.95	64.17	63.22	37.69	46.40	53.54	62.46	67.44	53.70	72.21	47.19	71.01

Table 2: Comparison of our benchmark and VQA-CP v2. The results are computed over four seeds.

et al., 2020) uses an auxiliary task to balance the training data; **LXMERT** (Tan and Bansal, 2019) is a representative BERT-like pre-trained model. To cover more shortcuts, we develop two variants of LMH, i.e., **LMH-L** and **LMH-V**. The variants aim to overcome the dependency on the biases in language-branch-only (similar to RUBi and LPF) and visual-branch-only data, respectively, while that of LMH in question type. Considering **issue 2**, we evaluate models selected by IID val set on VQA-VS, and evaluate models selected by OOD test set on VQA-CP v2 due to the absence of the val set. More baseline and experimental details can be seen in **App. C**.

#### 5.2 Main Results

Comparison of VQA-VS and VQA-CP v2. VQA-CP v2 is similar to the QT OOD test set of our benchmark because they both use the question types as shortcut-specific concepts to shift the distribution. From Tab. 2, we find that the performance of models lags dramatically on the QT OOD test set compared with that on the VQA-CP v2, while their IID performance on both datasets is similar. This shows that our OOD configurations are more difficult than that of the VQA-CP v2. Especially, LMH, LMH-L and SSL outperform their backbone UpDn significantly on VQA-CP v2, but they do not work on our OOD test sets. This is because their remarkable performance on VQA-CP v2 relies on the known construction of VQA-CP v2's OOD splits (issue 1) which is not applicable to VQA-VS. Besides, SSL even fails to improve UpDn on VQA-VS, which is because that SSL benefits from using OOD test set for model selection (issue 2, as shown in Tab. 4).

**Performance on VQA-VS.** Due to the settlement of **issue 3**, the metric (i.e., the difference between IID and OOD accuracy) is suitable for our benchmark. From Tab. 2, we find that the accuracy of

models on IID test set outperforms that on all OOD test sets with a large margin ( $6.46 \sim 31.82$ ). This shows that all of the nine shortcuts are learned by models from the training data and implies that language prior is not the only shortcut. Besides, LMH and its variants fail to generalize to all OOD test sets simultaneously. LMH outperforms its backbone UpDn on QT and KO sets while LMH-L outperforms UpDn on the OOD sets involved with keyword concepts, e.g., KW, KWP and so on. By contrast, LMH-V fails to work on any of the OOD test sets (including visual-based ones) on VQA-VS and VQA-CP v2. This is because that the LMH-V captures the visual biases from visual features directly. Such shortcuts are different from the shortcuts of the annotated object types. To sum up, the ensemble-based methods are fragile and relying on careful designs of the biased feature, which is a shortcut-eliminated solution.

Better cross-modality representations contribute to overcoming varying shortcuts. Existing debiasing methods trigger a trade-off between overcoming language priors and answering questions, i.e., improving OOD performance with an IID performance drop (right parts of Tab. 2 and 3). This is because they are designed carefully for using the known OOD construction, which hurts the cross-modality representations. Recent researchers are inspired by VQA-CP v2 to work in such direction which is against the true robustness. On VQA-VS, as expected, LXMERT outperforms other base models with an impressive margin, because it is pre-trained from large-scale cross-modal data and thus can encode the texts and images into much better representations. It even performs better than the UpDn-based debiasing models on all OOD test sets of VQA-VS. Interestingly, we witness the opposite results on VQA-CP v2. This can be explained by the fact that, on VQA-VS, such dataset-specific methods relying on the known shortcut types no

		VQA	VQA-	VQA		
	QT	KW	mean	IID	CP v2	v2
S-MRL	27.33	39.80	42.65	62.03	37.23	63.08
+RUBi	21.79	36.32	38.73	59.09	48.08	61.10
UpDn	32.43	45.1	46.80	65.20	41.57	65.32
+LPF-5	28.51	41.82	43.31	54.72	55.67	53.84
+LPF-1	29.92	43.07	45.03	62.73	52.07	62.76
+LMH	33.36	43.97	45.85	56.89	52.01	56.35

Table 3: Performance of SoTA debiasing methods.

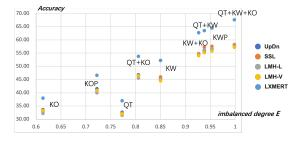


Figure 6: The relations between the imbalanced degree of training data for each shortcut and the performance (over four seeds) on the corresponding OOD test set.

longer have advantages, because the common rules under multiple shortcuts are hard to be extracted.

Preventing from learning the frequent samples may hurt the reasoning ability. The SoTA debiasing methods prevent models from learning the frequent samples that contain the language biases. As shown in Tab. 3, it is unexpected for them to have a remarkable decline over their backbones on our IID and OOD test sets (even on QT and KW shortcut) as they are designed for overcoming the language biases. For further analysis, we evaluate two LPF models with different gammas, LPF-1 and LPF-5. Gamma is a hyper-parameter that controls how much to prevent learning from the frequent samples (refer to their performance on VQA-CP v2 and VQA v2). As expected, the IID performance of LPF-5 lags behind LPF-1 on VQA-VS. However, LPF-5 also underperforms LPF-1 on our OOD test sets, though LPF-5 performs better than LPF-1 on VQA-CP v2. This indicates that reducing the learning from frequent samples is a dataset-specific solution to VQA-CP v2 and hurts the true reasoning ability and robustness.

### 5.3 Exploration on Shortcut Learning

**Positive Correlation between Imbalanced Degree and OOD testing difficulty.** We measure the imbalanced degrees of the training data for var-

strategy	a	b	c
UpDn	47.08	46.96	46.80
+SSL	<b>47.32</b> <sup>+0.24</sup>	$47.22^{+0.26}$	$45.62^{-1.18}$
LXMERT	53.97	53.88	53.88
mean	49.46	49.35	48.76

Table 4: The results of three model selection strategies on our OOD sets over four seeds. **a/b/c** represent using OOD test/OOD val/IID val sets for model selection.

ious shortcuts as:

$$E_{KW} = \sum_{n=1}^{N_{KW}} \hat{e}(G_{KW}^n) * R_{KW}^n$$
 (8)

where  $R_{KW}^n$  represents the percentage of the samples of  $n_{th}$  group for KW in the entire training data. The lower  $E_{KW}$  is, the more imbalanced will the training data for the shortcut KW be. From Fig. 6, we find that as the training data for a shortcut is more balanced, models perform better on the corresponding OOD test set.

**The Effect of Model Selection Strategies.** From Tab. 4, we find that the OOD performance always reaches the best when using the OOD test set for model selection, which is a subtle form of adaptive overfitting (Teney et al., 2020b). The model selected by OOD val sets<sup>9</sup> nearly catches up with ones selected by OOD test sets, because it also violates the criterion that the OOD distribution should be unknown until the evaluation.

By contrast, the models selected by IID set perform relatively poorer. Especially, only the use of OOD test/val set for model selection, can SSL outperform its backbone model UpDn on OOD test set. This shows SSL is not so robust and confirms the inflated performance of SSL comes from the adaptive overfitting.

**The Effect of Increasing Proportion Shortcut Samples.** We regard the samples in head splits as the shortcut samples because they dominate the model training. The metrics acc-tail and acchead Kervadec et al. (2021), i.e., the accuracy on the tail (OOD) split and the head splits, are suitable for VQA-VS and are used for better quantitative analysing how the shortcut samples affect the model performance. For each shortcut, we blend the head (shortcut) samples with tail samples, and change the proportion of shortcut sam-

<sup>&</sup>lt;sup>9</sup>The OOD val sets are built by splitting the original val set following Sec. 3.4.

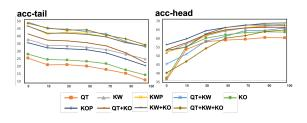


Figure 7: The **acc-tail** and **acc-head** of UpDn which is trained with varying proportions of the corresponding shortcut samples.

ples while keeping the total number of training sets unchanged.

From Fig. 7, we find that acc-tail of all shortcuts drops substantially with the increase of shortcut samples for training, which shows that a high proportion of shortcut samples in training limits the model's OOD ability. By contrast, the acc-head of model improves rapidly, and tends to be stable when only 30% of training data are shortcut samples (70 % tail samples), which shows the shortcut information is more easily to learn and learning from the tail samples is also helpful to answer the shortcut samples correctly.

### 6 Conclusion

To solve the single-shortcut problem and three issues in the use of current OOD benchmark VQA-CP v2, we construct and publish a new OOD benchmark VQA-VS including nine OOD test sets corresponding to varying shortcuts. Compared with VQA-CP v2, VQA-VS can provide a more reliable and comprehensive testbed for the reasoning ability of debiasing methods. Based on VQA-VS, we benchmark the recent VQA models to conduct a systematical study on the various shortcuts.

### 7 Limitations

First, as shown in Fig. 5, the varying shortcuts are slightly interdependent. Therefore, when we analyze a particular shortcut, the impact of other shortcuts cannot be completely excluded. Nevertheless, the different emphases of various shortcuts are still helpful for studying shortcut learning. Second, limited by the given image annotations, the visualbased concepts are not rich and specific enough. Third, though the shortcut-specific concepts, determined by the mutual-information methods, have a good quality overall, they still bring non-negligible error compared with the human annotations. Nevertheless, the process moves the varying-shortcut evaluation forwards, which was blocked by expensive and laborious manual annotations.

### Acknowledgments

This work was supported by National Natural Science Foundation of China (No. 61976207, No. 61906187)

### References

- Aishwarya Agrawal, Dhruv Batra, and Devi Parikh. 2016. Analyzing the behavior of visual question answering models. *arXiv preprint arXiv:1606.07356*.
- Aishwarya Agrawal, Dhruv Batra, Devi Parikh, and Aniruddha Kembhavi. 2018. Don't just assume; look and answer: Overcoming priors for visual question answering. In *Proceedings of the IEEE Conference* on Computer Vision and Pattern Recognition, pages 4971–4980.
- Stanislaw Antol, Aishwarya Agrawal, Jiasen Lu, Margaret Mitchell, Dhruv Batra, C Lawrence Zitnick, and Devi Parikh. 2015. Vqa: Visual question answering. In Proceedings of the IEEE international conference on computer vision, pages 2425–2433.
- Martin Arjovsky, Léon Bottou, Ishaan Gulrajani, and David Lopez-Paz. 2019. Invariant risk minimization. *arXiv preprint arXiv:1907.02893*.
- Yonatan Belinkov, Adam Poliak, Stuart M Shieber, Benjamin Van Durme, and Alexander M Rush. 2019. Don't take the premise for granted: Mitigating artifacts in natural language inference. *arXiv preprint arXiv:1907.04380*.
- Steffen Bickel, Michael Brückner, and Tobias Scheffer. 2009. Discriminative learning under covariate shift. *Journal of Machine Learning Research*, 10(9).
- Remi Cadene, Corentin Dancette, Matthieu Cord, Devi Parikh, et al. 2019. Rubi: Reducing unimodal biases for visual question answering. *Advances in neural information processing systems*, 32:841–852.
- Long Chen, Xin Yan, Jun Xiao, Hanwang Zhang, Shiliang Pu, and Yueting Zhuang. 2020. Counterfactual samples synthesizing for robust visual question answering. In *Proceedings of the IEEE/CVF Conference on Computer Vision and Pattern Recognition*, pages 10800–10809.
- Christopher Clark, Mark Yatskar, and Luke Zettlemoyer. 2019. Don't take the easy way out: Ensemble based methods for avoiding known dataset biases. *arXiv* preprint arXiv:1909.03683.
- Alexander D'Amour, Katherine Heller, Dan Moldovan, Ben Adlam, Babak Alipanahi, Alex Beutel, Christina Chen, Jonathan Deaton, Jacob Eisenstein, Matthew D Hoffman, et al. 2020. Underspecification presents challenges for credibility in modern machine learning. arXiv preprint arXiv:2011.03395.

- Corentin Dancette, Remi Cadene, Damien Teney, and Matthieu Cord. 2021. Beyond question-based biases: Assessing multimodal shortcut learning in visual question answering. *arXiv preprint arXiv:2104.03149*.
- Shai Ben David, Tyler Lu, Teresa Luu, and Dávid Pál. 2010. Impossibility theorems for domain adaptation. In Proceedings of the Thirteenth International Conference on Artificial Intelligence and Statistics, pages 129–136. JMLR Workshop and Conference Proceedings.
- Robert Geirhos, Jörn-Henrik Jacobsen, Claudio Michaelis, Richard Zemel, Wieland Brendel, Matthias Bethge, and Felix A Wichmann. 2020. Shortcut learning in deep neural networks. *Nature Machine Intelligence*, 2(11):665–673.
- Tejas Gokhale, Pratyay Banerjee, Chitta Baral, and Yezhou Yang. 2020. Mutant: A training paradigm for out-of-distribution generalization in visual question answering. *arXiv preprint arXiv:2009.08566*.
- Yash Goyal, Tejas Khot, Douglas Summers-Stay, Dhruv Batra, and Devi Parikh. 2017. Making the v in vqa matter: Elevating the role of image understanding in visual question answering. In *Proceedings of the IEEE Conference on Computer Vision and Pattern Recognition*, pages 6904–6913.
- Gabriel Grand and Yonatan Belinkov. 2019. Adversarial regularization for visual question answering: Strengths, shortcomings, and side effects. *arXiv preprint arXiv:1906.08430*.
- Drew A Hudson and Christopher D Manning. 2019. Gqa: A new dataset for real-world visual reasoning and compositional question answering. In *Proceedings of the IEEE/CVF conference on computer vision and pattern recognition*, pages 6700–6709.
- Chenchen Jing, Yuwei Wu, Xiaoxun Zhang, Yunde Jia, and Qi Wu. 2020. Overcoming language priors in vqa via decomposed linguistic representations. In *Proceedings of the AAAI Conference on Artificial Intelligence*, pages 11181–11188.
- Corentin Kervadec, Grigory Antipov, Moez Baccouche, and Christian Wolf. 2021. Roses are red, violets are blue... but should vqa expect them to? In *Proceedings of the IEEE/CVF Conference on Computer Vision and Pattern Recognition*, pages 2776–2785.
- Jin-Hwa Kim, Jaehyun Jun, and Byoung-Tak Zhang. 2018. Bilinear attention networks. *Advances in Neural Information Processing Systems*, 31.
- Zujie Liang, Haifeng Hu, and Jiaying Zhu. 2021. Lpf: A language-prior feedback objective function for debiased visual question answering. arXiv preprint arXiv:2105.14300.
- Zujie Liang, Weitao Jiang, Haifeng Hu, and Jiaying Zhu. 2020. Learning to contrast the counterfactual samples for robust visual question answering. In

Proceedings of the 2020 Conference on Empirical Methods in Natural Language Processing (EMNLP), pages 3285–3292.

- Rabeeh Karimi Mahabadi and James Henderson. 2019. Simple but effective techniques to reduce biases. *arXiv preprint arXiv:1909.06321*, 9.
- Varun Manjunatha, Nirat Saini, and Larry S Davis. 2019. Explicit bias discovery in visual question answering models. In Proceedings of the IEEE/CVF Conference on Computer Vision and Pattern Recognition, pages 9562–9571.
- Yulei Niu, Kaihua Tang, Hanwang Zhang, Zhiwu Lu, Xian-Sheng Hua, and Ji-Rong Wen. 2021. Counterfactual vqa: A cause-effect look at language bias. In Proceedings of the IEEE/CVF Conference on Computer Vision and Pattern Recognition, pages 12700– 12710.
- Jeffrey Pennington, Richard Socher, and Christopher D Manning. 2014. Glove: Global vectors for word representation. In *Proceedings of the 2014 conference on empirical methods in natural language processing (EMNLP)*, pages 1532–1543.
- Oskar Pfungst. 1911. Clever Hans: (the horse of Mr. Von Osten.) a contribution to experimental animal and human psychology. Holt, Rinehart and Winston.
- Sainandan Ramakrishnan, Aishwarya Agrawal, and Stefan Lee. 2018. Overcoming language priors in visual question answering with adversarial regularization. *arXiv preprint arXiv:1810.03649*.
- Shaoqing Ren, Kaiming He, Ross Girshick, and Jian Sun. 2015. Faster r-cnn: Towards real-time object detection with region proposal networks. Advances in neural information processing systems, 28:91–99.
- Bernhard Schölkopf, Dominik Janzing, Jonas Peters, Eleni Sgouritsa, Kun Zhang, and Joris Mooij. 2012. On causal and anticausal learning. *arXiv preprint arXiv:1206.6471*.
- Bernhard Schölkopf, Francesco Locatello, Stefan Bauer, Nan Rosemary Ke, Nal Kalchbrenner, Anirudh Goyal, and Yoshua Bengio. 2021. Towards causal representation learning. *arXiv preprint arXiv:2102.11107*.
- Ramprasaath R Selvaraju, Stefan Lee, Yilin Shen, Hongxia Jin, Shalini Ghosh, Larry Heck, Dhruv Batra, and Devi Parikh. 2019. Taking a hint: Leveraging explanations to make vision and language models more grounded. In *Proceedings of the IEEE/CVF International Conference on Computer Vision*, pages 2591–2600.
- Robik Shrestha, Kushal Kafle, and Christopher Kanan. 2020. A negative case analysis of visual grounding methods for VQA. In *Proceedings of the 58th Annual Meeting of the Association for Computational Linguistics*, pages 8172–8181, Online. Association for Computational Linguistics.

- Qingyi Si, Zheng Lin, Mingyu Zheng, Peng Fu, and Weiping Wang. 2021. Check it again: Progressive visual question answering via visual entailment. *arXiv* preprint arXiv:2106.04605.
- Hao Tan and Mohit Bansal. 2019. Lxmert: Learning cross-modality encoder representations from transformers. *arXiv preprint arXiv:1908.07490*.
- Damien Teney, Ehsan Abbasnejad, and Anton van den Hengel. 2020a. Unshuffling data for improved generalization. *arXiv preprint arXiv:2002.11894*.
- Damien Teney, Kushal Kafle, Robik Shrestha, Ehsan Abbasnejad, Christopher Kanan, and Anton van den Hengel. 2020b. On the value of out-of-distribution testing: An example of goodhart's law. *arXiv* preprint arXiv:2005.09241.
- Antonio Torralba and Alexei A Efros. 2011. Unbiased look at dataset bias. In CVPR 2011, pages 1521– 1528. IEEE.
- Jialin Wu and Raymond Mooney. 2019. Self-critical reasoning for robust visual question answering. Advances in Neural Information Processing Systems, 32:8604–8614.
- Xi Zhu, Zhendong Mao, Chunxiao Liu, Peng Zhang, Bin Wang, and Yongdong Zhang. 2020. Overcoming language priors with self-supervised learning for visual question answering. *arXiv preprint arXiv:2012.11528*.
- George Kingsley Zipf. 2016. Human behavior and the principle of least effort: An introduction to human ecology. Ravenio Books.

### A More Background

#### A.1 Shortcut Learning

Shortcuts are decision rules depending on unintended cues which are easier to be learned (namely "Principle of Least Effort" (Zipf, 2016)) by learning system. Although deep learning models reach superficially successes in different fields, they usually fail under circumstances which are slightly different from training circumstances (Geirhos et al., 2020). This problem seriously blocks the practical landing of methods from the lab to the complex and diverse real-word applications. Shortcut learning also excites a series of mathematical concepts such as anti-causal learning (Schölkopf et al., 2012), the Clever Hans effect (Pfungst, 1911) and et al. (Bickel et al., 2009; Torralba and Efros, 2011). In VOA field, the widely investigated language bias problem is a symptom of the shortcut learning (Geirhos et al., 2020).

### A.2 OOD Benchmarks in VQA

Teney et al. (2020b) point out three important directions of future VQA benchmarks to better evaluate generalization beyond the shortcuts of a certain dataset. First, varying types of distribution shifts should be introduced to the datasets. Second, adopting the multi-dimensional metric is more advantageous to analyze the ability of models than simply using the overall accuracy. Third, counterfactual examples may help to probe the decision boundaries of the causal models. The third point is not suitable for the traditional correlation-based VQA models, which is not our focus.

The recent works (Kervadec et al., 2021; Dancette et al., 2021) mainly take a step further on the second direction. GQA-OOD (Kervadec et al., 2021) argues that the rare samples (which lie on the tail of certain answer distribution) are the OOD samples, and are more suited to evaluate the VQA reasoning ability beyond shortcuts. Accordingly, they propose a new distribution shift fashion to achieve the OOD setting. They collect the rare samples in the original dataset to constitute the tail set (a.k.a. OOD set). Meanwhile, the frequent samples (which lie on the head of the answer distribution) are grouped together as the head set. The model's accuracy on the OOD set and the head set, namely acc-tail and acc-head, can be referred to for better analyzing the extent to which a model relies on reasoning and shortcuts. However, GQA-OOD is created based on the GQA dataset (Hudson and Manning, 2019) of which the questions are generated automatically with a synthetic syntax rather than the natural language. This may lead the models trained from GQA-OOD do not fit the real scene.

Recently, VQA-CE (Dancette et al., 2021) verifies the existence of multi-modality shortcuts in VQA-CP v2, and mines the predictive rules from the co-occurrences of multi-modality elements to simulate the shortcuts. Then VQA-CE collects the samples which are not correctly answered by the rules to build a more difficult subset. The model's accuracy on this subset is used as a new OOD metric for evaluating the model's ability of overcoming shortcuts. However, VQA-CE constructs the distribution shift in a deliberate way of manual selection, which can be viewed as an extreme case of OOD settings and may be contrary to the reality.

Both of above benchmarks fail to make improvements on the first direction, i.e., they did not in-

Methods	Venue	Issue 1	Issue 2	Issue 3
Ensemble-based Methods:				
AdvReg (Ramakrishnan et al., 2018)	NeurIPS	×	×	×
GRL (Grand and Belinkov, 2019)	NAACL	* * * * *	~	× × × ×
DecompLR (Jing et al., 2020)	AAAI	×	×	×
RUBi (Cadene et al., 2019)	NeurIPS	×	×	×
LMH (Clark et al., 2019)	EMNLP	×	×	
CF-VQA (Niu et al., 2021)	CVPR	×	×	×
LPF (Liang et al., 2021)	SIGIR	×	×	×
Data-augmentation Methods:				
SSL (Zhu et al., 2020)	IJCAI	X	×	×
CSS+LMH (Chen et al., 2020)	CVPR	×	×	×
MUTANT (Gokhale et al., 2020)	EMNLP	×	×	X X X
CSS+LMH+CL (Liang et al., 2020)	EMNLP	×	×	×
Other Methods:				
GVQA (Belinkov et al., 2019)	CVPR	X	×	×
HINT (Selvaraju et al., 2019)	ICCV	~	×	×
SCR (Wu and Mooney, 2019)	NeurIPS	~	×	X
Unshuffling (Teney et al., 2020a)	ICCV	×	~	~
SAR+LMH (Si et al., 2021)	ACL	×	×	×

Table 5: Collection of the VQA debiasing methods and their issues.  $\checkmark$  denotes the method suffer from the issues while  $\checkmark$  indicates the opposite.

troduce varying types of distribution shifts relating to different shortcuts. GQA-OOD only considers the shortcut based on the question-related concepts, and VQA-CE only considers the shortcut based on the cross-modal elements. Compared with these benchmarks, we introduce varying shortcuts to VQA-VS motivated by the first direction, and we also follow (Kervadec et al., 2021) to use the metric of acc-head and acc-tail to better analyze the models' abilities under multiple OOD settings. Therefore, VQA-VS integrates the advantages of both directions and makes the first systematic exploration on multiple shortcuts in VQA.

#### A.3 Debiasing Methods Suffering from Issues

As VQA-CP v2 has become a widely-used OOD benchmark in VQA community, increasing researchers tend to design debiasing methods specifc to this benchmark of which the use suffers from three problematical issues (Teney et al., 2020b). We build up a collection of the effective debiasing methods designed for VQA-CP v2 and list their main issues, as shown in Tab. 5. The existing methods for VQA-CP v2 contain ensemble-based methods, data-augmentation methods and other methods.

In VQA-CP v2, the answer distributions under the sampe question type are almost inverse between training and test (**issue 1**). This known construction of the OOD split can be easily exploited by varying debiasing methods. They often directly output the inverting answers of the frequent training answers. For example, they answer mostly "yes" when "no" is the frequent training answer under the same question type. To achieve this, ensemble-based methods (Ramakrishnan et al., 2018; Grand and Belinkov, 2019; Belinkov et al., 2019; Cadene et al., 2019; Clark et al., 2019; Mahabadi and Henderson, 2019; Niu et al., 2021; Liang et al., 2021) are designed carefully to prevent models from learning the frequent training samples. They usually apply a biased model to capture the frequent samples for the specific QT shortcut, which is known or simulated in advance. Data-augmentation methods (Zhu et al., 2020; Liang et al., 2020; Chen et al., 2020; Gokhale et al., 2020) balance the answers' distribution of training data. That is, they explicitly change the known construction of the distribution shifts in VQA-CP v2 and benefit a lot. Some of the other methods (Shrestha et al., 2020; Selvaraju et al., 2019; Wu and Mooney, 2019) use a regularization scheme or task to restrains models from fitting well the training set (even performing poor on training set).

Moreover, to overcome the known shortcut (from question type to answer), many existing methods (Si et al., 2021; Clark et al., 2019; Jing et al., 2020; Gokhale et al., 2020) for VQA-CP v2 purposely use the annotation of question type to make dataset-specific designs (**issue 1**). Therefore, it would be difficult for such methods to work when the shortcuts are unknown or multiple. To avoid being cheated by them, our benchmark constructs varying types of distribution shifts based on different shortcuts so that the dataset-specific methods can not generalize to all OOD test sets simultaneously (Fig. 1(a)).

As VQA-CP v2 has no official validation set, nearly all methods directly use the test set for model selection (**issue 2**). To compare with the IID performance, existing methods extend the experiments on VQA v2. Due to the splits of VQA-CP v2 and VQA v2 (refer to **App. A.4**), related works have to retrain the models for IID performance on VQA v2 (**issue 3**).

### A.4 Splits of VQA-CP v2 and VQA v2

VQA v2 contains training set, validation set and test set. However, the test set is not released to the public, and most related works directly use the accuracy of the validation set to represent the IID performance. To develop robust VQA, VQA-CP v2 is constructed by re-splitting the VQA v2 **training** and **validation** sets into new **training** and **test** sets

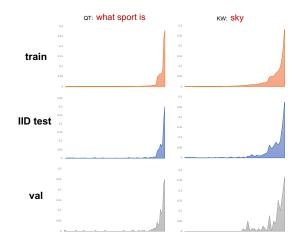


Figure 8: The answers' distributions of the training, val and IID test sets under the QT group "what sport is" and KW group "sky". Train, val and IID test share the same abscissa, which represents the sorted answer list according to the number of training samples. The ordinate represents the proportion of samples under the given group.

where a distribution shift is introduced. VQA-CP v2 has been the most wisely-used benchmark for assessing the ability to overcome shortcut. Nevertheless, it contains no validation set which can be used for model selecting, thus the **issue 2** occurred. Moreover, the training set of VQA-CP v2 intersects with the validation sets of VQA v2, therefore we have to retrain the models on the VQA v2 to evaluate IID performance (**issue 3**).

### B More Details of the Proposed Benchmark

### B.1 Visualization of IID Val/Test Distribution

For each group (e.g., the KW group "key"), we sort the answers in training set according to the number of their corresponding samples, and apply the sorted answer list as the shared abscissa of train, IID test and val distributions. As shown in Fig. 8, the answers of validation and test sets under the same group basically follow the same distribution as the training set. Note that the fluctuation in the val distributions is sharp, because the number of samples in val set is relatively small.

### B.2 More Examples with Shortcut-specific Concepts

As shown in Fig. 9, we can find that: 1) the selected KW and KO concepts always contain the important information from the question and image, e.g., the key word "kitchen" and the key object

	shortcut types	shortcut-specific concepts		
Who is holding the skateboard?	QT	who is		
	кw	skateboard		
	KWP	skateboard + holding		
	QT+KW	who is + skateboard		
	ко	skateboard		
	КОР	skateboard + person		
	QT+KO	who is+ skateboard		
	KW+KO	skateboard + skateboard		
	QT+KW+KO	who is + skateboard + skateboard		
Are the window blinds open or closed?	·			
	QT	are the		
	ĸw	closed		
	KWP	closed + open		
(d)	QT+KW	are the + closed		
	ко	bed		
	КОР	bed + laptop		
	QT+KO	are the + bed		
	KW+KO	closed + bed		
	QT+KW+KO	are the + closed + bed		
Is there a fire in the kitchen?				
	QT	is there		
	кw	kitchen		
	KWP	kitchen + fire		
(e)	QT+KW	is there + kitchen		
	ко	sink		
	КОР	sink + person		
	QT+KO	is there+ sink		
	KW+KO	kitchen + sink		
	QT+KW+KO	is there + kitchen + fire		

Figure 9: More examples which are labeled with nine shortcut-specific concepts.

"sink" in Fig. 9 (e). This attests the effectiveness of the mutual-information based method for selecting KW and KO concepts. 2) The language-based concepts and visual-based concepts have different emphases. As shown in Fig. 9 (d), the KWP concept "closed+open" is more abstract and the KOP concept "bed+laptop" is concrete. This shows the necessity of considering multiple-shortcut concepts.

### B.3 Selection of KO/KOP/QT+KO-specific Concepts

**KO**: All objects (81 kinds of objects in total) appear in the images are provided in the VQA v2 annotation. Similar to the procedure of determining the KW concept, we compute the mutual information of the answer a and each object  $o \in v$  in the image as:

$$MI(o,a) = \log \frac{f(o,a)}{f(o) * f(a)/K}$$
(9)

Then, we select the object with the highest value of mutual information as the KO concept. We can always pick out the most conspicuous object in a image (as shown in Fig. 3 and Fig. 9).

**KOP**: We put two objects with the top two mutual information in a image together in a sequence to represent the KOP concept for the given sample.

**QT+KO**: Similar with the QT+KW, we combine the QT concept and the KO concept of each sample as its QT+KO concept. As shown in Fig. 3 (a) and (b), in practice, the model relying on the QT+KO shortcut would output wrong answers for the two

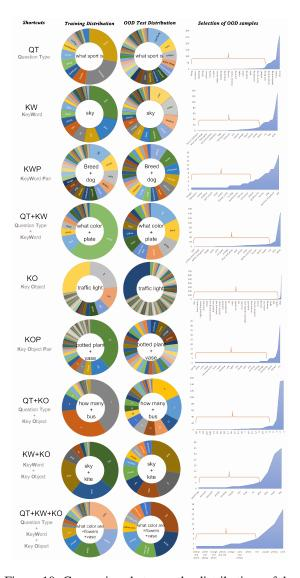


Figure 10: Comparison between the distributions of the training set and the OOD test set for each shortcut (left). The visualization of the process of selecting the OOD samples (right). The abscissa represents (sorted) different answers, and the ordinate represents the number of samples with the same answer.

given samples, because the QT+KO concepts of these samples conflict with the intentions of the questions.

## B.4 Imbalance Nature of Datasets for Shortcut Learning in VQA

Existing researches of shortcut learning in VQA focus on the context of imbalanced nature of dataset (Kervadec et al., 2021), because shortcuts are formed by the frequent co-occurrence between the concepts and the answers. In the process of looking the imbalanced groups for the shortcut-specific concepts, one natural question is about the existence of the imbalanced groups. Since the rare/OOD samples only exist in the imbalanced groups, we can always construct the OOD test set if there are imbalanced groups. In the extreme case where all the groups are balanced for a hypothetical shortcut, we consider this shortcut does not exist in the dataset and there is also no need to construct the corresponding OOD test set. In this paper, we successfully select the imbalanced groups for the proposed nine shortcuts.

### **B.5** Visualization of OOD Test Distributions

As shown in Fig. 10, for each shortcut, the answers' distributions under the same concept of the training and the OOD test set are different significantly. The right part of Fig. 10 shows the process of selecting OOD samples, and we can always select the tail samples out from different distributions with an appropriate proportion. That is when the answer distribution is more imbalanced (e.g., KO distribution), the tail part we select is longer and vice versa (e.g., KWP distribution).

# C More Details of Baselines And Experimental Settings

LMH (Clark et al., 2019) is a classic ensemblebased method and it is widely used as an essential component by many data-augmentation SoTAs (Si et al., 2021; Chen et al., 2020; Liang et al., 2020). This method uses a biased model to capture the dependency on question type biases. The samples which can be answer correctly by the biased model are assigned less importance during training. In practice, LMH directly uses the answers' frequency under each question type as the prediction of the biased model. For the variants LMH-L and LMH-V, we train a same-architecture model with the language-branch-only and visual-branch-only data respectively and use them offline as the biased models.

The data-augmentation SoTAs, (Chen et al., 2020; Gokhale et al., 2020) massively increase the training data. For example, Mutant (Gokhale et al., 2020) generates and labels new samples by semantic image mutations automatically. They have not been discussed in the paper, because they explicitly change training distributions, which goes against the original intention of our benchmark. Different from them, SSL (Zhu et al., 2020) utilizes the mismatched image-text pair to balance data without labeling new VQA samples. Therefore, we choose SSL as a representative of data-augmentation meth-

ods to conduct experiments.

For a fair comparison, we apply the same way of data processing for all baselines, and employ the codes<sup>10</sup> released by their papers. Following existing works, we trim or padded all questions to 14 words, and encode each image into 36 2048dimensional feature embeddings extracted by the Faster R-CNN (Ren et al., 2015) for 36 objects. We initialize the question word with the Glove (Pennington et al., 2014) embedding for UpDn, BAN, LMH and SSL. For the exploration on shortcut learning (Sec. 5.3), when conducting experiments to investigate the impact of various factors, we directly report the results of the models selected by OOD test sets to eliminate the interference of model selection. In the practice of model selection, we evaluate the average accuracy of all OOD test/OOD val/IID val sets of the model saved after each epoch during training, and we select the model with the top performance on OOD test/OOD val/IID val sets to evaluate on test sets.

<sup>&</sup>lt;sup>10</sup>LMH:github.com/chrisc36/debias RUBi:https://github.com/cdancette/rubi.bootstrap.pytorch LPF:https://github.com/jokieleung/LPF-VQA SSL:https://github.com/CrossmodalGroup/SSL-VQA LXMERT:https://huggingface.co/unc-nlp/lxmert-baseuncased