Causal Discovery Inspired Unsupervised Domain Adaptation for Emotion-Cause Pair Extraction

Yuncheng Hua $^{\heartsuit}$ *, Yujin Huang $^{\heartsuit}$ *, Shuo Huang $^{\heartsuit}$, Tao Feng $^{\heartsuit}$, Lizhen Qu $^{\heartsuit\dagger}$, Chris Bain $^{\clubsuit}$, Richard Bassed $^{\diamondsuit}$, Gholamreza Haffari $^{\heartsuit}$

☼ Department of Data Science & AI, Monash University, Australia
 ♣ Department of Human Centred Computing, Monash University, Australia
 ⋄ Victorian Institute of Forensic Medicine, Melbourne, Australia
 ⟨devin.hua, yujin.huang, shuo.huang1, tao.feng⟩@monash.edu,
 ⟨lizhen.qu, chris.a.bain, gholamreza.haffari⟩@monash.edu,
 Richard.Bassed@vifm.org

Abstract

This paper tackles the task of emotion-cause pair extraction in the unsupervised domain adaptation setting. The problem is challenging as the distributions of the events causing emotions in target domains are dramatically different than those in source domains, despite the distributions of emotional expressions between domains are overlapped. Inspired by causal discovery, we propose a novel deep latent model in the variational autoencoder (VAE) framework, which not only captures the underlying latent structures of data but also utilizes the easily transferable knowledge of emotions as the bridge to link the distributions of events in different domains. To facilitate knowledge transfer across domains, we also propose a novel variational posterior regularization technique to disentangle the latent representations of emotions from those of events in order to mitigate the damage caused by the spurious correlations related to the events in source domains. Through extensive experiments, we demonstrate that our model outperforms the strongest baseline by approximately 11.05% on a Chinese benchmark and 2.45% on a English benchmark in terms of weighted-average F1 score. We have released our source code and the generated dataset publicly at: https://github.com/ tk1363704/CAREL-VAE.

1 Introduction

Emotion-cause pair extraction (ECPE) aims to extract emotions and the events causing such emotions mentioned in a document (Xia and Ding, 2019). The task has potential applications in a number of areas, such as affective computing, market analysis, and intelligent agents for customer support. However, there are only a small number of labeled training corpora available in a




Figure 1: An illustrative example of the UDA-ECPE task. Orange and green highlights respectively denote emotion and cause clauses.

handful of domains. As shown in Fig. 1, in order to deploy ECPE models to target domains, where there are only unlabeled data, we focus on the unsupervised domain adaptation (UDA) for ECPE, coined UDA-ECPE, which is not explored before.

Multi-class or multi-label classification dominates in conventional UDA tasks. UDA-ECPE is more challenging because the events causing the same emotion are barely the same across domains, despite the knowledge of emotional expressions is easier to transfer across domains using the UDA methods (Zad et al., 2021). For example, the reason for "I feel so happy today" can be "I have received a grant from the government" in the society domain and "I found that the stock I bought went up" in the finance domain. There are usually no explicit keywords such as "because" showing their causal relations. However, current UDA methods assume that there are small discrepancies between source and target distributions (Zhao et al., 2019; Kumar et al., 2020). We show in Sec. 4.2 that

^{*}Equal contribution.

[†]Corresponding author.

the state-of-the-art (SOTA) UDA methods indeed have limited capabilities to improve the performance of the SOTA ECPE models.

It is a common practice to project texts into latent representations for improving language understanding (Wang et al., 2019). Existing techniques disentangle different types of latent representations by applying regularization terms to enforce independence between the corresponding random variables (Cheng et al., 2020). However, the independence assumption contradicts the fact that emotions and the events causing them are statically dependent. Furthermore, Large Language Models (LLMs), as a powerful general-purpose natural language processing tool, should be wellsuited for the UDA-ECPE task. However, in many related studies (Gao et al., 2019; Zecevic et al., 2023; Kıcıman et al., 2023; Romanou et al., 2023; Jacovi et al., 2023; Gao et al., 2023; Jin et al., 2024; Feng et al., 2024), researchers have found that LLMs are not particularly effective at solving causal discovery tasks.

To tackle the above challenges, we take the transferable knowledge of emotional expressions as the bridge between a source domain and a target domain. In a single domain, we identify causal relations between emotions and domain-specific events, which can be viewed as a causal discovery problem between the corresponding random variables. In the VAE framework (Kingma and Welling, 2013), we propose a novel model, coined CAREL-VAE, to map inputs texts into latent emotion representations and latent event representations and detect their causal relations. Herein, we propose a novel variational posterior regularizer to disentangle those representations by maximizing the divergences between the posteriors without assuming independence. In a target domain, we improve the self-training algorithm (Chen et al., 2011) for discovering domain-specific causal relations, referred to as CD-SELFTRAIN. Instead of incrementally updating a training set, we improve the original algorithm by producing a new pseudo-labeled training set in each epoch. As a result, our method outperforms the SOTA ECPE models trained with the SOTA UDA methods by a wide margin.

To sum up, our contributions are the following:

 We propose a *novel* causal discovery inspired UDA method, coined CD-SELFTRAIN, and a *new* model, coined CAREL-VAE, for the ECPE task in the unexplored UDA setting.

- We propose a novel disentanglement regularization term on variational Posteriors so that
 it does not enforce independence between
 emotions and the events causing them.
- Our approach achieves superior performance in terms of weighted-average F1 over the strongest baseline by approximately 11.05% on a Chinese benchmark and 2.45% on a English benchmark. Even if that baseline is trained with the SOTA UDA method, our method still achieves the best.

2 Challenges in UDA-ECPE

The task ECPE is concerned with recognizing causal relations between the events causing emotions and the corresponding emotional expressions mentioned in a document. All prior studies on the ECPE task employ a (deep) learning-based classifier to detect mentions of causal relations based on an input text. They often choose an input text that mentions an event and an emotional expression. Then those classifiers determine whether the event causes the emotional expression by investigating if i) the event and the emotional expression are correlated and ii) there is a linguistic pattern indicating their relation is causal, e.g. using a key phrase "leads to".

Formally, given an input text x, we extract an event embedding z^c and an emotion embedding z^e , which are the values sampled from the corresponding latent random variable vectors \mathbf{Z}^c and \mathbf{Z}^e . In a source domain, a model learns a distribution $\sum_{\mathbf{Z}^c,\mathbf{Z}^e} p(Y|\mathbf{Z}^c,\mathbf{Z}^e,x)p(\mathbf{Z}^c,\mathbf{Z}^e|x)$, where Y denotes a binary random variable indicating if there is a causal relation between \mathbf{Z}^c and \mathbf{Z}^e . The key challenge is that both $p(Y|\mathbf{Z}^c, \mathbf{Z}^e, \boldsymbol{x})$ and $p(\mathbf{Z}^c, \mathbf{Z}^e | \boldsymbol{x})$ are significantly different in target domains. Although prior studies show that $p(\mathbf{Z}^e|\mathbf{x})$ can be easily transferred from source domains to target domains (Wang et al., 2022), the correlations between \mathbf{Z}^c and \mathbf{Z}^e are almost not transferable, because $p(\mathbf{Z}^c)$ are dramatically different between domains. Therefore, when adapting a model trained in a source domain to a target domain, the model needs to forget the correlations between emotions and events from the source domain, followed by learning new correlations in the target domain.

To provide an intuitive understanding of the

above challenges in the UDA setting, we visualize the clause embeddings, namely $p(\mathbf{Z}^c)$, for ground-truth emotion and emotion causes respectively on CH-ECPE and EN-ECPE, and compare them with the sentence embeddings for a widely used domain adaptation corpus Amazon Reviews (Blitzer et al., 2007) using t-SNE. As the original CH-ECPE are not partitioned based on domains, we manually assign each data point in the corpus with the corresponding domain label. Further details are provided in Sec. 4.1.

As shown in Figure 2, the data points of Chinese emotion clauses from various CH-ECPE's domains are strongly overlapped, the domain divergences are far smaller than those of the embeddings of the emotion causes. It is thus challenging for existing UDA methods, which work only in the cases that the distribution shift from a source domain to a target domain is small, as illustrated in Fig.2a (Zhao et al., 2019; Kumar et al., 2020).

In addition, we employ two different datasets as different domains for English. The English corpora similar tendency can be found in A.1. As shown in Fig.4, regardless if a clause mentions an emotion or an emotion cause, there is a very clear boundary between the two domains. Their domain differences are largely caused by the differences between the two datasets.

3 Methodology

The UDA-ECPE task is concerned with identifying causal relations between mentions of events and emotional expressions in target domains, which do not have labeled data. In the source domain, there is a set of labeled documents $\mathcal{D}^s =$ $\{(\mathbf{X}_{1}^{s}, \mathcal{R}_{1}^{s}), (\mathbf{X}_{2}^{s}, \mathcal{R}_{2}^{s}), ..., (\mathbf{X}_{n}^{s}, \mathcal{R}_{n}^{s})\}$. Each document \mathbf{X}_k^s consists of a sequence of clauses $(x_1, x_2, ..., x_d)$ and is annotated with a set of labeled emotion-cause pairs $\mathcal{R}_k^s = \{(y_{ij}^r, y_i^c, y_i^e)\}_{i,j}$, where y_{ij}^r is a binary label indicating if x_i is an event mention causing an emotion expressed in x_j, y_i^c denotes whether x_i is an event or not, and $y_i^e \in \mathcal{Y}^e$ denotes the category of the emotion. In this work, we consider the widely used six basic emotion categories: happiness, sadness, fear, disgust, anger, and surprise. Then the task is to identify a set of such causal relations and emotion categories $\mathcal{R}_k^t = \{(y_{ij}^r, y_j^e)\}_{i,j}$ from each unlabeled document k in target domains. In contrast, the prior studies (Xia and Ding, 2019) assume the training and test distributions are identical and emotional expressions are not categorized. Hence, our setting is more difficult and practical by considering emotion categories and distribution discrepancies between domains.

CAREL-VAE Overview. Denoted by \mathbf{Z}^e and \mathbf{Z}^c the latent random variable vectors for emotion and event respectively, we adopt the VAE framework to learn the latent distribution $p(y_{ij}^r, y^e, y^c, \mathbf{X}_{ij}, \mathbf{Z}^e, \mathbf{Z}^c)$ for a pair of clauses $\mathbf{X}_{ij} = (\boldsymbol{x}_i, \boldsymbol{x}_j)$, which is factorized into

$$\underbrace{p(y_{ij}^r|\mathbf{Z}^e,\mathbf{Z}^c)p(y^e|\mathbf{Z}^e)p(y^c|\mathbf{Z}^c)}_{\text{task-specific}}\underbrace{p(\mathbf{X}_{ij}^r|\mathbf{Z}^e,\mathbf{Z}^c)p(\mathbf{Z}^e)p(\mathbf{Z}^c)}_{\text{task-specific}}$$

In addition to the standard components of VAE, such as the decoder $p(\mathbf{X}_{ij}|\mathbf{Z}^e,\mathbf{Z}^c)$, we include task-specific predictors: an emotion classifier $p(y^e|\mathbf{Z}^e)$, an emotion-cause relation classifier $p(y^r_{ij}|\mathbf{Z}^e,\mathbf{Z}^c)$, and an event predictor $p(y^c|\mathbf{Z}^c)$.

To approximate the true distribution, we consider a factorized variational distribution $q(\mathbf{Z}^e, \mathbf{Z}^c | \mathbf{X}_{ij}) = q(\mathbf{Z}^e | \mathbf{X}_{ij})q(\mathbf{Z}^c | \mathbf{X}_{ij})$, which correspond to an emotion encoder and an event encoder respectively. Then the variational lower bound (ELBO) takes the following form:

$$\mathbb{E}_{q(\mathbf{Z}^e, \mathbf{Z}^c | \mathbf{X}_{ij})} \log \left[p(\mathbf{X}_{ij} | \mathbf{Z}^e, \mathbf{Z}^c) p(y_{ij}^r | \mathbf{Z}^e, \mathbf{Z}^c) \right]$$

$$p(y^e | \mathbf{Z}^e) p(y^c | \mathbf{Z}^c) - \mathbb{D}_{\mathrm{KL}} (q(\mathbf{Z}^e | \mathbf{X}_{ij} || p(\mathbf{Z}^e))$$

$$- \mathbb{D}_{\mathrm{KL}} (q(\mathbf{Z}^c | \mathbf{X}_{ij} || p(\mathbf{Z}^c))$$

Disentanglement. In target domains, it is not desirable that the latent representation of an emotion is mixed with event information, which makes transfer of the knowledge about emotions across domains difficult, because events in target domains are not directly related to those in source domains. Therefore, we need to disentangle latent emotion representations from latent event representations for improving compositional generalization (Russin et al., 2019) without making the independence assumption.

In light of the above analysis, we propose a variational posterior regularization technique. The key idea is to regularize the model in the way that the dense regions of $q(\mathbf{Z}^e|\mathbf{X}_{ij})$ associate with only emotions, while those of $q(\mathbf{Z}^e|\mathbf{X}_{ij})$ associate with only events. The classifiers for $p(y^e|\mathbf{Z}^e)$ and $p(y^e|\mathbf{Z}^e)$ are in general smooth such that they consistently predict only one label in a dense region. If there is little overlap between the dense regions of $q(\mathbf{Z}^e|\mathbf{X}_{ij})$ and those of $q(\mathbf{Z}^e|\mathbf{X}_{ij})$, a dense region from either distribution is expected to associated with either an emotion category or a type of events estimated by one of the classifiers, under the maximum likelihood principle. In

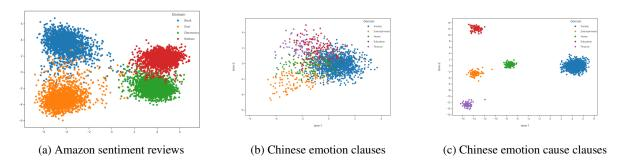


Figure 2: The t-SNE visualizations of the sentence embeddings from Amazon Reviews multi-domain sentiment corpus and the clause embeddings from the Chinese UDA-ECPE corpora.

another word, we only need to add a regularizer to minimize the overlap between $q(\mathbf{Z}^e|\mathbf{X}_{ij})$ and $q(\mathbf{Z}^c|\mathbf{X}_{ij})$ such that their divergence is high.

In theory, the corresponding divergence measures $\mathbb{D}_{\mathrm{KL}}(q(\mathbf{Z}^e|\mathbf{X}_{ij})\|q(\mathbf{Z}^c|\mathbf{X}_{ij}))$ should not assume absolute continuity (Royden and Fitzpatrick, 1988), which requires that $q(Z_i^e|\mathbf{X}_{ij})>0$ for every $q(Z_i^c|\mathbf{X}_{ij})>0$, vice versa. In reality, a random variable Z_i^e may have high probability in the region where a Z_j^c has zero probability. To tackle this, we choose Bhattacharyya distance (Bhattacharyya, 1946) and maximum mean discrepancy (MMD) (Gretton et al., 2012) respectively as a regularizer. Each of them has its own strength. More details are covered in Sec. 3.2.

3.1 Model Details

CAREL-VAE Model. As illustrated in Fig. 3, our model is composed of an inference module, a text generator, task-specific predictors and priors.

Inference Module. The inference module consists of a pre-trained BERT (Devlin et al., 2018) encoder, an emotion encoder and an event predictor. Given a pair of clauses (x_i, x_j) , we construct inputs following the common practice that inserts an [SEP] token between the two clauses and prepends the sequence with a [CLS] token. We take the hidden representation h of [CLS] as the output of the BERT encoder.

To distinguish the representation of the event and emotion variables, we employ two adapters to produce different embedding respectively. We initialize two vectors \mathbf{a}_e and \mathbf{a}_c for emotion and event respectively, and treat them as the queries while view \mathbf{h} as key and value. We therefore synthesize the new emotion and event representations \mathbf{h}_e and \mathbf{h}_c by computing the sparsemax attention while using \mathbf{a}_e and \mathbf{a}_c as queries respectively (Martins and Astudillo, 2016).

The variational distribution $q(\mathbf{Z}^e, \mathbf{Z}^c | \mathbf{X}_{ij})$ are realized as simple factorized Gaussians, which correpond to an emotion encoder $q(\mathbf{Z}^e | \mathbf{h}_e)$ and an event predictor $q(\mathbf{Z}^c | \mathbf{h}_c)$ on top of the hidden representations \mathbf{h}_e and \mathbf{h}_c respectively. Each encoder is implemented as a multilayer perceptrons (MLPs) after applying the reparameterization trick.

$$\mu^{e}, \log \sigma^{e} = \text{MLP}(h_{e}; \theta_{e})$$

$$\mu^{c}, \log \sigma^{c} = \text{MLP}(h_{c}; \theta_{c})$$

$$z^{e} = \mu^{e} + \sigma^{e} \odot \epsilon, \epsilon \sim \mathcal{N}(\mathbf{0}, \mathbf{I})$$

$$z^{c} = \mu^{c} + \sigma^{c} \odot \epsilon, \epsilon \sim \mathcal{N}(\mathbf{0}, \mathbf{I})$$
(1)

where θ_e and θ_c are the parameters of the emotion and event encoders respectively, μ^e , σ^e and μ^c , σ^c denote the means and standard deviations of the corresponding Gaussian distributions, ϵ denotes independent Gaussian noises, z^e and z^c denote the respective values of \mathbf{Z}^e and \mathbf{Z}^c .

Text Generator. For $p(\mathbf{X}_{ij}|\mathbf{Z}^e,\mathbf{Z}^c)$, we considers a lightweight solution that only reconstructs a bag-of-words (BoW) representation from latent representations, which is significantly faster than a conventional sequence decoder.

$$p(\boldsymbol{x}^{\mathrm{BoW}}|\boldsymbol{z}^{e},\boldsymbol{z}^{c}) = \sigma(\boldsymbol{W}^{\mathrm{dec}}[\boldsymbol{z}^{e},\boldsymbol{z}^{c}] + \boldsymbol{b}^{\mathrm{dec}})$$
 (2)

where $\theta_{\text{dec}} = [\boldsymbol{W}^{\text{dec}}; \boldsymbol{b}^{\text{dec}}]$ denotes the parameters of the decoder, $\sigma(\cdot)$ is the sigmoid function, and $\boldsymbol{x}^{\text{BoW}}$ is the BoW representation of \mathbf{X}_{ij} .

Priors. For both $p(\mathbf{Z}^e)$ and $p(\mathbf{Z}^c)$, we follow the common practice to use $\mathcal{N}(\mathbf{0}, \mathbf{I})$ as their priors.

Task-Specific Predictors. For each predictor, we apply a linear layer to its inputs, followed by a softmax layer if it is a multi-class classification problem, otherwise a sigmoid layer for a binary classification problem.

Emotion Extraction Model. We can apply any emotion extraction model to obtain clauses con-

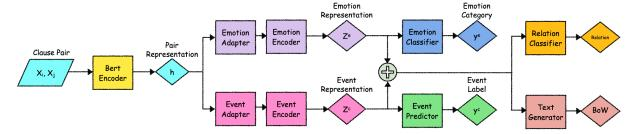


Figure 3: The architecture of our model CAREL-VAE.

taining emotional expressions. In this work, we extend the emotion classification model in (Xia and Ding, 2019) by replacing its encoder with BERT encoder and its binary classification layer with a softmax layer.

3.2 Model Training

3.2.1 Source Domain Training

CAREL-VAE Model. Given a set of documents, each of which is annotated with a set $\mathcal{R}_k^s = \{(y_{ij}^r, y_i^c, y_j^e)\}_{i,j}$ for positive examples, we obtain negative examples of relations by randomly sampling clause pairs that are not part of \mathcal{R}_k^s . In particular, for each emotion clause in \mathcal{R}^s , we pair it with a randomly picked non-cause clause in the document, resulting in the same number of negative samples. The training loss $\mathcal{L} = \mathcal{L}^{\text{ELBO}} + \lambda \Omega$, including the loss $\mathcal{L}^{\text{ELBO}}$ derived from the ELBO and the variational posterior regularizer Ω adjusted by the hyperparameter λ .

Similar to prior works, the loss $\mathcal{L}^{\text{ELBO}}$ includes the cross-entropy losses from the text decoder and the task-specific predictors, as well as two regularization terms from the two KL divergences, each of which takes the form of $\|\boldsymbol{z}\|^2 - \log \boldsymbol{\sigma}$.

To motivate the regularizer Ω , we start Bhattacharyya distance, with which meaangle between two sures the probabil- $(\sqrt{p_a(z_0)},...,\sqrt{p_a(z_n)})$ ity vectors $(\sqrt{p_b(z_0)},...,\sqrt{p_b(z_n)})$ over n data points. Unlike KL divergence, Bhattacharyya distance yields a positive value regardless the probability at a data point is zero or not, if the distance is not zero. For Gaussians, which are the cases for the variational posteriors, it has a closed form

$$\mathbb{D}_{\rm bh} = \frac{1}{8} (\boldsymbol{\mu}^e - \boldsymbol{\mu}^c)^{\rm T} \boldsymbol{\Sigma}^{-1} (\boldsymbol{\mu}^e - \boldsymbol{\mu}^c) + \frac{1}{2} \ln \left(\frac{\det \boldsymbol{\Sigma}}{\prod \sigma^e \prod \sigma^c} \right) \quad (3)$$

where $\Sigma = \frac{(\sigma^e + \sigma^c)^2}{2} \mathbf{I}$ and the determinant $\det \Sigma = \frac{\prod ((\sigma^e)^2 + (\sigma^c)^2)}{2}$. The left term is essentially an unnormalized multivariate Gaussian.

The corresponding regularizer $\Omega^b = -\mathbb{D}_{bh}$, which maximizes this distance, would drive the two Gaussians far away from each other.

The above regularizer only maximizes the distance between two types of latent representations from the same clause pair. Intuitively, it would be useful to also push z_i^e of an instance i away from the z_j^c of the other instances. For efficiency, we only apply such regularizations between instances in a batch, which ends up a regularizer $\Omega^{\rm bb}$ that maximizes Bhattacharyya distance between any pair of (z_i^e, z_i^c) in a batch.

Following the same idea, we also exploit maximum mean discrepancy (MMD) (Gretton et al., 2012), which is a kernel-based divergence measure not requiring absolute continuity, for maximizing divergences across instances batchwise.

$$\Omega^{\text{MMD}} = -\|\phi(z^e) - \phi(z^c)\|_{\mathcal{H}}^2,$$

$$z^e \sim \mathbf{Z}^e, z^c \sim \mathbf{Z}^c$$
(4)

where ϕ is a mapping function that projects both z^e and z^c into a reproducing kernel Hilbert space denoted by \mathcal{H} . In this work, we mainly adopt this regularizer in experiments due to its superior performance over the other two. More in-depth discussion about the design of $Omega^{MMD}$ can be found in Appendix A.1.

Emotion Extraction Model. Provided a set of clauses annotated with emotion categories or None, we train the emotion extraction model as a seven-way classification problem, following the maximum likelihood principle.

3.2.2 Adaptation to Target Domains

We transfer first the emotion extraction model to a target domain, followed by our model. The emotion extraction model is fine tuned by the self-training algorithm (Chen et al., 2011) on an unlabeled corpus in a target domain. The parameters of our model are fine tuned by using our method CD-SELFTRAIN on the same corpora. Given an un-

labeled corpus, both self-training algorithms start with applying the model to predict the most likely labels for each input text. The predictions are used to construct a training set to fine tune the model with the same loss $\mathcal L$ as the source domain training in one epoch. Then the algorithms construct a new training set or update the training set with new examples by using the current model and repeats the process till the convergence criteria are met. Our algorithm CD-SELFTRAIN differs from the current one in terms of the way to construct training datasets.

Relation Prediction. Given a set of documents \mathcal{D}_u in a target domain, each of which contains at least one clause annotated with emotion pseudolabels, we pair each emotion clause with the remaining clauses to create clause pairs for relation identification. When constructing a training set with pseudo-labels in each iteration, we select a pair with the highest probability in a document as a positive sample and randomly choose a clause pair from the remaining as a negative sample. Deep models with a high width tend to memorize training examples to reduce training errors (van den Burg and Williams, 2021), which could hurt the model performance by not improving its generalization capability. Thus, we construct a training set from scratch each time instead of updating the training set from the previous iteration. The training procedure terminates when a maximal number of iterations is reached.

Emotion Extraction. For emotion extraction, we apply the self-training algorithm (Chen et al., 2011) to train the model in a target domain. It starts with an empty training set \mathcal{D}_t and a set of unlabeled documents \mathcal{D}_u . In each iteration, if a document in \mathcal{D}_u contains at least one pseudo-labeled emotion clauses with their confidences above a pre-defined threshold, we add it to the training set \mathcal{D}_t for the next iteration. In each of such documents, we keep only the pseudo-labeled emotion clause with the highest probability, the remaining clauses are considered as non-emotion ones.

4 Experiments

4.1 Experimental Setup

Datasets. Since there is no corpus for ECPE in the UDA setting, we divide CH-ECPE into multiple domains. Given the fact that the documents in CH-ECPE are Chinese news articles sampled from the THUCNews dataset (Li and Sun, 2007),

we employ the topic classifier THUCTC (Sun et al., 2016) trained on the THUCNews dataset to categorize CH-ECPE into 14 subsets based on topics and choose the largest five as the final domains (e.g. home, society and finance, etc.). To further improve the purity of classification, based on THUCTC's classification results, we conduct manual inspection and labeling to complete the domain classification of CH-ECPE. Also, in the English language setting, we view EN-ECPE and Recognizing Emotion Cause in CONversations (RECCON) (Poria et al., 2021) - an English dataset specifically designed for identifying the causes of emotions within conversations, as the two source-target domains. Table 4 (in A.3) summarizes the statistics of each corpus.

Metrics. For each target domain in each corpus, we evaluate models for emotion extraction and relation identification respectively in terms of precision, recall and F1-score. A prediction is correct if there is a correct causal relation and the emotion category is correct.

Baselines. To make a fair comparison, we adapt the three existing ECPE models RankCP, UTOS, UECA-Prompt (all employ BERT as the backbone model) for emotion extraction (EE) and ECPE. In addition, since the universal prompt-based method for ECA tasks (UECA-Prompt) (Zheng et al., 2022) is designed to solve the different Emotion cause analysis (ECA) tasks in an unified framework, we thus only integrate three UDA approaches on the two ECPE models (RankCP (Wei et al., 2020) and UTOS (Cheng et al., 2021)) in the ECPE task to further demonstrate the effectiveness of our model. The introduction of baseline method and implementation detail please refer to A.3.

4.2 Results and Analysis

Overall Comparisons. Table 1 (the ECPE and EE tasks on the Chinese dataset) and Table 2 (the ECPE and EE tasks on the English dataset) report the results of our models and the baselines on the ECPE task, as well as the EE subtask. For more detailed metrics on , i.e., precision (P) and recall (R) on Chinese dataset, please refer to Table 5 in the Appendix section. In Table 1 and 2, the "Weighted Average ECPE" metric is the most important indicator of the model's cross-domain ECPE capability.

To dispel the doubt that our model outperforms the baselines only because they are de-

M - J - 1	EE (%)	ECPE (%)	EE (%)	ECPE (%)	EE (%)	ECPE (%)	EE (%) ECPE (%)	EE (%)	ECPE (%)	
Model	F1	F1	F1	F1	F1	F1	F1	F1	F1	F1
(a) S: Society	Society → Home		Society → Finance		Society → Education		Society → Entertainment		Weighted Average	
RankCP	23.44	13.80	19.41	9.17	28.73	20.27	29.51	14.75	23.49	13.65
RankCP+Ada-TSA	19.77	12.86	16.61	7.42	22.41	12.78	25.21	6.72	19.65	11.41
RankCP+DANN	94.72	66.67	88.96	52.58	87.21	54.42	83.05	40.00	92.03	60.93
RankCP+MEDM	21.55	13.39	22.00	10.46	26.78	14.63	15.38	6.84	22.04	12.63
UTOS	62.73	47.40	64.97	49.31	59.17	43.27	39.47	26.32	61.77	46.39
UTOS+Ada-TSA	19.77	12.86	16.61	7.42	22.41	12.78	25.21	6.72	19.65	11.41
UTOS+DANN	71.10	46.86	74.69	48.36	68.89	50.71	58.14	34.88	71.04	47.16
UTOS+MEDM	54.16	20.31	26.15	1.21	46.01	26.11	48.42	15.49	46.82	16.70
UECA-Prompt	75.12	55.69	70.38	56.30	79.17	54.97	72.22	51.56	74.48	55.55
Ours	78.85	64.60	83.88	78.87	83.33	76.88	81.90	82.24	80.63	71.35
(b) S: Home	Home → Society		Home → Finance		$Home \rightarrow Education$		Home → Enterta	Weighted Average		
RankCP	87.67	55.84	90.10	55.08	87.46	56.58	86.73	45.07	81.85	51.31
RankCP+Ada-TSA	17.75	8.84	22.15	8.75	20.06	11.36	24.39	6.50	18.01	8.40
RankCP+DANN	32.87	29.74	27.08	15.91	35.79	19.84	29.75	14.88	29.49	22.73
RankCP+MEDM	16.34	7.20	7.54	2.14	23.50	9.09	25.42	6.78	14.55	5.81
UTOS	64.79	51.16	70.28	48.82	65.08	49.41	46.15	30.77	60.57	45.89
UTOS+Ada-TSA	17.75	8.84	22.15	8.75	20.06	11.36	24.39	6.50	18.01	8.40
UTOS+DANN	73.41	52.25	71.64	50.63	68.38	48.55	57.47	27.59	66.45	46.63
UTOS+MEDM	44.67	9.61	24.11	1.16	45.64	10.63	48.70	13.04	37.31	7.37
UECA-Prompt	80.57	64.68	80.07	60.53	78.24	66.07	75.23	58.18	69.10	59.04
Ours	82.80	71.79	83.22	79.54	81.46	82.10	81.13	82.57	76.72	70.09

Table 1: Experimental results of our models and baselines utilizing F1 score (F1) as metrics on the ECPE and EE tasks on the Chinese dataset. Emotion Extraction is denoted by EE while ECPE refers to Emotion-Cause Pair Extraction. S refers to source domain.

	EN-ECPE	\rightarrow RECCON	RECCON	\rightarrow EN-ECPE	Weighted Average		
Model	EE F1 (%)	ECPE $F1$ (%)	EE F1 (%)	ECPE $F1$ (%)	EE F1 (%)	ECPE $F1$ (%)	
RankCP	39.86	23.28	52.96	28.26	47.87	26.32	
RankCP+Ada-TSA	22.67	12.13	19.73	11.79	20.87	11.92	
RankCP+DANN	26.40	14.87	32.17	17.87	29.93	16.7	
RankCP+MEDM	21.79	4.69	30.15	8.65	26.90	7.11	
UTOS	33.96	27.83	24.13	18.48	27.95	22.12	
UTOS+Ada-TSA	23.73	11.21	19.13	11.73	20.92	11.53	
UTOS+DANN	15.29	3.36	13.91	3.71	14.44	3.57	
UTOS+MEDM	30.11	1.55	18.09	3.75	22.76	2.89	
UECA-Prompt	0.63	15.76	1.63	18.48	1.24	17.42	
Ours	29.57	28.94	21.58	28.66	24.69	28.77	

Table 2: Experimental results of our models and the baseline models on the English ECPE and EE tasks.

veloped in the supervised setting, we apply the SOTA UDA methods Ada-TS (Zhang et al., 2021), DANN (Ganin et al., 2016) and MEDM (Wu et al., 2021) to the two baselines RankCP and UTOS on the UDA-ECPE task. MEDM is a minimalentropy UDA approach that introduces diversity maximization to regulate entropy minimization for seeking a close-to-ideal domain adaptation. Ada-TSA is a recently proposed adapter-based UDA approach in which the newly-added adapters can capture transferable features between source and target domains by using the domain-fusion scheme. DANN is a widely adopted adversarialbased UDA approach that learns domain invariant representations through a domain discriminator. It can be found that after applying the UDA framework, RankCP and UTOS significantly improved their performance and became comparable with

the SOTA prompt-based model UECA-Prompt.

However, though we employ UDA (for RankCP and UTOS) while leverage the powerful ability of the Large Language Model (LLM) (for UECA-Prompt) to enhance the baseline models, the baseline models still perform worse than our proposed model. On CH-ECPE, our model outperforms the RankCP+DANN by 10.42% when treating society as the source domain, and UECA-Prompt by 11.05% with home as the source domain in terms of weighted average F1. On EN-ECPE, our model is better than the supervised learning model RankCP by 2.45%. Also, we can observe that our models get the best ECPE results in almost all of the domains except the $Society \rightarrow Home$ setting, indicating the generalization ability of the proposed approach. It is worth mentioning that our model performs the best even it does not always achieve the best performance on the EE subtask.

Note that there is a significant performance gap between the Chinese and English benchmarks. The cause of this gap mainly due to the distribution bias problem where the five domains used for testing in the Chinese benchmark are extracted from the same corpus, i.e., CH-ECPE, however the two domains under the English setting derive from the two different datasets RECCON and EN-ECPE. Therefore, compared with the Chinese domains, the two English domains share less knowledge between each other, making the model hard to transfer from one domain to another.

To sum up, for the Weighted Average ECPE metric, which is the most important indicator of the model's cross-domain ECPE capability, RankCP and UTOS, even when using domain adaptation techniques (MEDM, ada-TSA, and DANN), performed lower than our model on both Chinese and English datasets. This demonstrates that our method can effectively enable the model to learn cross-domain ECPE capabilities, and prove the strengths of our model in terms of identifying new causal relations between events and emotions in new domains.

Ablation Study. To analyze the influence that different module might exert on the proposed approach, we conduct the ablation study. The second row (named 'Original') in Table 3 refers to the result that our model could get when it is equipped with all the techniques presented in this work.

To study the effect of the regularizer Ω (see Sec. 3.2.2) for disentangled representation learning, we remove the Ω^{MMD} during model training, as well as compare it with the other types of regularizers, including two independence measures Hilbert-Schmidt independence criterion (Gretton et al., 2005, (HSIC) and Variation of Information (Cheng et al., 2020, (VI). From Table 3 we can see that there is at least a 2.38% drop in terms of F1 on CH-ECPE when the regularizer Ω^{MMD} is removed. Adding HSIC does more harm than gain, and VI brings almost no benefits to the model. It is also not useful to only apply the regularizer Ω^b , which maximizes Bhattacharyya distance between the variational posteriors $q(\mathbf{Z}^e|\mathbf{X}_{ij})$ and $q(\mathbf{Z}^c|\mathbf{X}_{uv})$ from the same clause pair. However, the regularizer works when we maximize Bhattacharyya distance between two variational posteriors from all possible instance pairs in a batch. Similarly, the MMD-based regularizer Ω^{MMD} works also because it maximizes the MMD distance across instances.

Also, we remove Emotion and Event adapters and use the unified pair representation as the input for both the emotion and event encoders. By doing this we lost performance for all domains, as the Table 3 shows. It is proved that using the different vectors to represent the emotion / event variables is a better solution. In addition, we also conduct experiments on investigating the efficacy of self-training and regularizer, detailed in A.4.

5 Related Work

Emotion-Cause Pair Extraction. ECPE is a new task that aims to extract all potential emotions and corresponding causes in a unannotated document. The pioneer (Xia and Ding, 2019) proposes a two-step approach that first extracts emotion and cause clauses separately. Wei et al. (2020) propose a joint neural approach that applies graph attention to model the interrelations between clauses and rank ECPE. Zheng et al. (2022) first introduce prompt learning method into the ECPE task by decomposing the ECPE task into multiple sub-tasks and design prompts for each the sub-task.

Our model is different from existing works in two main aspects. Firstly, we tackle ECPE in the UDA setting, which is more difficult and practical as it allows distribution discrepancies between different domains. Secondly, we solve UDA-ECPE from a causal perspective and design a causal disentanglement mechanism to approximate emotion and cause random variables, enabling causal discovery to identify causal relations between them and consequently retrieve positive pairs.

Unsupervised Domain Adaptation. Domain adaptation addresses domain shift, allowing a pretrained model to generalize from a source to a target domain. It falls into two types: supervised and unsupervised(examples of both types can be found in A.5).

Our work focuses on unsupervised domain adaptation (UDA), specifically extracting cross-domain emotion-cause pairs from labeled source domains to unlabeled target domains. Unlike prior studies (Miller, 2019; Du et al., 2020; Zou et al., 2021; Karouzos et al., 2021; Zhang et al., 2021) on binary sentiment classification, we tackle non-binary variables (emotion and cause) that are causally linked. This is the first known attempt to discover causal relations in UDA.

	Society \rightarrow Entertainment ECPE (%)			Society \rightarrow Home ECPE (%)			Society → Education ECPE (%)			Society → Finance ECPE (%)		
Model												
	P	R	F1	P	R	F1	P	R	F1	P	R	F1
Original	84.62	80.00	82.24	58.59	71.98	64.60	74.30	79.64	76.88	75.96	82.01	78.87
w/o MMD	69.63	74.02	71.76	49.77	48.70	49.23	65.54	69.78	67.60	68.65	58.63	63.30
w/o HSIC	59.87	73.23	65.88	40.51	51.76	45.66	61.73	73.38	67.05	64.23	61.57	62.88
w/o VI	63.51	74.02	68.36	45.97	52.52	49.09	60.24	71.94	65.57	69.12	60.59	64.61
w/o Ω^b	61.66	61.42	61.54	39.50	55.57	46.58	62.91	76.26	68.94	60.31	67.45	63.71
w/o Ω^{bb}	76.52	79.53	77.99	54.80	52.52	53.64	66.55	71.49	68.95	83.10	69.41	75.71
w/o Ω^{MMD}	78.12	78.74	78.43	64.30	57.86	60.95	69.14	80.58	74.42	86.39	68.43	76.49
w/o Adapter	86.67	75.00	80.44	59.05	71.16	64.54	75.88	74.44	75.15	75.74	79.93	77.78
w/o Self-training	45.24	34.55	39.18	18.63	66.00	29.06	25.62	61.68	36.20	27.19	51.56	35.60
with Gold Emotions	89.83	96.36	92.98	78.32	89.80	83.67	90.48	91.02	90.75	74.16	91.35	81.86

Table 3: Experimental results of our models with different settings for the ECPE task on CH-ECPE.

Disentangled Representation Learning. The aim of disentangled representation learning (DRL) is to learn factorized representations that reveal the semantically meaningful factors hidden in the observed data (Bengio et al., 2013; Higgins et al., 2018). Mainstream DRL approaches in NLP (John et al., 2019; Cheng et al., 2020; Vishnubhotla et al., 2021) learn such representations by adopting variational autoencoders (Kingma and Welling, 2013, VAE), which achieve disentanglement via the Kullback-Leibler (Kullback and Leibler, 1951, KL) divergence minimization between the posterior of the latent factors and a standard multivariate normal prior. Additionally, a deep VAE model with innovative disentanglement priors, named VAEDPRIOR, is proposed for task-specific natural language generation in zero-shot or few-shot scenarios (Li et al., 2022).

Can LLMs well solve the causal discovery tasks? Despite their advanced linguistic capabilities and technological breakthroughs, LLMs struggle with causal inference in situations where the variable names and textual expressions in queries differ from those in their training data (Zecevic et al., 2023; Jin et al., 2024). The ability of LLMs to conduct causal discovery remains a subject of debate. For instance, researchers demonstrate that in specialized domains such as medicine and climate science, LLMs can accurately determine pairwise causal relationships, achieving accuracies as high as 97%, albeit this success often depends on carefully tailored prompts (K1c1man et al., 2023). However, in other real-world domains, smaller, specialized models consistently outperform GPT-3 and GPT-4 in event causality identification (ECI) tasks—those that pinpoint cause/effect spans in text descriptions (Gao et al., 2019). These smaller and specialized models also

greatly surpass LLMs in binary pairwise causality inference (Romanou et al., 2023).

Given their training on vast quantities of natural language texts, LLMs are proficient at recognizing causal event pairs but falter with noncausal relationships, which raises concerns about their tendency to memorize rather than generalize event knowledge (Romanou et al., 2023; Jacovi et al., 2023; Feng et al., 2024). Specifically, Chat-GPT has a serious hallucination on causal reasoning, making it an inadequate causal reasoner (Gao et al., 2023).

In summary, empirical research indicates that LLMs still exhibit deficiencies in causal discovery tasks, and there is ongoing debate about their effectiveness in handling causal discovery and reasoning. Consequently, we did not use LLMs as baseline models for comparison in this work. However, future research will include rigorous experiments and comparisons to assess LLMs' performance in causal discovery tasks.

6 Conclusion

We propose a novel causal discovery inspired VAE model and a customized self-training algorithm for the UDA-ECPE task. Herein, we propose to disentangle the latent representations of emotions from those of events by a novel variational posterior regularization technique that does not enforce independence between the corresponding latent random variables. This work also sheds the light on the connections between the task of causal relation identification in the NLP community and the causal discovery theory, paves the way for theoretically grounded approaches to comprehensively analyzing causal structures in texts.

Limitations

A potential limitation of this work is that, due to resource and time constraints, we only used the ECPE classification model based on Bert, which matches our model's architecture, as the baseline model. We did not compare it with the latest large language models (LLMs). Recent studies indicate that LLMs are not particularly effective at solving causal discovery tasks. Therefore, in the future, we plan to include the following LLM-based baseline models: zero-shot learning-based LLM (encapsulating the ECPE task in a task instruction prompt to obtain answers from the LLM), fewshot learning-based LLM (selecting a few ECPE examples as in-context learning demonstrations), and SFT-based LLM (fine-tuning the LLM using the ECPE dataset as task instruction). In future work, we will compare the method proposed in this paper with LLM-based methods to empirically explore whether LLM models can be effectively applied to causal discovery tasks.

Ethics Statement

This research involves the development of a model for emotion-cause pair extraction in an unsupervised domain adaptation setting, which carries certain ethical considerations.

First, our model relies on datasets that may contain biases inherent in the language, emotional expressions, or cultural differences, which could inadvertently lead to biased outputs. We have taken precautions to manually mitigate these biases by employing human annotators. However, we acknowledge that some biases may still remain.

Additionally, the use of causal discovery methods must be carefully considered, as incorrect identification of causal relationships could lead to misguided conclusions in real-world applications.

Also, we have released the source code and dataset, and we urge future researchers and practitioners to use the code responsibly, respecting data privacy and avoiding any misuse that could lead to negative social impacts.

Furthermore, we employed human annotators to improve the quality of our training and test datasets. We ensured that all annotators were informed about the purpose of the data annotation and that their work was conducted under fair labor practices, including appropriate compensation and voluntary participation.

Acknowledgments

This work is partly supported by the ARC Future Fellowship FT190100039. This material is based on research sponsored by DARPA under agreement number HR001122C0029 (CCU Program). The U.S. Government is authorized to reproduce and distribute reprints for Governmental purposes notwithstanding any copyright notation thereon.

References

- Yoshua Bengio, Aaron Courville, and Pascal Vincent. 2013. Representation learning: A review and new perspectives. *IEEE transactions on pattern analysis and machine intelligence*, 35(8):1798–1828.
- Anil Bhattacharyya. 1946. On a measure of divergence between two multinomial populations. *Sankhyā: the indian journal of statistics*, pages 401–406.
- John Blitzer, Mark Dredze, and Fernando Pereira. 2007. Biographies, bollywood, boom-boxes and blenders: Domain adaptation for sentiment classification. In *Proceedings of the 45th annual meeting of the association of computational linguistics*, pages 440–447.
- Minmin Chen, Kilian Q Weinberger, and John Blitzer. 2011. Co-training for domain adaptation. *Advances in neural information processing systems*, 24.
- Pengyu Cheng, Martin Renqiang Min, Dinghan Shen, Christopher Malon, Yizhe Zhang, Yitong Li, and Lawrence Carin. 2020. Improving disentangled text representation learning with information-theoretic guidance. In *Proceedings of the 58th Annual Meeting of the Association for Computational Linguistics*, pages 7530–7541.
- Zifeng Cheng, Zhiwei Jiang, Yafeng Yin, Na Li, and Qing Gu. 2021. A unified target-oriented sequence-to-sequence model for emotion-cause pair extraction. *IEEE/ACM Transactions on Audio, Speech, and Language Processing*, 29:2779–2791.
- Hal Daumé III. 2007. Frustratingly easy domain adaptation. In *Proceedings of the 45th Annual Meeting of the Association of Computational Linguistics*, pages 256–263.
- Jacob Devlin, Ming-Wei Chang, Kenton Lee, and Kristina Toutanova. 2018. Bert: Pre-training of deep bidirectional transformers for language understanding. arXiv preprint arXiv:1810.04805.
- Chunning Du, Haifeng Sun, Jingyu Wang, Qi, and Jianxin Liao. 2020. Adversarial and domain-aware bert for cross-domain sentiment analysis. In *Proceedings of the 58th annual meeting of the Association for Computational Linguistics*, pages 4019–4028.
- Tao Feng, Lizhen Qu, Niket Tandon, Zhuang Li, Xiaoxi Kang, and Gholamreza Haffari. 2024. From pre-training corpora to large language models: What factors influence LLM performance in causal discovery tasks? *CoRR*, abs/2407.19638.
- Yaroslav Ganin, Evgeniya Ustinova, Hana Ajakan, Pascal Germain, Hugo Larochelle, François Laviolette, Mario Marchand, and Victor Lempitsky. 2016. Domain-adversarial training of neural networks. *The journal of machine learning research*, 17(1):2096–2030.

- Jinglong Gao, Xiao Ding, Bing Qin, and Ting Liu. 2023. Is chatgpt a good causal reasoner? A comprehensive evaluation. In *Findings of the Association for Computational Linguistics: EMNLP 2023, Singapore, December 6-10, 2023*, pages 11111–11126. Association for Computational Linguistics.
- Lei Gao, Prafulla Kumar Choubey, and Ruihong Huang. 2019. Modeling document-level causal structures for event causal relation identification. In Proceedings of the 2019 Conference of the North American Chapter of the Association for Computational Linguistics: Human Language Technologies, NAACL-HLT 2019, Minneapolis, MN, USA, June 2-7, 2019, Volume 1 (Long and Short Papers), pages 1808–1817. Association for Computational Linguistics.
- Xavier Glorot, Antoine Bordes, and Yoshua Bengio. 2011. Domain adaptation for large-scale sentiment classification: A deep learning approach. In *ICML*.
- Arthur Gretton, Karsten M Borgwardt, Malte J Rasch, Bernhard Schölkopf, and Alexander Smola. 2012. A kernel two-sample test. *The Journal of Machine Learning Research*, 13(1):723–773.
- Arthur Gretton, Olivier Bousquet, Alex Smola, and Bernhard Schölkopf. 2005. Measuring statistical dependence with hilbert-schmidt norms. In *International conference on algorithmic learning theory*, pages 63–77. Springer.
- Irina Higgins, David Amos, David Pfau, Sebastien Racaniere, Loic Matthey, Danilo Rezende, and Alexander Lerchner. 2018. Towards a definition of disentangled representations. *arXiv preprint arXiv:1812.02230*.
- Alon Jacovi, Avi Caciularu, Omer Goldman, and Yoav Goldberg. 2023. Stop uploading test data in plain text: Practical strategies for mitigating data contamination by evaluation benchmarks. In *Proceedings of the 2023 Conference on Empirical Methods in Natural Language Processing, EMNLP 2023, Singapore, December 6-10, 2023*, pages 5075–5084. Association for Computational Linguistics.
- Zhijing Jin, Jiarui Liu, Zhiheng Lyu, Spencer Poff, Mrinmaya Sachan, Rada Mihalcea, Mona T. Diab, and Bernhard Schölkopf. 2024. Can large language models infer causation from correlation? In *The Twelfth International Conference on Learning Representations, ICLR 2024, Vienna, Austria, May 7-11, 2024*. OpenReview.net.
- Vineet John, Lili Mou, Hareesh Bahuleyan, and Olga Vechtomova. 2019. Disentangled representation learning for non-parallel text style transfer. In *Proceedings of the 57th Annual Meeting of the Association for Computational Linguistics*, pages 424–434.

- Constantinos Karouzos, Georgios Paraskevopoulos, and Alexandros Potamianos. 2021. Udalm: Unsupervised domain adaptation through language modeling. In *Proceedings of the 2021 Conference of the North American Chapter of the Association for Computational Linguistics: Human Language Technologies*, pages 2579–2590.
- Emre Kıcıman, Robert Ness, Amit Sharma, and Chenhao Tan. 2023. Causal reasoning and large language models: Opening a new frontier for causality. *arXiv* preprint arXiv:2305.00050.
- Diederik P Kingma and Max Welling. 2013. Autoencoding variational bayes. *arXiv preprint arXiv:1312.6114*.
- Solomon Kullback and Richard A Leibler. 1951. On information and sufficiency. *The annals of mathematical statistics*, 22(1):79–86.
- Ananya Kumar, Tengyu Ma, and Percy Liang. 2020. Understanding self-training for gradual domain adaptation. In *International Conference on Machine Learning*, pages 5468–5479. PMLR.
- Jingyang Li and Maosong Sun. 2007. Scalable term selection for text categorization. In *Proceedings* of the 2007 Joint Conference on Empirical Methods in Natural Language Processing and Computational Natural Language Learning (EMNLP-CoNLL), pages 774–782.
- Zhuang Li, Lizhen Qu, Qiongkai Xu, Tongtong Wu, Tianyang Zhan, and Gholamreza Haffari. 2022. Variational autoencoder with disentanglement priors for low-resource task-specific natural language generation. In *Proceedings of the 2022 Conference on Empirical Methods in Natural Language Processing*, pages 10335–10356.
- André F. T. Martins and Ramón Fernandez Astudillo. 2016. From softmax to sparsemax: A sparse model of attention and multi-label classification. In *Proceedings of the 33nd International Conference on Machine Learning, ICML 2016, New York City, NY, USA, June 19-24, 2016*, volume 48 of *JMLR Workshop and Conference Proceedings*, pages 1614–1623. JMLR.org.
- Timothy Miller. 2019. Simplified neural unsupervised domain adaptation. In *Proceedings of the conference*. Association for Computational Linguistics. North American Chapter. Meeting, volume 2019, page 414. NIH Public Access.
- Barbara Plank. 2011. *Domain adaptation for parsing*. Citeseer.
- Soujanya Poria, Navonil Majumder, Devamanyu Hazarika, Deepanway Ghosal, Rishabh Bhardwaj, Samson Yu Bai Jian, Pengfei Hong, Romila Ghosh, Abhinaba Roy, Niyati Chhaya, Alexander F. Gelbukh, and Rada Mihalcea. 2021. Recognizing emotion cause in conversations. *Cogn. Comput.*, 13(5):1317–1332.

- Alan Ramponi and Barbara Plank. 2020. Neural unsupervised domain adaptation in nlp—a survey. In *Proceedings of the 28th International Conference on Computational Linguistics*, pages 6838–6855.
- Angelika Romanou, Syrielle Montariol, Debjit Paul, Léo Laugier, Karl Aberer, and Antoine Bosselut. 2023. CRAB: assessing the strength of causal relationships between real-world events. In *Proceedings of the 2023 Conference on Empirical Methods in Natural Language Processing, EMNLP 2023, Singapore, December 6-10, 2023*, pages 15198–15216. Association for Computational Linguistics.
- Halsey Lawrence Royden and Patrick Fitzpatrick. 1988. *Real analysis*, volume 32. Macmillan New York.
- Jake Russin, Jason Jo, Randall C O'Reilly, and Yoshua Bengio. 2019. Compositional generalization in a deep seq2seq model by separating syntax and semantics. arXiv preprint arXiv:1904.09708.
- Maosong Sun, Jingyang Li, Zhipeng Guo, Z Yu, Y Zheng, X Si, and Z Liu. 2016. Thucto: an efficient chinese text classifier. *GitHub Repository*.
- Gerrit van den Burg and Chris Williams. 2021. On memorization in probabilistic deep generative models. *Advances in Neural Information Processing Systems*, 34:27916–27928.
- Krishnapriya Vishnubhotla, Graeme Hirst, and Frank Rudzicz. 2021. An evaluation of disentangled representation learning for texts. In *Findings of the Association for Computational Linguistics: ACL-IJCNLP 2021*, pages 1939–1951.
- Alex Wang, Yada Pruksachatkun, Nikita Nangia, Amanpreet Singh, Julian Michael, Felix Hill, Omer Levy, and Samuel Bowman. 2019. Superglue: A stickier benchmark for general-purpose language understanding systems. Advances in neural information processing systems, 32.
- Yufei Wang, Haoliang Li, Hao Cheng, Bihan Wen, Lap-Pui Chau, and Alex C. Kot. 2022. Variational disentanglement for domain generalization. *Trans. Mach. Learn. Res.*, 2022.
- Penghui Wei, Jiahao Zhao, and Wenji Mao. 2020. Effective inter-clause modeling for end-to-end emotion-cause pair extraction. In *Proceedings of the 58th Annual Meeting of the Association for Computational Linguistics*, pages 3171–3181.
- Xiaofu Wu, Suofei Zhang, Quan Zhou, Zhen Yang, Chunming Zhao, and Longin Jan Latecki. 2021. Entropy minimization versus diversity maximization for domain adaptation. *IEEE Transactions on Neural Networks and Learning Systems*.
- Rui Xia and Zixiang Ding. 2019. Emotion-cause pair extraction: A new task to emotion analysis in texts. *arXiv preprint arXiv:1906.01267*.

- Samira Zad, Maryam Heidari, H James Jr, and Ozlem Uzuner. 2021. Emotion detection of textual data: An interdisciplinary survey. In 2021 IEEE World AI IoT Congress (AIIoT), pages 0255–0261. IEEE.
- Matej Zecevic, Moritz Willig, Devendra Singh Dhami, and Kristian Kersting. 2023. Causal parrots: Large language models may talk causality but are not causal. *Trans. Mach. Learn. Res.*, 2023.
- Rongsheng Zhang, Yinhe Zheng, Xiaoxi Mao, and Minlie Huang. 2021. Unsupervised domain adaptation with adapter. In *Advances in Neural Information Processing Systems*.
- Han Zhao, Remi Tachet Des Combes, Kun Zhang, and Geoffrey Gordon. 2019. On learning invariant representations for domain adaptation. In *In-*

- ternational Conference on Machine Learning, pages 7523–7532. PMLR.
- Xiaopeng Zheng, Zhiyue Liu, Zizhen Zhang, Zhaoyang Wang, and Jiahai Wang. 2022. Uecaprompt: Universal prompt for emotion cause analysis. In *Proceedings of the 29th International Conference on Computational Linguistics, COLING 2022, Gyeongju, Republic of Korea, October 12-17, 2022*, pages 7031–7041. International Committee on Computational Linguistics.
- Han Zou, Jianfei Yang, and Xiaojian Wu. 2021. Unsupervised energy-based adversarial domain adaptation for cross-domain text classification. In *Findings of the Association for Computational Linguistics: ACL-IJCNLP 2021*, pages 1208–1218.

A Appendix

A.1 Visualization of sentence embeddings for English UDA-ECPE corpora

As shown in Fig.4a and Fig.4b, regardless if a clause mentions an emotion or an emotion cause, there is a very clear boundary between the two domains. Their domain differences are largely caused by the differences between the two datasets.

A.2 The essence of machine learning and mathematical considerations in designing the regularization term Ω

In the original design of the VAE's ELBO, we need to minimize $\mathbb{D}_{\mathrm{KL}}(q(\mathbf{Z}^e|\mathbf{X}_{ij}\|p(\mathbf{Z}^e)))$ and $\mathbb{D}_{\mathrm{KL}}(q(\mathbf{Z}^c|\mathbf{X}_{ij}\|p(\mathbf{Z}^c)))$. This is to minimize the difference between the posterior distribution of the latent variables output by the encoder and the prior distribution, ensuring that the latent variable distribution has reasonable properties while learning the data generation process.

In our design, we introduced a regularizer Ω , to reduce the overlap between $q(\mathbf{Z}^e|\mathbf{X}_{ij})$ and $q(\mathbf{Z}^c|\mathbf{X}_{ij})$. This means increasing the divergence between the posterior distributions of the latent variables output by the emotion and event encoders to minimize the overlap.

The above two points are not contradictory. By combining the ELBO and the regularizer loss, we can train our model to make the posterior distributions of the encoder's latent variables, $q(\mathbf{Z}^e|\mathbf{X}_{ij})$ and $q(\mathbf{Z}^c|\mathbf{X}_{ij})$, respectively closer to the prior distributions $p(\mathbf{Z}^e)$ and $p(\mathbf{Z}^c)$.

Under this constraint, we can increase the "distance" between the posterior distributions of the two encoders' latent variables, i.e., $q(\mathbf{Z}^e|\mathbf{X}_{ij})$ and $q(\mathbf{Z}^e|\mathbf{X}_{ij})$. Since the prior distributions $p(\mathbf{Z}^e)$ and $p(\mathbf{Z}^e)$ are two predefined multivariate Gaussian distributions that are independent of each other, we do not need to constrain the distance between these two prior distributions.

Therefore, we can consider $p(\mathbf{Z}^e)$ and $p(\mathbf{Z}^c)$ as fixed in the vector space, and minimizing $\mathbb{D}_{\mathrm{KL}}(q(\mathbf{Z}^e|\mathbf{X}_{ij}||p(\mathbf{Z}^e)))$ and $\mathbb{D}_{\mathrm{KL}}(q(\mathbf{Z}^c|\mathbf{X}_{ij}||p(\mathbf{Z}^c)))$ is to make the posterior distributions in the vector space as close as possible to $p(\mathbf{Z}^e)$ and $p(\mathbf{Z}^c)$. Maximizing the distance between $q(\mathbf{Z}^e|\mathbf{X}_{ij})$ and $q(\mathbf{Z}^c|\mathbf{X}_{ij})$ is to increase the distance between these two posterior distributions while they are close to $p(\mathbf{Z}^e)$ and $p(\mathbf{Z}^c)$.

Based on the above discussion, the design of the ELBO and the regularizer Ω does not conflict.

However, of course, we must recognize that the posterior distributions of $p(\mathbf{Z}^e)$ and $p(\mathbf{Z}^c)$ are both close to a multivariate normal distribution following N(0,I), which may lead to conflicts due to their overly similar distributions, resulting in reduced distinguishability. We can use different model structures to generate $p(\mathbf{Z}^e)$ and $p(\mathbf{Z}^c)$ that are as different as possible in distribution for the same input \mathbf{X}_{ij} , thereby reducing the risk of conflict. We plan to conduct such modeling in future work to further empirically study the issue of posterior distribution conflict.

A.3 Baseline Model and Implementation Detail

Domain	#Docs
Home	746
Society	659
Finance	263
Education	153
Entertainment	52
EN-ECPE	1226
RECCON	780
	Home Society Finance Education Entertainment EN-ECPE

Table 4: The statistics of the UDA-ECPE corpora.

RankCP performs the emotion-cause pair extraction using the graph attention network, which models the inter-clause information and extracts the valid emotion-cause pairs from a ranking perspective.

UTOS adopts the unified sequence labeling approach to extract emotion-cause pairs in a way that the position of emotion and cause clauses as well as how they pair can be predicted via one pass of sequence labeling.

UECA-Prompt designs sub-propmts for the emotion extraction, cause extraction, and emotion-cause pair extraction sub-tasks, then synthesize the sub-prompts to solve the ECA task.

Implementation Details. We adopt BERT $_{ZH}^*$ and BERT $_{EN}^\dagger$ as the clause pair encoders for Chinese and English, respectively. The size of hidden bidirectional LSTM in emotion extraction model is set to 100. The outputted dimensions of emotion classifier and event predictor in CAREL-VAE are set to 24. The confidence threshold for the self-training of emotion extraction model is set to 0.7.

^{*}https://huggingface.co/hfl/chinese-roberta-wwm-ext

[†]https://huggingface.co/roberta-base

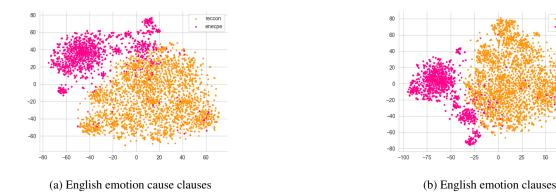


Figure 4: The t-SNE visualizations of the clause embeddings from the English UDA-ECPE corpora

The number of iterations for the self-training of event-emotion relation model is set to 50.

We train the emotion extraction model and the CAREL-VAE by using Adam optimizer, where the learning rates and the mini-batch sizes are 2e-5 and 4 and 1e-5 and 64, respectively. As for regularization, we apply dropout to both of them with the dropout rate 0.5.

A.4 Ablation Study in Self Training

We train the model using the source domain's ground-truth labels, and then directly apply this supervised-learning model to the target domain without any self-training. In the 'w/o Self-training' row of the Table 3, we can see the model experiences a major performance drop, indicating the usefulness of the self-training.

Furthermore, it is also interesting to explore the extent to which the predicted emotion labels, aka EE's results, will influence the downstream ECPE's performance. We therefore utilize the ground-truth emotion labels instead of the ones that are predicted by the emotion extraction model as the input of the ECPE task. In the last row of the Table 3, the minimum improvement observed is 2.99% in terms of F1 among all domains, showing that the quality of the emotion prediction does have a certain impact on the ECPE task. However, our model can still achieve the best results even we only use an emotion extraction model with a moderate performance to predict the emotions, whose task is not the focus of this work.

Regularizer. To further understand how Ω^{MMD} contributes to the UDA-ECPE task, we examine the performance of our original model and its variant for two different types of emotion-cause pairs

including normal and self-chain, the results are shown in Figure 5. Observe that the performance improvement is mainly attributed to the significant increment of precision in self-chain cases. This suggests that disentangled representation learning helps approximate emotion and cause random variables from emotion-cause pairs, and ultimately aids in the causal discovery process.

Improved Self-training. For CD-SELFTRAIN, we examine the usefulness of always constructing a new training set in each iteration during self-training. As a comparison, we only update the training set from the previous iteration by adding new documents. In this way, negative examples in the training set remain the same once their documents are added to the training set. Fig. 6 reports the proportion of changed positive examples and the proportion of changed examples in each iteration, as well as changes of precision/recall/F1 over time. We can see that changing negative examples in each iteration indeed prevents the model from memorizing the training examples so that it improves the generalization capability of our model.

A.5 Additional Content for related work

Depending on the situation of target domain data, Domain adaptation can be categorized into two broad classes: supervised domain adaptation and unsupervised domain adaptation. The former can achieve promising results given the small amount of target domain labeled data (Daumé III, 2007; Plank, 2011). Conversely, the unsupervised domain adaptation (UDA) does not require any data in the target domain to be labeled and thus is more attractive and challenging (Glorot et al., 2011; Ramponi and Plank, 2020). Our work falls under the UDA research area. Specifically, cross-domain

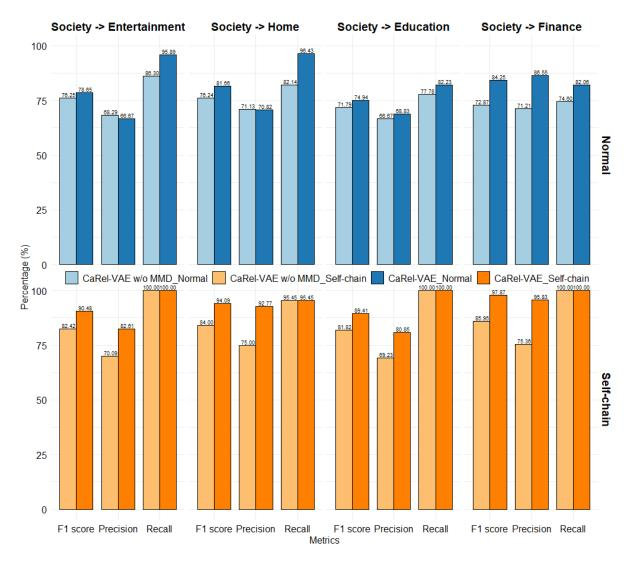


Figure 5: Experimental results of CAREL-VAE w/o MMD and CAREL-VAE for normal and self-chain cases. The normal case refers to an emotion-cause pair composed of two different clauses, while for the self-chain case a pair are mentioned in the same clause.

emotion-cause pair extraction from one source domain with labels to various unlabeled target domains. Unlike most previous works (Miller, 2019; Du et al., 2020; Zou et al., 2021; Karouzos et al., 2021; Zhang et al., 2021) on cross-domain sentiment classification that solely work with a bi-

nary categorical variable (i.e., positive or negative sentiment), we simultaneously focus on two non-binary ones (i.e., emotion and cause) that are causally dependent. To the best of our knowledge, this is the first attempt at discovering causal relations in the context of UDA.

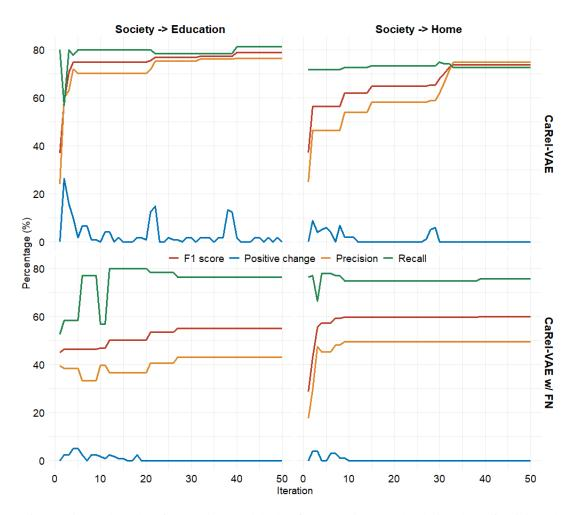


Figure 6: Experimental results of our variant models that fixes negative samples during the self-training (denoted as "CAREL-VAE w/FN") and our original model CAREL-VAE.

	EE (%)			ECPE (%)				EE (%)		F	ECPE (%)		
Model	P	R	F1	P	R	F1	P	R	F1	P	R	F1	
(a) S: Society	-		Society			- 1	$\begin{array}{c} \text{Society} \rightarrow \text{Finance} \end{array}$						
RankCP	21.90	25.22	23.44	13.14	14.54	13.80	18.04	21.00	19.41	8.56	9.86	9.17	
RankCP+Ada-TSA	18.55	21.16	19.77	12.30	13.48	12.86	15.86	17.44	16.61	7.12	7.75	7.42	
RankCP+DANN	91.51	98.15	94.72	51.69	93.85	66.67	85.06	93.24	88.96	40.38	75.35	52.58	
RankCP+MEDM	20.17	23.12	21.55	12.77	14.07	13.39	20.43	23.84	22.00	9.76	11.27	10.46	
UTOS	91.51	47.72	62.73	70.99	35.58	47.40	93.33	49.82	64.97	71.33	37.68	49.31	
UTOS+Ada-TSA	18.55	21.16	19.77	12.30	13.48	12.86	15.86	17.44	16.61	7.12	7.75	7.42	
UTOS+DANN	84.96	61.13	71.10	56.41	40.07	46.86	89.55	64.06	74.69	57.84	41.55	48.36	
UTOS+MEDM	52.80	55.60	54.16	14.63	33.32	20.31	15.31	89.68	26.15	0.64	13.03	1.21	
UECA-Prompt	75.59	74.66	75.12	50.92	61.43	55.69	71.01	69.75	70.38	51.13	62.63	56.30	
Ours	81.77	76.14	78.85	58.59	71.98	64.60	86.42	81.49	83.88	75.96	82.01	78.87	
(a) S: Society			$ciety \rightarrow$							Intertain			
RankCP	26.13	31.90	28.73	18.59	22.29	20.27	26.87	32.73	29.51	13.43	16.36	14.75	
RankCP+Ada-TSA	20.62	24.54	22.41	11.86	13.86	12.78	23.44	27.27	25.21	6.25	7.27	6.72	
RankCP+DANN	82.87	92.02	87.21	43.01	74.10	54.42	77.78	89.09	83.05	30.48	58.18	40.00	
RankCP+MEDM	24.14	30.06	26.78	13.30	16.27	14.63	14.52	16.36	15.38	6.45	7.27	6.84	
UTOS	92.21	43.56	59.17	67.09	31.93	43.27	71.43	27.27	39.47	47.62	18.18	26.32	
UTOS+Ada-TSA	20.62	24.54	22.41	11.86	13.86	12.78	23.44	27.27	25.21	6.25	7.27	6.72	
UTOS+DANN	86.92	57.06	68.89	62.28	42.77	50.71	80.65	45.45	58.14	48.39	27.27	34.88	
UTOS+MEDM	53.00	62.50	46.01	24.23	28.31	26.11	57.50	41.82	48.42	12.64	20.00	15.49	
UECA-Prompt	75.84	82.82	79.17	48.84	62.87	54.97	73.58	70.91	72.22	45.21	60.00	51.56	
Ours	83.85	82.82	83.33	74.30	79.64	76.88	86.00	78.18	81.90	84.62	80.00	82.24	
(b) S: Home			Home –	Society	v		$Home \rightarrow Finance$						
RankCP	83.88	91.82	87.67	44.33	75.42	55.84	86.56	93.95	90.10	43.41	75.35	55.08	
RankCP+Ada-TSA	16.38	19.37	17.75	8.25	9.51	8.84	20.42	24.20	22.15	8.11	9.51	8.75	
RankCP+DANN	29.29	37.45	32.87	26.79	33.43	29.74	25.00	29.54	27.08	14.76	17.25	15.91	
RankCP+MEDM	15.43	17.36	16.34	6.89	7.55	7.20	7.61	7.47	7.54	2.17	2.11	2.14	
UTOS	88.56	51.08	64.79	70.69	40.08	51.16	90.00	57.65	70.28	62.30	40.14	48.82	
UTOS+Ada-TSA	16.38	19.37	17.75	8.25	9.51	8.84	20.42	24.20	22.15	8.11	9.51	8.75	
UTOS+DANN	87.98	62.98	73.41	63.04	44.62	52.25	89.36	59.79	71.64	63.16	42.25	50.63	
UTOS+MEDM	33.96	65.28	44.67	5.52	37.20	9.61	13.85	92.88	24.11	0.61	14.44	1.16	
UECA-Prompt	76.52	85.08	80.57	66.33	63.11	64.68	78.04	82.21	80.07	61.96	59.17	60.53	
Ours	86.07	79.77	82.80	68.78	75.07	71.79	81.79	84.70	83.22	76.03	83.39	79.54	
(b) S: Home			$\overline{\text{ome}} \rightarrow$							ntertainr			
RankCP	83.33	92.02	87.46	44.48	77.71	56.58	84.48	89.09	86.73	36.78	58.18	45.07	
RankCP+Ada-TSA	18.82	21.47	20.06	10.75	12.05	11.36	22.06	27.27	24.39	5.88	7.27	6.50	
RankCP+DANN	31.34	41.72	35.79	17.51	22.89	19.84	27.27	32.73	29.75	13.64	16.36	14.88	
RankCP+MEDM	22.04	25.15	23.50	8.60	9.64	9.09	23.81	27.27	25.42	6.35	7.27	6.78	
UTOS	92.13	50.31	65.08	70.79	37.95	49.41	78.26	32.73	46.15	52.17	21.82	30.77	
UTOS+Ada-TSA	18.82	21.47	20.06	10.75	12.05	11.36	22.06	27.27	24.39	5.88	7.27	6.50	
UTOS+DANN	85.32	57.06	68.38	60.91	40.36	48.55	78.12	45.45	57.47	37.50	21.82	27.59	
UTOS+MEDM	39.21	54.60	45.64	6.45	30.12	10.63	46.67	50.91	48.70	9.3	21.82	13.04	
UECA-Prompt	75.14	81.60	78.24	66.27	65.87	66.07	75.93	74.55	75.23	58.18	58.18	58.18	
Ours	80.72	82.21	81.46	84.71	79.64	82.10	84.31	78.18	81.13	83.33	81.82	82.57	
							1						

Table 5: Experimental results of our models and baselines utilizing precision (P), recall (R), and F1 score (F1) as metrics on the UDA-ECPE task. Emotion Extraction is denoted by EE. S refers to source domain.