Data Augmentation for Cross-Domain Named Entity Recognition

Shuguang Chen †, Gustavo Aguilar †, Leonardo Neves * and Thamar Solorio †

University of Houston †

Snap Inc. *
{schen52, gaguilaralas, tsolorio}@uh.edu†

lneves@snap.com*

Abstract

Current work in named entity recognition (NER) shows that data augmentation techniques can produce more robust models. However, most existing techniques focus on augmenting in-domain data in low-resource scenarios where annotated data is quite limited. In contrast, we study cross-domain data augmentation for the NER task. We investigate the possibility of leveraging data from highresource domains by projecting it into the lowresource domains. Specifically, we propose a novel neural architecture to transform the data representation from a high-resource to a low-resource domain by learning the patterns (e.g. style, noise, abbreviations, etc.) in the text that differentiate them and a shared feature space where both domains are aligned. We experiment with diverse datasets and show that transforming the data to the low-resource domain representation achieves significant improvements over only using data from highresource domains. 1

1 Introduction

Named entity recognition (NER) has seen significant performance improvements with the recent advances of pre-trained language models (Akbik et al., 2019; Devlin et al., 2019). However, the high performance of such models usually relies on the size and quality of training data. When used under low-resource or even zero-resource scenarios, those models struggle to generalize over diverse domains (Fu et al., 2020), and the performance drops dramatically due to the lack of annotated data. Unfortunately, annotating more data is often expensive and time-consuming, and it requires expert domain knowledge. Moreover, annotated data can quickly become outdated in domains where language changes rapidly (e.g, social media), lead-

Examples 1) Ontonotes 5.0, Newswire Domain

Meanwhile a diplomatic source in [Geneva]_{GPE} said that [the United Nations Human Rights Council]_{ORG} will hold an emergency session in [two weeks]_{DATE} time about the conflict in [Darfur]_{GPE} in response to a request by [the European Union]_{GPE} and a number of [African]_{NORP} states.

Examples 2) Temporal Twitter, Social Media Domain

Thanx [MTV]_{ORG} 4 da luv ! Nae Nae is my most precious jewel #FWA

Figure 1: Examples from Ontonotes 5.0 dataset and Temporal Twitter dataset. The language variations and abbreviations in the text from social media domain make it clearly different from the formal text in newswire domain.

ing to the temporal drift problem (Rijhwani and Preotiuc-Pietro, 2020).

A common approach to alleviate the limitations mentioned above is data augmentation, where automatically generated data can increase the size and diversity in the training set, while resulting in model performance gains. But data augmentation in the context of NER is still understudied. Approaches that directly modify words in the training set (e.g, synonym replacement (Zhang et al., 2015) and word swap (Wei and Zou, 2019)) can inadvertently result in incorrectly labeled entities after modification. Recent work in NER for low resource scenarios is promising (Dai and Adel, 2020; Ding et al., 2020) but it is limited to same domain settings and improvements decrease drastically with smaller sizes of training data.

To facilitate research in this direction, we investigate leveraging data from high-resource domains by projecting it into low-resource domains. Based on our observations, the text in different domains usually presents unique patterns (e.g. style, noise, abbreviations, etc.). As shown in Figure 1, the text in the newswire domain is long and formal,

¹We release the code at https://github.com/RiTUAL-UH/style_NER.

while the text in the social media domain is short and noisy, often presenting many grammar errors, spelling mistakes, and language variations. In this work, we hypothesize that even though the textual patterns are different across domains, the semantics of text are still transferable. Additionally, there are some invariables in the way the named entities appear and we assume that the model can learn from them. In this work, we introduce a cross-domain autoencoder model capable of extracting the textual patterns in different domains and learning a shared feature space where domains are aligned. We evaluate our data augmentation method by conducting experiments on two datasets, including six different domains and ten domain pairs, showing that transforming the data from high-resource to lowresource domains is a more powerful method than simply using the data from high-resource domains. We also explore our data augmentation approach in the context of the NER task in low-resource scenarios for both in-domain and out-of-domain data.

To summarize, we make the following contributions:

- 1. We propose a novel neural architecture that can learn the textual patterns and effectively transform the text from a high-resource to a low-resource domain.
- 2. We systematically evaluate our proposed method on two datasets, including six different domains and ten different domain pairs, and show the effectiveness of cross-domain data augmentation for the NER task.
- We empirically explore our approach in lowresource scenarios and expose the case where our approach could benefit the low-resource NER task

2 Related work

Data augmentation aims to increase the size of training data by slightly modifying the copies of already existing data or adding newly generated synthetic data from existing data (Hou et al., 2018; Wei and Zou, 2019). It has become more practical for NLP tasks in recent years, especially in low-resource scenarios where annotated data is limited (Fadaee et al., 2017; Xia et al., 2019). Without collecting new data, this technique reduces the cost of annotation and boosts the model performance.

Previous work has studied the data augmentation for both token-level tasks (Şahin and Steedman, 2018; Gao et al., 2019) and sequence-level

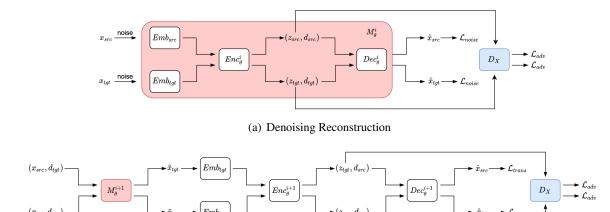
tasks (Wang and Yang, 2015; Min et al., 2020). Related to data augmentation on NER, Dai and Adel (2020) conducted a study that primarily focuses on the simple data augmentation methods such as synonym replacement (i.e., replace the token with one of its synonyms) and mention replacement (i.e., randomly replace the mention with another one that has the same entity type with the replacement). Zhang et al. (2020) studied sequence mixup (i.e., mix eligible sequences in the feature space and the label space) to improve the data diversity and enhance sequence labeling for active learning. Ding et al. (2020) presented a novel approach using adversarial learning to generate high-quality synthetic data, which is applicable to both supervised and semi-supervised settings.

In cross-domain settings, NER models struggle to generalize over diverse genres (Rijhwani and Preotiuc-Pietro, 2020; Fu et al., 2020). Most existing work mainly studies domain adaptation (Liu et al., 2020a; Jia et al., 2019; Wang et al., 2020; Liu et al., 2020b) which aims to adapt a neural model from a source domain to achieve better performance on the data from the target domain. Liu et al. (2020a) proposed a zero-resource cross-domain framework to learn the general representations of named entities. Jia et al. (2019) studied the knowledge of domain difference and presented a novel parameter generation network. Other efforts include the different domain adaptation settings (Wang et al., 2020) and effective cross-domain evaluation (Liu et al., 2020b). In our work, we focus on cross-domain data augmentation. The proposed method aims to map data from a high-resource domain to a low-resource domain. By learning the textual patterns of the data from different domains, our proposed method transform the data from one domain to another and boosts the model performance with the generated data for NER in low-resource settings.

3 Proposed Method

In this work, we propose a novel neural architecture to augment the data by transforming the text from a high-resource domain to a lower-resource domain for the NER task. The overall neural architecture is shown in Figure 2.

We consider two unparalleled datasets: one from the source domain D_{src} and one from the target domain D_{tgt} . We first linearize all sentences by inserting every entity label before the correspond-



(b) Detransforming Reconstruction

Figure 2: The general architecture of our proposed method. (a) Figure shows the architecture for denoising reconstruction, which aims to reconstruct each input sentence from its noisy version in its corresponding domain. (b) Figure shows the details of reconstructing each input sentence from its transformed version in its corresponding domain. We call this detransforming reconstruction.

ing word. At each iteration, we randomly pair a sentence from D_{src} and a sentence from D_{tqt} as the input to the model. The model starts with word-by-word denoising reconstruction and then detransforming reconstruction. In denoising reconstruction, we aim to train the model to learn a compressed representation of an input based on the domain it comes from in an unsupervised way. We inject noise into each input sentence by shuffling, dropping, or masking some words. The encoder is trained to capture the textual semantics and learn the pattern that makes each sentence different from sentences in other domains. Then we train the decoder by minimizing a training objective that measures its ability to reconstruct each sentence from its noisy version in its corresponding domain. In detransforming reconstruction, the goal is to transform sentences from one domain to another domain based on their textual semantics. We first transform each sentence from the source/target domain to the target/source domain with the model from the previous training step as the input. The encoder then generates latent representations for transformed sentences. After that, different from denoising reconstruction, the decoder here is trained to reconstruct each sentence from its transformed version in its corresponding domain. Besides denoising and detransforming reconstruction, we also train a discriminator to distinguish whether the latent vector generated by the encoder is from the source domain or target domain. In this case, the encoder can generate a meaningful intermediate representation. Otherwise, the model would bypass the intermediate mapping step between domains and replace it by memorizing rather than generalizing. In the following sections, we will introduce the details of our model architecture and the training algorithm.

3.1 Data Pre-processing

Following Ding et al. (2020), we perform sentence linearization so that the model can learn the distribution and the relationship of words and labels. In this work, we use the standard BIO schema (Tjong Kim Sang and Veenstra, 1999). Given a sequence of words $w = \{w_1, w_2, ..., w_n\}$ and a sequence of labels $l = \{l_1, l_2, ..., l_n\}$, we first linearize the words with labels by putting every label l_i before the corresponding word w_i . Then we generate a new sentence $x = \{l_1, w_1, l_2, w_2, ..., l_n, w_n\}$ and drop all O labels from them as the input. Special tokens <BOS> and <EOS> are inserted at the beginning and the end of each input sentence.

3.2 Cross-domain Autoencoder

Word-level Robustness Our cross-domain autoencoder model involves an encoder $Enc: x \to z$ that maps input sequences from data space to latent space. Previous work (Shen et al., 2020) has demonstrated that input perturbations are particularly useful for discrete text modeling with powerful sequence networks, as they encourage the preservation of data structure in latent space representations. In this work, we perturb each input

Operation	Description
Shuffle	generate a new permutation of all words
Dropout	randomly drop a word from the sequence
Mask	randomly mask a word with <msk> token</msk>

Table 1: Word-level operations to inject noise in each input sequence. Each operation is randomly applied to input sequences with a certain probability p.

sentence by injecting noise with three different operations (see Table 1) to ensure that similar input sentences can have similar latent representations.

Denoising Reconstruction The neural architecture for denoising reconstruction is shown in Figure 2(a). Consider a pair of two unparalleled sentences: one sentence x_{src} from D_{src} in the source domain and another sentence x_{tqt} from D_{tqt} in the target domain. The model is trained to reconstruct each sentence by sharing the same encoder and decoder parameters while using different embedding lookup tables. The token embedders Emb_{src} and Emb_{tqt} hold a lookup table of the corresponding domains. The encoder is a bi-directional LSTM model that takes the noisy linearized sentences as input and returns hidden states as latent vectors. At each decoding step, the decoder takes the current word and the latent vector from the previous step as input. Then it uses the vocabulary in the corresponding domain to project each vector from latent space to vocabulary space and predicts the next word with additive attention (Bahdanau et al., 2015).

The training objective for denoising reconstruction is defined as below. The goal of this training objective is to force the model to learn a shared space where both domains are aligned through the latent vectors and generate a compressed version of input sentence.

$$\mathcal{L}_{noise}(\hat{x}, x) = -\sum_{i=1}^{N} x_i \cdot log\hat{x}_i$$

Detransforming Reconstruction In detransforming reconstruction, the first step is to transform each sentence from the source/target domain to the target/source domain. As shown in Figure 2(b), given a pair of sequences x_{src} and x_{tgt} from the source and target domain, we first map x_{src} to \tilde{x}_{tgt} in the target domain and x_{tgt} to \tilde{x}_{src} in the source domain by applying the model M_{θ}^{i-1} , which includes embedders, encoder, and decoder, from previous training step. After that, we feed \tilde{x}_{tgt} and

 \hat{x}_{src} to the encoder and generate compressed latent representations z_{tgt} and z_{src} . Then the decoder maps z_{tgt} to \hat{x}_{src} in the source domain and z_{src} to \hat{x}_{tgt} in the target domain. The goal is to learn the mapping between different domains and reconstruct a sequence from its transformed version in its corresponding domain.

The training objective for detransforming reconstruction is shown below.

$$\mathcal{L}_{trans}(\hat{x}, x) = -\sum_{i=1}^{N} x_i \cdot log\hat{x}_i$$

Domain Classification For domain classification, we apply adversarial training. We use the encoder to extract the textual patterns of sentences from different domains. The encoder generates the latent representations for the noised or transformed version of inputs and the discriminator tells if the given latent vector is actually from the source or target domain. Then the encoder will refine its technique to fool the discriminator in a way that will end up capturing the patterns to convert text from the source/target domain to the target/source domain. The discriminator is first trained in the denoising reconstruction and then fine-tuned in the detransforming reconstruction to distinguish source domain sentences and target domain sentences. As shown in Figure 2, the discriminator D_X takes inputs from both domains without knowing where the sequences come from. Then, the model predicts the corresponding domains of the inputs. The inputs are the latent vectors z, where both domains have been mapped to the same space. We formulate this task as a binary classification task. The training objective of adversarial training is described as below:

$$\mathcal{L}_{adv}(\hat{z}_i, z_i) = -\sum_{i=1}^{N} z_i log \hat{z}_i + (1 - z_i) log (1 - \hat{z}_i)$$

Final Training Objective The final training objective is defined as the weighted sum of \mathcal{L}_{noise} , \mathcal{L}_{trans} , and \mathcal{L}_{adv} :

$$\mathcal{L}_{final}(\theta) = \lambda_1 \mathcal{L}_{noise} + \lambda_2 \mathcal{L}_{trans} + \lambda_3 \mathcal{L}_{adv}$$

where λ_1 , λ_2 , and λ_3 are parameters that weight the importance of each loss.

3.3 Training Algorithm

Based on our observation, the model's ability to reconstruct sentences across domains highly relies on the denoising reconstruction and domain classification components. Therefore, in this work, we take two phases to train our model. In the first phase, we train the model with only denoising reconstruction and domain classification so that it can learn the textual pattern and generate compressed representations of the data from each domain. We calculate the perplexity for denoising reconstruction as the criterion to select the best model across iterations. In the second phase, we train the model together with denoising reconstruction, detransforming reconstruction, and the domain classification. The goal is to align the compressed representations of the data from different domains so that the model can project the data from one domain to another. We calculate the sum of the perplexity for both denoising and detransforming reconstruction as the model selection criterion.

3.4 Data Post-processing

We generate synthetic data using the cross-domain autoencoder model as described in Section 3.2. We convert the generated data from the linearized format to the same format as gold data. We use the following rules to post-process the generated data: 1) remove sequences that do not follow the standard BIO schema; 2) remove sequences that have <UNK> or <MSK> tokens; 3) remove sequences that do not have any entity tags.

4 Experiments

In this section, we will introduce the cross-domain mapping experiment and the NER experiment. In the cross-domain mapping experiment, we analyze the reconstruction and generation capability of the proposed model. We then tested our proposed method and evaluated the data generated from our model on the NER task. Details of the data set, experimental setup, and results are described below.

4.1 Datasets

In our experiments, we use two datasets: Ontonotes 5.0 Dataset (Pradhan et al., 2013) and Temporal Twitter Dataset (Rijhwani and Preotiuc-Pietro, 2020). We select data from six different domains in English language, including *Broadcast Conversation (BC)*, *Broadcast News (BN)*, *Magazine (MZ)*, *Newswire (NW)*, *Web Data (WB)*, and *Social Media (SM)*. All the data is annotated with the following 18 entity tags: *PERSON*, *NORP*, *FAC*, *ORG*, *GPE*, *LOC*, *PRODUCT*, *EVENT*, *WORK_OF_ART*, *LAW*,

LANGUAGE, *DATE*, *TIME*, *PERCENT*, *MONEY*, *QUANTITY*, *ORDINAL*, *CARDINAL*. Below we describe how we pre-process each dataset:

Ontonotes 5.0 Dataset We use subsets from five different domains, including *Broadcast Conversation (BC)*, *Broadcast News (BN)*, *Magazine (MZ)*, *Newswire (NW)*, and *Web Data (WB)*. Following Pradhan et al. (2013), we use the same splits and remove the repeated sequences from each dataset.

Temporal Twitter Dataset This dataset was collected from *Social Media (SM)* domain. It includes tweets from 2014 to 2019, with 2,000 samples from each year. We use the data from 2014 to 2018 as the training set. Following Rijhwani and Preotiuc-Pietro (2020), we use 500 samples from 2019 as the validation set and another 1,500 samples from 2019 as the test set.

4.2 Cross-domain Mapping

In this section, we describe the experimental settings of our proposed cross-domain autoencoder model and report the evaluation results.

Cross-domain Autoencoder We use our proposed cross-domain autoencoder model (described in Section 3.2) to generate synthetic data. In our experiments, we build the vocabulary with the most common 10K words and 5 special tokens: <PAD>, <UNK>, <BOS>, <EOS> and <MSK>. We use a bi-directional LSTM layer as the encoder and a LSTM layer as the decoder. For the discriminator, we use a linear layer. The hyper-parameters are described in Appendix A.

Results For cross-domain mapping experiments, we consider two different domains as the source domain: NW and SM. The textual patterns in NW are similar to that in other domains while the textual patterns in SM is quite different from that in other domains (see Appendix B on domain similarity). In Table 2, we report the results of cross-domain mapping experiments on ten different domain pairs. We use perplexity as the metric to evaluate reconstruction. The lower perplexity indicates a higher accuracy and a higher quality of reconstruction. From the results of our experiments, we notice that the average perplexity with NW as source domain is lower than the average perplexity with SM as source domain, indicating that the model can easily reconstruct both in-domain and out-of-domain sentences when the textual patterns are transferable.

Exp ID	Source	Target	Reconstruction		
			Dev	Test	
Exp 1.0	NW	BC	15.61	14.94	
Exp 1.1	NW	BN	5.43	4.31	
Exp 1.2	NW	MZ	6.72	5.98	
Exp 1.3	NW	WB	3.84	3.73	
Exp 1.4	NW	SM	8.31	7.65	
Exp 1.5	SM	BC	16.02	14.67	
Exp 1.6	SM	BN	11.34	12.58	
Exp 1.7	SM	MZ	14.64	15.28	
Exp 1.8	SM	NW	8.31	7.65	
Exp 1.9	SM	WB	9.08	8.54	

Table 2: The results of our cross-domain autoencoder model on each domain pair. The scores for reconstruction, including both denoising and detransforming reconstruction, are calculated with the perplexity metric.

4.3 Named Entity Recognition

Here we describe the experimental settings of the sequence labeling model for the NER experiment and report the evaluation results.

Sequence Labeling Model We fine-tune a BERT (Devlin et al., 2019) model to evaluate our cross-domain mapping method on the NER task. BERT is pre-trained with masked language modeling and next sentence prediction objectives on the text from the general domain. We use BERT as the base model because it is capable of generating contextualized word representations and achieving high performances across many NLP tasks. We adapt a linear layer on top of BERT encoder to classify each token into pre-defined entity types. The hyper-parameters are described in Appendix A.

Results To evaluate the quality of the generated data, we conduct experiments on the NER task with ten different domain pairs. The results are shown in Table 3. For each domain pair, we consider three experiments: 1) source domain: train the model on the data from source domain as lower bound; 2) target domain: train the model on the data from the target domain as upper bound; and 3) Gen: train the model on the generated data combined with the data from the source domain. Based on the results, we observe that, when the patterns of text in the source and target domain are quite close (NW as source domain), the improvement is quite limited or even no improvement. In most of the experiments with NW as source domain, the improvement is less than 1% F1 score. In the experiment of $NW \rightarrow BC$, we can see the performance becomes lower when we combine the generated data with the data from

Domain Pair	Data	Num	Gain			
	Dutu	1K	2K	3K	4K	
$NW \rightarrow BC$	NW Gen BC	66.53 59.14 ↓ 69.65	69.70 62.32 ↓ 75.13	72.47 64.49 ↓ 78.44	73.05 65.75 ↓ 79.45	-7.51 -
$NW \rightarrow BN$	NW Gen BN	77.55 78.31 ↑ 82.63	80.77 81.29 ↑ 86.26	82.30 82.32 ↑ 87.49	83.36 83.48 ↑ 88.72	+0.36
$NW \to MZ$	NW Gen MZ	71.41 72.16 ↑ 82.63	73.61 74.64 ↑ 83.54	75.14 75.99 ↑ 85.55	76.62 77.31 ↑ 86.05	+0.83
$NW \to WB$	NW Gen WB	41.95 43.25 ↑ 46.22	43.88 44.42 ↑ 55.47	44.52 45.10 ↑ 58.77	45.35 45.61 ↑ 60.37	+0.67
$NW \rightarrow SM$	NW Gen SM	34.71 43.19 ↑ 69.91	35.47 43.85 ↑ 73.33	35.69 44.29 ↑ 73.99	35.69 44.82 ↑ 74.56	+8.65
$SM \rightarrow BC$	SM Gen BC	26.94 36.59 ↑ 69.65	28.87 37.08 ↑ 75.13	29.61 38.40 ↑ 78.44	29.80 38.76 ↑ 79.45	+8.90
$\text{SM} \rightarrow \text{BN}$	SM Gen BN	28.63 47.28 ↑ 82.63	29.90 48.32 ↑ 86.26	30.45 49.15 ↑ 87.49	30.83 50.79 ↑ 88.72	+18.93
$SM \to MZ$	SM Gen MZ	20.54 41.11 ↑ 82.11	25.76 42.78 ↑ 83.54	27.48 44.12 ↑ 85.55	28.89 45.89 ↑ 86.05	+17.81
$\text{SM} \rightarrow \text{NW}$	SM Gen NW	25.94 35.98 ↑ 79.50	28.83 38.33 ↑ 82.81	29.34 39.55 ↑ 85.55	30.20 40.84 ↑ 86.49	+10.10
$\text{SM} \rightarrow \text{WB}$	SM Gen WB	25.70 36.15 ↑ 46.22	26.23 36.73 ↑ 55.47	26.41 37.65 ↑ 58.77	26.52 38.13 ↑ 60.37	+10.95

Table 3: The results of our proposed data augmentation for the NER task on ten different domain pairs. Scores are calculated with the micro F1 metric. Note that there is a decreasing tendency (\downarrow) for the pairs with similar textual pattern; The scores from the pairs with dissimilar textual patterns tend to increase (\uparrow) .

the source domain as training data. We suspect that this is because the discriminator in our model cannot distinguish which domain the latent vectors come from. For this reason, the model cannot generate meaningful intermediate representations and thus result in lower performances. However, when the patterns are dissimilar (*SM* as source domain), *Gen* can outperform the lower bound by up to 18.93% F1 score, indicating that the model has a good understanding of the textual pattern from each domain, and that the textual pattern of the generated data are more similar to the data from the target domain than the data from the source domain.

Comparison with Previous Work To compare our proposed method with previous methods for data augmentation on NER, we augment the training data from the source domain (i.e, generate synthetic data and combine it with original training

		$NW \to SM$			$\mathbf{SM} \to \mathbf{NW}$					
Exp ID	Exp ID Method		Number of Training Samples				Number of Training Samples			
		1K	2K	3K	4K	1K	2K	3K	4K	
Exp 2.0	Baseline (No Augmentation)	34.71	35.47	35.69	35.69	25.94	28.83	29.54	30.20	
Exp 2.1	Keyboard Augmentation	34.83 ↑	35.69 ↑	36.13 ↑	36.69 ↑	27.01 ↑	27.87 ↓	28.21↓	28.43 ↓	
Exp 2.2	Swap Augmentation	29.49 👃	30.54 ↓	31.36↓	32.07 👃	27.33 ↑	28.62 👃	29.13 👃	29.56 👃	
Exp 2.3	Delete Augmentation	28.59↓	29.56 👃	30.01 👃	30.38↓	27.81 ↑	28.95 ↑	29.16 👃	29.20↓	
Exp 2.4	Spelling Augmentation	34.97 ↑	35.51 ↑	35.95 ↑	36.24 ↑	28.09 ↑	29.68 ↑	30.42 ↑	30.92 ↑	
Exp 2.5	Synonym Replacement	34.77 ↑	35.95 ↑	36.31	36.63 ↑	28.94 ↑	29.18 ↑	29.84 ↑	30.66 ↑	
Exp 2.6	Context Replacement	24.89 ↓	26.04 👃	27.04 👃	27.60 👃	26.98 ↑	26.95 👃	28.03 👃	28.06 ↓	
Exp 2.7	DAGA (Ding et al., 2020)	32.75 ↓	33.62↓	34.17 ↓	34.32 ↓	28.57 ↑	29.29 ↑	29.95 ↑	30.54 ↑	
Exp 2.8	Ours (Domain Mapping)	43.19 ↑	43.85 ↑	44.29 ↑	44.82 ↑	35.98↑	38.33 ↑	39.55 ↑	40.84 ↑	

Table 4: Comparison of our proposed cross-domain mapping method with previous data augmentation method for NER task. Scores are calculated with the F1 metric. The best score for each column is in **bold**.

data) as the training set. The validation set and test set are from the target domain. We first establish a baseline Exp 2.0 Baseline (No Augmentation) without using any data augmentation technique. Then we consider 7 different methods, including 1) Exp 2.1 Keyboard Augmentation: randomly replace characters based on the keyboard distance, 2) Exp 2.2 Swap Augmentation: randomly swap characters within each word, 3) Exp 2.3 Delete Augmentation: delete characters randomly, 4) Exp 2.4 Spelling Augmentation: substitute word by spelling mistake words dictionary, 5) Exp 2.5 Synonym Replace*ment*: substitute word by WordNet's (Miller, 1995) synonym, 6) Exp 2.6 Context Replacement: substitute words by BERT contextual word embeddings, and 7) Exp 2.7 *DAGA* from Ding et al. (2020).

In Table 4, we compare our approach with the previous data augmentation method for the NER task by reporting the F1 score. We consider two different experiments: $NW \rightarrow SM$ and $SM \rightarrow NW$. We augment the data from the source domain as training data. The validation data and test data are from the target domain. Based on the results, we observe that: 1) the improvement from traditional data augmentation (Exp 2.1 ~Exp 2.6) is quite marginal. Only three of them can outperform the baseline in both $NW \rightarrow SM$ and $SM \rightarrow NW$ and the performance gain is from 0.34% ~1% F1 score; 2) data augmentation techniques are effective when we only have a small number of training samples. For example, in $SM \rightarrow NW$, when using only 1K training samples, all methods can outperform the baseline. However, when using 4K training samples, only three of them can outperform the baseline; 3) Simply learning the textual patterns (Exp 2.7) in each domain may not always result

in a good performance. When the size of training data is quite limited, the model struggles to learn the textual patterns and thus cannot achieve a good performance; and 4) transforming text from the source domain to the target domain is much powerful because, on average, it can outperform the baseline by 8.7% and 10.1% in two experiments, respectively.

5 Analysis

In this section, we take a step further towards exploring our approach in the context of the NER task in low-resource scenarios. Specifically, we investigate two crucial questions on data augmentation for both in-domain and out-of-domain datasets.

Q1: Does the model require a large number of training data from the target domain? To answer this question, we randomly select 5%, 10%, 20%, 40%, 80% of samples from the target domain as the train data to train our cross-domain autoencoder model. We consider NW as the source domain and SM as the target domain. After training the model, we generate samples from NW to SM and merge them into the training set from NW as the new training set. Then we do evaluation on the test set from the SM. We establish a baseline that only uses the data from NW for training the model. Figure 3 shows the results of model performance on the NER task. From this figure, we can see that our method can consistently achieve higher F1 scores than the baseline. Even if there is only 5% training samples from the target domain, our model can still achieve significant improvements, averaging 4.81% over the baseline.

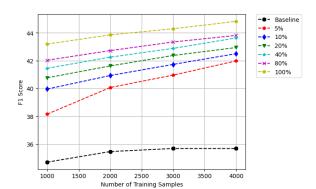


Figure 3: Model performance on the NER task with different amounts of target data and increasing amounts of augmented data for training. The test set is from *SM*. Each curve shows model performance on NER when using different percentages of target data in the training set. The x-axis denotes the total number of training samples used. A 5% means that out of all the training instances, only 5% are coming from the target data, while the rest comes from the augmentation model. The y-axis denotes the F1 score for the NER task.

Q2: Can we generate enough data to reach competitive results in the target domain? We train our cross-domain autoencoder model with all the data from *NW* and only 5% data (totally 500 samples) from *SM*. Then we generate synthetic data from *NW* to *SM*. After that, we do evaluation on the NER task by combining 5% data from *SM* and different numbers of training samples as training data. Figure 4 shows the F1 scores achieved by sequence labeling model. With 5% data from *SM*, the model can only reach 65.25% F1 score. When we add more generated samples, the model can reach up to 77.59% F1 score, pushing the model performance by 12.34%.

6 Discussion and Limitation

In this work, we explore how to leverage existing data from high-resource domains to augment the data in low-resource domains. We introduce a cross-domain autoencoder model that captures the textual patterns in each domain and transforms the data between different domains. However, there are several limitations: 1) the maximum lengths of the generated sequences: at each iteration, the maximum lengths of the generated sequences \tilde{x}_{tgt} and \tilde{x}_{src} are set to the same as original input sequences x_{src} and x_{tgt} , respectively. This is not an ideal case because, intuitively, a short sentence in the source domain may correspond to a long

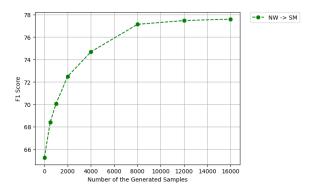


Figure 4: Model performance on the NER task with a fixed amount of target data and increasing amounts of augmented data for training. The training set starts with 500 instances from SM (5% of the training data in SM) and the synthetic data generated from NW to SM. The test set is from SM. The x-axis denotes the number of the generated samples that are combined with the data from SM for training the NER model. The y-axis denotes the F1 score for the NER task.

sentence in the target domain. Fixing the maximum lengths of the generated sequences may hurt the model on capturing the semantics of original input sequences and result in a lower quality of reconstruction. 2) unparalleled datasets: in our experiments, the datasets D_{src} and D_{tgt} are unparalleled, which means the sentences x_{src} and x_{tgt} do not correspond to each other. When we generate sequences from one domain to another, there is no guidance and thus we cannot control the quality of the generated sequences \tilde{x}_{tgt} and \tilde{x}_{src} .

Although our proposed method can not outperform the upper bound (i.e, training the model on the data from the target domain), it can achieve a significant improvement than only using the data from the source domain, providing a strong lower bound baseline for semi-supervised learning.

7 Conclusion

In this work, we present a novel neural architecture for data augmentation where the model learns to transform data from a high resource scenario to data that resembles that of a low resource domain. By training the model on reconstruction loss, it can extract the textual patterns in each domain and learn a feature space where both domains are aligned. We show the effectiveness of our proposed method by evaluating a model trained on the augmented data for NER, concluding that transforming text to low-resource domains is more powerful than only using the data from high-resource domains.

Our future work includes three directions: i) explore how to embed more supervision about forcing a better alignment in the latent space, ii) design a strategy to control the quality of the generated sequences, and iii) generalize our method to other NLP tasks such as text classification.

Acknowledgements

This work was partially supported by the National Science Foundation (NSF) under grant #1910192. We would like to thank the members from the RiT-UAL lab at the University of Houston for their invaluable feedback. We also thank the anonymous EMNLP reviewers for their valuable suggestions.

References

- Alan Akbik, Tanja Bergmann, and Roland Vollgraf. 2019. Pooled contextualized embeddings for named entity recognition. In *Proceedings of the 2019 Conference of the North American Chapter of the Association for Computational Linguistics: Human Language Technologies, Volume 1 (Long and Short Papers)*, pages 724–728, Minneapolis, Minnesota. Association for Computational Linguistics.
- Dzmitry Bahdanau, Kyunghyun Cho, and Yoshua Bengio. 2015. Neural machine translation by jointly learning to align and translate. *CoRR*, abs/1409.0473.
- Xiang Dai and Heike Adel. 2020. An analysis of simple data augmentation for named entity recognition. In *Proceedings of the 28th International Conference on Computational Linguistics*, pages 3861–3867, Barcelona, Spain (Online). International Committee on Computational Linguistics.
- Jacob Devlin, Ming-Wei Chang, Kenton Lee, and Kristina Toutanova. 2019. BERT: Pre-training of deep bidirectional transformers for language understanding. In *Proceedings of the 2019 Conference of the North American Chapter of the Association for Computational Linguistics: Human Language Technologies, Volume 1 (Long and Short Papers)*, pages 4171–4186, Minneapolis, Minnesota. Association for Computational Linguistics.
- Bosheng Ding, Linlin Liu, Lidong Bing, Canasai Kruengkrai, Thien Hai Nguyen, Shafiq Joty, Luo Si, and Chunyan Miao. 2020. DAGA: Data augmentation with a generation approach for low-resource tagging tasks. In *Proceedings of the 2020 Conference on Empirical Methods in Natural Language Processing (EMNLP)*, pages 6045–6057, Online. Association for Computational Linguistics.
- Marzieh Fadaee, Arianna Bisazza, and Christof Monz. 2017. Data augmentation for low-resource neural machine translation. In *Proceedings of the 55th Annual Meeting of the Association for Computational*

- *Linguistics (Volume 2: Short Papers)*, pages 567–573, Vancouver, Canada. Association for Computational Linguistics.
- Jinlan Fu, Pengfei Liu, and Qi Zhang. 2020. Rethinking generalization of neural models: A named entity recognition case study. *Proceedings of the AAAI Conference on Artificial Intelligence*, 34(05):7732–7739.
- Fei Gao, Jinhua Zhu, Lijun Wu, Yingce Xia, Tao Qin, Xueqi Cheng, Wengang Zhou, and Tie-Yan Liu. 2019. Soft contextual data augmentation for neural machine translation. In *Proceedings of the 57th Annual Meeting of the Association for Computational Linguistics*, pages 5539–5544, Florence, Italy. Association for Computational Linguistics.
- Yutai Hou, Yijia Liu, Wanxiang Che, and Ting Liu. 2018. Sequence-to-sequence data augmentation for dialogue language understanding. In *Proceedings of the 27th International Conference on Computational Linguistics*, pages 1234–1245, Santa Fe, New Mexico, USA. Association for Computational Linguistics.
- Chen Jia, Xiaobo Liang, and Yue Zhang. 2019. Cross-domain NER using cross-domain language modeling. In *Proceedings of the 57th Annual Meeting of the Association for Computational Linguistics*, pages 2464–2474, Florence, Italy. Association for Computational Linguistics.
- Diederik P. Kingma and Jimmy Ba. 2015. Adam: A method for stochastic optimization. *CoRR*, abs/1412.6980.
- Zihan Liu, Genta Indra Winata, and Pascale Fung. 2020a. Zero-resource cross-domain named entity recognition. In *Proceedings of the 5th Workshop on Representation Learning for NLP*, pages 1–6, Online. Association for Computational Linguistics.
- Zihan Liu, Yan Xu, Tiezheng Yu, Wenliang Dai, Ziwei Ji, Samuel Cahyawijaya, Andrea Madotto, and Pascale Fung. 2020b. Crossner: Evaluating crossdomain named entity recognition.
- I. Loshchilov and F. Hutter. 2019. Decoupled weight decay regularization. In *ICLR*.
- G. Miller. 1995. Wordnet: a lexical database for english. *Commun. ACM*, 38:39–41.
- Junghyun Min, R. Thomas McCoy, Dipanjan Das, Emily Pitler, and Tal Linzen. 2020. Syntactic data augmentation increases robustness to inference heuristics. In *Proceedings of the 58th Annual Meeting of the Association for Computational Linguistics*, pages 2339–2352, Online. Association for Computational Linguistics.
- Razvan Pascanu, Tomas Mikolov, and Yoshua Bengio. 2013. On the difficulty of training recurrent neural networks. In *ICML*.

Sameer Pradhan, Alessandro Moschitti, Nianwen Xue, Hwee Tou Ng, Anders Björkelund, Olga Uryupina, Yuchen Zhang, and Zhi Zhong. 2013. Towards robust linguistic analysis using OntoNotes. In *Proceedings of the Seventeenth Conference on Computational Natural Language Learning*, pages 143–152, Sofia, Bulgaria. Association for Computational Linguistics.

Shruti Rijhwani and Daniel Preotiuc-Pietro. 2020. Temporally-informed analysis of named entity recognition. In *Proceedings of the 58th Annual Meeting of the Association for Computational Linguistics*, pages 7605–7617, Online. Association for Computational Linguistics.

Gözde Gül Şahin and Mark Steedman. 2018. Data augmentation via dependency tree morphing for low-resource languages. In *Proceedings of the 2018 Conference on Empirical Methods in Natural Language Processing*, pages 5004–5009, Brussels, Belgium. Association for Computational Linguistics.

T. Shen, Jonas Mueller, R. Barzilay, and T. Jaakkola. 2020. Educating text autoencoders: Latent representation guidance via denoising. In *ICML*.

Erik F. Tjong Kim Sang and Jorn Veenstra. 1999. Representing text chunks. In *Ninth Conference of the European Chapter of the Association for Computational Linguistics*, pages 173–179, Bergen, Norway. Association for Computational Linguistics.

Jing Wang, Mayank Kulkarni, and Daniel Preotiuc-Pietro. 2020. Multi-domain named entity recognition with genre-aware and agnostic inference. In *Proceedings of the 58th Annual Meeting of the Association for Computational Linguistics*, pages 8476–8488, Online. Association for Computational Linguistics.

William Yang Wang and Diyi Yang. 2015. That's so annoying!!!: A lexical and frame-semantic embedding based data augmentation approach to automatic categorization of annoying behaviors using #petpeeve tweets. In *Proceedings of the 2015 Conference on Empirical Methods in Natural Language Processing*, pages 2557–2563, Lisbon, Portugal. Association for Computational Linguistics.

Jason Wei and Kai Zou. 2019. EDA: Easy data augmentation techniques for boosting performance on text classification tasks. In *Proceedings of the 2019 Conference on Empirical Methods in Natural Language Processing and the 9th International Joint Conference on Natural Language Processing (EMNLP-IJCNLP)*, pages 6382–6388, Hong Kong, China. Association for Computational Linguistics.

Mengzhou Xia, Xiang Kong, Antonios Anastasopoulos, and Graham Neubig. 2019. Generalized data augmentation for low-resource translation. In *Proceedings of the 57th Annual Meeting of the Association for Computational Linguistics*, pages 5786–5796, Florence, Italy. Association for Computational Linguistics.

Rongzhi Zhang, Yue Yu, and Chao Zhang. 2020. SeqMix: Augmenting active sequence labeling via sequence mixup. In *Proceedings of the 2020 Conference on Empirical Methods in Natural Language Processing (EMNLP)*, pages 8566–8579, Online. Association for Computational Linguistics.

X. Zhang, J. Zhao, and Y. LeCun. 2015. Character-level convolutional networks for text classification. ArXiv, abs/1509.01626.

A Experimental Settings

This section describes the hyper-parameters for both cross-domain autoencoder model and sequence labeling model.

Cross-domain Autoencoder For cross-domain autoencoder, the embedding size is 512. The hidden state sizes of the LSTM and linear layer are set to 1024 and 300, respectively. The probability of word dropout is set as 0.1 to inject noise into input sequences. We use Adam (Kingma and Ba, 2015) as the optimizer with an initial learning rate of 5e-4 for both encoder and decoder. For the discriminator, we use RMSprop as the optimizer with initial learning rate 5e-4. The batch size is 32 and the number of training epochs is set to 50. We apply gradient clipping (Pascanu et al., 2013) of 5 and the dropout rate is 0.5. In the first training phase, λ_1 , λ_2 , and λ_3 are set to 1, 0, and 10, respectively. In the second training phase, we change λ_2 to 1.

Sequence Labeling Model For sequence labeling model, the dropout rate is set to 0.1. We use AdamW (Loshchilov and Hutter, 2019) as the optimizer with initial learning rate 5e-5 and weight decay is set to 0.01. The batch size is 32 and the number of training epochs is 20.

B Domain Similarity

This section empirically analyzes the performance gains obtained by training models with synthetic data generated by our method. To this end, we analyze the data from the source and target domain, as well as the generated data. For this analysis, we consider two sets: train and test. The training set is used to directly update model parameters while the test set provides an unbiased evaluation of the final model. Entities that only appear in the training set are defined as non-overlapping entities, and those that appear in both the training set and the test set are defined as overlapping entities. The domain similarity is then defined as the percentage of overlap entities among all entities. As shown in Table

Domain Pair	Data	Domain Similarity					
		Non-overlap	Overlap	Similarity %			
$NW \to BC$	NW	63,666	14,056	18.08			
	Gen	11,901	7,216	37.75			
	BC	5,927	3,877	39.55			
	NW	59,405	18,317	23.57			
$NW \to BN$	Gen	34,994	12,734	26.68			
	BN	27,764	5,437	55.43			
	NW	69,248	8,474	10.90			
$NW \to MZ$	Gen	27,764	5,437	16.38			
	MZ	6,738	4,183	38.30			
	NW	66,779	10,943	14.08			
$NW \to WB$	Gen	24,582	3,638	12.89			
	WB	5,578	2,718	32.76			
	NW	76,347	1,375	1.77			
$NW \to SM$	Gen	14,347	2,895	16.79			
	SM	4,970	1,418	22.20			
	SM	6,250	138	2.16			
$\text{SM} \to \text{BC}$	Gen	10,996	978	8.17			
	BC	5,927	3,877	39.55			
	SM	6,199	189	2.96			
$SM \to BN$	Gen	10,302	2,172	17.41			
	BN	8,807	10,954	55.43			
	SM	6,374	14	0.22			
$\text{SM} \to \text{MZ}$	Gen	19,392	769	3.81			
	MZ	6,738	4,183	38.30			
	SM	6,207	181	2.83			
$SM \rightarrow NW$	Gen	10,564	1,810	14.63			
	NW	46,954	30,768	39.59			
	SM	6,342	46	0.72			
$\text{SM} \to \text{WB}$	Gen	8,951	498	5.27			
	WB	5,578	2,718	32.76			

Table 5: The statistics of domain similarity. **Overlap** describes the set operations: $Train \cap Test$. Notably, the overlap percentages of the data from the target domain are substantially higher than the ones from the source domain. **Similarity** refers to the percentage of total overlap entities out of the all entities (including both overlap and non-overlap entities).

5, the data from *NW* is more similar to test data as it can achieve 10.90% ~23.57% domain similarity with the test data from other domains. Instead, the data from *SM* can only achieve 0.22% ~2.96% domain similarity, indicating that the data from *NW* is more close the data from other domains. Furthermore, the training data from the source domain achieves the lowest similarity while the training data from the target domain can always achieve the highest similarity. On average, our methods can improve the domain similarity by 8.25%, which illustrates that the generated data can provide more diverse contexts for the entities that appear in the test set.