ACCEPT: Adaptive Codebook for Composite and Efficient Prompt Tuning

Yu-Chen Lin^{1,*}, Wei-Hua Li^{1,*}, Jun-Cheng Chen², Chu-Song Chen¹

¹National Taiwan University, ²Academia Sinica

Correspondence: chusong@csie.ntu.edu.tw

Abstract

Prompt Tuning has been a popular Parameter-Efficient Fine-Tuning method attributed to its remarkable performance with few updated parameters on various large-scale pretrained Language Models (PLMs). Traditionally, each prompt has been considered indivisible and updated independently, leading the parameters increase proportionally as prompt length grows. To address this issue, we propose Adaptive Codebook for Composite and Efficient Prompt Tuning (ACCEPT). In our method, we refer to the concept of product quantization (PQ), allowing all soft prompts to share a set of learnable codebook vectors in each subspace, with each prompt differentiated by a set of adaptive weights. We achieve the superior performance on 17 diverse natural language tasks including natural language understanding (NLU) and question answering (QA) tasks by tuning only 0.3% of parameters of the PLMs. Our approach also excels in few-shot and large model settings, highlighting its significant potential.

1 Introduction

With the blooming of large language models, Parameter Efficient Fine-Tuning becomes an effective solution to leverage the power of pretrained language models (LMs). Among various approaches, Prompt Tuning (PT) has been recognized for its simplicity and efficacy by adding tokens in front of the inputs. Though prompting pretrained LMs with specific or human-designed instructions makes model transferable to downstream tasks, additional effort is needed for elaborating the prompts as the output produced are often sensitive to them. To address this issue, learning the prompts becomes a solution. Prompt tuning (Lester et al., 2021), Prefix tuning (Li and Liang, 2021) and P-tuning (Liu et al., 2022b) replace explicit instructions with continuous prompt embeddings and provide flexibilities for the pretrained models to adapt themselves

with superior performance. Following the concept, ATTEMPT (Asai et al., 2022), MPT (Wang et al., 2023), DePT (Shi and Lipani, 2024), and TPT (Wu et al., 2023) demonstrate the capability of learnable PT in both single and multitask training scenarios.

However, previous studies often treat the prompts as independent units in learning. Though the learned prompts can be further clustered for noise filtering (Bhardwaj et al., 2022), the parameters needed for training are not reduced since learning occurs before clustering. In this work, we introduce a method that represents the prompt based on a set of *learnable codewords*. All prompts share a codebook with $\mathcal N$ codewords. Compared with updating the prompts independently and thus preventing word embeddings from sharing information with each other, our codebooks are sharable across all prompts in a downstream task, making codebooks' parameters size independent of the prompt length.

In addition, our approach does not follow the common practice of regarding each prompt as inseparable. When treating a prompt as an indivisible word embedding, we may overlook the possibility that, say, certain words may align with other words in the first half of the embedding and match different words in the second half. To tackle this issue, we adopt the idea of product quantization (PQ) (Jegou et al., 2010) by dividing a prompt's word embedding into several subsections and construct a codebook for each subsection. In the past, PQ is effective for approximate nearest-neighbor search (Jegou et al., 2010; Yu et al., 2018) and neural network compression (Wu et al., 2016). However, if we directly apply PQ to the learned parameters, their amount will not be lowered for training. Hence, we simply follow PQ's concept where the codebooks are subsection-specific, and provide a set of learnable codewords for each subsection. This makes prompts share some identical subvectors, which allows part of tokens to have the same

^{*}Equal Contribution.

characteristics in a more fine-grained dimension.

To ease the learning process and make it differentiable, we allow each subvector to be softly combined (via linear coefficients) with the codewords, rather than being assigned by only one of the codewords as in PQ. This increases both diversity and flexibility of the representation. In the past, learning-based PT can be typically done by increasing the input length with prepended prompts (Lester et al., 2021; Asai et al., 2022; Wu et al., 2023), or further adding the original embedding of words with the same number of additional prompts (Shi and Lipani, 2024). Our method, referred to as **ACCEPT**, is generally applicable and works for both. We conduct experiments on 17 natural language tasks and show that our method consistently outperforms previous PT approaches.

2 Related Work

Parameter-efficient fine-tuning enhances the capabilities of pretrained LMs by updating a small set of parameters. The approach varies, such as training extra modules (Houlsby et al., 2019; Sung et al., 2022) or modifying specific parts like biases or attention weights (Zaken et al., 2022; Hu et al., 2021). Among these, as Prompt Tuning (PT) is popular for its simplicity and effectiveness, we focus on PT.

2.1 Prompt Tuning Methods

This track focuses on enhancing the quality and efficiency of prompts. Schick and Schütze (2021) and Brown et al. (2020) incorporate manually crafted instructions into the input sequence to provide taskspecific guidance helping steer the model's output. When the instructions are well-designed, models with frozen parameters exhibit excellent performance. However, additional effort is required for human adjustment since the output is sensitive to the prompts. To address the issue, Wang et al. (2021) and Gao et al. (2021) further generate hard prompt templates by model automatically. Nonetheless, optimizing discrete prompts is challenging. Thus, Prompt Tuning (Lester et al., 2021), Prefix tuning (Li and Liang, 2021), and P-tuning (Liu et al., 2022b) turn prompts into continuous vectors, known as soft prompt, which are prepended to the word embeddings. The learnable prompts are trained with the pretrained LMs frozen. By turning discrete prompts to a continuous space, the optimization can be achieved by a simple gradient descent. Recently, Su et al. (2021) and

SPoT (Vu et al., 2022) explore the advantages of initializing prompts by pretrained ones from other tasks. They demonstrate that learning prompts on one or more source tasks, and subsequently utilizing these learned prompts as initializations for a target task, is notably effective. ATTEMPT (Asai et al., 2022), MPT (Wang et al., 2023) and TPT (Wu et al., 2023) further design various architectures for multitask transfer learning. On the other hand, DePT (Shi and Lipani, 2024) focuses on reducing the training and inference time by decomposing prompt as a shorter one and a low-rank matrix added on word embeddings. Nevertheless, earlier approaches treat prompt as monolithic units, causing the number of trainable parameters to increase linearly with to the prompt length. In contrast, our method introduces a shared codebook in each subspace, which remains unaffected by the prompt length and facilitates information sharing among different prompts.

2.2 Quantization in NLP

Vector quantization (VQ) is a related technique to PQ which is widely employed in NLP. VQ provides an effective discretization of latent sentence representations, making it especially suitable for NLP tasks due to the inherently discrete nature of text, as demonstrated in Van Den Oord et al. (2017), Roy et al. (2018), Roy and Grangier (2019), Mercatali and Freitas (2021) and Angelidis et al. (2021). VQ is also used in PT. Bhardwaj et al. (2022) initially train a contextualized prompt for each input and cluster them using VQ to reduce variance.

However, in the previous approaches, the number of parameters remains substantial since the training of original representations occurs before clustering. Different from these methods, we introduce learnable codebooks and adaptive weights which enable end-to-end training, thereby maintaining parameter efficiency throughout the process.

3 Methodology

We first give a preliminary of PT for downstream tasks and PQ, and then present our method.

3.1 Prompt Tuning for Downstream Tasks

Given a pretrained LM with parameters θ , we want to transfer it to a target task with the training data $D = \{(x_j, y_j)\}_{j=1}^{|D|}$. We first map x_j to a sequence of word embeddings e_j as input, where $e_j \in R^{l \times d}$, l is the maximal input sequence length and d is

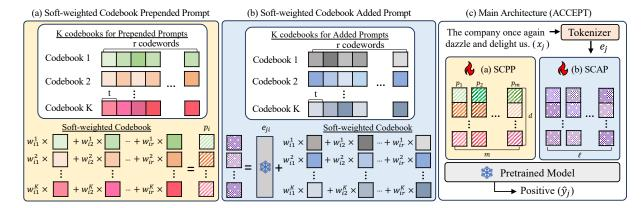


Figure 1: The overall model architecture of **ACCEPT**. We subdivide both (a) Soft-weighted Codebook Prepended Prompt (SCPP) and (b) Soft-weighted Codebook Added Prompt (SCAP) to K subspaces. Each subspace has a codebook with r codewords shared by all prompts. Each sub-prompt is linearly combined by the codewords and weights. (c) In the main architecture of ACCEPT, the final input is formed by prepending SCPP to the word embedding updated with SCAP. The pretrained model, with its parameters fixed, learns to output correct labels through tunable SCPP and SCAP.

the word-embedding dimension. PT prepends a set of trainable continuous prompt embeddings $P = \{p_1, p_2, ... p_m\}$ $(p_i \in R^d)$ to the input embeddings while keeping the pretrained model parameters θ fixed. The training goal is to maximize the output probability of target y_i as below,

$$\max_{P} \sum_{j=1}^{|D|} p_{\theta}(y_j | \theta; [P, e_j]). \tag{1}$$

3.2 Review of PQ and Method Motivation

VQ is known as the process of mapping a vector x to the closest codeword c^* in a codebook $C=\{c_1,c_2,...,c_N\}$ containing N codewords. As an extension, PQ divides the vector $x\in R^d$ into K subspace, $x=[x^1,x^2,...,x^K]$, with d=tK and $x^k\in R^t$. Each subspace possesses a codebook C^k which contains N_k codewords of dimension t for $k=1\cdots K$. PQ thus exploits the Cartesian product of the codeword sets,

$$C = C^1 \times C^2 \times \dots \times C^K, \tag{2}$$

to encode the vector x. The total number of codewords becomes $\mathcal{N}=\Pi_{k=1}^K N_k$ for entire space. When K=1, PQ degenerates to VQ.

PQ has the advantage of enabling more codewords for the representation of x by consuming fewer parameters. Eg., if N_k is the same for all k, PQ can take the storage cost of only $O(tKN_k) = O(dN_k)$ to provide the codewords amount of $(N_k)^K$. For VQ, however, only N_k codewords are provided under the same storage cost, or the storage should be increased to $O(d(N_k)^K)$ to

get the same amount of codewords. Hence, PQ is more parameter-efficient and suitable for PT. The codewords distributed in subsections can enrich the diversity and flexibility of representation for the sub-problem solving.

However, as mentioned above, parameter-efficient learning is not attainable if we perform PT first and then PQ. Hence, our method does not really do the 'quantization' step but only takes PQ's idea of efficient representation and makes the codewords of all subspaces learnable for PT. Moreover, for each subspace, we do not use only one codeword to express the input \boldsymbol{x} for that subsection, but softly combining the codewords with linear coefficients for a more precise representation. Details are given below.

3.3 Proposed Method – ACCEPT

Previous methods often view each prompt as a single and indivisible word embedding, independent to other prompts. We suppose that tokens can share the same characteristics in a more fine-grained dimension. Our method leverages the concept of PQ and partition embedding space into K smaller subspaces. The k-th subspace has a codebook $\mathcal{C}^k = \{c_1^k, c_2^k, ..., c_r^k\}$ containing r codewords of dimension t, with t = d/K. Specifically, the total K codebooks are shared across all prompts.

Remember that there is a set of trainable prompts $P = \{p_1, p_2, ..., p_m\}$ $(p_i \in R^d)$ for a downstream task in PT. Similarly, we divide each p_i into K sub-prompts $p_i = \{p_i^1, p_i^2, ..., p_i^K\}$ $(p_i \in R^t)$. We assign a group of weights, $W_i = \{w_i^1, w_i^2, ..., w_i^K\}$ $(w_i^k \in R^r)$, to the i-th prompt in every subspace. A

sub-prompt p_i^k is then expressed as a linear combination of the codewords in \mathcal{C}^k using the coefficient weights $w_i^k = \{w_{i1}^k, w_{i2}^k, ..., w_{ir}^k\}$. Thus, the k-th subvector of the i-th prompt is calculated as

$$p_i^k = c_1^k \times w_{i1}^k + c_2^1 \times w_{i2}^k + \dots + c_r^k \times w_{ir}^k, \quad (3)$$

where c_j^k is the *j*-th codeword $(j = 1, \dots, r)$ in the *k*-th codebook and w_{ij}^k is the weight for c_j^k in the *i*-th prompt, respectively.

The prompts in P thus depend on both the sets of codewords, $\mathbf{C} = \{\mathcal{C}^k | k = 1, \cdots, K\}$ and combination weights, $\mathbf{W} = \{W_i | i = 1, \cdots, m\}$, in our method. To reflect this, we denote it as $P(\mathbf{C}, \mathbf{W})$ in the following. Our goal is to maximize the output probabilities of the ground truth label y_i as

$$\max_{\mathbf{C}, \mathbf{W}} \sum_{j=1}^{|D|} p_{\theta}(y_j | \theta; [P(\mathbf{C}, \mathbf{W}), e_j]), \qquad (4)$$

where $P(\mathbf{C}, \mathbf{W}) \in \mathbb{R}^{m \times d}$. We refer Eq. 4 to as the Soft-Weighted codebook Prepended Prompt (SCPP) tuning in our method, as the prompts are prepended to the inputs. Fig. 1(a) gives an illustration of SCPP learning.

As mentioned in Sec. 1, PT can also be done by adding complementary prompts to the original embedding (Shi and Lipani, 2024), and our method works for both. To achieve this, we conduct another prompt set Q that contains the same number of (l) prompts of the same length (d) to the input word embedding e_j ($e_j \in R^{l \times d}$). Similar mechanisms are applied to Q, which depends on the learnable codewords \mathbf{C}' and combination weights \mathbf{W}' too. We optimize \mathbf{C}' and \mathbf{W}' by solving

$$\max_{\mathbf{C}', \mathbf{W}'} \sum_{j=1}^{|D|} p_{\theta}(y_j | \theta; [e_j + Q(\mathbf{C}', \mathbf{W}')]), \quad (5)$$

where $Q(\mathbf{C}', \mathbf{W}') \in R^{l \times d}$ having the same shape of e_j . We refer Eq. 5 to as the Soft-Weighted codebook Added Prompt (SCAP) tuning, as the prompts are added to the original word embeddings as updates. Fig. 1(b) illustrates the SCAP learning. Combing SCPP and SCAP then forms our final **ACCEPT** (shown in Fig. 1(c)). At the same scale of parameters, combining the two types of prompts reduces the total input length, which makes training and inference more efficient (Shi and Lipani, 2024). **ACCEPT** then learns by maximizing

$$\max_{\mathbf{C}, \mathbf{W}, \mathbf{C}', \mathbf{W}'} \sum_{j=1}^{|D|} p_{\theta}(y_j | \theta; P(\mathbf{C}, \mathbf{W}), e_j + Q(\mathbf{C}', \mathbf{W}')]).$$
(6)

With only [C, W], [C', W'] trainable and θ frozen. Number of Parameters. With the vanilla PT, for a model having embedding dimension d and m prompts, the number of parameters is md. As we subdivide the embedding into K subspaces, each t-dimensional (t = d/K) subspace has r codewords, and thus the number of parameters of each codebook is rt. Total K codebooks then need rtK parameters. As for the weights, each prompt has r weights in K subspaces, which contains total rK parameters. Multiplied by the number of prompts m forms a total of rmK parameters. Finally, the total parameters of our method is as below,

$$\underbrace{rtK}_{\#para.ofcodebook} + \underbrace{rmK}_{\#para.ofweight} = rd + rmK.$$
(7)

Note that the number of parameters for the codebook is independent of the number of prompts, preventing linear growth with m. To maintain the same scale of the trainable parameters with vanilla PT for a better comparison, we set r by letting $rd + rmK \leq md$. This ensures the number of parameter usage is no greater than the vanilla PT.

4 Experiments

We present the experimental results and comparisons to other approaches in this section.

4.1 Experimental Settings

Datasets and Tasks. Following previous works, we evaluate our method on 13 NLU tasks and 4 QA tasks, including (1) MNLI (Williams et al., 2018), QQP, QNLI (Demszky et al., 2018), SST-2 (Socher et al., 2013), STS-B (Cer et al., 2017), MRPC (Dolan and Brockett, 2005), RTE (Giampiccolo et al., 2007) and CoLA (Warstadt et al., 2019) from GLUE (Wang et al., 2018) benchmark; (2) MultiRC (Khashabi et al., 2018), BoolQ (Clark et al., 2019), WiC (Pilehvar and Camacho-Collados, 2018), WSC (Levesque et al., 2012) and CB (De Marneffe et al., 2019) from SuperGLUE (Wang et al., 2019) benchmark; (3) MRQA 2019 Shared Task (Fisch et al., 2019), including Natural Questions (Kwiatkowski et al., 2019), HotpotQA (Yang et al., 2018), SearchQA (Dunn et al., 2017) and NewsQA (Trischler et al., 2016). We use SciTail (Khot et al., 2018) additionally for few-shot learning.

Baselines. We compare the proposed approach with various PEFT baselines including: (1) Fully fine-tuning (FT), where all the parameters of

the pretrained backbone models are updated; (2) Prompt Tuning (PT) (Lester et al., 2021), where prompts are initialized by randomly sampled top vocabularies; (3) Some variants of PT, changing prompt architectures or utilizing knowledge transfer from other tasks such as SPoT (Vu et al., 2022), ATTEMPT (Asai et al., 2022), MPT (Wang et al., 2023), TPT (Wu et al., 2023) and DePT (Shi and Lipani, 2024); (4) Other PEFT methods including Adapter (Houlsby et al., 2019) and Adapter-Drop (Rücklé et al., 2021), inserting lightweight modules in the middle blocks of the pretrained models; BitFit (Zaken et al., 2022), updating the bias terms in the attention mechanism; LoRA (Hu et al., 2021), updating the attention weights with two additional low-rank matrices; LST (Sung et al., 2022), transferring by a ladder-side network-based adapter; Hyperformer (Mahabadi et al., 2021) and HyperDecoder (Ivison and Peters, 2022), training a module to output the weights of adapters. (IA)³ (Liu et al., 2022a), scaling activations by learned vectors.

Models. To provide a fair comparison with the previous methods, the main experiments are performed on the T5-base (Raffel et al., 2020) model with 220M parameters and d=768. We also conduct experiments on other models with various scales including T5-small, T5-large, T5-3B and Flan-T5-11B models with 60M, 770M, 3B, and 11B parameters, respectively. The model dimensions are 512, 1024, 1024 and 1024, respectively. Note that Flan-T5-11B is an enhanced version of T5 model that has been fine-tuned in a collection of tasks.

Implementation Details. In the main experiments on GLUE, SuperGLUE and MRQA datasets, we divide the embedding into K = 24 and K =2 subsections for SCPP and SCAP, respectively, where the parameters are chosen based on the performances on a small dataset RTE (detailed in Sec. 4.4). We primarily use a grid search to determine the learning rates (lr) for both the codebook and weights in SCPP and SCAP. For SCPP, the lr searched are {3e-1, 4e-1, 5e-1}, while for SCAP, we searched {1e-4, 5e-4, 1e-3, 5e-3}. Additionally, we observe that a larger lr is more suitable for SCAP on the MRQA 2019 Shared Task. Therefore, we extend our search to include higher values $\{1, 5, 10\}$ for SCAP. Note that for the experiments that train SCPP or SCAP alone, the backbone follows DePT (the length of prompt is 60 and the rank of LoRA matrices equals to 30).

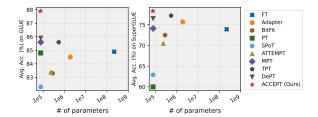


Figure 2: Average performance on the GLUE and Super-GLUE benchmarks relative to the number of trainable parameters for the T5-base model. ACCEPT achieves the best performance with the fewest parameters.

We train 30k steps for small datasets with less than 10k samples, and 300k steps for large datasets more than 10k samples, following Vu et al. (2022). We perform evaluations every 1,000 steps and save the best checkpoint based on performance on the evaluation dataset. The results on the test dataset are then reported using these best checkpoints. We choose a batch size of 16 for T5-small, T5-base and T5-large models, 2 for T5-3B and 1 for Flan-T5-11B due to the GPU memory limitation. The warmup step and weight decay are 1,800 and 0.01, respectively. Experiments are conducted on a single Nvidia 3090 GPU with 24 GB memory or 2 Nvidia V100 GPUs with 32 GB memory.

We set the associated number of codewords rto maintain the total number of parameters no bigger than PT with m = 100. We conduct three initialization strategies for the codebooks and weights of SCPP and SCAP in ACCEPT: (1) randomly initialized, (2) initialized by the pretrained weights of the intermediate tasks (we use MNLI for GLUE/SuperGLUE task and SQuAD (Rajpurkar et al., 2016) for QA tasks following Vu et al. (2022)), and (3) initialized by the target task itself. For the latter two strategies, we first train SCPP and SCAP and use the pretrained weights as initialization for ACCEPT. On each dataset, we select the best strategy as the final results following Wu et al. (2023). In the few-shot experiments, following Mahabadi et al. (2021) and Asai et al. (2022), we sample $\gamma = \{4, 16, 32\}$ training instances three times with different seeds and report the average and standard deviation of our results. SCPP and SCAP are pretrained with one of the selected source dataset (MNLI, QQP, SST-2, SQUAD (Rajpurkar et al., 2016), and ReCoRD (Zhang et al., 2018)) following the previous methods (Su et al., 2021), (Asai et al., 2022), (Shi and Lipani, 2024). More detailed experiment setup is listed in Appendix A.

Method	#Doro	GLUE							SuperGLUE							
Methou	#Para.	MNLI	QQP	QNLI	SST-2	STS-B	MRPC	RTE	CoLA	Avg.	Multi	Bool	WiC	WSC	CB	Avg.
Fine-tuning	220M	86.8	91.6	93.0	94.6	89.7	90.2	71.9	61.8	84.9	72.8	81.1	70.2	59.6	85.7	73.9
Adapter	1.9M	86.5	90.2	93.2	93.8	90.7	85.3	71.9	64.0	84.5	75.9	82.5	67.1	67.3	85.7	75.7
AdapterDrop	1.1M	86.3	90.2	93.2	93.6	91.4	86.3	71.2	62.7	84.4	72.9	82.3	68.3	67.3	85.7	75.3
BitFit	280K	85.3	90.1	93.0	94.2	90.9	86.8	67.6	58.2	83.3	74.5	79.6	70.0	59.6	78.6	72.5
LoRA	3.8M	86.3	89.0	93.2	94.3	90.9	90.1	75.5	63.3	85.3	72.6	81.3	68.3	67.3	92.9	76.5
LST	3.8M	85.6	88.8	93.3	94.1	90.7	90.4	71.9	58.1	84.1	_	_	_	_	_	_
HyperFormer(m)	638K	85.7	90.0	93.0	94.0	89.7	87.2	75.4	63.7	84.8	72.9	82.5	69.0	67.3	85.7	75.4
HyperDecoder(m)	1.8M	86.0	90.5	93.4	94.0	90.5	87.7	71.7	55.9	83.7	70.4	78.8	67.1	61.5	82.1	72.0
PT	76.8K	81.3	89.7	92.8	90.9	89.5	68.1	54.7	10.6	72.2	58.7	61.7	48.9	51.9	67.9	57.8
PT^{\dagger}	76.8K	83.4	90.2	93.1	91.9	90.2	90.1	78.8	60.7	84.8	65.7	63.7	50.8	51.9	67.9	60.0
SPoT	76.8K	85.4	90.1	93.0	93.4	90.0	79.7	69.8	57.1	82.3	74.0	77.2	67.0	50.0	46.4	62.9
ATTEMPT	232K	84.3	90.3	93.0	93.2	89.7	85.7	73.4	57.4	83.4	74.4	78.8	66.8	53.8	78.6	70.5
MPT	77.6K	85.9	90.3	93.1	93.8	90.4	89.1	79.4	62.4	85.6	74.8	79.6	69.0	67.3	79.8	74.1
DePT	76.8K	85.0	90.4	93.2	94.2	90.8	90.7	79.1	63.8	85.9	74.3	79.3	68.7	67.3	92.9	76.5
TPT^1	539K	85.5	90.1	93.2	94.7	89.8	89.7	82.3	59.8	85.6	74.4	80.1	69.8	67.3	94.6	77.2
ACCEPT (Ours)	74.9K	85.9	90.4	93.3	94.5	91.0	93.1	86.3	68.8	87.9	74.9	82.3	70.5	67.3	96.4	78.3

Table 1: Performance on GLUE and SuperGLUE with T5-base model. For comparisons with prior works, we use Pearson Correlation for STS-B, Matthews Correlation for CoLA, F1 for MultiRC (Multi), and accuracy for other tasks as metrics. ¹ sourced from Wu et al. (2023) and the others sourced from Shi and Lipani (2024). †The values are the improved results tuned by Shi and Lipani (2024).(*m*) refers to multi-task training.

N. 41 1	un.	MRQA								
Method	#Para.	NQ	HP	SQA	News	Avg.				
Fine-tuning	220M	75.1	77.5	81.1	65.2	74.7				
Adapter	1.9M	74.2	77.6	81.4	65.6	74.7				
BitFit	280K	70.7	75.5	77.7	64.1	72.0				
LoRA	3.8M	72.4	62.3	72.5	56.9	66.0				
PT	76.8K	67.9	72.9	75.7	61.1	69.4				
SPoT	76.8K	68.2	74.8	75.3	58.2	69.1				
ATTEMPT	232K	70.4	75.2	77.3	62.8	71.4				
MPT	77.6K	$72.0_{0.1}$	$75.8_{0.1}$	$77.2_{0.1}$	$63.7_{0.1}$	72.2				
DEPT	76.8K	$73.2_{0.1}$	$76.8_{0.3}$	$77.6_{0.2}$	$64.4_{0.1}$	73.0				
ACCEPT (Ours)	74.2K	$73.6_{0.05}$	77.10.09	$78.9_{0.01}$	64.60.06	73.6				

Table 2: Performance on the MRQA 2019 Shared Task. We report the average F1 score and standard deviation of three experiments with different seeds. The proposed method achieves promising performances with the limited number of parameters.

4.2 Results on NLU and QA Tasks

In Tab. 1, we compare the performances and the number of parameters during training of the proposed method with various methods on GLUE and SuperGLUE benchmarks. As can be seen, our method outperforms previous PT methods by a large margin, especially on MRPC, RTE and CoLA datasets of the GLUE benchmark, while consistently improving on other datasets such as MNLI, QQP, etc. Similar results can be found on the SuperGLUE benchmark. Our method achieves a great improvement on the Bool, WiC and CB datasets, while also yielding promising performances on MultiRC and WSC. It is worth noting that our method surpasses previous PEFT methods exploiting much more tunable parameters such as Adapter, and also outperforms FT by 3.0% and 4.4% on the

average performances of GLUE and SuperGLUE with only 0.3% parameters tuned. We further visualize the average performances against the number of trainable parameters for each method in Fig. 2. Our approach achieves the highest average accuracy while using the fewest parameters, making it more suitable for both performance and parameter efficiency than the others.

Besides having favorable results on the NLU tasks above, the proposed method also achieves nice performances on QA tasks. Tab. 2 demonstrates that our method achieves a 4.2% improvement on the average of MRQA 2019 Shared Task than PT with fewer parameters, further reducing the performance gap between FT and PT methods.

To conclude, the proposed method achieves state-of-the-art performances on the challenging GLUE/SuperGLUE benchmarks and MRQA 2019 Shared Task with fewer trainable parameters, highlighting its efficiency and effectiveness.

4.3 Results on Few-shot Adaptation

Following Gao et al. (2021), Asai et al. (2022), Wang et al. (2023), Wu et al. (2023), Shi and Lipani (2024), we conduct the experiments with a limited number of training samples available on the BoolQ, CB, and SciTail datasets to verify the capability of ACCEPT in resource-limited scenarios. The experimental process involves initially training prompts on the intermediate tasks (e.g., MNLI) followed by transferring them to the target datasets with 4, 16, or 32 randomly sampled instances. In

Task	γ -shot	FT	AD	PT	ST	HF	(IA)3	ATP	MPT	TPT	DePT	ACCEPT (Ours)
Task	# Para.	220M	1.9M	76.8K	76.8K	638K	55.3K	232K	77.6K	538K	76.8K	74.9K
'	4	50.5	53.4	61.6	50.5	48.0	56.7	61.8	62.2	62.2	62.7 _{5.4}	70.5 _{1.6}
BoolQ	16	56.5	51.4	61.9	50.6	50.2	62.0	60.0	63.3	63.5	$66.9_{4.4}$	$71.9_{1.3}$
	32	58.4	54.5	61.7	61.2	58.3	67.2	65.3	68.9	67.4	$67.2_{3.4}$	72.5 _{1.0}
	4	57.7	51.1	53.5	71.4	60.7	65.5	82.1	73.6	78.6	$75.0_{5.1}$	78.6 _{3.6}
CB	16	77.0	74.8	63.5	64.3	76.3	71.4	78.5	78.6	80.4	$78.6_{4.3}$	$81.0_{2.0}$
	32	80.0	74.8	67.8	64.3	81.4	75.0	85.7	82.1	86.3	82.1 _{2.3}	83.3 _{2.0}
	4	79.6	79.5	57.7	69.6	82.0	65.4	80.2	80.2	81.0	78.1 _{2.5}	79.04.4
SciTail	16	80.0	83.2	60.8	71.9	86.5	74.4	79.5	87.3	85.5	$78.5_{1.4}$	80.5 _{3.1}
	32	81.9	85.0	60.2	71.9	85.8	80.4	80.2	86.3	85.2	$85.4_{3.1}$	84.8 _{0.4}

Table 3: Few-shot learning results with $\gamma = \{4, 16, 32\}$ on BoolQ, CB, and SciTail datasets. FT: Fine-tuning, AD: Adapter, PT: Prompt tuning, ST: SPoT, HF: HyperFormer, ATP: ATTEMPT. ACCEPT significantly outperforms other methods on BoolQ and offers comparable performance on CB and SciTail with fewer parameters.

LC	PS	PP	AP	SuperGLUE
X	Х	√	Х	60.0
\checkmark	Х	\checkmark	X	75.5
\checkmark	\checkmark	\checkmark	X	76.3
X	Х	\checkmark	\checkmark	76.5
\checkmark	X	\checkmark	\checkmark	77.7
\checkmark	\checkmark	\checkmark	\checkmark	78.3

Table 4: Effectiveness of learnable codebook and subdivision. Our designs of shared learnable codebook (LC) and prompt embedding subdivision (PS) allow a performance gain with the same scale of parameters (76.8k) as other approaches. PP and AP denote the prepended and added prompt tunings, respectively.

Tab. 3, our method accomplishes impressive results on BoolQ dataset, which is consistent with Tab. 1. It also outperforms the previous methods on CB dataset with 4 shots. Note that for the CB dataset with 16 and 32 shots, our approach outperforms most of the methods except for ATTEMPT and TPT both using much more parameters than ours. The results demonstrate that ACCEPT remains effective in the few-shot adaptation scenarios.

4.4 Ablation Study

Learnable Codebook and Subdivision. To demonstrate the effectiveness of ACCEPT, we first conduct an ablation study of PQ, utilizing the shared learnable codebook and prompt embedding subdivision, with the prepended and added prompt tunings. Tab. 4 shows that by sharing the learnable codebook among prompts, there is a noticeable performance improvement over the original architectures. Moreover, by dividing prompt embeddings into more fine-grained pieces, the performances are further enhanced. The results reveal the efficacy of PQ by subdividing the prompt embedding space.

Different Granularity of Subdivision. We further study on the impact of using different sub-

Soft-weighted Codebook Prepended Prompt (SCPP)										
(t, r)	(32, 20)	(64, 30)	(128, 40)	(256, 48)	(384, 51)	(768, 55)				
#Para.	74,880	75,360	75,840	76,224	76,008	76,260				
Acc.	82.73	79.14	79.14	77.70	82.73	81.29				
So	0		debook A		. `					
(t, r)	(32, 4)	(64, 8)	(128, 13)	(256, 20)	(384, 24)	(768, 30)				
#Para.	73,728	76,800	76,032	76,800	76,800	76,800				
Acc.	77.70	76.98	79.86	81.29	82.73	78.42				

Table 5: Performance on RTE dataset with dividing SCPP and SCAP into different granularities. For T5-base, t=768 means the prompt is NOT divided. Configs surpass non-division settings are highlighted in gray.

dimension (t) and codebook size (r) pairs in our approach. We choose multiple values for K and divide the embeddings of dimension d into multiple vectors with sub-dimension t. We then determine rto satisfy $rtK + rmK \le 100d$, ensuring fewer parameters are used compared to PT with m = 100. Note that with T5-base model, t = 768 means no division on the embedding dimension. Tab. 5 shows that with an appropriate division, there is a performance gain compared to treating the embedding as a whole. SCPP achieves an optimal performance with t = 32, chosen for its fewer parameters than t = 384. For SCAP, optimal performance is achieved with t = 384. More complete experiments are in Appendix C.2. Note that the optimal parameters (t = 32, K = 24, r = 20 for SCPP and t = 384, K = 2, r = 24 for SCAP) chosen from this small task (RTE) are then applied to ALL the datasets when using our approach with the T5-base model in the experiments.

Ablation on *SCPP* **and** *SCAP***.** We train *SCPP* and *SCAP* individually, initializing them with a random Gaussian distribution. Tab. 6 shows that when using *SCPP* individually, the average performance on GLUE, SueprGLUE and MRQA improves 1.2%,

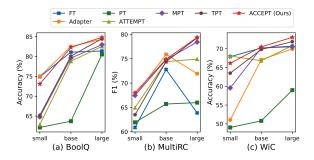


Figure 3: Performance on BoolQ, MultiRC and Wic datasets with different model sizes (T5-small, T5-base and T5-large). Our method shows improved performance as the model size increases and reaches SOTA on larger model, showcasing the potentional of ACCEPT.

SCPP	SCAP	GLUE	SuperGLUE	MRQA
X	Х	85.9	76.5	73.0
\checkmark	X	87.1	77.8	73.5
Х	\checkmark	87.0	77.5	73.3
\checkmark	\checkmark	87.9	78.3	73.6

Table 6: Effectiveness of Soft-weighted Codebook Prepended and Added prompts. The optimal performance is achieved by both *SCPP* and *SCAP* combined.

1.3% and 0.5%, respectively. Similarly, there are 1.1%, 1.0% and 0.3% performance gain when using SCAP individually. We find that the performance gain is relatively small on QA tasks. Improvement in the generation of longer sentences with ACCEPT is left as a future work. With both SCPP and SCAP, our approach achieves the best performances with 2.0%, 1.8% and 0.6% gain on each of the three benchmark, indicating the importance of both our designs. More detailed results on each dataset are in Appendix C.3.

Model Scaling. We explore the effect of different model sizes (T5-small, T5-base and T5-large) with our method on BoolQ, MultiRC and WiC datasets in Fig. 3. Our method demonstrates increased performance improvement with larger language model backbones, highlighting ACCEPT's adaptability with bigger models. We also provide the results of fully fine-tuning (FT), Adapter, Prompt Tuning (PT), MPT, and TPT for comparison. ACCEPT demonstrates competitive performance across all model scales. Notably, the tunable parameters of our approach are much fewer than those in FT, Adapter, and ATTEMPT. Despite this, we achieve state-of-the-art performance on all three datasets with T5-large (770M), which is a highly encouraging result given the reduced parameter count.

To further study the capabilities and possibilities

Method	GLUE
PT	85.6
DePT	86.4
TPT	88.4
ACCEPT (Ours)	88.5

Table 7: Performance on GLUE with T5-3B. We outperform all PT, DePT and achieve a 0.1 improvement over TPT with less parameters.

Method	RTE
PT^{\dagger}	88.49
$DePT^{\dagger}$	89.92
ACCEPT (Ours)	91.37

Table 8: Performance of Flan-T5-11B on RTE dataset. Our method outperforms both PT and DePT. †The results are reproduced by us.

Method	#Para.	SST-2
PT	417.8K	94.48
DePT	413.4K	94.95
ACCEPT (Ours)	405K	95.64

Table 9: Performance of Llama-2-7B model on SST-2 dataset. Our method outperforms PT and DePT. PT and DePT results are sourced from (Shi and Lipani, 2024).

of ACCEPT on large language models, We conduct the experiments with billion-parameter models including T5-3B, Flan-T5-11B and Llama-2-7B. Tab. 7 shows that ACCEPT achieves the stateof-the-art average accuracy on GLUE benchmark with T5-3B. ACCEPT surpasses the vanilla PT and other prompt tuning methods including DePT and TPT. Notably, we achieve a 0.1% improvement with much fewer parameters than TPT, which is an impressive result. Flan-T5 is an enhanced version of T5 model by fine-tuning T5 on 1,800 downstream tasks. We further select the 11 billionparameter version and investigate the effectiveness of ACCEPT on large language models. Due to the huge computation resource required, we select the RTE dataset for evaluation. Tab. 8 shows that AC-CEPT outperforms both PT and DePT on the RTE dataset. This indicates the potential and capability of ACCEPT incorporating large-scale models. We also evaluate our method using Llama-based models. Initially, we attempted to reproduce the results from (Shi and Lipani, 2024) which uses the auto-regression generated output for classification. However, we found it challenging to achieve the same level of accuracy by this approach. To tackle this, we added a trainable linear head to output the probability distribution for classification. The results are shown in Tab. 9. Our approach outperforms both PT and DePT on the SST-2 dataset by 1.16 and 0.69 with Llama-2-7B. This demonstrates the excellent capability of our method with large language models (LLMs), highlighting its potential for adaptation to future LLM architectures.

Method	GLUE	SuperGLUE
PT^{\dagger}	84.8	60.0
DePT	85.9	76.5
Init. method of ACCEPT		
Random	87.1	76.5
Intermediate task	87.5	77.6
Target task	<u>87.1</u>	<u>77.2</u>

Table 10: Performance of ACCEPT on GLUE and SuperGLUE with different prompt initialization. All three strategies outperforms PT and DePT, showing our method's robustness.

Prompt Initialization. We further analyze how initialization affects the performance. We conduct three initialization settings, (1) Random initialization: Both the codebooks and weights are initialized with a random Gaussian Distribution; (2) Intermediate task initialization: SPoT (Vu et al., 2022) has shown that initializing prompts with the pretrained weights from the tasks of a similar nature can benefit the training of the target task. (3) Target task initialization: By first pretraining the codebooks and the weights of SCPP and SCAP respectively on the target task, both of them are then served as the initialization of AC-CEPT. Tab. 10 shows that our method achieves better performances than PT and DePT with all three strategies, revealing the robustness and effectiveness of ACCEPT. Moreover, intermediate task initialization strategy yields the best performances. We conjecture that the pretrained codebooks and weights from intermediate task of a similar nature helps the target task transfer more easily, providing additional knowledge and surpasses the performances of random or target task initialization. Detailed results are provided in Appendix C.1.

Prompt Length.We evaluate the impact of different prompt lengths (m) on model performance and training time, as shown in Fig. 4. The experiments are conducted on the MRPC and STS-B datasets with m values of $\{0, 20, 40, 60, 80, 100\}$, while maintaining the same level of training parameters across all settings. The results indicate that as m increases, the training time also rises. Notably, our approach achieves peak accuracy in both datasets with m=60, making it our optimal choice for the prompt length setting.

5 Conclusion

In this paper, we present ACCEPT, a novel prompt tuning method based on product quantization. As compared with other PT methods, the proposed method allows versatile and efficient prompt learn-

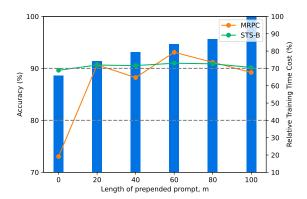


Figure 4: Performance on the MRPC and STS-B datasets and their relative training time (normalized to the one with m=100) for various prompt lengths $m=\{20,40,60,80,100\}$. Both datasets show the best performance at m=60.

ing by subdividing prompt embeddings and computing each subprompt with the linear combination of learnable codewords and weights. Extensive experiments demonstrate that ACCEPT achieves outstanding performance across various NLP tasks. Furthermore, we also show the proposed approach is capable of being effectively adapted to billion-parameter models and achieves decent results.

While we currently use all codewords for linear combination, we aim to explore sparse representations in the future work. Besides, we plan to extend our research scope by applying ACCEPT to a wider range of tasks with a more diverse set of LLMs.

Limitations

While our extensive experiments across 17 datasets highlight the effectiveness of ACCEPT, it's important to acknowledge some additional considerations. Our method introduces some extra hyperparameters, such as determining the optimal sub-dimension t, which requires some extra computational efforts. Moreover, ACCEPT involves managing two distinct learning rates for *SCPP* and *SCAP*. Additionally, due to the significant resource requirements of the models with tens of billions of parameters, our experiments were conducted on a limited number of datasets. Future work will aim to explore ACCEPT on a broader range of datasets and larger models to further validate its efficacy.

Acknowledgements

This work was supported in part under grants NSTC 112-2634-F-002-005, NSTC112-2634-F-006-002, NSTC 112-2221-E-002-132-MY3, and NTU under grants 113L900902.

References

- Stefanos Angelidis, Reinald Kim Amplayo, Yoshihiko Suhara, Xiaolan Wang, and Mirella Lapata. 2021. Extractive opinion summarization in quantized transformer spaces. *Transactions of the Association for Computational Linguistics*, 9.
- Akari Asai, Moh ammadreza Salehi, Matthew E Peters, and Hannaneh Hajishirzi. 2022. Attempt: Parameter-efficient multi-task tuning via attentional mixtures of soft prompts. In *EMNLP*.
- Rishabh Bhardwaj, Amrita Saha, Steven CH Hoi, and Soujanya Poria. 2022. Vector-quantized input-contextualized soft prompts for natural language understanding. In *EMNLP*.
- Tom Brown, Benjamin Mann, Nick Ryder, Melanie Subbiah, Jared D Kaplan, Prafulla Dhariwal, Arvind Neelakantan, Pranav Shyam, Girish Sastry, Amanda Askell, et al. 2020. Language models are few-shot learners. In *NeurIPS*.
- Daniel Cer, Mona Diab, Eneko Agirre, Inigo Lopez-Gazpio, and Lucia Specia. 2017. Semeval-2017 task 1: Semantic textual similarity-multilingual and cross-lingual focused evaluation. In *Proceedings of the 11th International Workshop on Semantic Evaluation (SemEval-2017)*.
- Christopher Clark, Kenton Lee, Ming-Wei Chang, Tom Kwiatkowski, Michael Collins, and Kristina Toutanova. 2019. Boolq: Exploring the surprising difficulty of natural yes/no questions. In *NAACL*.
- Marie-Catherine De Marneffe, Mandy Simons, and Judith Tonhauser. 2019. The commitmentbank: Investigating projection in naturally occurring discourse. In *proceedings of Sinn und Bedeutung*.
- Dorottya Demszky, Kelvin Guu, and Percy Liang. 2018. Transforming question answering datasets into natural language inference datasets. *arXiv preprint arXiv:1809.02922*.
- Bill Dolan and Chris Brockett. 2005. Automatically constructing a corpus of sentential paraphrases. In *Third international workshop on paraphrasing* (*IWP2005*).
- Matthew Dunn, Levent Sagun, Mike Higgins, V Ugur Guney, Volkan Cirik, and Kyunghyun Cho. 2017. Searchqa: A new q&a dataset augmented with context from a search engine. *arXiv preprint arXiv:1704.05179*.
- Adam Fisch, Alon Talmor, Robin Jia, Minjoon Seo, Eunsol Choi, and Danqi Chen. 2019. Mrqa 2019 shared task: Evaluating generalization in reading comprehension. In *Proceedings of the 2nd Workshop on Machine Reading for Question Answering*.
- Tianyu Gao, Adam Fisch, and Danqi Chen. 2021. Making pre-trained language models better few-shot learners. *IJCNLP*.

- Danilo Giampiccolo, Bernardo Magnini, Ido Dagan, and William B Dolan. 2007. The third pascal recognizing textual entailment challenge. In *Proceedings of the ACL-PASCAL workshop on textual entailment and paraphrasing*.
- Neil Houlsby, Andrei Giurgiu, Stanislaw Jastrzebski, Bruna Morrone, Quentin De Laroussilhe, Andrea Gesmundo, Mona Attariyan, and Sylvain Gelly. 2019. Parameter-efficient transfer learning for nlp. In *ICML*. PMLR.
- Edward J Hu, Yelong Shen, Phillip Wallis, Zeyuan Allen-Zhu, Yuanzhi Li, Shean Wang, Lu Wang, and Weizhu Chen. 2021. Lora: Low-rank adaptation of large language models. In *ICLR*.
- Hamish Ivison and Matthew E Peters. 2022. Hyperdecoders: Instance-specific decoders for multi-task nlp. In *EMNLP*.
- Herve Jegou, Matthijs Douze, and Cordelia Schmid. 2010. Product quantization for nearest neighbor search. *IEEE transactions on pattern analysis and machine intelligence*, 33(1).
- Daniel Khashabi, Snigdha Chaturvedi, Michael Roth, Shyam Upadhyay, and Dan Roth. 2018. Looking beyond the surface: A challenge set for reading comprehension over multiple sentences. In *NAACL*.
- Tushar Khot, Ashish Sabharwal, and Peter Clark. 2018. Scitail: A textual entailment dataset from science question answering. volume 32.
- Tom Kwiatkowski, Jennimaria Palomaki, Olivia Redfield, Michael Collins, Ankur Parikh, Chris Alberti, Danielle Epstein, Illia Polosukhin, Jacob Devlin, Kenton Lee, et al. 2019. Natural questions: a benchmark for question answering research. *Transactions of the Association for Computational Linguistics*, 7.
- Brian Lester, Rami Al-Rfou, and Noah Constant. 2021. The power of scale for parameter-efficient prompt tuning. In *EMNLP*.
- Hector Levesque, Ernest Davis, and Leora Morgenstern. 2012. The winograd schema challenge. In *Thirteenth international conference on the principles of knowledge representation and reasoning*.
- Xiang Lisa Li and Percy Liang. 2021. Prefix-tuning: Optimizing continuous prompts for generation. In *IJCNLP*.
- Haokun Liu, Derek Tam, Mohammed Muqeeth, Jay Mohta, Tenghao Huang, Mohit Bansal, and Colin A Raffel. 2022a. Few-shot parameter-efficient fine-tuning is better and cheaper than in-context learning. *NeurIPS*, 35.
- Xiao Liu, Kaixuan Ji, Yicheng Fu, Weng Lam Tam, Zhengxiao Du, Zhilin Yang, and Jie Tang. 2022b. P-tuning v2: Prompt tuning can be comparable to fine-tuning universally across scales and tasks. *ACL*.

- Rabeeh Karimi Mahabadi, Sebastian Ruder, Mostafa Dehghani, and James Henderson. 2021. Parameter-efficient multi-task fine-tuning for transformers via shared hypernetworks. In *ACL*.
- Giangiacomo Mercatali and André Freitas. 2021. Disentangling generative factors in natural language with discrete variational autoencoders. In *EMNLP*.
- Mohammad Taher Pilehvar and Jose Camacho-Collados. 2018. Wic: the word-in-context dataset for evaluating context-sensitive meaning representations. In *NAACL*.
- Colin Raffel, Noam Shazeer, Adam Roberts, Katherine Lee, Sharan Narang, Michael Matena, Yanqi Zhou, Wei Li, and Peter J Liu. 2020. Exploring the limits of transfer learning with a unified text-to-text transformer. 21(140).
- Pranav Rajpurkar, Jian Zhang, Konstantin Lopyrev, and Percy Liang. 2016. Squad: 100,000+ questions for machine comprehension of text. In *EMNLP*.
- Aurko Roy and David Grangier. 2019. Unsupervised paraphrasing without translation. In *ACL*.
- Aurko Roy, Ashish Vaswani, Arvind Neelakantan, and Niki Parmar. 2018. Theory and experiments on vector quantized autoencoders. *arXiv preprint arXiv:1805.11063*.
- Andreas Rücklé, Gregor Geigle, Max Glockner, Tilman Beck, Jonas Pfeiffer, Nils Reimers, and Iryna Gurevych. 2021. Adapterdrop: On the efficiency of adapters in transformers. EMNLP.
- Timo Schick and Hinrich Schütze. 2021. It's not just size that matters: Small language models are also few-shot learners. In *NAACL*.
- Zhengxiang Shi and Aldo Lipani. 2024. Dept: Decomposed prompt tuning for parameter-efficient finetuning. In *ICLR*.
- Richard Socher, Alex Perelygin, Jean Wu, Jason Chuang, Christopher D Manning, Andrew Y Ng, and Christopher Potts. 2013. Recursive deep models for semantic compositionality over a sentiment treebank. In *EMNLP*.
- Yusheng Su, Xiaozhi Wang, Yujia Qin, Chi-Min Chan, Yankai Lin, Huadong Wang, Kaiyue Wen, Zhiyuan Liu, Peng Li, Juanzi Li, et al. 2021. On transferability of prompt tuning for natural language processing. In *NAACL*.
- Yi-Lin Sung, Jaemin Cho, and Mohit Bansal. 2022. Lst: Ladder side-tuning for parameter and memory efficient transfer learning. In *NeurIPS*, volume 35.
- Adam Trischler, Tong Wang, Xingdi Yuan, Justin Harris, Alessandro Sordoni, Philip Bachman, and Kaheer Suleman. 2016. Newsqa: A machine comprehension dataset. In *ACL*.

- Aaron Van Den Oord, Oriol Vinyals, et al. 2017. Neural discrete representation learning. *NeurIPS*, 30.
- Tu Vu, Brian Lester, Noah Constant, Rami Al-Rfou, and Daniel Cer. 2022. Spot: Better frozen model adaptation through soft prompt transfer. In *ACL*.
- Alex Wang, Yada Pruksachatkun, Nikita Nangia, Amanpreet Singh, Julian Michael, Felix Hill, Omer Levy, and Samuel Bowman. 2019. Superglue: A stickier benchmark for general-purpose language understanding systems. *NeurIPS*, 32.
- Alex Wang, Amanpreet Singh, Julian Michael, Felix Hill, Omer Levy, and Samuel R Bowman. 2018. Glue: A multi-task benchmark and analysis platform for natural language understanding. In *ICLR*.
- Sinong Wang, Han Fang, Madian Khabsa, Hanzi Mao, and Hao Ma. 2021. Entailment as few-shot learner. *arXiv preprint arXiv:2104.14690*.
- Zhen Wang, Rameswar Panda, Leonid Karlinsky, Rogerio Feris, Huan Sun, and Yoon Kim. 2023. Multitask prompt tuning enables parameter-efficient transfer learning. In *ICLR*.
- Alex Warstadt, Amanpreet Singh, and Samuel R Bowman. 2019. Neural network acceptability judgments. Transactions of the Association for Computational Linguistics, 7.
- Adina Williams, Nikita Nangia, and Samuel R Bowman. 2018. A broad-coverage challenge corpus for sentence understanding through inference. In *NAACL*.
- Jiaxiang Wu, Cong Leng, Yuhang Wang, Qinghao Hu, and Jian Cheng. 2016. Quantized convolutional neural networks for mobile devices. In *CVPR*.
- Muling Wu, Wenhao Liu, Jianhan Xu, Changze Lv, Zixuan Ling, Tianlong Li, Longtao Huang, Xiaoqing Zheng, and Xuan-Jing Huang. 2023. Parameter efficient multi-task fine-tuning by learning to transfer token-wise prompts. In *EMNLP*.
- Zhilin Yang, Peng Qi, Saizheng Zhang, Yoshua Bengio, William W Cohen, Ruslan Salakhutdinov, and Christopher D Manning. 2018. Hotpotqa: A dataset for diverse, explainable multi-hop question answering. In *EMNLP*.
- Tan Yu, Junsong Yuan, Chen Fang, and Hailin Jin. 2018. Product quantization network for fast image retrieval. In *ECCV*.
- Elad Ben Zaken, Shauli Ravfogel, and Yoav Goldberg. 2022. Bitfit: Simple parameter-efficient fine-tuning for transformer-based masked language-models. *ACL*.
- Sheng Zhang, Xiaodong Liu, Jingjing Liu, Jianfeng Gao, Kevin Duh, and Benjamin Van Durme. 2018. Record: Bridging the gap between human and machine commonsense reading comprehension. *arXiv* preprint arXiv:1810.12885.

Appendix

A Experimental Setting

We use PyTorch¹, huggingface transformers² and huggingface PEFT³ to implement our work. GLUE⁴, SuperGLUE⁵ and MRQA 2019 Shared Task⁶ are downloaded from huggingface dataset. We use the original T5 checkpoint rather than the LM-adapted 1.1 version (Lester et al., 2021). We modified codes based on DePT's repository⁷. We mainly cite the experiment results from Wu et al. (2023) and Shi and Lipani (2024). We typically use m = 60 for the length of SCPP, and set the maximum sequence length l to 256, which also corresponds to the length of SCAP (except using 348 for MultiRC following Shi and Lipani (2024)). We partition SCPP and SCAP into K=24 and K=2subsections, respectively. The associated r is calculated by the equation $rd + rmK \le md$ for each model with dimension d. As for the experiments using the Llama-2-7B model, we modified codes based on Petals' repository⁸. We use a learning rate of 3e-3 for SCPP and 5e-5 for SCAP. The weight decay is 1e-2 and 1e-3, respectively, with a batch size of 32.

B Task and Dataset Details

We list the detailed information, including numbers of training, evaluation and testing samples, task types and evaluation metrics of each dataset which has been used in our experiments in Tab. 11. We utilize a diverse range of datasets covering various NLU tasks, including Natural Language Inference (NLI), Paraphrase Detection, and Sentiment Analysis. Additionally, we explore different types of Question Answering (QA) tasks, such as extractive and boolean QA. The effectiveness and generalizability of ACCEPT are demonstrated across these tasks in Tab. 1 and Tab. 2.

C More Details of Experiments

In this section, we present more comprehensive experiments.

8https://github.com/bigscience-workshop/
petals

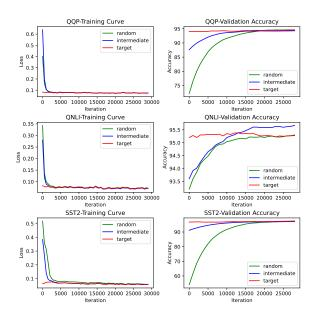


Figure 5: Training curve (left) and validation accuracy curve (right) comparison between different prompt initialization strategies across QQP, QNLI and SST-2.

C.1 Details of Prompt Initialization

Tab. 13 and Tab. 15 present the results for each dataset using three initialization strategies. The majority of performances improved with either intermediate task initialization or target task initialization, demonstrating the effectiveness of prelearning knowledge before transferring it to the target tasks, aligning with SPoT (Vu et al., 2022).

In addition, we present a comparison of the training curves and validation curves using different methods of prompt initialization across QQP, QNLI and SST-2 datasets, as shown in Figure 5. It can be observed that initializing with an intermediate task or target task helps the target task transfer more easily, resulting in faster convergence and better performance.

C.2 Details of Different Granularity of Subdivision.

We have shown the performance of different subdimension (t) and codebook size (r) pairs in Tab. 5. We present more results in Tab. 12 by selecting total 8 factors of the model dimension (d=768 for T5base) and conduct the experiments for each setting on RTE dataset. Tab. 12 shows that with an appropriate division, multiple configurations surpass the performance of not dividing prompts (t=768), which demonstrate the effectiveness of PQ. We select t=32, K=24, r=20) for SCPP and t=384, K=2, r=24) for SCAP as the fi-

https://pytorch.org/

²https://github.com/huggingface/transformers

³https://github.com/huggingface/peft

⁴https://huggingface.co/datasets/glue

⁵https://huggingface.co/datasets/super_glue

⁶https://huggingface.co/lucadiliello

⁷https://github.com/ZhengxiangShi/DePT

Dataset Name	Benchmark	#Train	#Valid	#Test	Task Type	Metric
MNLI	GLUE	392,702	9,832	9,815	Natural Language Inference (NLI)	accuracy
QQP	GLUE	362,846	1,000	40,431	Paraphrase Detection	accuracy/F1
QNLI	GLUE	103,743	1,000	5,463	NLI	accuracy
SST-2	GLUE	66,349	1,000	872	Sentiment Analysis	accuracy
STS-B	GLUE	5,749	750	750	Sentence Similarity	Pearson/Spearman corr.
MRPC	GLUE	3,668	204	204	Paraphrase Detection	accuracy/F1
RTE	GLUE	2,490	138	139	NLI	accuracy
CoLA	GLUE	8,551	521	522	Acceptability	Matthews corr.
MultiRC	SuperGLUE	27,243	2,424	2,424	Question Answering (QA)	<u>F1</u> /EM
BoolQ	SuperGLUE	9,427	1,635	1,635	Boolean QA	accuracy
WiC	SuperGLUE	5,428	319	319	Word Sense Disambiguation	accuracy
WSC	SuperGLUE	554	52	52	Commonsense Reasoning	accuracy
CB	SuperGLUE	250	28	28	NLI	accuracy
ReCoRD	SuperGLUE	137,484	1,370	15,176	Commonsense Reasoning	<u>F1</u> /EM
NaturalQuestions	MRQA 2019	103,071	1,000	12,836	Extractive QA	<u>F1</u> /EM
HotpotQA	MRQA 2019	71,928	1,000	5,901	Extractive QA	<u>F1</u> /EM
SearchQA	MRQA 2019	116,384	1,000	16,980	Extractive QA	<u>F1</u> /EM
NewsQA	MRQA 2019	73,160	1,000	4,212	Extractive QA	<u>F1</u> /EM
SQuAD	MRQA 2019	86,599	1,000	10,570	Extractive QA	<u>F1</u> /EM

Table 11: Detailed information of all datasets used in our experiments. For datasets that originally use two metrics, we designate the underlined metric as our primary evaluation measure following prior works (Asai et al., 2022; Shi and Lipani, 2024).

	Soft-weighted Codebook Prepended Prompt (SCPP)										
(t, r)	(16, 12)	(32, 20)	(64, 30)	(96, 36)	(128, 40)	(192, 45)	(256, 48)	(384, 51)	(768, 55)		
#Para.	74496	74880	75360	75648	75840	76080	76224	76008	76260		
Acc.	77.70	82.73	79.14	82.73	79.14	81.29	77.70	82.73	81.29		
		S	Soft-weigh	ted Codeb	ook Added	Prompt (S	CAP)				
(t, r)	(16, 2)	(32, 4)	(64, 8)	(96, 10)	(128, 13)	(192, 17)	(256, 20)	(384, 24)	(768, 30)		
#Para.	72192	73728	76800	74240	76032	76544	76800	76800	76800		
Acc.	78.42	77.70	76.98	76.98	79.86	78.42	81.29	82.73	78.42		

Table 12: Performance on RTE dataset with dividing the SCPP and SCAP into different granularities. Note that for T5-base, t=768 means the prompt is NOT divided.

Init. Method	GLUE								SuperGLUE						
	MNLI	QQP	QNLI	SST-2	STS-B	MRPC	RTE	CoLA	Avg.	Multi	Bool	WiC	WSC	CB	Avg.
Random	85.7	90.2	93.0	94.3	91.0	93.1	84.2	65.2	87.1	74.5	81.0	70.5	67.3	92.9	77.2
Intermediate task	85.9	90.2	93.3	94.2	91.0	92.7	86.3	66.4	87.5	73.5	82.3	68.7	67.3	96.4	77.6
Target task	85.9	90.4	93.1	94.5	91.0	91.7	81.3	68.8	87.1	74.9	81.8	69.0	67.3	92.9	77.2

Table 13: Performance on GLUE and SuperGLUE with different prompt initialization.

SCDD	SCAD		GLUE MNLI QQP QNLI SST-2 STS-B MRPC RTE CoLA Avg.									SuperGLUE				
SCII	SCAI	MNLI	QQP	QNLI	SST-2	STS-B	MRPC	RTE	CoLA	Avg.	Multi	Bool	WiC	WSC	CB	Avg.
X	Х	85.0	90.4	93.2	94.2	90.8	90.7	79.1	63.8	85.9	74.3	79.3	68.7	67.3	92.9	76.5
\checkmark	X	85.9	90.3	93.2	94.3	91.0	91.7	82.7	67.5	87.1	74.3	80.9	70.2	67.3	96.4	77.8
X	\checkmark	86.0	90.4	93.2	94.3	91.1	90.7	82.7	66.8	87.0	75.4	81.2	67.4	67.3	96.4	77.5
\checkmark	\checkmark	85.9	90.4	93.1	94.5	91.0	93.1	86.3	68.8	87.9	74.9	82.3	70.5	67.3	96.4	78.3

Table 14: Ablation study of SCPP and SCAP on GLUE and SuperGLUE benckmarks. We provide the performance of each dataset.

nal decision considering both the performance and parameter efficiency, applying to all datasets.

C.3 Details of Ablation on SCPP and SCAP.

In the main paper, we provide the average performances on GLUE/SuperGLUE benchmarks and

Init. Method	MRQA							
		HP						
Random	73.47	76.74	78.59	64.63	73.36			
Intermediate task	72.71	76.98	78.47	64.44	73.15			
Random Intermediate task Target task	73.61	77.10	78.91	64.62	73.55			

Table 15: Performance on MRQA 2019 Shared Task with different prompt initialization.

SCPP	SCAP	MRQA							
SCII	SCAI	NQ	HP	SQA	News	Avg.			
X	Х	$73.2_{0.1}$	$76.8_{0.3}$	$77.6_{0.2}$	$64.4_{0.1}$	73.0			
\checkmark	X	$73.8_{0.05}$	$76.9_{0.01}$	$78.8_{0.2}$	$64.7_{0.1}$	73.5			
X	\checkmark	$73.4_{0.2}$	$76.8_{0.5}$	$78.5_{0.2}$	$64.3_{0.1}$	73.3			
\checkmark	\checkmark	$73.6_{0.05}$	$77.1_{0.1}$	$78.9_{0.01}$	$64.6_{0.06}$	73.6			

Table 16: Ablation study of *SCPP* and *SCAP* on MRQA 2019 Shared Task. We report the average F1 and standard deviation of three experiments with different seeds.

MRQA 2019 Shared Task in Tab. 6. Here we provide the performance on each dataset in Tab. 14 and Tab. 16. The results of most datasets show improvements when using either *SCPP* or *SCAP* individually, and are the best performances when both are applied simultaneously, further validating the effectiveness of ACCEPT.