FIBER: Fill-in-the-Blanks as a Challenging Video Understanding Evaluation Framework

Santiago Castro Ruoyao Wang Pingxuan Huang Ian Stewart Oana Ignat Nan Liu Jonathan C. Stroud Rada Mihalcea University of Michigan – Ann Arbor, USA

sacastro@umich.edu



Two children throw ______ at each other as a video is captured in slow motion. **Correct answers:** balloons, balloons filled with water, balloons of water, pink balloon, pink water balloon, things, water, water balloons, water-filled balloons



Correct answers: child, drummer, fu-

ture drummer, girl, kid, little girl, little

kid, musician, small child, young girl

playing the drums.

sits at a drum set and practices



A boy is trying to comb his hair while _____ dries it.

Correct answers: another person, friend, girl, his sister, his sister with hairdryer, person, young woman

Figure 1: Three examples from the FIBER dataset, each including three video frames, the caption, the blanked answers from the original caption together with the collected answers (all answers normalized, see Section 3.2).

Abstract

We propose fill-in-the-blanks as a video understanding evaluation framework and introduce FIBER – a novel dataset consisting of 28,000 videos and descriptions in support of this evaluation framework. The fill-in-the-blanks setting tests a model's understanding of a video by requiring it to predict a masked noun phrase in the caption of the video, given the video and the surrounding text. The FIBER benchmark does not share the weaknesses of the current state-of-the-art language-informed video understanding tasks, namely: (1) video question answering using multiple-choice questions, where models perform relatively well because they exploit linguistic biases in the task formulation, thus making our framework challenging for the current state-of-the-art systems to solve; and (2) video captioning, which relies on an open-ended evaluation framework that is often inaccurate because system answers may be perceived as incorrect if they differ in form from the ground truth. The FIBER dataset and our code are available at https: //lit.eecs.umich.edu/fiber/.

1 Introduction

Despite current progress on multimodal (textual and visual) representations, *language-informed video understanding* is still a very challenging task for machine learning systems (Zhang et al., 2021; Li et al., 2021). This is due in large part to the task setup and the dataset construction. Current video understanding datasets often have at least one of two major limitations. First, they have limited application value. E.g., multiple-choice questions (Lei et al., 2018; Tapaswi et al., 2016; Jang et al., 2017; Castro et al., 2020) do not reflect real-world tasks. Second, they are based on subjective evaluation metrics, e.g., video captioning (Tran et al., 2016; Krishna et al., 2017; Zhou et al., 2018; Wang et al., 2019)), and are therefore hard to evaluate automatically, as the ground truth can be expressed in different ways. In this paper, we address these limitations by introducing a new dataset named FIBER that collects multiple perspectives on the same video, focusing on noun phrases as a proxy for different entities and their interactions in the video. Our data focuses on recall and tests the ability of models to capture a wide range of possible interpretations for a particular aspect of a video.

We construct the FIBER dataset by systematically blanking captions from an existing video captioning dataset named VaTeX (Wang et al., 2019) and by providing additional correct answers for the blanks. VaTeX is a video captioning dataset that contains 40,000 10-second YouTube videos with 10 English captions per video.¹ We build our

¹Licensed under Creative Commons, more information here: https://eric-xw.github.io/ vatex-website/index.html.

video fill-in-the-blanks dataset by blanking random noun phrases from one of the English captions for each video, from a subset of VaTeX consisting of 28,000 videos. Through extensive analyses, we show that the blanked noun phrases are essential for understanding important visual aspects from the video.

To address the fill-in-the-blanks task, we propose a Transformer-based (Vaswani et al., 2017) multimodal model. Our experiments show that our best multimodal model achieves a token-level F1 score of 71.4 while the F1 score of crowd workers is 82.5, indicating that this task is challenging for video and text understanding.

The contribution of this work is threefold: (1) We propose a novel fill-in-the-blanks task as an evaluation framework that addresses the drawbacks associated with previous approaches to video understanding. In support of this framework, we introduce FIBER, which is a novel dataset of 28,000 videos and fill-in-the-blanks captions with multiple correct answers. (2) We propose several unimodal baselines and two multimodal models for solving this task. (3) We provide a detailed analysis of the data to measure the diversity and complexity of the answers, and also conduct an error analysis of the models' performance, to gain insights into the blanked captions and videos that are hard for the models to solve.

2 Related Work

Language-informed video understanding is a complex task that has been extensively addressed in the multimodal (natural language and computer vision) machine learning research through diverse tasks and benchmarks.

Multiple-Choice Video Understanding. Multiple-choice benchmarks consist of identifying the only correct answer from a set of distractors, where the set of possible answers varies depending on the input. Video Question Answering (Video QA), a popular format, consists of answering questions based on the video content. Numerous multiple-choice Video Understanding benchmarks have been proposed such as TVQA (Lei et al., 2018), MovieQA (Tapaswi et al., 2016), TGIF-QA (Jang et al., 2017) (Repetition Action and State Transition tasks), LifeQA (Castro et al., 2020), PororoQA (Kim et al., 2017), MarioQA (Mun et al., 2017), VCQA (Zhu et al., 2017), VideoMCC (Tran et al., 2016), and ActivityNet

QA (Yu et al., 2019). However, they provide choices and are thus easier to solve than generating arbitrary text. A further drawback is that the performance without the visual input is generally already high as models are able to exploit biases in the dataset (Agrawal et al., 2018) or they count on other modalities that overlap in functionality with the visual one.

Video Captioning. Video Captioning consists of generating a piece of text that describes a given video. This task can be carried out using multiple datasets such as ActivityNet Captions (Krishna et al., 2017) (also features Dense-Captioning), YFCC100M (Thomee et al., 2016), (Alayrac et al., 2016), DiDeMo (Anne Hendricks et al., 2017), MSR-VTT (Xu et al., 2016), YouCook2 (Zhou et al., 2018), How2 (Sanabria et al., 2018), HowTo100M (Miech et al., 2019), VaTeX (Wang et al., 2019), TGIF (Li et al., 2016), MovieNet (Huang et al., 2020), LSMDC (Rohrbach et al., 2017), TGIF-QA (Li et al., 2016) (Frame QA task). Due to the diversity of captions provided, Video Captioning benchmarks do not present a high human agreement and are thus hard to evaluate automatically with certainty (Aafaq et al., 2019).

Video Understanding Based on Filling Blanks. VideoBERT (Sun et al., 2019b), CBT (Sun et al., 2019a), UniVL (Luo et al., 2020), ActBERT (Zhu and Yang, 2020), and HERO (Li et al., 2020) methods propose masking random parts of the input from text and video pairs for training. However, they do this only for the purpose of system training and do not use the framework to test and evaluate video understanding. The only exception is MovieFIB (Maharaj et al., 2017) which employs a video fill-in-the-blanks scheme, based on LSMDC (Rohrbach et al., 2017) for both training and evaluation. However, these methods have several drawbacks. They blank a single word, which makes it easier to guess; they evaluate correctness with a single ground-truth answer per caption; and they focus on the movies domain (we focus on YouTube videos).

Concurrent Work. The most similar work to ours is VidQAP (Sadhu et al., 2021), which presents an evaluation framework to fill in blanks with phrases using semantic roles based on ActivityNet Captions (Krishna et al., 2017) and Charades (Sigurdsson et al., 2016); unlike this existing work, we design our benchmark to feature a high

human accuracy (avoiding ActivityNet Captions as it is contextualized, collecting multiple correct answers, and showing a high human performance). Our work is also close to (Yang et al., 2021) on evaluating the use of free-form QA; however, they employ a small vocabulary and no human accuracy that serves as an upper bound for the task.

The novelty of our work lies in our use of a hard task (a considerable gap between human and best model performance) that measures a form of video understanding while at the same time yielding a high human performance due to the large number of possible correct answers we collected (\sim 13 per caption) from multiple annotators (\sim 9 per caption).

3 Video Fill-in-the-Blanks Dataset

We construct FIBER – a large video understanding dataset that can evaluate the ability of a model to interpret and use a multimodal context by requiring the models to "fill in" (generate) a "blank" (a missing constituent) in this context. We build FIBER by following two main steps: (1) data generation, where we compile a large set of video-caption pairs with selectively blanked words; and (2) data annotation, where crowd workers provide additional valid answers for these blanks.

Note that we could also develop a fill-in-theblanks dataset by completing only the first step: the data generation. However, this would result in only one valid answer (the original blanked word or phrase), which can lead to unfair evaluations that are too strict because of alternative correct answers being dismissed (e.g., "child" provided as an answer where the blanked word was "kid"). Other than manual annotations, we found no highquality method to automatically obtain additional correct answers. For example, "building" and "tshirt" in Table 7 are too dissimilar but both are correct, "pink" and "yellow" in Fig. 1 are semantically close but only one is correct.

3.1 Data Generation

The dataset is constructed starting with the Va-TeX (Wang et al., 2019) dataset. VaTeX is a multilingual video captioning dataset, consisting of over 41,250 video clips, each of which is taken from a unique public YouTube video, and lasts around 10 seconds. For each video clip, there are 10 English and 10 Chinese captions associated with it.

We produce blanked captions by blanking noun phrases in the English captions in VaTeX. We chose

to mask only noun phrases for three main reasons. First, noun phrases often require visual information for identification or understanding. They cover a large variety of information regarding visual content, as their head nouns can describe people, objects, scenes, events, and more. A model often needs to identify the related objects in the videos, as well as the properties of objects (e.g., color, number, or size) to fill the blank correctly.

Second, nouns are usually essential to understanding of *visual* content and serve as reliable predictors of the ability of a system to understand a video. Other phrases, such as verbs or adjectives, can more easily be guessed from the text only while ignoring the visual information. To illustrate, consider the example "A woman ______ in the pool," where a model can easily predict that the blank should be "swims" from the textual content only, which would not be the case for "A woman swims in _____", where the blank could be completed by sea, pool, lake, water, and other similar nouns.

Third, in preliminary experiments, we found that nouns lead to more robust annotations as compared to e.g., adjectives, which can have low interannotator agreement due to their subjectivity. As an example, consider the phrase "A _____ hill stands behind the house." where the blank could be filled with a color property, a size property, or another attribute.

For each video, we choose the first English caption that contains at least one noun phrase as detected by spaCy^2 (Honnibal et al., 2020), and randomly blank one of these noun phrases to generate an instance. Accordingly, we generate our training, validation, and test data starting with the VaTeX v1.1 training set, a random subset of size 1,000 from the validation set, and a random subset of size 1,000 from the test set, respectively.

3.2 Data Annotation

We performed a crowdsourced annotation procedure to collect additional correct answers for each blank in the validation and test sets. As highlighted earlier, the main reason for collecting these additional annotations is to reflect the natural diversity of language, and have multiple alternative answers for each blank.

We use Amazon Mechanical Turk (AMT) for the annotation. Figure 2 shows the annotation interface

²We used the model en_core_web_trf from spaCy v3. An error analysis identified only three tagging errors in a sample of 247 sentences.



Figure 2: Annotation interface.

and a highlight of the data collection instructions (additional guidelines were provided, not shown here for space reasons). For each blanked caption, workers were presented a video clip along with the corresponding masked caption. They were then asked to fill in the blank with a noun phrase.³ We also asked annotators to provide answers in a confidence-descending order (the first answer should be the most natural one to the annotator).

We presented five videos in each Human Intelligence Task (HIT). Nine workers annotated each of them with at least two answers for each blank. We paid a bonus for each extra answer for each blanked caption, from the second one to the fifth one, to encourage them to provide more answers. We calculated a \$12 hourly rate for a worker that provides at least five answers. We estimated the time to annotate one video to be 30 seconds. Consequently, the HIT pay rate was \$0.2, which could result in a total of \$0.5 with the added bonus. Additionally, we offered another type of bonus of \$0.2 to the worker with the largest number of correct answers for every HIT, to encourage them to provide more than five answers.

We required workers to be in Canada or the United States,⁴ and to have completed at least 1,000

Statistic	Original phrases	Annotated
Noun phrases (before	100%	95%
filtering)		
Unique answers per cap-	\sim	13.0 ± 4.14
tion		
Unique answers per cap-	\sim	2.63 ± 0.49
tion per annotator		
Characters per token	5.09 ± 1.89	5.27 ± 2.00
Tokens	1.47 ± 0.68	1.36 ± 0.68
Visual word use (color,	8.21%	3.31%
number, or size)		

Table 1: Summary statistics for the originally blanked phrases and the annotated answers. The token counts are computed after the text normalization. The statistics for the annotated answers correspond to the ones after filtering for noun phrases (see Section 3.2), except for the noun phrases percentage.

HITs on AMT with at least a 92% approval rate. The interface also checked that for a given worker and caption the answers were different. For this, we first normalized the answers by lower-casing, stripping punctuation and extra spaces, and removing the determiners "the", "a", and "an."

During the annotation, we manually reviewed a sample to identify cases of incorrectly tagged noun phrases (e.g., "inside" marked as a noun when it should be a preposition) and factually incorrect noun phrases (e.g., referring to bags as "eggs" without any information on the contents of the bags); we disqualified workers who consistently provided incorrect annotations. After collecting annotations, we filtered for noun phrases using the same method as before, based on whether the text is parsed as a noun phrase (including bare nouns, e.g. "man is walking"), a wh-phrase ("who is speaking"), a simple gerund ("eating is a good way to stay healthy"), or infinitive ("to eat is wonderful").

We compute summary statistics on the annotated data to determine the degree of similarity with the originally blanked phrases. The statistics are shown in Table 1. We find that, in general, annotators tend to provide \sim 3 unique answers for the provided data. Compared to the original phrases, annotators tend to use about the same number of tokens. Annotators also use visual words at a much lower rate than the original phrases, possibly because the task encouraged the annotators to generate as many distinct nouns as possible without regard to descriptive information.

3.3 Data Analysis

To further validate the utility of the annotations collected in this study, we provide an extensive

³We blanked multi-word spans for the task, rather than single-word noun phrases, because blanking a single noun at a time led to a lower annotator agreement in preliminary experiments, likely due to the lower likelihood of overlap. For example, annotator 1 might write "young boy" and annotator 2 might write "young child", which would have at least some overlap as compared to "boy" and "child" (no overlap).

⁴We restricted the task to these countries because it is a good proxy for proficient English speakers and because our task received lower-quality responses otherwise.

analysis of the answers (which is obtained from the union of the annotations and the originally blanked phrases).

We compute the most-frequent answers and find, as expected, that noun phrases related to "person" are the most frequent: the word "man" appears in 5.7% of total original phrases and 1.2% of total annotations (see Figure 5 in the Appendix). Note that our annotations have a long tail distribution, as the most-frequent noun phrase appears in only 1.2% of total annotations. In addition, we find that answers related to "person", such as "another person" are not trivial. On the contrary, in the third example in Fig. 1, for example, a model has to reason about the actions of both persons and distinguish between them. The other two examples in Fig. 1 also reflect how a model needs to understand both the video and the text in order to complete the blanks.

Figure 3 shows what kind of answers are depicted in the videos. This analysis shows the diversity and complexity of answers that a model needs to fill in, demonstrating a strong video understanding. As expected, the cluster *Person-related* has the most answers, followed by the clusters: *Objects* (e.g., shoes, glasses), *Places* (e.g., mountain, street), *Materials* (e.g., metal, wood), and *Body parts* (e.g., fingers, head). Note also that the *Person-related* cluster, among more typical answers such as "male" and "female", also contains complex and diverse answers such as "dancer", "workers", "musician" or "audience".

3.4 Human Agreement

To establish a reference for the machine models, we compute the agreement among annotators using the evaluation metrics described in Section 5.1, which we also use for model evaluation (Section 5.2).

Specifically, we apply a leave-one-out strategy to construct the "test set" and the "ground truth set." We compare the first answer provided by each crowd worker (which is their most natural/confident answer) against the complete set of answers provided by the other crowd workers, using maximum F1 score (token overlap) and maximum exact match (EM) as agreement metrics, as described in Section 5.1.

Table 2 shows the inter-annotator agreement. We show the mean values of the agreement metrics percaption and per-answer (recall there are multiple answers per caption, so in the former case we first average among the answers within the caption and




Figure 3: The 2D t-SNE (Van der Maaten and Hinton, 2008) representation of the clustering of the top 100 most frequent answers provided for the blanks. The answers are first converted to singular form, to avoid showing redundant information. The answers are represented using the pre-trained model stsb-roberta-base (Liu et al., 2019) with Sentence-BERT (Reimers and Gurevych, 2019). Each color represents a different cluster. The answers are manually mapped to the clusters by one of the authors.

Statistic	%
F1 first answers (per caption)	82.6 (± 15.7)
Exact Match first answers (per caption)	75.3 (± 19.7)
F1 first answers (per answer)	$70.0 (\pm 11.9)$
Exact Match first answers (per answer)	58.1 (± 16.3)

Table 2: Agreement statistics for answers (leave-one-worker-out-comparison; std. dev. in parentheses).

then across the captions). The higher rates of agreement at the caption level, compared to the answer level, indicate a high amount of answer diversity among the workers.

To validate the quality of the crowdsourced annotations, we also compare them against human annotations collected from two trusted annotators (both researchers at the University of Michigan). We sample 200 captions from the validation set and ask these two annotators to perform the same labeling task that the MTurk workers performed, and then compare their agreement with the crowdsourced data. The annotators obtain a per-caption average of 90.2% F1 score and 49.0% exact match accuracy, comparable to the agreement scores of the workers.

3.5 Limitations

We identify several limitations of our benchmark, which can be the objective of future work.

NPs vs. other phrases. By looking at a video and filling a blank caption with a noun phrase can sometimes indirectly capture other aspects such as actions (verbs, adverbs) and object quality (adjectives, modifiers). However, this is not always the case. This is especially true for noun phrases that are easier to guess (cf. Table 4).

Focus on human actions. Our data focuses mostly on human-related activities (e.g., sports), and may lack general representation available in other datasets related to animals, nature, and technology, to name a few.

Availability of the videos. As we build upon Va-TeX (Wang et al., 2019) and YouTube, some videos may become unavailable over time. To mitigate this issue, the VaTeX website offers to download pre-extracted video features.⁵

Efficiency of the data annotation process. Not all videos have multiple possible captions for noun phrases. For example, "the fork" may be the only reasonable answer for a given video and blanked caption, and annotators may not have anything else to add.

4 Multimodal Method for Video Fill-in-the-Blanks

We propose an encoder-decoder multimodal method to perform the task of video fill-in-theblanks. We first encode the text and visual modalities together to obtain a semantic representation of the blanked caption and video. The decoder uses the semantic representation to generate text corresponding only to the answer to the blank. To correctly generate an answer, a model needs to learn which parts of videos relate to the missing parts of the caption. To accomplish this, we use the original Transformer architecture (Vaswani et al., 2017), whose self-attention mechanism is particularly effective for encoding relations within an input sequence and have been shown to perform well in many language understanding tasks.

We consider two types of encoders, namely the early-fusion encoder and the late-fusion (twostream) encoder. The structure of our multimodal

⁵https://eric-xw.github.io/

vatex-website/download.html

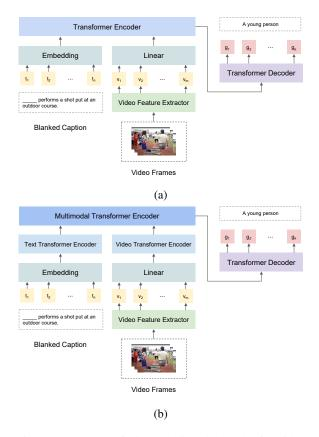


Figure 4: (a) Early-fusion multimodal model for video fill-in-the-blanks. (b) Bate-fusion multimodal model for video fill-in-the-blanks.

model with an early-fusion encoder is shown in Fig. 4a. The input to the model consists of the tokenized blanked caption-text t_1, \ldots, t_n , as well as a representation of the video consisting of multiple video sequence features v_1, \ldots, v_m from a video feature extractor. The blanked captions are embedded by an embedding layer. The video features are projected into the encoder by a linear layer. We use a special token to represent the masked phrase and another one to separate the input text and video sequences. We add positional embeddings to each input token or video feature to represent the sequence order, and another embedding to indicate whether it belongs to the text or video sequence similarly to BERT (Devlin et al., 2019).

The late-fusion model is shown in Fig. 4b. The late-fusion model encodes the language and video first separately and then jointly. This is because the modalities may benefit from learning independently about their own context before using them together.

4.1 Implementation Details

For the video encoder, we use the existing I3D (Carreira and Zisserman, 2017) features (size 1024 every 8 consecutive frames) provided by the Va-TeX dataset (Wang et al., 2019), in which videos were sampled at 25 fps. We initialize our multimodal model using T5 (Raffel et al., 2020), given its ability to fill in variable-length blanks. T5 is an encoder-decoder Transformer (Vaswani et al., 2017) model that is a good starting point as it provides state-of-the-art performance on text-only tasks and it was pretrained to fill arbitrary-length text spans that were previously masked. Building upon T5 allows our model to not only leverage the pre-trained large-scale language models that already have strong language abilities but also to fuse it with visual inputs. We initialize the earlyfusion model with pretrained T5-base weights. For the late-fusion model, we use T5-base for the text encoder and for the decoder. We use two one-layer transformers to encode videos and fuse text and video features, and the weights of these two transformers are randomly initialized. Following T5 model implementation, the special token <extra_id_0> is used to represent the blanked phrase, and $< \slash s >$ is used to separate the text and video sequences. The generated output follows T5 output format: the special token <extra_id_0> followed by the predicted text for the blanked phrase. See Appendix B.1 for more details.

4.2 Baselines

We compare our model to the following baselines.

Most Frequent Answer. The baseline makes use of the most frequent answer in the training set ("a man") as the answer to all the blanked captions during evaluation.

Text-based Transformer. Previous visual question answering datasets found that a text-only model can nearly match the performance of the multimodal system (Antol et al., 2015). We analyze the degree to which language alone can contribute to our video understanding framework by conducting experiments based on text-only models. We use the off-the-shelf T5-base transformer model (Raffel et al., 2020) as our baseline model. We use both a zero-shot model (not trained on our data) and a fine-tuned model. For the latter, we use the base model v1.1 because it performed better in our experiments on the validation set. The

decoding hyperparameters are the same as in the multimodal models, except the beam size is 8 for both the zero-shot one and 2 for the fine-tuned variant as we obtained the best validation results for each one using these beam sizes.

Single video feature. We consider using a single I3D feature per video to determine how well the model does with a small portion of the video. Based on a study of 50 randomly sampled videos, the blanked entity in the caption appeared 95% of the time in the third second of the video (see Fig. 11 in the Appendix). For this method, we pick the I3D feature which corresponds roughly to it and apply it to the proposed multimodal methods instead of using all the video features. Note I3D takes a window of 16 frames as input, which in our case corresponds to 640 milliseconds, centered at the mentioned moment within the video. This can be seen as a small generalization of the Image Understanding task, which considers a single image (frame).

5 Experiments and Results

We perform experiments and evaluations using the dataset described in Section 3.

5.1 Evaluation Metrics

We use exact match accuracy and ROUGE-1 F1 score (token-level) (Lin, 2004) to evaluate the output of the generation models and to evaluate human agreement (Section 3.4). For the exact match, we count a generated text string as correct if it has at least one string-level match among the provided annotations. For the token-level F1, we compute the token overlap (true positives) between the generated text string and each annotation, normalized by the sum of the true positives and average of the false negatives/positives. We then compute the maximum across all annotations. For all evaluations, we computed the metrics based on the normalized text (i.e., without articles).

5.2 Results

We evaluate the visual understanding ability of our multimodal model by comparing its performance with the text-only baseline and the human performance. The results from the fill-in-the-blanks task are shown in Table 3. The accuracy of the textonly model and F1 score are low, indicating that the language bias is controlled in our dataset. The

	val		test	
Method	EM	F1	EM	F1
BAS	ELINES			
Most Frequent Answer	15.4	45.1	16.4	45.3
T5 zero-shot	39.3	52.0	37.4	49.2
T5 fine-tuned	58.0	73.8	54.5	70.9
OUR MULTIMODAL MODELS				
T5 + 1f I3D	59.2	74.7	54.3	70.5
T5 + I3D	60.2	75.0	56.2	71.4
Late-fusion T5 + 1f I3D	53.7	70.3	50.3	67.6
Late-fusion T5 + I3D	53.5	69.7	51.6	67.8
UPPER BOUND (HUMAN AGREEMENT)				
leave one worker out	75.3	82.6	75.0	82.5
new humans*	49.0	90.2	n/a	n/a

Table 3: Results on the validation set. EM stands for Exact Match, and F1 is the token-level F1 score (both in percentage). *If* refers to the variant of the multimodal model with a single I3D feature. The new humans' performance is measured from a random sample of size 200. See Section 3.4 for more details on the human baselines.

multimodal model outperforms the text-only baselines in both exact match accuracy and F1 score, meaning that our multimodal model is able to learn video features relevant to caption language during training. We also note that the early-fusion multimodal model (T5 + I3D) slightly outperforms the late-fusion multimodal model, which suggests that the model learns more effectively without extra encoders (see Fig. 4b). Both the early-fusion and the late-fusion multimodal models perform worse with a single I3D feature. This suggests that the model benefits from the whole video to correctly answer the caption.

We also find a large performance gap between the multimodal model performance and the human performance. Therefore, plenty of space exists for improvements to achieve human performance, and the video fill-in-the-blanks task is worth investigating in future visual understanding research.

5.3 Error Analysis

Results per Semantic Label. To measure how well the model understands different patterns in the caption data, we compare the predictions generated for blanks corresponding to words of different semantic categories (the rest of the answers generally belong to the same category as the blanked words). Two of the authors annotated the originally blanked phrases for common non-overlapping semantic categories, including people, passive entities, and lo-

Category	Size (%)	T5 zs	T5 ft	T5 + I3D
Passive entity	40.4	52.9	63.6	63.6
Person	33.4	37.0	81.8	83.2
Pronoun	6.1	73.5	85.6	84.3
Location	5.5	55.1	74.5	75.4
Preposition	4.5	81.6	95.7	97.5
Action	3.9	47.8	65.5	59.9
Audio	2.5	56.4	73.0	63.6
Abstract	2.2	59.6	70.0	77.9
Other	1.5	56.9	75.0	83.7
Event	1.0	70.0	68.0	84.0

Table 4: F1 scores on the validation set for blanks with different semantic categories, in descending order based on their size. The results correspond to the best T5 zero-shot, T5 fine-tuned, and T5 + I3D models. Person corresponds to answers related to people, Passive entity represents passive entities such as objects, Pronoun includes subject or object pronouns, Location corresponds to places in general, Preposition includes noun phrases inside prepositional phrases (e.g., "order" in "in order to"), Action involves activities ("a handstand" in "perform a handstand"), Audio refers to noun phrases indicated through audio ("the procedure" in "the person describes the procedure", which can only be understood through access to the audio modality), Abstract corresponds to high-level concepts (e.g., "a great time"), Event are long-running processes ("a party"), and Other correspond to instances hard to label for the annotators (e.g., "a video").

cations.

We list the categories and their distribution/size in Table 4, and we also show the performance for the best text-only zero-shot method (T5 zeroshot), text-only fine-tuned method (T5 fine-tuned), and multimodal method (T5 + I3D). The results of T5 zero-shot show some categories can be easily predicted, without fine-tuning on the dataset, namely Preposition, Pronoun, and Event. However, fine-tuning T5 on our dataset yields improvements for nearly all categories. The multimodal (T5 + I3D) model improves the categories of Person and Abstract nouns but performs worse for others, namely Audio and Action. This finding follows from the fact that understanding higher-order audio and visual concepts requires complex reasoning, for which the video-aware model may need more training. In general, Action and Passive entity will likely require extra attention in future work, considering the comparatively low performance for these categories.

Best Model vs. Human Performance. To gain insights on how to improve our models for future work, we measure where our best model (T5 +

I3D) fails and humans perform well. We find three main types of wrong predictions. The most common error is predicting "man" instead of "women", followed by predicting "person" instead of "child" or "baby". The majority of the remaining errors are predictions close to the ground truth answers such as "dance" instead of "exercise", "pillow" instead of "sheets", "rug" instead of "sand", "floor" instead of "court", "knife" instead of "spatula" or "basketball game" instead of "wrestling".

Based on these types of errors, in future work, the model would benefit from pre-training on unbiased data (both gender and age) and also from pre-training on a large-scale multimodal (language and video) dataset, to learn about more diverse situations and objects.

6 Conclusions

This paper introduced the fill-in-the-blanks evaluation framework for video understanding. The framework addresses drawbacks of alternative video understanding tasks, such as multiple-choice visual question answering or video captioning.

Our paper makes three important contributions. First, we introduced FIBER, which is a large dataset consisting of 28,000 videos and tests based on filling blanks, building upon an existing video captioning dataset with a new set of manual annotations, and using a modified annotation framework to encourage diverse responses among annotators. This process can be easily replicated to create new fill-in-the-blanks data for other datasets and tasks. Second, we conducted extensive analyses on the dataset to evaluate the quality of the annotations and to understand the patterns and limitations of the data. Finally, we introduced a multimodal model that fuses language and visual information and found that the video-aware models significantly outperform the text-only models. Notably, we found a consistent gap between model performance and human performance, which suggests room for improvement in future models addressing video understanding through the lens of the fill-in-the-blanks task.

The FIBER dataset and our code are available at https://lit.eecs.umich.edu/ fiber/.

7 Ethical Considerations and Broader Impact

Even though we compensated the annotators based on the quality of the answers they produced (and stated so in the instructions), they were rewarded based on the number of answers they input since we looked for diversity. These incentives may have encouraged the annotators to make many judgments quickly and therefore make biased decisions. Due to these biases, we cannot guarantee that annotators' guesses always match reality. Based on spotchecking, it seems that annotators made reasonable judgments, but others may disagree. We have also observed our data is skewed toward more male noun phrases (cf. Appendix A.5), which could be due to a bias both in VaTeX and in the annotators we hired.

Our evaluation weights all errors equally, even though some errors may have a bigger impact than others. For example, someone in a video may be misgendered by being referred to as a "man" when the correct reference should be "woman."

Acknowledgments

We thank Laura Biester for helping with data quality assurance. We thank the following people for reviewing drafts of this document: Artem Abzaliev, Christine Feak, Victoria Florence, Zhijing Jin, and Max Krogius. We also want to thank the LIT Research Group @ UMich members for feedback on some of the ideas discussed here. This material is based in part upon work supported by the Automotive Research Center ("ARC"). Any opinions, findings, conclusions, or recommendations expressed in this material are those of the authors and do not necessarily reflect the views of ARC or any other related entity.

References

- Nayyer Aafaq, Ajmal Mian, Wei Liu, Syed Zulqarnain Gilani, and Mubarak Shah. 2019. Video description: A survey of methods, datasets, and evaluation metrics. *ACM Comput. Surv.*, 52(6).
- Aishwarya Agrawal, Dhruv Batra, Devi Parikh, and Aniruddha Kembhavi. 2018. Don't just assume; look and answer: Overcoming priors for visual question answering. In *Proceedings of the IEEE Conference* on Computer Vision and Pattern Recognition (CVPR), pages 4971–4980.
- Jean-Baptiste Alayrac, Piotr Bojanowski, Nishant Agrawal, Josef Sivic, Ivan Laptev, and Simon

Lacoste-Julien. 2016. Unsupervised learning from narrated instruction videos. In *Proceedings of the IEEE Conference on Computer Vision and Pattern Recognition (CVPR)*, pages 64–73.

- Lisa Anne Hendricks, Oliver Wang, Eli Shechtman, Josef Sivic, Trevor Darrell, and Bryan Russell. 2017. Localizing moments in video with natural language. In *Proceedings of the IEEE International Conference* on Computer Vision (ICCV), pages 5803–5812.
- Stanislaw Antol, Aishwarya Agrawal, Jiasen Lu, Margaret Mitchell, Dhruv Batra, C. Lawrence Zitnick, and Devi Parikh. 2015. VQA: Visual question answering. In *Proceedings of the IEEE International Conference on Computer Vision (ICCV)*, pages 2425– 2433.
- Joao Carreira and Andrew Zisserman. 2017. Quo vadis, action recognition? a new model and the kinetics dataset. In *Proceedings of the IEEE Conference on Computer Vision and Pattern Recognition (CVPR)*, pages 6299–6308.
- Santiago Castro, Mahmoud Azab, Jonathan Stroud, Cristina Noujaim, Ruoyao Wang, Jia Deng, and Rada Mihalcea. 2020. LifeQA: A real-life dataset for video question answering. In *Proceedings of the 12th Language Resources and Evaluation Conference*, pages 4352–4358, Marseille, France. European Language Resources Association.
- Jacob Devlin, Ming-Wei Chang, Kenton Lee, and Kristina Toutanova. 2019. BERT: Pre-training of deep bidirectional transformers for language understanding. In Proceedings of the 2019 Conference of the North American Chapter of the Association for Computational Linguistics: Human Language Technologies, Volume 1 (Long and Short Papers), pages 4171–4186, Minneapolis, Minnesota. Association for Computational Linguistics.
- Matthew Honnibal, Ines Montani, Sofie Van Landeghem, and Adriane Boyd. 2020. spaCy: Industrialstrength Natural Language Processing in Python.
- Qingqiu Huang, Yu Xiong, Anyi Rao, Jiaze Wang, and Dahua Lin. 2020. MovieNet: A holistic dataset for movie understanding. In *Computer Vision – ECCV* 2020, pages 709–727, Cham. Springer International Publishing.
- Yunseok Jang, Yale Song, Youngjae Yu, Youngjin Kim, and Gunhee Kim. 2017. TGIF-QA: Toward spatiotemporal reasoning in visual question answering. In *Proceedings of the IEEE Conference on Computer Vision and Pattern Recognition (CVPR)*, pages 2758– 2766.
- Kyung-Min Kim, Min-Oh Heo, Seong-Ho Choi, and Byoung-Tak Zhang. 2017. DeepStory: Video story qa by deep embedded memory networks. In Proceedings of the 26th International Joint Conference on Artificial Intelligence, IJCAI'17, pages 2016–2022. AAAI Press.

- Diederik P. Kingma and Jimmy Ba. 2014. Adam: A method for stochastic optimization. In *Proceedings* of the 3rd International Conference on Learning Representations (ICLR).
- Ranjay Krishna, Kenji Hata, Frederic Ren, Li Fei-Fei, and Juan Carlos Niebles. 2017. Dense-captioning events in videos. In *Proceedings of the IEEE International Conference on Computer Vision (ICCV)*, pages 706–715.
- Jie Lei, Licheng Yu, Mohit Bansal, and Tamara Berg. 2018. TVQA: Localized, compositional video question answering. In Proceedings of the 2018 Conference on Empirical Methods in Natural Language Processing, pages 1369–1379, Brussels, Belgium. Association for Computational Linguistics.
- Linjie Li, Yen-Chun Chen, Yu Cheng, Zhe Gan, Licheng Yu, and Jingjing Liu. 2020. HERO: Hierarchical encoder for Video+Language omni-representation pretraining. In *Proceedings of the 2020 Conference on Empirical Methods in Natural Language Processing* (*EMNLP*), pages 2046–2065, Online. Association for Computational Linguistics.
- Linjie Li, Jie Lei, Zhe Gan, Licheng Yu, Yen-Chun Chen, Rohit Pillai, Yu Cheng, Luowei Zhou, Xin Eric Wang, William Yang Wang, et al. 2021. VALUE: A multi-task benchmark for video-and-language understanding evaluation. In 35th Conference on Neural Information Processing Systems (NeurIPS 2021) Track on Datasets and Benchmarks.
- Yuncheng Li, Yale Song, Liangliang Cao, Joel Tetreault, Larry Goldberg, Alejandro Jaimes, and Jiebo Luo. 2016. TGIF: A New Dataset and Benchmark on Animated GIF Description. In *The IEEE Conference* on Computer Vision and Pattern Recognition (CVPR), pages 4641–4650.
- Chin-Yew Lin. 2004. ROUGE: A package for automatic evaluation of summaries. In *Text Summarization Branches Out*, pages 74–81, Barcelona, Spain. Association for Computational Linguistics.
- Yinhan Liu, Myle Ott, Naman Goyal, Jingfei Du, Mandar Joshi, Danqi Chen, Omer Levy, Mike Lewis, Luke Zettlemoyer, and Veselin Stoyanov. 2019. RoBERTa: A robustly optimized bert pretraining approach. arXiv preprint arXiv:1907.11692.
- Huaishao Luo, Lei Ji, Botian Shi, H. Huang, N. Duan, Tianrui Li, X. Chen, and M. Zhou. 2020. UniVL: A unified video and language pre-training model for multimodal understanding and generation. *ArXiv*, abs/2002.06353.
- Tegan Maharaj, Nicolas Ballas, Anna Rohrbach, Aaron Courville, and Christopher Pal. 2017. A dataset and exploration of models for understanding video data through fill-in-the-blank question-answering. In *Proceedings of the IEEE Conference on Computer Vision* and Pattern Recognition (CVPR), pages 6884–6893.

- Clara Meister, Ryan Cotterell, and Tim Vieira. 2020. If beam search is the answer, what was the question? In *Proceedings of the 2020 Conference on Empirical Methods in Natural Language Processing (EMNLP)*, pages 2173–2185, Online. Association for Computational Linguistics.
- Antoine Miech, Dimitri Zhukov, Jean-Baptiste Alayrac, Makarand Tapaswi, Ivan Laptev, and Josef Sivic. 2019. HowTo100M: Learning a text-video embedding by watching hundred million narrated video clips. In Proceedings of the IEEE/CVF International Conference on Computer Vision (ICCV), pages 2630– 2640.
- Jonghwan Mun, Paul Hongsuck Seo, Ilchae Jung, and Bohyung Han. 2017. MarioQA: Answering questions by watching gameplay videos. In *Proceedings* of the IEEE International Conference on Computer Vision (ICCV), pages 2867–2875.
- Colin Raffel, Noam Shazeer, Adam Roberts, Katherine Lee, Sharan Narang, Michael Matena, Yanqi Zhou, Wei Li, and Peter J. Liu. 2020. Exploring the limits of transfer learning with a unified text-to-text transformer. *Journal of Machine Learning Research*, 21(140):1–67.
- Nils Reimers and Iryna Gurevych. 2019. Sentence-BERT: Sentence embeddings using Siamese BERTnetworks. In Proceedings of the 2019 Conference on Empirical Methods in Natural Language Processing and the 9th International Joint Conference on Natural Language Processing (EMNLP-IJCNLP), pages 3982–3992, Hong Kong, China. Association for Computational Linguistics.
- Anna Rohrbach, Atousa Torabi, Marcus Rohrbach, Niket Tandon, Christopher Pal, Hugo Larochelle, Aaron Courville, and Bernt Schiele. 2017. Movie description. *International Journal of Computer Vision*, 123(1):94–120.
- Arka Sadhu, Kan Chen, and Ram Nevatia. 2021. Video question answering with phrases via semantic roles. In Proceedings of the 2021 Conference of the North American Chapter of the Association for Computational Linguistics: Human Language Technologies, pages 2460–2478, Online. Association for Computational Linguistics.
- Ramon Sanabria, Ozan Caglayan, Shruti Palaskar, Desmond Elliott, Loïc Barrault, Lucia Specia, and Florian Metze. 2018. How2: a large-scale dataset for multimodal language understanding. In *Proceedings* of the Workshop on Visually Grounded Interaction and Language (ViGIL). NeurIPS.
- Gunnar A. Sigurdsson, Gül Varol, Xiaolong Wang, Ali Farhadi, Ivan Laptev, and Abhinav Gupta. 2016. Hollywood in homes: Crowdsourcing data collection for activity understanding. In *Computer Vision – ECCV* 2016, pages 510–526, Cham. Springer International Publishing.

- Chen Sun, Fabien Baradel, Kevin Murphy, and Cordelia Schmid. 2019a. Learning video representations using contrastive bidirectional transformer. *arXiv preprint arXiv:1906.05743*.
- Chen Sun, Austin Myers, Carl Vondrick, Kevin Murphy, and Cordelia Schmid. 2019b. VideoBERT: A joint model for video and language representation learning. In *Proceedings of the IEEE/CVF International Conference on Computer Vision*, pages 7464–7473.
- Makarand Tapaswi, Yukun Zhu, Rainer Stiefelhagen, Antonio Torralba, Raquel Urtasun, and Sanja Fidler. 2016. MovieQA: Understanding stories in movies through question-answering. In *Proceedings of the IEEE Conference on Computer Vision and Pattern Recognition (CVPR)*, pages 4631–4640.
- Bart Thomee, David A Shamma, Gerald Friedland, Benjamin Elizalde, Karl Ni, Douglas Poland, Damian Borth, and Li-Jia Li. 2016. YFCC100M: The new data in multimedia research. *Communications of the ACM*, 59(2):64–73.
- Du Tran, Maksim Bolonkin, Manohar Paluri, and Lorenzo Torresani. 2016. VideoMCC: a new benchmark for video comprehension. *arXiv preprint arXiv:1606.07373*.
- Laurens Van der Maaten and Geoffrey Hinton. 2008. Visualizing data using t-SNE. *Journal of machine learning research*, 9(11).
- Ashish Vaswani, Noam Shazeer, Niki Parmar, Jakob Uszkoreit, Llion Jones, Aidan N Gomez, Lukasz Kaiser, and Illia Polosukhin. 2017. Attention is all you need. In *NeurIPS*.
- Xin Wang, Jiawei Wu, Junkun Chen, Lei Li, Yuan-Fang Wang, and William Yang Wang. 2019. VaTeX: A large-scale, high-quality multilingual dataset for video-and-language research. In 2019 IEEE/CVF International Conference on Computer Vision, ICCV 2019, Seoul, Korea (South), October 27 - November 2, 2019, pages 4580–4590. IEEE.
- Thomas Wolf, Lysandre Debut, Victor Sanh, Julien Chaumond, Clement Delangue, Anthony Moi, Pierric Cistac, Tim Rault, Remi Louf, Morgan Funtowicz, Joe Davison, Sam Shleifer, Patrick von Platen, Clara Ma, Yacine Jernite, Julien Plu, Canwen Xu, Teven Le Scao, Sylvain Gugger, Mariama Drame, Quentin Lhoest, and Alexander Rush. 2020. Transformers: State-of-the-art natural language processing. In Proceedings of the 2020 Conference on Empirical Methods in Natural Language Processing: System Demonstrations, pages 38–45, Online. Association for Computational Linguistics.
- Jun Xu, Tao Mei, Ting Yao, and Yong Rui. 2016. MSR-VTT: A large video description dataset for bridging video and language. In *Proceedings of the IEEE Conference on Computer Vision and Pattern Recognition* (*CVPR*), pages 5288–5296.

- Antoine Yang, Antoine Miech, Josef Sivic, Ivan Laptev, and Cordelia Schmid. 2021. Just Ask: Learning to answer questions from millions of narrated videos. In Proceedings of the IEEE/CVF International Conference on Computer Vision (ICCV), pages 1686–1697.
- Zhou Yu, Dejing Xu, Jun Yu, Ting Yu, Zhou Zhao, Yueting Zhuang, and Dacheng Tao. 2019. ActivityNet-QA: A dataset for understanding complex web videos via question answering. *Proceedings of the AAAI Conference on Artificial Intelligence*, 33(01):9127– 9134.
- Ziqi Zhang, Zhongang Qi, Chunfeng Yuan, Ying Shan, Bing Li, Ying Deng, and Weiming Hu. 2021. Openbook video captioning with retrieve-copy-generate network. In Proceedings of the IEEE/CVF Conference on Computer Vision and Pattern Recognition (CVPR), pages 9837–9846.
- Jieyu Zhao, Tianlu Wang, Mark Yatskar, Vicente Ordonez, and Kai-Wei Chang. 2017. Men also like shopping: Reducing gender bias amplification using corpus-level constraints. In Proceedings of the 2017 Conference on Empirical Methods in Natural Language Processing, pages 2979–2989, Copenhagen, Denmark. Association for Computational Linguistics.
- Luowei Zhou, Chenliang Xu, and Jason Corso. 2018. Towards automatic learning of procedures from web instructional videos. *Proceedings of the AAAI Conference on Artificial Intelligence*, 32(1).
- Linchao Zhu, Zhongwen Xu, Yi Yang, and Alexander G. Hauptmann. 2017. Uncovering the temporal context for video question answering. *International Journal of Computer Vision*, 124(3).
- Linchao Zhu and Yi Yang. 2020. ActBERT: Learning global-local video-text representations. In *Proceedings of the IEEE/CVF Conference on Computer Vision and Pattern Recognition*, pages 8746–8755.

A Dataset

A.1 Most-Frequent Noun Phrases

We report the most-frequent noun phrases in the original labels and in the annotations we collected, in Fig. 5. The most frequent nouns for both answer sets tend to reference people, which makes sense considering the content of the videos. In the annotation data, we see a greater variety of synonyms for the same kind of person ("male", "man", "guy"), likely a result of the task definition, which encourages paraphrasing.

A.2 Part-of-speech Distribution

We compare the rate of use of words in different part-of-speech categories for the originally blanked

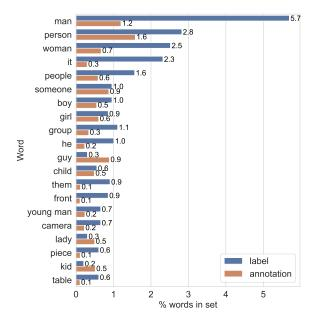


Figure 5: Top 20 nouns for the originally blanked phrases and the annotations in the validation and test data.

phrases and the annotations, using the same parser specified earlier to label part-of-speech tags in the noun phrases. The distributions are shown in Fig. 6, and we see that the annotations have roughly the same rate of part-of-speech tag use in all categories, except among adjectives and pronouns where the originally blanked phrases have a higher rate of use. This is likely an artifact of the data collection strategy, which encouraged annotators to generate unique noun phrases rather than phrases with adjectives or pronoun references.

A.3 Part-of-speech Sequence Distribution

Although the candidate answers collected from crowd workers consist of noun phrases, they may include different part-of-speech (POS) sequences within the noun phrases. The distributions of POS sequences in Fig. 7 show that the annotators tended to write "bare" nouns without extra determiners and proper nouns, more than the original phrases. This makes sense considering that the task asked annotators to provide many unique nouns without consideration for the nouns' structure.

A.4 Dependency Categories

Due to the sampling process, some of the answers occur in different syntactic contexts, e.g. in a prepositional phrase in "A woman does push-ups on _____" or as a subject in "_____ at a driving range demonstrating..." (see Fig. 1). We plot the distri-

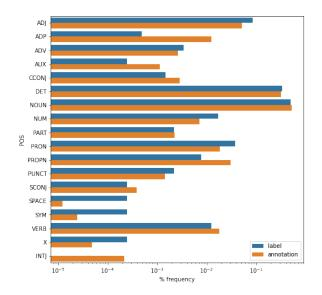


Figure 6: Relative frequency of part-of-speech tags in the originally blanked phrases and the annotated answers.

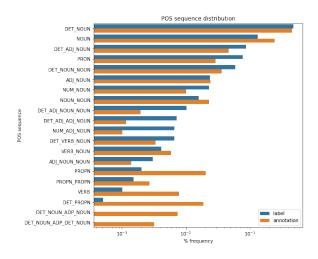


Figure 7: Relative frequency of POS tag sequences in the originally blanked phrases and the annotated answers.

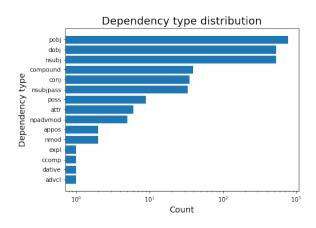


Figure 8: Dependency category counts (per caption).

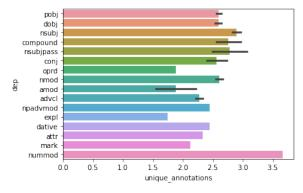


Figure 9: Average number of unique answers per caption, grouped by the dependency category of the root word of the originally blanked phrases. The categories are sorted by their frequency.

bution of dependency categories in Fig. 8, which shows that nouns occur in a wide range of positions but mostly occur in a preposition, subject, and direct object positions.

Next, we test whether certain syntactic contexts tend to attract more answers from the annotators than others, by computing the mean unique number of answers per annotator within each syntactic context (based on the dependency parse connected to the masked NP). The distribution is shown in Fig. 9. Captions that mask noun phrases which occur in preposition (pobj) and direct object (dobj) positions tend to attract slightly fewer unique answers per annotator than the next most-frequent categories, subject (nsubj) and compounds (compound). This intuitively makes sense, since annotators would likely have fewer options for noun phrases when faced with a preposition or a direct object, as opposed to the less restrictive subject noun position.

A.5 Gender Representation

Often, language processing models can learn to encode social bias due to non-representative training data, such as image captions for photos of men and women taken in stereotypical environments (Zhao et al., 2017). We find a slight gender gap in our own data: by using a gender word list, we find that about 10.9% of the originally blanked phrases are male-related words in contrast to 6.2% that are female-related, and 9.1% of the annotations are male-related while 5.9% are female-related. We note that the gender imbalance is less severe for the annotations than for the original phrases, and the annotations do in fact use more gender-neutral human words than the labels (6.6% for annotations vs. 6.0% for original phrases). While some of the annotators may undoubtedly have some bias in terms of their decisions, some of the bias may also result from the original video clips. We acknowledge this limitation as a direction for future work in collecting video caption data.

We used the following lists for gendered words, which were chosen to be in similar semantic categories (e.g. male "brother", female "sister", neutral "sibling"):

- Male-oriented words: "boy", "brother", "father", "guy", "he", "him", "himself", "his", "male", "man", "son"
- Female-oriented words: "daughter", "female", "girl", "her", "herself", "lady", "mother", "she", "sister", "woman"
- Gender-neutral words: "adult", "baby", "child", "human", "kid", "parent", "people", "person", "sibling"

A.6 Spatiotemporal Trends of the Blanked Entities

One of the authors of this paper randomly sampled 50 videos to analyze spatiotemporal information on the blanked entities. Figures 10 to 12 show trends on where, when, and for how long the blanked entities appear in the videos. As expected, the blanked entity generally appears at the center of frames, with a small tendency to be on the lower side. We observe that around 93% of the time the blanked entity appears between seconds 2 and 4 of the video but that there is still a high chance (75%) of seeing it at any given moment. 68% of the time the blanked entities appear for the entire duration of their corresponding video.

B Experiments and Results

B.1 More Implementation Details

We use the T5 model from the HuggingFace Transformers library (Wolf et al., 2020). We train the model with Adam (Kingma and Ba, 2014) on a V100-16Gb with a batch size of 64 for 10 epochs (4,000 steps) using a learning rate of 1e-4 with a warm-up of one epoch and a linear decay. The training time is short, less than an hour. We compute the loss as the cross-entropy between the model-generated output and the originally blanked phrase.

For test-time decoding, we use beam search with a beam size of 4 for the early-fusion model and

6	14	14	10
14	48	52	20
18	56	52	20
4	30	30	12

Figure 10: Heat map showing how frequently (%) the blanked entity appears within a given location of the video, for a sample of 50 videos. Each frame is divided into a 4 by 4 grid. For a given cell, a blanked entity is counted if it touches the cell at any moment of a given video. Note that multiple cells can be counted for a given video because the entity is big enough, or because the entity or the camera moves.

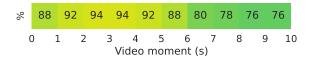


Figure 11: Frequency (%) that the blanked entity appears at each one-second interval in a given video, for a sample of 50 videos. A time interval is counted if the entity appears at any moment of the one-second duration interval.

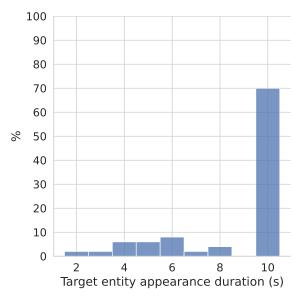


Figure 12: Distribution of the total time that each blanked entity is seen within its video, for a sample of 50 videos.

	1	2	4	8
T5 fine-tuned	72.9	74.2	73.8	73.8
T5 + I3D	73.0	74.0	74.3	74.2
T5 fine-tuned T5 + I3D Late-fusion T5 + I3D	69.0	69.6	69.7	69.7

Table 5: F1 scores on the validation set for the beam sizes 1 (greedy search), 2, 4, and 8.

	EM	F1
t5-small t5-base t5-large	20.2 34.9 43.5	37.1 50.2 59.5
t5-3b	44.9	62.6

Table 6: Results on the validation set for different model sizes of the T5 text-only zero-shot model.

8 for the late-fusion one, with a maximum token length of 10. We stop the decoding early, if an example has seen as many complete hypotheses as the beam size (beam search early-stopping⁶). We penalize the repetitions of bigrams within a decoded text. For each example, we choose the first beam that is a noun phrase, as detected by spaCy (Honnibal et al., 2020), or the first one if none. We show the effect of varying the beam size in Appendix B.2. We find that modifying the beam search early-stopping property does not lead to major performance changes.

B.2 Beam Search

Table 5 shows the effect of varying the beam size during the beam search decoding. In all cases, using a beam search of at least size 2 is better than a greedy search. However, the results are marginally better or inconclusive when using beam size 4 or 8. This is probably related to the phenomenon described by Meister *et al.* (Meister et al., 2020) in which beam search does get us closer to the true maximum a posteriori solution but the answers actually start to get worse after a certain point.

B.3 Model Size

In Table 6 we show the result of changing the T5 model size for the text-only zero-shot baseline. We note we could not fit the model variant t5-11b into GPU memory. As expected, we note an increase in the evaluation metrics as the model capacity increases.

B.4 Qualitative Analysis

We show in Table 7 several examples of answers correctly predicted by the best multimodal method but incorrectly answered by the best text-only method. Even though the answers provided by the text-only method are plausible by just looking at the text, they do not make sense with the given videos. In the second example, one can quickly tell the person is not at a gym but instead is in some kind of indoor room. For these examples, the multimodal method seems to have identified what is visually important.

⁶https://huggingface.co/transformers/ internal/generation_utils.html# transformers.BeamSearchScorer

	A person at the top of with ropes hanging down.	A guy is by the stairs in doing the moonwalk in socks.	A man is showing and describing a rock sample to
correct an- swers	adirondacks, cliff, climb, frozen waterfall, gully, hill, ice, icy cliff, ledge, mountain , ravine, slope, snow	building, doors, entryway, foyer, his home, his house, home, house, living room, room , shorts, t-shirt	audience, camera , consider where its hinge goes, describe how it looks, discuss its hinge, explain his viewers, his audience, his followers, his subscribers, his viewers, people, students, viewer, viewers
T5 fine- tuned	a tree (0)	a gym (0)	a woman (0)
T5 + I3D	a mountain (100)	a room (100)	a camera (100)

Table 7: Examples of instances correctly predicted by the best multimodal method but incorrectly predicted by the best text-only method. The F1 score obtained by each answer is shown in parentheses. The correct answers are shown normalized and separated by commas while the model predictions are shown verbatim. From each video, we show a single frame illustrating the key moment.