# **Learning Numeral Embedding**

Chengyue Jiang<sup>⋄</sup>, Zhonglin Nian<sup>⋄</sup>, Kaihao Guo<sup>⋄</sup>, Yinggong Zhao<sup>†</sup>, Shanbo Chu<sup>†</sup>, Libin Shen<sup>†</sup>, Kewei Tu<sup>⋄</sup>\*

° School of Information Science and Technology, ShanghaiTech University Shanghai Institute of Microsystem and Information Technology, Chinese Academy of Sciences University of Chinese Academy of Sciences

Shanghai Engineering Research Center of Intelligent Vision and Imaging

† Leyan Technology. Inc

{jiangchy, nianzhl, guokh, tukw}@shanghaitech.edu.cn
{ygzhao, chushb, libin}@leyantech.com

#### Abstract

Word embedding is an essential building block for deep learning methods for natural language processing. Although word embedding has been extensively studied over the years, the problem of how to effectively embed numerals, a special subset of words, is still underexplored. Existing word embedding methods do not learn numeral embeddings well because there are an infinite number of numerals and their individual appearances in training corpora are highly scarce. In this paper, we propose two novel numeral embedding methods that can handle the out-of-vocabulary (OOV) problem for numerals. We first induce a finite set of prototype numerals using either a selforganizing map or a Gaussian mixture model. We then represent the embedding of a numeral as a weighted average of the prototype number embeddings. Numeral embeddings represented in this manner can be plugged into existing word embedding learning approaches such as skip-gram for training. We evaluated our methods and showed its effectiveness on four intrinsic and extrinsic tasks: word similarity, embedding numeracy, numeral prediction, and sequence labeling.

#### 1 Introduction

Word embeddings have become an essential building block for deep learning approaches to natural language processing (NLP). The quality of pretrained word embeddings has been shown to significantly impact the performance of neural approaches to a variety of NLP tasks. Over the past two decades, significant progress has been made in the development of word embedding techniques (Lund and Burgess, 1996; Bengio et al., 2003; Bullinaria and Levy, 2007; Mikolov et al., 2013b; Pennington et al., 2014). However, existing word embedding methods do not handle numerals

adequately and cannot directly encode the numeracy and magnitude of a numeral Naik et al. (2019). Most methods have a limited vocabulary size and therefore can only represent a small subset of the infinite number of numerals. Furthermore, most numerals have very scarce appearances in training corpora and therefore are more likely to be out-of-vocabulary (OOV) compared to non-numerical words. For example, numerals account for 6.15% of all unique tokens in English Wikipedia, but in GloVe (Pennington et al., 2014) which is partially trained on Wikipedia, only 3.79% of its vocabulary is numerals.

Previous work (Spithourakis et al., 2016) also shows that the numeral OOV problem is more severe when learning word embeddings from corpora with abundant numerals such as clinical reports. Even if a numeral is included in the vocabulary, its scarcity in the training corpus would negatively impact the learning accuracy of its embedding. The inadequate handling of numerals in existing word embedding methods can be problematic in scenarios where numerals convey critical information. For instance,

- "Jeff is <u>190</u>, so he should wear size XXL." (190 is a reasonable height for size XXL. If we replace 190 with 160, the sentence becomes unreasonable.)
- "Jeff is <u>10</u>, so he should wear size XS." (10 is an age instead of a height.)

If the numerals in the example are OOV or their embeddings are not accurately learned, then it becomes impossible to judge the categories of the numerals or the reasonableness of the sentences. In this paper, we propose two novel methods that can produce reasonable embeddings for any numerals. The key idea is to represent the embedding of a numeral as a weighted average of a small set

<sup>\*</sup> Corresponding author.

of prototype number embeddings induced from the training corpus using either a self-organizing map (Kohonen, 1990) or a Gaussian mixture model. The weights are computed based on the differences between the target numeral and the prototype numerals, reflecting the inductive bias that numerals with similar quantities are likely to convey similar semantic information and thus should have similar embeddings. Numeral embeddings represented in this manner can then be plugged into a traditional word embedding method for training. We empirically evaluate our methods on four tasks: word similarity, embedding numeracy, numeral prediction, and sequence labeling. The results show that our methods can produce high-quality embeddings for both numerals and non-numerical words and improve the performance of downstream tasks.

#### 2 Related Work

**Word Embedding** Word embeddings are vector representations of words that carry semantic meanings implicitly and are trained without supervision. Most existing word embedding training methods can be divided into two classes. The first class of methods (Lund and Burgess, 1996; Lebret and Lebret, 2013) extract word co-occurrence statistics from the training corpus, compute a wordword matrix based on measures such as PPMI, and then apply dimension reduction techniques such as principle component analysis to produce a lowdimensional representation for each word. The second class of methods (Bengio et al., 2003; Collobert and Weston, 2008; Mikolov et al., 2013a,b) use a simple neural network to model the relation between a word and its context within a sliding window in the training corpus. GloVe (Pennington et al., 2014) has been proposed as a method that combines the advantages of both classes. All the above methods have a finite vocabulary size and use a 'UNK' symbol to represent OOV words. Recent work (Naik et al., 2019) shows that these popular methods do not handle numerals adequately. Wallace et al. (2019) shows that existing word embedding methods can encode numeracy implicitly for high-frequency numerals, but the embedding's numeracy for OOV numerals is not investigated. Our goal is to design numeral embedding methods that can be integrated into traditional word embedding methods and handle the OOV problem for numerals.

Numeracy in natural language Numeral understanding has been found important in textual entailment (Lev et al., 2004; De Marneffe et al., 2008; Roy et al., 2015) and information extraction (Intxaurrondo et al., 2015; Madaan et al., 2016), but existing systems often use manually defined task-specific features and logic rules to identify numerals, which is hard to generalize to other tasks. A lot of research has been done trying to solve math problems, using either manually designed features and rules (Roy et al., 2015; Upadhyay et al., 2016) or sequence-to-sequence neural networks (Wang et al., 2017), but the quantity of numerals is not important in this task and hence existing methods often replace numerals by dummy symbols such as  $n_1$  and  $n_2$ . Spithourakis and Riedel (2018) studied different strategies to better model numerals in language models. Chen et al. (2019) created Numeracy-600K dataset and studied the ability of neural network models to learn numeracy. Our work differs from previous work in that we aim to produce general-purpose numeral embeddings that can be employed in any neural NLP approach.

#### 3 Methods

Given a training corpus C, we first extract all the numerals using regular expressions and form a dataset X containing all the numbers represented by these numerals. A number (e.g., 2000) may appear for multiple times in X if its corresponding numerals (e.g., '2000', '2,000', etc.) appear for multiple times in C. We then induce a finite set  $\mathbb{P}$  of typical numerals (i.e., prototypes) from X using a self-organizing map (Kohonen, 1990) or a Gaussian mixture model. We also define a function  $\sin(n_1, n_2)$  outputting the similarity between two arbitrary numbers  $n_1$  and  $n_2$ . Now we represent the embedding of any target numeral n as a weighted average of the prototype number embeddings with the weights computed by the similarity function:

$$e(n) = \sum_{p \in \mathbb{P}} \alpha \cdot \sin(n, p) \cdot e(p)$$
 (1)

We use  $e(\cdot)$  to denote the embedding of a number,  $\alpha$  is the normalization factor where  $\sum_{p\in\mathbb{P}} \alpha \cdot \sin(n,p) = 1$ . This formulation satisfies the intuition that numerals with similar quantities are likely to convey similar semantic information and should have similar embeddings.

Our numeral embeddings can be integrated into traditional word embedding methods such as skip-

gram for training. During training, we backpropagate the error gradient to update the prototype embeddings. In this way, the prototype embeddings (and hence all the numeral embeddings) are learned jointly with non-numerical word embeddings.

## 3.1 Squashing numbers to log-space

Inspired by psychological evidence that our brain compresses large quantities nonlinearly using a logarithmic scale on the mental number line (Nieder and Miller, 2003; Dehaene, 2011), we design the following squashing function to transform all the numbers in X into the log-space before prototype induction. Alternatively, we can apply the function only in the similarity function. Squashing is also necessary for our methods to avoid overflow during training when there are very large numbers such as  $10^{15}$  in the training corpus.

$$f(x) = \begin{cases} \log(x) + 1, & \text{if } x > 1\\ x, & \text{if } x \in [-1, 1] \\ -\log(-x) - 1, & \text{if } x < -1 \end{cases}$$
 (2)

# 3.2 Prototype Induction

We develop two methods for inducing a a small set P of m prototypes from the number dataset X.

**Self-Organizing Map** A self-organizing map (SOM) (Kohonen, 1990) is an neural network can be viewed as a clustering method. After training a SOM on the dataset X, we regard each cluster centroid as a prototype. One advantage of using a SOM in comparison with traditional clustering methods is that it distributes prototypes more evenly on the number line and may assign prototypes to number ranges with few training samples, which we expect would lead to better generalizability.

Gaussian Mixture Model Inspired by psychological study of the mental number line (Dehaene et al., 2003) and previous work on language modeling (Spithourakis and Riedel, 2018), we train a Gaussian mixture model (GMM) to induce number prototypes. A GMM is defined as follows.

$$p(U=n) = \sum_{k=1}^{m} P(Z=k)P(U=n|Z=k)$$
$$= \sum_{k=1}^{m} \pi_k \mathcal{N}(n; \mu_k, \sigma_k^2)$$

where Z is a latent variable representing the mixture component for random variable U, and  $\mathcal{N}$  is

the probability density function of a normal distribution, and  $\pi_k, \mu_k, \sigma_k \in \mathbb{R}$  represent the mixing coefficient, mean and standard deviation of the k-th Gaussian component. We train a GMM on the number dataset X using the expectation-maximization (EM) or hard-EM algorithm and regard the means of the learned Gaussian components as prototypes  $\mathbb{P} = \{\mu_1, \cdots, \mu_m\}$ . We use three GMM initialization methods described Appendix.A.

### 3.3 Similarity Function

For SOM-induced prototypes, we define the following similarity function:

$$sim(p, n) = |g(p) - g(n)|^{-\beta}, \ \beta > 0, \ p \in \mathbb{P}$$
 (4)

where function g is equal to the squashing function f defined in Eq.2 if we do not apply log transformation before prototype induction and is the identity function I otherwise.  $\beta$  is a hyper-parameter set to 1.0 by default.

For GMM-induced prototypes, we can naturally use the posterior probability of the component assignment to define the similarity function, for all  $p_k \in \mathbb{P}$ ,

$$sim(p_k, n) \propto P(Z = k | U = n)$$

$$= \frac{\pi_k \mathcal{N}(n; \mu_k, \sigma_k^2)}{\sum_{k=1}^m \pi_k \mathcal{N}(n; \mu_k, \sigma_k^2)} \tag{5}$$

#### 3.4 Embedding Training

We now describe how to integrate our numeral embeddings into traditional word embedding methods for training. We choose skip-gram with negative sampling (Mikolov et al., 2013b) as the word embedding method here, but many other word embedding methods such as CBOW (Mikolov et al., 2013a), HAL (Lund and Burgess, 1996) and GloVe (Pennington et al., 2014) can be used as well. Skip-gram is a word embedding method based on the idea of context word prediction. The training corpus C is regarded as a sequence of words  $(x_1,\ldots,x_T)$ . For token  $x_t$ , we define the preceding and following c tokens as the context of  $x_t$ . Skip-gram aims to maximize  $p(x_{t+j}|x_t)$  ( $-c \le$  $j \leq c$ ), the probability of a context word given the center word  $x_t$ . To formulate  $p(x_{t+j}|x_t)$ , skipgram associates each word  $x_i$  with two vector representations: the input embedding  $v_{x_t}^i$  for being a center word and the output embedding  $oldsymbol{v}_{x_t}^o$  for being a context word. The input and output embeddings of all the words in the vocabulary  $\ensuremath{\mathbb{V}}$  constitute matrices  $E_I \in \mathbb{R}^{D \times |\mathbb{V}|}$  and  $E_O \in \mathbb{R}^{D \times |\mathbb{V}|}$  respectively,

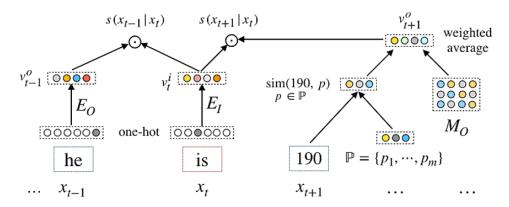


Figure 1: The computational graph when the center word is 'is' and the context words are 'he' and the numeral '190'. We look up the embedding vectors of non-numerical words directly from the embedding matrices and use the weighted average of prototype embeddings as the numeral embedding. Negative sampling is not shown in the figure.

where D is the embedding dimension. The conditional probability  $p(x_{t+j}|x_t)$  is then defined to based on the dot product  $s(x_{t+j}|x_t) = \boldsymbol{v}_{x_t}^{i} \boldsymbol{v}_{x_{t+j}}^{o}$ . Nagative sampling is used to approximate the normalization factor for the conditional probability.

$$\log p(x_{t+j}|x_t) \approx \log \sigma(\boldsymbol{v}_{x_{t+j}}^o T \boldsymbol{v}_{x_t}^i) + \sum_{i=1}^k \mathbb{E}_{x_i \sim P_n(x)} [\log \sigma(-\boldsymbol{v}_{x_i}^o T \boldsymbol{v}_{x_t}^i)]$$
(6)

where  $\sigma$  denotes the sigmoid function, and  $P_n(x)$ is the sampling distribution used to draw k negative word samples. We modify skip-gram by computing numeral embeddings differently from non-numerical word embeddings. We associate each prototype number with an input embedding and an output embedding. The input and output embeddings of all the prototypes constitute matrices  $M_I \in \mathbb{R}^{D imes |\mathbb{P}|}$  and  $M_O \in \mathbb{R}^{D imes |\mathbb{P}|}$  respectively. For any numeral, we can compute its input and output embeddings by taking a weighted average of the prototype input and output embeddings respectively based on Eq.1 and use them in exactly the same way as the embeddings of nonnumerical words to compute the learning objective (Eq.6). When drawing negative samples, we first set the ratio of numerals and non-numerical words to their actual ratio in the training corpus, to guarantee a sufficient number of numeral negative samples. Then we sample numerals and non-numerical words separately from their respective distributions in the training corpus raised to the power of  $\frac{3}{4}$ . During training, we optimize the objective function Eq.6 by back-propagating the gradient of the error to update both the non-numerical word embedding matrices  $E_I$ ,  $E_O$  and the prototype number embedding matrices  $M_I$ ,  $M_O$ . In this way, the embeddings of non-numerical words and numerals are learned jointly in the same space. We show an example in Figure 1.

## 4 Experiments and Results

We evaluate our methods on four intrinsic and extrinsic tasks: word similarity, embedding numeracy, numeral prediction, and sequence labeling. We report the results of our methods based on SOM and GMM separately. We choose the hyper-parameters (e.g., the number of prototypes, GMM initialization and training methods) using validation sets and report the best hyper-parameters for each experiment in Appendix.B.

#### 4.1 Baselines

**NumAsTok** This baseline treats numerals and non-numerical words in the same way, which is very similar to the original skip-gram. The vocabulary includes both high-frequency words and high-frequency numerals. OOV non-numerical words are replaced with symbol  $UNK_{word}$  and OOV numerals are replaced with symbol  $UNK_{num}$ .

**D-LSTM** Character-level RNNs are often used to encode OOV words (Graves, 2013). Here we apply an LSTM (Hochreiter and Schmidhuber, 1997) to the digit sequence of a numeral and use the last hidden state of the LSTM as the embedding of the numeral. We use the embedding to compute the skip-gram objective function and propagate the gradients back to update the LSTM. The vocabulary of digits is: {0-9, '.', '+', '-', 'e'}.

	Non-numerical Word Vocabulary	Numeral Vocabulary		
SOM, GMM, D-LSTM, Fixed	$ \begin{aligned} \{\text{In-vocab words}\} \\ \text{UNK}_{word} \end{aligned}$	all numerals		
NumAsTok	$ \begin{aligned} \{\text{In-vocab words}\} \\ \text{UNK}_{word} \end{aligned}$	$ \begin{aligned} \{\text{In-vocab nums}\} \\ \text{UNK}_{num} \end{aligned}$		

Table 1: Vocabularies of different methods.

Methods	WS353	MEN	SIM999
SOM	64.40	71.79	36.09
GMM	64.90	71.89	36.29
NumAsTok	65.30	71.83	35.85
D-LSTM	63.60	71.82	34.58
Fixed	64.35	72.17	36.27
SG GoogleNews-100B	70.00	74.10	44.20
GloVe Wiki-6B	52.20	73.70	37.10

Table 2: Results on word similarity tasks trained on Wiki-1B. For reference, we also show the results of the official skip-gram and GloVe trained on larger corpora.

**Fixed** This baseline fixed embeddings for numerals with no training. We define the embedding a numeral with value n as  $[f(n); \mathbf{1}]/Z$  where f is the squashing function defined in Eq.2,  $\mathbf{1} \in \mathbb{R}^{D-1}$  is an all-ones vector, and Z is a constant used to keep the vector norm close to those of non-numerical words and is set to  $2 \times D$  by default.

We compare the vocabularies of different methods in Table 1. Our methods, D-LSTM, and Fixed have finite non-numerical vocabularies but infinite numeral vocabularies. In contrast, the NumAsTok baseline has a finite numeral vocabulary and treats all the OOV numerals as  $UNK_{num}$ .

# **4.2** Word Similarity for Non-numerical Words

To ensure that our methods can still generate high quality embeddings for non-numerical words, we evaluate our trained embeddings on classical intrinsic word similarity tasks, including WordSim-353, (Finkelstein et al., 2001), MEN (Bruni et al., 2014) and Simplex-999 (Hill et al., 2014). We train 300-dimensional word embeddings on the 1B Wikipedia dump and set the context window size to 5, the number of negative samples to 5, and the vocabulary size to  $3 \times 10^5$ . We use the evaluation tools provided by Jastrzebski et al. (2017). Note that while the training data contains numerals, the evaluation tasks do not involve numerals and are only designed to evaluate the quality of

non-numerical word embeddings. The results are shown in Table 2.

It can be seen that our methods can achieve scores comparable to those of the baselines. The performance of SG trained on 100B GoogleNews is much better than all the other methods probably because of its much larger training corpus. The results show that adding our numeral embedding methods into skip-gram does not harm the quality of non-numerical word embeddings. We also show some examples of prototypes and their nearest non-numerical words in Table 3, and some additional results of our methods in Appendix.C. The results show that our embedding method learns the semantic of numerals. We use the embedding trained by the SOM model with 200 prototypes on Wikipedia-1B.

Prototype	Most Related Non-numerical Words
8186446.58	million, billion, total, budget, funding, dollars
10372.49	approximately, thousands, millions, roughly
2000.06	millennium, decade, internet, twentieth, worldwide, latest
1598.79	renaissance, giovanni, dutch, baroque, vii, shakespeare
10.00	ten, six, eleven, pm, seconds, eight

Table 3: Examples of prototypes and their nearest non-numerical words.

## 4.3 Magnitude and Numeration of Embeddings

Naik et al. (2019) propose a framework for evaluating the ability of numeral embeddings to capture magnitude and numeration. Given a target numeral, its embedding is evaluated against a set of numerals using the OVA (One-vs-All), SC (Strict Contrastive) and BC (Broad Contrastive) tests:

**OVA:** The embedding vector distance between the target and its nearest neighbor on the number line should be smaller than that between the target and any other numeral in the set.

**SC:** The embedding vector distance between the target and its nearest neighbor on the number line should be smaller than that between the target and its second nearest neighbors on the number line.

**BC:** The embedding vector distance between the target and its nearest neighbor on the number line should be smaller than that between the target and its furthest neighbors on the number line.

We follow the settings described by Naik et al. (2019): for the magnitude evaluation, we run the tests using a set of 2342 numerals that are most frequent in Wikipedia-1B, whose embeddings are well learned by all the methods; and for the numer-

<sup>&</sup>lt;sup>1</sup>https://github.com/kudkudak/ word-embeddings-benchmarks

ation evaluation, we run the tests using 113 English words that represent numbers (e.g., 'three', 'billion') sampled from the same corpus and we measure the distance between the target numeral embedding and the word embeddings of these words. We report the accuracy of various embedding models on these three tests, along with the average rank (denoted as **AVGR**) of the target numeral's nearest neighbor among all the candidates based on their vector distances to the target. We use the embeddings trained on Wikipedia-1B.

Table 4 shows the results. The Fixed baseline has the best performance in the magnitude evaluation, which is unsurprising because the numeral embedding vector explicitly contains the (squashed) magnitude. NumAsTok performs very well in the numeration evaluation, which is because the number-representing words used in the evaluation are high-frequency words and their embeddings are adequately trained. Except for these two special cases, our methods can be seen to outperform the baselines with a large margin.

Wallace et al. (2019) recently show that classic embeddings of numerals may contain magnitude information that can be extracted by neural networks. Following their methodology, we conduct a nonlinear decoding test on our 2342 numerals. We first randomly sample 80% of the numerals for training and 20% for test. Then we train an MLP with 2 hidden layers to predict the value of a numeral given its embedding by minimizing the mean squared error. The root mean squared error (RMSE) result on the test set is shown in the last column of Table 4, which shows that our embeddings are better at capturing the magnitude information non-linearly.

### **4.4** Numeral Prediction

To evaluate the quality of numeral embeddings, we design a new numeral prediction task: choosing the right numeral from a set of candidates given the context of the numeral in a sentence. We randomly sample 2000 sentences containing numerals from a subset of Wikipedia that is not used in training, with 600 for validation and 1400 for testing. For each sentence, we use the five words preceding and following the target numeral as its context. An example is shown below, where the ten bold words are the context and 2.31 is the target numeral.

In Hollywood, the average household size was [2.31] and the average family size was 3.00.

We use all the 1400 numerals in the test set as the candidates from which one has to select the right numeral for each test sentence. Given the learned word and numeral embeddings, we define two score functions to rank candidate numerals given the context. Following the skip-gram model, we first define the score of center numeral n predicting context word  $c_j$  as  $s(c_j|n) = \boldsymbol{v}_{c_j}^{o\ T} \boldsymbol{v}_n^i$  and the score of context word  $c_j$  predicting the center numeral n as  $s(n|c_j) = \boldsymbol{v}_n^{o\ T} \boldsymbol{v}_{c_j}^i$ . Our first candidate-ranking score function  $\mathbf{S}_{\mathbf{A}}$  is the sum of log probabilities of center numeral n predicting each context word  $c_j$ . We use softmax here to calculate the probability.

$$\mathbf{S}_{\mathbf{A}}(n) = \sum_{j} \log p(c_{j}|n) \approx \sum_{j} \log \frac{e^{s(c_{j}|n)}}{\sum_{c_{k} \in \mathbb{V}_{t}} e^{s(c_{k}|n)}}$$
$$= \sum_{j} s(c_{j}|n) - \sum_{j} \log Z(n)$$
(7)

where  $V_t$  is the vocabulary of non-numerical words and Z(n) is the normalization factor. The other candidate-ranking score function  $\mathbf{S}_{\mathbf{B}}$  is the sum of log probabilities of each context word  $c_j$  predicting center numeral n.

$$\mathbf{S}_{\mathbf{B}}(n) = \sum_{j} \log p(n|c_{j}) \approx \sum_{j} \log \frac{e^{s(n|c_{j})}}{\sum_{n_{k} \in \mathbb{V}_{n}} e^{s(n_{k}|c_{j})}}$$

$$= \sum_{j} s(n|c_{j}) - \text{Constant}$$
(8)

where  $V_n$  is the set of numerals in the dataset. There are a few other possible score functions, but we find that they lead to results similar to  $S_A$  and  $S_B$ .

We use three metrics to evaluate numeral prediction (Spithourakis and Riedel, 2018). MdAE is the median of the absolute errors between the predicted and true numerals, MdAPE is the median of the absolute percentage errors between the predicted and true numerals, and AVGR is the average rank of the true numeral among the candidates.

We train embeddings on Wikipedia-1B and report the evaluation results in the left part of Table 5. Our methods significantly outperform the NumAsTok and Fixed baselines on all three metrics. D-LSTM also performs well but needs more parameters and computing time than our methods.

For reference, we also test the mixture-of-Gaussians numerate language model<sup>2</sup> (Spithourakis and Riedel, 2018) on the same task. Although the numerate language model does not learn

<sup>&</sup>lt;sup>2</sup>https://github.com/uclnlp/numerate-language-models

		Mag	gnitude			Nun	neration		Non-linear Decoding
Metrics	OVA	SC	BC	AVGR	OVA	SC	BC	AVGR	RMSE
SOM	67.72	71.86	99.40	15.91	3.54	62.83	100.00	28.98	2724.12
GMM	57.86	58.63	100.00	1.75	4.42	65.49	100.00	25.97	678.78
NumAsTok	12.17	51.02	95.99	144.13	7.08	61.95	99.12	27.08	14878.73
D-LSTM	7.26	51.79	92.83	158.82	1.77	54.87	89.38	53.55	20949.66
Fixed	83.90	78.22	100.00	1.17	0.89	49.56	99.12	56.00	5550.97

Table 4: Magnitude, numeration, and non-linear decoding results for our methods and baselines. Accuracies of OVA, SC and BC are expressed as percentages. Lower AVGR indicates better performance. Numbers indicating top-2 performance are highlighted.

numeral embeddings, it is shown to produce accurate numeral prediction. We use a smaller vocabulary size  $(3 \times 10^4)$  for the model compared with our methods and the baselines (3  $\times$  10<sup>5</sup>) because we find it requires unacceptable GPU memory and training time with a large vocabulary size. The default prediction method of the model predicts a numeral from its preceding context and the predicted numeral may not belong to the candidate set (hence no AVGR result). A second prediction method is to use the log-likelihood of the whole sentence computed by the model to score and rank the candidates. As shown in the last row of table 5, the numerate language model reaches slightly better MdAE but worse MdAPE and AVGR than our methods.

We also conduct a slightly different numeral prediction task on the recently released Numeracy-600K dataset (the Article Title part) (Chen et al., 2019). This dataset contains 600k sentences with numerals and in each sentence, a numeral is selected and tagged with its order of magnitude. There are eight possible orders of magnitude and the goal is to predict the correct one for the target numeral from its context. To solve this classification problem, we sample 100 numerals for each magnitude order and use the mean of their numeral embeddings to create a 'meta' embedding; we then use these 'meta' embeddings to replace the numeral embeddings in the score functions  $S_A$  and  $S_B$  and the highest-scoring order of magnitude is returned. We split the dataset to 450k sentences for training, 50k for validation and 100k for testing. We use micro-F1 and macro-F1 in addition to AVGR as the evaluation metrics. The result is shown in the right part of Table 5. The result shows that our methods achieve much better performance compared to the baselines.

# 4.5 Sequence Labeling on Customer Service Data

To verify the effectiveness of our methods in practice, we evaluate our methods with a sequence labeling task on a dataset of customer service chat logs from an online apparel shopping website. This dataset contains a large number of numerals related to height, weight, foot length, etc., and therefore is a good testbed for evaluating numeral embeddings. The task is to assign a label to each word or numeral in the dataset indicating its information type. We shows two examples below:

WO H O O O O O W H O O O 82 kg 177 cm what size shall I choose 82 177 what size?

W, H, O are labels representing weight, height and ordinary word respectively. We show the statistics of the dataset in Appendix.E. To better evaluate the generalizability, we create two additional test sets. The first one is created by 'augmenting' the original test set with new sentences containing slightly perturbed numerals. For example, we can create new sentences by replacing '177' in the above example with '176' and '178'. The second one contains 'hard' sentences from the original test set that do not have explicit cues for label prediction. For example, the first sentence above contains 'kg' and 'cm' that can greatly facilitate the prediction of W and H, but the second sentence above does not contain such cues and hence is a 'hard' sentence. Finally, we also test the low-resource settings in which only 30% or 10% of the training set is used. We described the augmented and hard test set Appendix.D more detailedly.

We learn embeddings from the training set using our methods and the baselines and use a validation set to do model selection. We plug the learned embeddings into the Neural-CRF model (Yang and Zhang, 2018) <sup>3</sup> to do sequence labeling without using part-of-speech and character-level features

<sup>&</sup>lt;sup>3</sup>https://github.com/jiesutd/NCRFpp

		1	Wikipedia-	<b>1B</b> , dim 30	00	Numeracy-600k, dim 300						
Metrics	AVGR	MdAE	MdAPE	AVGR	MdAE	MdAPE	AVGR	Mi-F1	Ma-F1	AVGR	Mi-F1	Ma-F1
	$S_A$			$S_{\mathrm{B}}$				$S_{\mathbf{A}}$		$\mathbf{S}_{\mathbf{B}}$		
SOM	381.41	825.79	0.9836	455.01	1184.60	0.9880	2.91	37.99	13.50	2.02	42.74	13.66
GMM	343.50	1184.85	0.9450	444.15	1081.50	0.9866	2.19	41.86	18.47	2.02	44.07	13.77
NumAsTok	600.17	1918.00	0.9965	600.28	32772.50	19.07	4.21	9.74	5.47	6.16	24.28	4.88
D-LSTM	357.45	1310.65	0.9369	466.81	1080.5	0.9908	3.98	27.98	8.80	4.49	16.49	8.42
Fixed	685.58	50371.50	42.82	672.47	50525.00	61.59	3.23	0.00	0.01	3.23	0.00	0.00
		Default		Likelihood Scoring								
Numerate-LM	-	795.00	0.9923	571.37	890.00	0.9937						

Table 5: The results of the numeral prediction tasks. Numerate-LM represents the language model of Spithourakis and Riedel (2018), shown here for reference.

			Orig	ginal			Augn	nented			На	ard	
		Acc	P	R	F1	Acc	P	R	F1	Acc	P	R	F1
	GMM	97.12	91.19	90.46	90.83	97.02	91.28	90.18	90.72	96.19	86.66	85.91	86.28
	SOM	97.04	90.74	90.45	90.60	97.03	91.19	90.43	90.81	96.06	86.18	85.93	86.06
100%	D-LSTM	96.72	89.84	88.80	89.32	96.72	90.40	88.99	89.69	95.52	84.19	83.30	83.74
	Fixed	95.75	86.19	87.42	86.80	95.86	87.13	87.65	87.39	93.97	78.39	80.18	79.27
	NumAsTok	96.88	91.37	89.29	90.32	96.36	90.99	87.39	89.15	96.00	87.11	85.12	86.10
	GMM	96.21	89.55	86.07	87.78	95.92	89.07	85.33	87.16	95.27	84.42	81.62	82.99
	SOM	96.20	89.50	86.18	87.81	95.88	89.12	85.29	87.16	95.23	84.44	81.50	82.94
30%	D-LSTM	95.55	86.83	83.88	85.33	95.30	86.22	83.13	84.64	94.32	80.10	78.17	79.12
	Fixed	94.67	83.51	82.69	83.10	94.48	83.40	82.02	82.71	92.92	75.03	75.18	75.10
	NumAsTok	95.58	89.18	83.55	86.27	94.57	88.39	79.94	83.95	94.65	84.42	79.06	81.65
	GMM	93.43	82.36	75.01	78.51	92.78	81.48	72.85	76.92	93.19	80.26	72.71	76.30
	SOM	93.48	82.13	75.11	78.46	92.87	80.96	73.22	76.89	93.24	79.47	73.04	76.11
10%	D-LSTM	92.53	77.71	71.45	74.45	91.99	76.24	69.96	72.96	92.10	73.26	68.72	70.92
	Fixed	91.90	75.39	71.41	73.34	91.48	73.96	70.20	72.02	91.06	69.50	67.47	68.46
	NumAsTok	92.31	81.98	70.51	75.81	90.77	80.10	64.95	71.73	92.00	79.64	67.95	73.32

Table 6: The results of sequence labeling. We report the accuracy, precision, recall, F1 score for the original, augmented, and harder test sets with different training data sizes. Accuracy is in the token level and the other metrics are in the entity level. All the results are very stable and their standard deviations are often much smaller than the differences between our methods and the baselines.

and embedding fine-tuning.

The results are shown in Table 6. We also include the table with standard deviation in Appendix.F. Our methods consistently outperform all the baselines on the Accuracy, Recall, and F1 metrics in different configurations. NumAsTok trained with 100% training samples has the highest precision on the original and hard test sets probably because it learns high-quality embeddings for highfrequency numerals included in its vocabulary; but its recall is lower than that of our methods, most likely because of its numeral OOV problem. Comparing the results on the original and augmented test sets, we see that NumAsTok shows a more significant drop in performance than the other methods, which suggests that NumAsTok does not generalize well because of the numeral OOV problem. In the low-resource settings, the advantage of our methods over the baselines becomes even larger, indicating better generalizability and less annotation required for our methods to achieve a promising performance.

#### 5 Conclusion

In this paper, we propose two novel numeral embedding methods that represent the embedding of a numeral as a weighted average of a set of prototype numeral embeddings. The methods can be integrated into traditional word embedding approaches such as skip-gram for training. We evaluate our methods on four intrinsic and extrinsic tasks, including word similarity, embedding numeracy, numeral prediction, and sequence labeling, and show that our methods can improve the performance of numeral-related tasks and has better generalizability. Our code and sample data can be found at https://github.com/jeffchy/Learning-Numeral-Embeddings.

An important future direction is to handle numeral polysemy. For example, the numeral "2019" may denote either a year or an ordinary number. One potential method is to assign a different embedding to each sense of a numeral. In this way, "2019" would have one embedding for representing a year and another for representing an ordinary quantity.

The similarity function would treat different senses of a numeral differently. For example, the year sense of "2019" would be similar to the year sense of "19" but dissimilar to the sole sense of "2019.5", while the quantity sense of "2019" would be similar to that of "2019.5". Our methods also have the potential to apply to contextual word embedding methods, so this would be another future direction.

## Acknowledgments

This work was supported by the National Natural Science Foundation of China (61976139).

#### References

- Yoshua Bengio, Réjean Ducharme, Pascal Vincent, and Christian Jauvin. 2003. A neural probabilistic language model. *JMLR*, 3(Feb):1137–1155.
- Johannes Blömer and Kathrin Bujna. 2013. Simple methods for initializing the em algorithm for gaussian mixture models. *CoRR*.
- Elia Bruni, Nam Khanh Tran, and Marco Baroni. 2014. Multimodal distributional semantics. *J. Artif. Int. Res.*
- John A Bullinaria and Joseph P Levy. 2007. Extracting semantic representations from word co-occurrence statistics: A computational study. *Behavior research methods*.
- Chung-Chi Chen, Hen-Hsen Huang, Hiroya Takamura, and Hsin-Hsi Chen. 2019. Numeracy-600k: Learning numeracy for detecting exaggerated information in market comments. In *ACL*.
- Ronan Collobert and Jason Weston. 2008. A unified architecture for natural language processing: Deep neural networks with multitask learning. In *ICML*.
- Marie-Catherine De Marneffe, Anna N Rafferty, and Christopher D Manning. 2008. Finding contradictions in text. *Proceedings of ACL-08: HLT*, pages 1039–1047.
- Stanislas Dehaene. 2011. The number sense: How the mind creates mathematics. OUP USA.
- Stanislas Dehaene, Manuela Piazza, Philippe Pinel, and Laurent Cohen. 2003. Three parietal circuits for number processing. *Cognitive neuropsychology*, 20(3-6):487–506.
- Lev Finkelstein, Evgeniy Gabrilovich, Yossi Matias, Ehud Rivlin, Zach Solan, Gadi Wolfman, and Eytan Ruppin. 2001. Placing search in context: The concept revisited. In *WWW*.
- Alex Graves. 2013. Generating sequences with recurrent neural networks. *Computer Science*.

- Felix Hill, Roi Reichart, and Anna Korhonen. 2014. Simlex-999: Evaluating semantic models with (genuine) similarity estimation. *CoRR*.
- Sepp Hochreiter and Jürgen Schmidhuber. 1997. Long short-term memory. *Neural computation*, 9(8):1735–1780.
- Ander Intxaurrondo, Eneko Agirre, Oier Lopez De Lacalle, and Mihai Surdeanu. 2015. Diamonds in the rough: Event extraction from imperfect microblog data. In *NAACL*, pages 641–650.
- Stanislaw Jastrzebski, Damian Lesniak, and Wojciech Marian Czarnecki. 2017. How to evaluate word embeddings? on importance of data efficiency and simple supervised tasks. *CoRR*, abs/1702.02170.
- Teuvo Kohonen. 1990. The self-organizing map. *Proceedings of the IEEE*.
- Rémi Lebret and Ronan Lebret. 2013. Word emdeddings through hellinger PCA. *CoRR*.
- Iddo Lev, Bill MacCartney, Christopher Manning, and Roger Levy. 2004. Solving logic puzzles: From robust processing to precise semantics. In *Workshop* on *Text Meaning and Interpretation*.
- Kevin Lund and Curt Burgess. 1996. Producing high-dimensional semantic spaces from lexical co-occurrence. Behavior research methods, instruments, & computers.
- Laurens van der Maaten and Geoffrey Hinton. 2008. Visualizing data using t-sne. *Journal of machine learning research*, 9(Nov):2579–2605.
- Aman Madaan, Ashish Mittal, Ganesh Ramakrishnan, Sunita Sarawagi, et al. 2016. Numerical relation extraction with minimal supervision. In *AAAI*.
- Tomas Mikolov, Kai Chen, Greg Corrado, and Jeffrey Dean. 2013a. Efficient estimation of word representations in vector space. *ICLR*.
- Tomas Mikolov, Ilya Sutskever, Kai Chen, Greg S Corrado, and Jeff Dean. 2013b. Distributed representations of words and phrases and their compositionality. In *Advances in Neural Information Processing Systems* 26. Curran Associates, Inc.
- Aakanksha Naik, Abhilasha Ravichander, Carolyn Rose, and Eduard Hovy. 2019. Exploring numeracy in word embeddings. In ACL, pages 3374–3380.
- Andreas Nieder and Earl K Miller. 2003. Coding of cognitive magnitude: Compressed scaling of numerical information in the primate prefrontal cortex. *Neuron*, 37(1):149–157.
- Jeffrey Pennington, Richard Socher, and Christopher Manning. 2014. Glove: Global vectors for word representation. In *EMNLP*.

Subhro Roy, Tim Vieira, and Dan Roth. 2015. Reasoning about quantities in natural language. *TACL*.

Georgios Spithourakis and Sebastian Riedel. 2018. Numeracy for language models: Evaluating and improving their ability to predict numbers. In *ACL*.

Georgios P. Spithourakis, Isabelle Augenstein, and Sebastian Riedel. 2016. Numerically grounded language models for semantic error correction. *CoRR*.

Shyam Upadhyay, Ming-Wei Chang, Kai-Wei Chang, and Wen-tau Yih. 2016. Learning from explicit and implicit supervision jointly for algebra word problems. In *EMNLP*.

Eric Wallace, Yizhong Wang, Sujian Li, Sameer Singh, and Matt Gardner. 2019. Do NLP models know numbers? probing numeracy in embeddings. In *EMNLP-IJCNLP*, Hong Kong, China. ACL.

Yan Wang, Xiaojiang Liu, and Shuming Shi. 2017. Deep neural solver for math word problems. In *EMNLP*.

Jie Yang and Yue Zhang. 2018. Ncrf++: An open-source neural sequence labeling toolkit. In *ACL*.

#### A GMM Initialization

Both EM and hard-EM are sensitive to initialization and we use the initialization methods described in (Blömer and Bujna, 2013). We first initialize the mean  $\mu_k$  of the k-th Gaussian component using one of the following three strategies:

**Random initialization** choose  $\mu_k$  from X randomly. This is suitable when X contains a wide range of numbers, e.g., numbers collected from Wikipedia.

**SOM-based initialization** initialize  $\mu_k$  to  $p_k \in \mathbb{P}$  produced by the SOM method.

**K-means initialization** run randomly initialized k-means on X and then use k-means centroids to initialize  $\mu_k$ .

We then assign the data samples to their closest means. The standard deviation of the data samples assigned to the k-th mean becomes  $\sigma_k$ .

### **B** Hyper-parameters

We list all of the important hyper-parameters we tune for each model.

General hyper-parameters embedding dimension, context window size, SGD learning rate, batch size, vocabulary size, etc.

**SOM hyper-parameters** number of prototypes, stage of applying the log-squashing function (stage 1: before prototype induction; stage 2: only in the similarity function).

**GMM hyper-parameters** number of prototypes, whether we apply the log-squashing function to the numerals, EM initialization (from SOM, random initialization, or k-means initialization), type of EM (hard-EM or soft-EM).

We show the values of the SOM and GMM hyper-parameters in Table 7 and the values of the general hyper-parameters of all the methods in Table 8. We find that the general hyper-parameters influence the performance of our methods and the baselines in the same way, so in most cases, these hyper-parameters are set to be identical for all the methods. For large training corpora (Wiki1B, Numeracy-600k), we use 2048 as the batch size for D-LSTM, because D-LSTM consumes much more GPU memory. We set the batch size of the other methods to 4096. For the sequence labeling tasks, because the data is relatively small and confined to a very specific domain (chat log from online apparel shops), we set a small vocabulary size of 500 for all the methods except NumAsTok and set the vocabulary size of NumAsTok to 550 to ensure that different methods have similar numbers of parameters for word embedding training. Consequently, our methods have  $(500 + |\mathbb{P}|) \times D$ parameters for word embedding training and NumAsTok has  $550 \times D$  parameters, where  $\mathbb{P}$  is the prototype set, whose size is typically smaller than 50, and D is the embedding dimension.

Table 7 also shows that the optimal number of prototypes is around 200–500 for the Wiki1B corpus and 10–25 for the much smaller sequence labeling dataset. As a rule of thumb, we suggest setting the number of prototypes to  $(\log N)^2$ , where N is the number of distinct numerals in the training corpus.

## C More Results on Wikipedia-1B

We show the histograms of numerals in the Wikipedia-1B dataset and the prototypes learned by SOM and GMM in Fig.2. It can be seen that the prototypes induced by our methods have a similar distribution compared to the original numerals.

In addition, we select several typical numerals and non-numerical words and project their embeddings to 2D using t-SNE (Maaten and Hinton, 2008) (Figure 3). We use embeddings learned on

	S	OM		GMM		
	prototype number	log transform stage	prototype number	log transform	initialization	EM
Word similarity (Wiki1B)	200	dataset	200	True	random	hard
Magnitude (Wiki1B)	200	dataset	300	True	random	soft
Numeration (Wiki1B)	300	similarity function	500	True	random	soft
Numeral Prediction (Wiki1B)	300	similarity function	300	False	random	hard
Numeral Prediction (Numeracy-600k)	50	dataset	200	False	random	hard
Sequence Labeling 100 %	15	dataset	30	False	random	soft
Sequence Labeling 30 %	10	dataset	15	False	k-means	soft
Sequence Labeling 10 %	25	similarity function	20	False	from-som	soft

Table 7: Hyper-parameter values for GMM and SOM based methods for each experiment.

	embed	context	negative	epoch	batch size	learning	vocabulary
	dim	window	samples			rate	size
Word similarity (Wiki1B)	300	5	5	1	4096, 2048	$5 \times 10^{-3}$	$3 \times 10^5$
Magnitude (-MAG) (Wiki1B)	300	5	5	1	4096, 2048	$5 \times 10^{-3}$	$3 \times 10^5$
Numeration (-NUM) (Wiki1B)	300	5	5	1	4096, 2048	$5 \times 10^{-3}$	$3 \times 10^5$
Numeral Prediction (Wiki1B)	300	5	5	1	4096, 2048	$5 \times 10^{-3}$	$3 \times 10^5$
Numeral Prediction (Numeracy-600k)	300	2	5	10	4096, 2048	$5 \times 10^{-3}$	$1 \times 10^5$
Sequence Labeling 100% 30% 10%	50	2	5	10	50	$5 \times 10^{-2}$	500, 550

Table 8: Values of general hyper-parameters for each experiment.

Wikipedia-1B corpus using the SOM and GMM methods. The examples and the figures show that our model does capture some semantic relations between numeral quantities and normal words.

We show the training speed of each embedding method on the Wikipedia-1B dataset in Table 9. The batch size is set to 2048 for all the methods. Our methods are slower than NumAsTok but are faster than D-LSTM.

# D Augmented and Hard Test Sets in Sequence Labeling

The augmented test set is created by reasonably perturbing the numerals in a sentence. For example, for a numeral '173' that describes height, we generate new samples by changing '173' to '174' or '175' while keeping the other non-numerical words in the sentence unchanged. For a decimal such as '1.7 meters', we change it to '1.6' or '1.8'. The perturbation will not change the decimal places of numerals and will only change the quantity slightly, which makes the generated sentences reasonable.

The hard test set is created by manually collect 'hard' samples in the original test set. Hard samples do not have explicit patterns, meaning that a numeral's tag cannot be easily inferred by its adjacent words. For example, tags of numerals followed by units like 'cm', 'm', 'kg', 'years' and 'feet' can be figured out easily, so we exclude them from the hard test set. Customers are very likely to use ambiguous expressions like: 'I'm 16.5, can I buy 24?', where 16.5 is about foot length and 24 is the shoe

size. These ambiguous sentences are included in the hard test set.

## **E** Statistics of Sequence Labeling Dataset

We show the statistics of the customer-service dataset in the Table 10. The vocabulary is small because the dataset is confined to a specific domain: online customer service chat log about apparel purchase. In this dataset, most of the sentences are about sizes of various kinds of clothes and are very short and ambiguous.

# F Sequence labeling result with standard deviation.

We also show the sequence labeling result with standard deviation in Table 11. The standard deviation is small, so the result is stable.

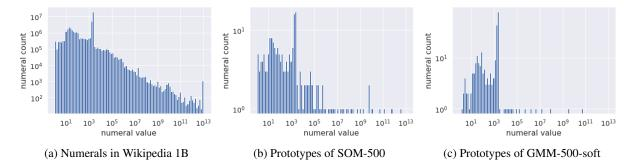


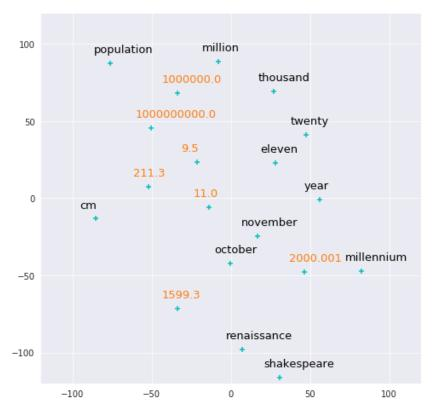
Figure 2: Histograms of numerals and learned prototypes that range from 0 to  $10^{13}$ . The horizontal axis represents the numeral quantity and the vertical axis represents the number of occurrences, '500' means the number of prototypes, 'soft' means soft-EM.

Method	SOM	GMM	NumAsTok	D-LSTM	Fixed
Speed (sent/s)	13590.93	12691.18	22907.97	8421.66	13055.08

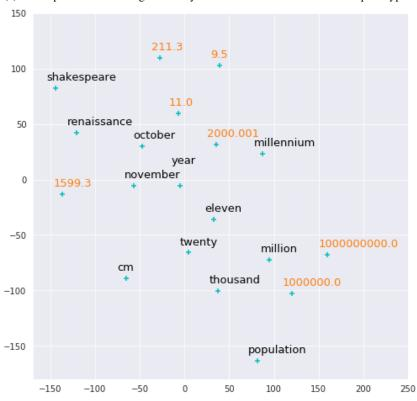
Table 9: Training speed for each methods.

	Number of Sentences										
Train	Dev	Original Test	Augmented Test	Hard Test							
1389	793	1802	8052	726							
	Stat	istics of Training S	et								
Token Vocab	Token Vocab Numeral Vocab		Numeral Ratio	labels							
505	234	10.42	15.89 %	21							

Table 10: Statistics of customer-service dataset.



(a) t-SNE plot for embedding trained by the SOM-based method with 200 prototypes.



(b) t-SNE plot for embedding trained by the GMM-based method with 300 prototypes, random initialization and soft-EM training.

Figure 3: 2D t-SNE results for the SOM-based and GMM-based methods.

			Orig	ginal			Augn	nented			На	ard	
		Acc	P	R	F1	Acc	P	R	F1	Acc	P	R	F1
	GMM	97.12	91.19	90.46	90.83	97.02	91.28	90.18	90.72	96.19	86.66	85.91	86.28
	GMM	$\pm 0.05$	$\pm 0.11$	$\pm 0.17$	$\pm 0.14$	$\pm 0.06$	$\pm 0.17$	$\pm 0.19$	$\pm 0.18$	$\pm 0.05$	$\pm 0.13$	$\pm 0.36$	$\pm 0.24$
100%	SOM	97.04	90.74	90.45	90.60	97.03	91.19	90.43	90.81	96.06	86.18	85.93	86.06
100%	SOM	$\pm 0.04$	$\pm 0.15$	$\pm 0.10$	$\pm 0.12$	$\pm 0.03$	$\pm 0.14$	$\pm 0.11$	$\pm 0.13$	$\pm 0.09$	$\pm 0.14$	$\pm 0.32$	$\pm 0.23$
	D-LSTM	96.72	89.84	88.80	89.32	96.72	90.40	88.99	89.69	95.52	84.19	83.30	83.74
	D-LSTM	$\pm 0.06$	$\pm 0.26$	$\pm 0.24$	$\pm 0.25$	$\pm 0.07$	$\pm 0.29$	$\pm 0.23$	$\pm 0.26$	$\pm 0.14$	$\pm 0.66$	$\pm 0.55$	$\pm 0.60$
	Fixed	95.75	86.19	87.42	86.80	95.86	87.13	87.65	87.39	93.97	78.39	80.18	79.27
	rixeu	$\pm 0.11$	$\pm 0.38$	$\pm 0.21$	$\pm 0.29$	$\pm 0.10$	$\pm 0.25$	$\pm 0.28$	$\pm 0.26$	$\pm 0.16$	$\pm 0.46$	$\pm 0.43$	$\pm 0.45$
	NumAsTok	96.88	91.37	89.29	90.32	96.36	90.99	87.39	89.15	96.00	87.11	85.12	86.10
	NulliASTOR	$\pm 0.07$	$\pm 0.40$	$\pm 0.09$	$\pm 0.21$	$\pm 0.05$	$\pm 0.41$	$\pm 0.09$	$\pm 0.20$	$\pm 0.10$	$\pm 0.52$	$\pm 0.03$	$\pm 0.26$
	GMM 30% SOM	96.21	89.55	86.07	87.78	95.92	89.07	85.33	87.16	95.27	84.42	81.62	82.99
		$\pm 0.07$	$\pm 0.15$	$\pm 0.32$	$\pm 0.24$	$\pm 0.09$	$\pm 0.32$	$\pm 0.40$	$\pm 0.36$	$\pm 0.13$	$\pm 0.41$	$\pm 0.47$	$\pm 0.43$
30%		96.20	89.50	86.18	87.81	95.88	89.12	85.29	87.16	95.23	84.44	81.50	82.94
30 /0	SOM	$\pm 0.03$	$\pm 0.17$	$\pm 0.29$	$\pm 0.08$	$\pm 0.08$	$\pm 0.16$	$\pm 0.41$	$\pm 0.13$	$\pm 0.02$	$\pm 0.30$	$\pm 0.22$	$\pm 0.09$
	D-LSTM	95.55	86.83	83.88	85.33	95.30	86.22	83.13	84.64	94.32	80.10	78.17	79.12
	D-LSTWI	$\pm 0.08$	$\pm 0.29$	$\pm 0.36$	$\pm 0.32$	$\pm 0.12$	$\pm 0.41$	$\pm 0.50$	$\pm 0.46$	$\pm 0.07$	$\pm 0.33$	$\pm 0.39$	$\pm 0.35$
	Fixed	94.67	83.51	82.69	83.10	94.48	83.40	82.02	82.71	92.92	75.03	75.18	75.10
	Tixed	$\pm 0.06$	$\pm 0.21$	$\pm 0.18$	$\pm 0.12$	$\pm 0.08$	$\pm 0.23$	$\pm 0.26$	$\pm 0.17$	$\pm 0.05$	$\pm 0.06$	$\pm 0.38$	$\pm 0.17$
	NumAsTok	95.58	89.18	83.55	86.27	94.57	88.39	79.94	83.95	94.65	84.42	79.06	81.65
	Numasion	$\pm 0.03$	$\pm 0.25$	$\pm 0.31$	$\pm 0.10$	$\pm 0.07$	$\pm 0.40$	$\pm 0.16$	$\pm 0.21$	$\pm 0.03$	$\pm 0.39$	$\pm 0.23$	$\pm 0.10$
	GMM	93.43	82.36	75.01	78.51	92.78	81.48	72.85	76.92	93.19	80.26	72.71	76.30
	GMM	$\pm 0.12$	$\pm 0.17$	$\pm 0.52$	$\pm 0.21$	$\pm 0.03$	$\pm 0.25$	$\pm 0.36$	$\pm 0.14$	$\pm 0.04$	$\pm 0.41$	$\pm 0.09$	$\pm 0.19$
10%	SOM	93.48	82.13	75.11	78.46	92.87	80.96	73.22	76.89	93.24	79.47	73.04	76.11
1070	SOM	$\pm 0.11$	$\pm 0.26$	$\pm 0.41$	$\pm 0.21$	$\pm 0.10$	$\pm 0.25$	$\pm 0.37$	$\pm 0.19$	$\pm 0.10$	$\pm 0.07$	$\pm 0.49$	$\pm 0.30$
	D-LSTM	92.53	77.71	71.45	74.45	91.99	76.24	69.96	72.96	92.10	73.26	68.72	70.92
	D-LSTWI	$\pm 0.19$	$\pm 0.38$	$\pm 0.82$	$\pm 0.61$	$\pm 0.26$	$\pm 0.40$	$\pm 0.11$	$\pm 0.80$	$\pm 0.16$	$\pm 0.26$	$\pm 0.70$	$\pm 0.40$
	Fixed	91.90	75.39	71.41	73.34	91.48	73.96	70.20	72.02	91.06	69.50	67.47	68.46
	1 IXCU	$\pm 0.05$	$\pm 0.46$	$\pm 0.58$	$\pm 0.17$	±0.12	$\pm 0.64$	$\pm 0.73$	$\pm 0.40$	$\pm 0.06$	$\pm 0.78$	$\pm 0.27$	$\pm 0.25$
	NumAsTok	92.31	81.98	70.51	75.81	90.77	80.10	64.95	71.73	92.00	79.64	67.95	73.32
	INUITIAS TOK	±0.12	$\pm 0.44$	$\pm 0.56$	$\pm 0.29$	$\pm 0.14$	$\pm 0.65$	$\pm 0.66$	$\pm 0.23$	±0.06	$\pm 0.64$	$\pm 0.38$	$\pm 0.20$

Table 11: The results of sequence labeling. We report the accuracy, precision, recall, F1 score for the original, augmented, and harder test sets with different training data sizes. Accuracy is in the token level and the other metrics are in the entity level.