Towards Accurate and Consistent Evaluation: A Dataset for Distantly-Supervised Relation Extraction

Tong Zhu¹, Haitao Wang¹, Junjie Yu¹, Xiabing Zhou¹, Wenliang Chen¹, Wei Zhang², Min Zhang¹

¹Institute of Artificial Intelligence, School of Computer Science and Technology, Soochow University, China ²Alibaba Group, China

{tzhu7, htwang2019, jjyu}@stu.suda.edu.cn {zhouxiabing, wlchen, minzhang}@suda.edu.cn lantu.zw@alibaba-inc.com

Abstract

In recent years, distantly-supervised relation extraction has achieved a certain success by using deep neural networks. Distant Supervision (DS) can automatically generate large-scale annotated data by aligning entity pairs from Knowledge Bases (KB) to sentences. However, these DS-generated datasets inevitably have wrong labels that result in incorrect evaluation scores during testing, which may mislead the researchers. To solve this problem, we build a new dataset NYT-H, where we use the DS-generated data as training data and hire annotators to label test data. Compared with the previous datasets, NYT-H has a much larger test set and then we can perform more accurate and consistent evaluation. Finally, we present the experimental results of several widely used systems on NYT-H. The experimental results show that the ranking lists of the comparison systems on the DS-labelled test data and human-annotated test data are different. This indicates that our human-annotated data is necessary for evaluation of distantly-supervised relation extraction.

1 Introduction

There has been significant progress on Relation Extraction (RE) in recent years using models based on machine learning algorithms (Mintz et al., 2009; Hoffmann et al., 2011; Zeng et al., 2015; Zhou et al., 2016; Ji et al., 2017; Su et al., 2018; Qin et al., 2018b; Zhang et al., 2019). The task of RE is to identify semantic relationships among entities from texts. Traditional supervised methods require a massive amount of annotated data, which are often labelled by human annotators. However, it is hard to annotate data within strict time limits and hiring the annotators is non-scalable and costly.

	1	Knowledge Base					
	Head	Tail	Relation				
	Apple	Steve Jobs	founders				
	Adele	London	place_of_birth				
	Aragaki Yui	Japanese	nationality				
Corpus							
Sente	Sentence			Comment			
Steve Jobs left Apple	in 1985 .		founders	X False Positive			
Adele was born in the	UK.		NA	X False Negative			
→ Aragaki Yui is an Japanese actress.			nationality	✓ True Positive			
Jack, have you heard	of <i>Hemingway</i>	?	NA	✓ True Negative			

Figure 1: Distant supervision alignment and noises.

This work is licensed under a Creative Commons Attribution 4.0 International Licence. Licence details: http://creativecommons.org/licenses/by/4.0/.

In order to quickly obtain new annotated data, Mintz et al. (2009) use Distant Supervision (DS) to automatically generate labelled data. Given an entity pair and its relation from a Knowledge Base (KB) such as Freebase, they simply tag all sentences containing these two entities by this relation. Through this way, the framework has achieved great success and brought state-of-the-art performance in RE (Qin et al., 2018a; Liu et al., 2018; Feng et al., 2018; Chen et al., 2019). But as an exchange, the auto-generated data may be of lower quality than those from annotators. For example, the sentence "Steve Jobs left Apple in 1985." is not suitable for relation founders labelled by the triple <Steve Jobs, founders, Apple in knowledge base.

To address the above problem, previous studies regard distantly-supervised relation extraction as a Multi-Instance Learning (MIL) task to reduce the effect of noises while training (Hoffmann et al., 2011; Surdeanu et al., 2012; Zeng et al., 2015; Lin et al., 2016; Han et al., 2018). MIL aggregates sentences into bags, where instances with the same entity pair are grouped into one bag. However, the wrong labelling problem still remains during system evaluation. There are two types of noises: False Positive (FP) means that a sentence is tagged with a relation when it is not, and False Negative (FN) means that a sentence is tagged with NA relation due to the KB incompleteness, where NA relation means there is not an available relation for the sentence or the relation is not included in the pre-defined relation candidate set. Figure 1 shows the examples of FP and FN. Therefore, the performance evaluated on the DS test data might mislead the researchers since the evaluation scores are not exactly correct.

In this paper, we present a new RE dataset NYT-H, which is an enhanced distantly-supervised relation extraction dataset with human annotation based on NYT10 (Riedel et al., 2010). NYT10 is a widely used benchmark data on the task of distantly-supervised relation extraction, which has been used in many recent studies (Lin et al., 2016; Liu et al., 2017; Qin et al., 2018b; Qin et al., 2018a; Chen et al., 2019). However, the NYT10-test set is also distantly-supervised, which contains many FP and FN noises that may hinder the evaluation. Besides, NYT10 is not consistent for building classifiers, where the relations in NYT10-train set and test set are not totally overlapped. There are 56 relations existed in the train set while only 32 relations appear in the test set. Both the inaccuracy and the inconsistency make the evaluation results less convincing and less objective, which limit the development of distantly-supervised RE. In NYT-H, we hire several annotators to label test data. With this new data, we are able to perform accurate and consistent evaluation that may boost the research on distantly-supervised RE. Our contributions can be summarised as below:

- We present a new dataset NYT-H for distantly-supervised relation extraction, in which we use DSlabelled training data and hire several annotators to label test data. With this newly built data, we are able to perform accurate and consistent evaluation for the task of distantly-supervised relation extraction.
- NYT-H can serve as a benchmark of distantly-supervised relation extraction. We design three different evaluation tracks: Bag2Bag, Bag2Sent, and Sent2Sent, and present the evaluation results of several widely used systems for comparison.
- We analyse and discuss the results on different evaluation metrics. We find the ranking lists of the comparison systems are different on the DS-labelled and manually-annotated test sets. This indicates that the manually-annotated test data is necessary for evaluation.

2 Related Work

Distantly-Supervised Data Construction: Considering the cost and limitations in fully annotated datasets, Mintz et al. (2009) think all sentences with the same entity pair express the same relation. Based on this assumption, they construct a distantly-supervised RE dataset by aligning Wikipedia articles with Freebase. Restricted by the Wikipedia corpus, expressions of sentences are very limited in each relation. Riedel et al. (2010) publish the NYT10, a distantly-supervised dataset which takes the New York Times news as the source texts. It is smaller in scale, but contains a variety of expressions. Besides, they make a relaxation on Mintz's assumption, they think that at least one instance, which has the same

entity pair, can express the same relation. However, NYT10 does not match this assumption totally. Without human annotation, they cannot ensure that there is a correct-labelled sentence in each bag. Jat et al. (2018) develop a new dataset called Google Distant Supervision (GDS) based on Google Relation Extraction corpus¹, which follows Riedel's assumption and makes the automatic evaluation more reliable (Vashishth et al., 2018). However, noises that come with DS cannot be eliminated in the test set, so the automatic evaluation cannot be exactly accurate.

Evaluation Strategy for Distantly-Supervised Relation Extraction: There are two measures to evaluate models trained on DS-constructed datasets. The first one is the Precision-Recall Curve (PRC), and its Area Under Curve (AUC). DS-constructed datasets are usually unbalanced, and PRC is a good way to measure the classification performance, especially when the dataset is unbalanced. But PRC does not deal with the DS noises. If we do not have the ground truth answers, the evaluation results will be less convincing and objective. The second one is Precision@K (P@K). Researchers manually annotate systems' top-K output results (Riedel et al., 2010; Zeng et al., 2015; Lin et al., 2016) to give relatively objective evaluation results with less cost. However, there exist annotation biases since the criterions may differ from researchers, and researchers have to annotate different data if the outputs are changed. Besides, the predicted results are often biased due to the dataset unbalanced problem. This means the top-K instances could not cover all the relations, unless the 'K' value is large enough.

Noises in DS datasets can provide a simulation to real scenarios, but they are harmful to model selection and evaluation if there are no ground thruths in the test set. So we develop NYT-H, a distantly-supervised dataset with manually annotated test set. We believe this would help researchers to obtain more accurate evaluation results easily.

3 NYT-H Dataset

In this section, we introduce the procedure of constructing the NYT-H dataset and list the statistics information of the data. We also compare our dataset with the previous datasets in detail.

3.1 Data Preprocessing

NYT-H is built on NYT10² (Riedel et al., 2010). There are many data files in the original NYT10, organised in protocol buffer format. We use the protobuf³ tool to extract relations and entities. There are many repetitions between train and test sets. Thus a deduplication operation is applied on NYT10 to eliminate duplicates. In addition, to enlarge the size of test set, we randomly select some non-NA bags from the NYT10-train set⁴. Different from NYT10, NYT-H has a NA set that contains all the NA instances. Finally, we obtain three sets: train set, test set, and NA set.

3.2 Human Annotation

Then, we hire annotators to label sentences in the test set. The sentences are annotated manually in a binary strategy, which is to decide whether the sentences express the relations assigned by DS. It is difficult to pick out one from over 50 types of relations, so we decide to use the binary strategy. If a sentence actually expresses the DS-annotated relation for the given entity pair, the sentence will be labelled as "Yes", otherwise "No". Some examples can be found in Table 1, where FP noises (like the first example) will be recognised and annotated as "No".

Annotation	DS Relation	Sentence
No	founders	Steve Jobs left Apple in 1985.
Yes	nationality	Aragaki Yui is an Japanese actress.

Table 1: Annotation examples. Entities are in bold italic fonts.

¹https://ai.googleblog.com/2013/04/50000-lessons-on-how-to-read-relation.html

²http://iesl.cs.umass.edu/riedel/ecml/

https://developers.google.com/protocol-buffers

⁴We use NYT10-train/test to denote the sets of NYT10, otherwise the train/test sets refer to the sets of NYT-H without explicit mention.

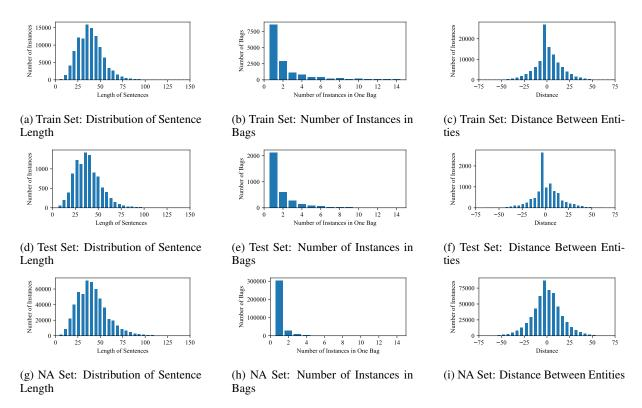


Figure 2: Data statistics. The lengths of sentences are counted in word level. All the rectangles in bar and histogram plots are center aligned to the corresponding x coordinates. The distance between head entity and tail entity is obtained by subtracting the position of the head entity from the position of the tail entity.

There are three annotators working on this project. Each sentence is assigned to two annotators. If their annotations are different, the third annotator will make the final decision. The Kappa coefficient of annotation results is 0.753, which shows a substantial agreement among the annotators. Finally, we obtain 10,065 sentences labelled by the annotators in the test set. Since all the sentences in the test set are checked by the annotators, the new test set does not have the FP and FN problem which are often occurred in the DS-constructed data.

3.3 Data Post-Processing

There are some relations that do not occur both in the train and test sets, and we decide to convert the labels of these relations into NA. After that, we continue to process the data by two steps: (1) if the number of instances for a relation is less than 100 in the train set, the relation will be converted into NA. (2) If there are no instances labelled as "Yes" by the annotators for a relation in the test set, the relation will be converted into NA. Finally, there are 550,720 instances (357,196 bags) in the NA set, 9,955 instances (3,548 bags) in the test set, and 21 relations (excluding NA) are kept in NYT-H.

3.4 Dataset Statistics

Following the setting of MIL, the datasets are composed of bags. If there is at least one sentence in a bag manually labelled as "Yes", the DS-assigned relation will be the label of the bag. Thus, we can predict relations at bag-level and sentence-level. In the test set, 5,202 out of 9,955 instances are annotated as "Yes", which also indicates the wrong label problem of distant supervision. Besides, to make the dataset more consistent, relations are filtered to 21 (without NA relation), and all these relations are covered in both train and test set. Figure 2 shows that the distributions of the train set are very close to those of the test set, which also indicates the consistency in NYT-H.

Although NYT-H is more consistent, it is still very challenging for building a relation extractor. As

Dalasia	Train	Set		Test Set			
Relation	#Ins.	#Bag	#Ins.	#Bag	#Yes Ins.	#Yes Bag	
/location/location/contains	51,059	7,488	4,475	1,603	2,754	1,219	
/people/person/nationality	8,575	2,298	1,128	523	731	320	
/location/country/capital	7,340	153	570	48	45	17	
/people/person/place_lived	7,205	2,152	861	439	225	96	
/location/country/administrative_divisions	6,301	351	481	98	284	59	
/location/administrative_division/country	6,279	351	503	98	299	88	
/location/neighborhood/neighborhood_of	5,629	462	176	83	104	55	
/business/person/company	5,602	1,361	591	278	468	230	
/people/person/place_of_birth	3,084	1,299	383	256	34	34	
/people/deceased_person/place_of_death	1,914	670	193	117	54	41	
/business/company/founders	808	178	149	51	70	35	
/location/us_state/capital	684	8	50	10	3	2	
/people/ethnicity/geographic_distribution	531	26	137	5	17	4	
/people/person/children	479	205	57	42	45	35	
/business/company/place_founded	464	162	57	33	21	17	
/business/company/major_shareholders	291	27	47	9	3	2	
/sports/sports_team_location/teams	208	71	14	7	2	2	
/sports/sports_team/location	204	71	28	13	15	8	
/people/ethnicity/people	150	54	5	5	3	3	
/people/person/ethnicity	145	54	22	7	9	4	
/people/person/religion	141	74	28	10	16	6	
SUM	107,093	17,515	9,955	3,735	5,202	2,277	

Table 2: Statistics information of NYT-H. "#Yes Ins." and "#Yes Bag" mean the number of instances and bags that are annotated as "Yes".

Table 2 shows, it is an unbalanced dataset. Besides, there are 3,548 bags in the test set, but Table 2 shows the sum of test bag numbers is 3,735, which means there are some bags that have more than one relations. In this condition, this dataset is also suitable for multi-instance multi-label research (Surdeanu et al., 2012; Angeli et al., 2014; Jiang et al., 2016; Zhang et al., 2019).

3.5 Dataset Comparison

Here, we compare our newly built data NYT-H with the previous datasets for relation extraction. The datasets can be divided into fully-annotated and distantly-supervised categories based on the constructing methods.

Fully-Annotated Datasets: SemEval2010 Task8 (Hendrickx et al., 2009), ACE05 (Walker et al., 2006) and TACRED (Zhang et al., 2017b) are fully annotated. As Table 3 shows, the scale of fully human annotated datasets are often small, both in the train and the test sets. Among them, TACRED is the largest dataset, but only has 3,325 non-NA instances in the test set. We can easily find that NYT-H has about three times as many non-NA test instances as TACRED.

Distantly-Supervised Datasets: Wiki-KBP (Ling and Weld, 2012), GDS (Jat et al., 2018) and NYT10 (Riedel et al., 2010) are all constructed by distant supervision. NYT-Filtered (Zeng et al., 2015) and NYT-manual (Hoffmann et al., 2011) are generated from NYT10 with some predefined filtering rules. Among them, GDS, Wiki-KBP, and NYT-manual have human-annotated sentences in the test data like ours. This indicates that the researchers also realise the inaccurate evaluation problem in DS relation extraction. However, due to the cost, these human-annotated test sets are very small. Thus, the inaccurate evaluation problem is far from resolved. Therefore, in this paper we annotate more instances in the test set.

Besides, these datasets are facing an inconsistency problem, where relations in the train and the test sets are not fully overlapped. Table 4 shows that the number of relations in train and test sets are not the same in Wiki-KBP, NYT-Manual and NYT10. We believe that with NYT-H we can perform more accurate and consistent evaluation than ever.

Туре	Dataset Name	#Ins.	#Ent. Pair	#Triple	#Rel.	#Ent.	#Sent.	MA Test Set?	#Ins. in Test Set	#Ins. in Test Set w/o NA
	ACE05-English	7,120	5,530	5,600	6	2,999	2,294	N.A.♦	N.A.	N.A.
MA	SemEval-2010 Task 8	10,717	10,233	10,281	19	7,858	10,674	Yes	2,717	2,717
	TACRED	106,264	64,796	68,586	42	29,943	53,791	Yes	15,509	3,325
	NYT10	742,748	375,914	377,495	58	69,063	320,711	No	172,448	6,444
	NYT-Filtered	265,357	159,300	186,277	28	38,939	103,192	No	152,416	31,644
DS	GDS	18,824	10,822	10,827	5	15,309	18,824	Partly♡	5,663	3,922
DS	Wiki-KBP	153,966	131,534	133,050	13	40,415	23,884	Yes	2,209	316
	NYT-Manual	376,733	203,340	204,835	25	53,047	210,325	Yes	3,880	410
	NYT-H	667,806	375,829	377,393	22	69,063	320,668	Yes	9,955	9,955

Table 3: Widely-used English datasets for binary relation extraction (MA: manually annotated, DS: distantly supervised, Ins.: instance, Ent.: entity, Rel.: relation, Sent.: Sentence). ♦: ACE05 dataset does not have an available official test set. ♥: GDS ensures the at-least-one assumption, but does not provide the detailed number of annotations, so the manually-annotated number ranges from 3,247 to 5,663 according to the number of bags in the test set.

Dataset Name	#Rel. in Train Set	#Rel. in Test Set	#Rel. in Both Sets	#Total Rel.
Wiki-KBP	7	13	7	13
NYT-Manual	25	13	13	25
NYT10	56	32	30	58
NYT-H	22	22	22	22

Table 4: Statistics information of overlapped relations (Rel. means relations).

4 Evaluation Strategy

We expect that NYT-H can serve as a benchmark on the task of distantly-supervised relation extraction. In this section, we design three different tracks for evaluation on NYT-H at bag-level and sentence-level.

4.1 Bag2Bag Track

The Bag2Bag track is to evaluate the systems which are trained at bag-level and tested at bag-level. This setting is widely used for evaluating the MIL methods on the task of distantly-supervised relation extraction (Hoffmann et al., 2011; Surdeanu et al., 2012; Zeng et al., 2015; Lin et al., 2016). Thus, we also follow this setting of the previous studies. The difference is that the NYT-H data provides human-annotated labels in the test data.

We report the system quality by macro-averaged precision, recall, and F_1 scores. The precision, recall and F_1 scores for relation r_i in each system are calculated by the following equations:

$$P^{i} = \frac{N_{r}^{i}}{N_{sus}^{i}}, R^{i} = \frac{N_{r}^{i}}{N_{data}^{i}}, F_{1}^{i} = \frac{2P^{i}R^{i}}{P^{i} + R^{i}}$$

$$\tag{1}$$

where N_r^i is the number of bags that the system correctly judges, N_{sys}^i is the number of bags that the system predicts as relation r_i , and N_{data}^i is the number of bags that the annotators label as relation r_i . Finally, the macro F_1 score of the system can be computed as follows:

$$P = \frac{1}{m} \sum_{i=1}^{m} P^{i}, R = \frac{1}{m} \sum_{i=1}^{m} R^{i}, F_{1} = \frac{1}{m} \sum_{i=1}^{m} F_{1}^{i}$$
 (2)

where m denotes the number of relations.

4.2 Sent2Sent Track

The Sent2Sent track is to evaluate the systems which are trained at sentence-level and tested at sentence-level. Researchers often utilize this strategy to the experiments on the fully human-annotated data.

Some studies use micro-averaged scores as the metrics in the Sent2Sent track (Zhang et al., 2017a; Sun et al., 2019), while we report the systems' macro-averaged precision, recall, and F_1 scores to make relations equally weighted. The scores are calculated using Equation (1) and (2) as in the Bag2Bag track. The difference is the definition of the numbers, where N_r^i is the number of sentences that the system correctly judges, N_{sys}^i is the number of sentences that the system predicts as relation r_i , and N_{data}^i is the number of sentences that the annotators label as relation r_i .

4.3 Bag2Sent Track

The Bag2Sent track is to evaluate the systems which are trained at bag-level and tested at sentence-level. NYT-H offers a compromise of labelled data between distant supervision and manual annotation. Thus, we propose the Bag2Sent track, where we train models on distantly-supervised data at bag-level and evaluate the models on manually annotated data at sentence-level. The evaluation scores are calculated in the same way as the method in Sent2Sent track.

5 Experiments

In this section, we present the experimental results of several widely-used RE systems on NYT-H.

5.1 Experimental Settings

We randomly select 10% instances from the train set as a development set to help the model selection. We use 5 different random seeds and take the mean scores as final results. In addition, NA instances are sub-sampled from the NA set with the same scale of the train set. We use 50 dimensional GloVe⁵ vectors as the system input, and other parameter settings are listed in Table 5.

Epoch	Batch Size	Dropout Rate	Learning Rate	Dimension of Position Features
50	64	0.5	1×10^{-3}	5

Table 5: Parameter settings in experiments.

5.2 Comparison Systems

In this section, we list the systems used in our experiments. There are two groups of systems: training at sentence-level and bag-level.

Sentence-Level: Convolutional Neural Network (CNN) (Zeng et al., 2014) is able to capture local features effectively. Piecewise Convolutional Neural Network (PCNN) (Zeng et al., 2015) and Classification by Ranking Convolutional Neural Network (CR-CNN) (dos Santos et al., 2015) are variations of CNN, where PCNN can retain richer information and CR-CNN has a strong ability to reduce NA impact. ATT-BLSTM (Zhou et al., 2016) is an RNN-based model which can capture global features. These systems are all trained at sentence-level.

Bag-Level: CNN and PCNN can be further combined with ONE (Zeng et al., 2015)⁶ and ATT (Lin et al., 2016)⁷ to train at bag-level, where ONE selects the most valuable sentence per bag and ATT generates a weighted sentence representation via attention mechanism for each bag.

5.3 Evaluation Results

Two types of evaluation results are presented here. The first one is **DS** labels as **G**round **T**ruths (DSGT), which assumes that all the DS labels are ground truths. This is a common setting used on distantly-supervised relation extraction, but may result in incorrect evaluation during testing. The second one is the **M**anual **A**nnotation as **G**round **T**ruth (MAGT), where the metrics are calculated on the same evaluation set, but uses the human-annotated labels as truths.

From the F_1 results in Table 6, we can observe the following facts:

⁵https://nlp.stanford.edu/projects/glove/

⁶https://github.com/smilelhh/ds_pcnns

https://github.com/thunlp/OpenNRE

	Models	ATIC	D	SGT (%)		M	AGT (%)	
Tracks		AUC	Precision	Recall	F1	Precision	Recall	F1
	CNN	-	71.560	47.190	54.707	41.656	47.291	38.989
Sent2Sent	CR-CNN	-	72.016	55.796	60.953	43.961	58.893	45.060
semzsem	PCNN	-	72.194	50.791	57.687	44.667	54.703	44.011
	ATT-BLSTM	-	71.972	55.313	60.165	45.336	60.004	45.928
	CNN+ONE	-	64.970	24.777	32.711	48.501	28.096	31.695
Da ~2Cont	CNN+ATT	-	65.996	22.729	30.976	50.334	26.239	30.488
Bag2Sent	PCNN+ONE	-	64.020	26.362	33.893	51.787	32.240	34.981
	PCNN+ATT	-	63.542	24.388	31.913	48.728	28.334	32.367
	CNN+ONE	0.671	66.823	37.191	45.325	43.478	45.078	39.539
Dag 2Dag	CNN+ATT	0.690	57.942	23.823	31.660	50.632	21.792	26.433
Bag2Bag	PCNN+ONE	0.681	63.096	37.010	44.299	45.586	47.206	41.843
	PCNN+ATT	0.699	58.269	27.124	34.879	48.121	24.952	28.805

Table 6: Experiment Results. AUC scores are calculated via micro averaged method provided by Open-NRE.

Model	P@50	P@100	P@300	P@500	P@1000	P@2000
CNN+ONE	0.924	0.900	0.869	0.854	0.822	0.745
CNN+ATT	0.920	0.914	0.889	0.859	0.818	0.746
PCNN+ONE	0.928	0.91	0.872	0.862	0.828	0.756
PCNN+ATT	0.940	0.918	0.909	0.880	0.834	0.759

Table 7: Precision@K results of Bag2Bag track.

- In Sent2Sent track, there are obvious downward F_1 gaps (about 15%) from DSGT to MAGT. This indicates that the F_1 scores of DSGT are not accurate and the sentence-level systems are sensitive to the DS noises. As for DSGT, CR-CNN achieves the best performance, while it gets the second on MAGT.
- In Bag2Sent track, all the bag-level models show a much better ability to deal with the DS noises, since the gap is not that much. Although the MIL strategy does great on noise deduction during training, the final MAGT results of the bag-level models are worse than sentence-level models.
- In Bag2Bag track, the ranking order is changed because of the DS noises. The results of AUC show PCNN+ATT gets the best performance, and the best model on DSGT F_1 is CNN+ONE, while the order of MAGT is PCNN+ONE > CNN+ONE > PCNN+ATT > CNN+ATT. These facts indicate that the results of AUC and F_1 in the DS test set are not reliable to draw objective conclusions. Bag2Bag track is the most common setting in DS relation extraction due to the bag assumption. The Precision-Recall curves are widely-used evaluation metric in Bag2Bag track, and curves in Figure 3 also indicate the evaluation problem. There are conspicuous gaps between DSGT curves and MAGT curves.

In summary, we find: (1) F_1 scores on MAGT are much lower than the ones on DSGT in most cases, and the gaps can also be found in Figure 3. (2) The ranking lists of the systems are different in many cases between two test settings, especially in Bag2Bag track which is the most used setting in DS relation extraction. The evaluation on the DS-generated test data produces incorrect scores that may lead to misjudgement. Thus, we believe that the accurate evaluation can boost the research on distantly-supervised relation extraction.

5.4 Relation Coverage in Precision@K Evaluation

As we have mentioned in Section 2, P@K is another widely used measure in DS relation extraction, which is mainly evaluated by manually check for each system. Since we have the human-annotated test

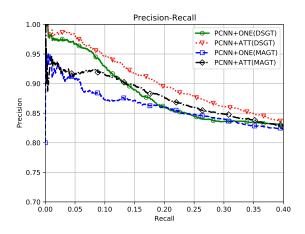


Figure 3: Precision-Recall curves in Bag2Bag track.

data, we can automatically obtain the scores of P@K, even 'K' is much larger than ever. Table 7 shows the P@K results where 'K' ranges from 50 to 2,000.

We further check relation coverage when performing P@K evaluation. Figure 4a shows the results of relation coverage for correct prediction, while Figure 4b shows the results for all predictions. From the figure, we can find that PCNN+ONE could not cover all the 21 non-NA relations in the top 2,000 results, while PCNN+ATT covered all the relations until 'K' equals to 1,405.

As we have discussed in section 2, the 'K' value selection is crucial to P@K evaluation. P@K is a good way to measure predictions especially when the scale of predicted results are too large to be fully annotated. However, relations cannot be fully covered if the 'K' is too small. Figure 4b shows that only 5 relations are covered in PCNN+ATT when 'K' is 50, while the number of the whole relation candidate set is 21. As Table 6 shows, none of the F_1 scores in the three tracks exceed 50%, which is far below our expectations. But the P@K results give us an illusion that the reuslts have reached the ceiling, which may lead to an evaluation bias.

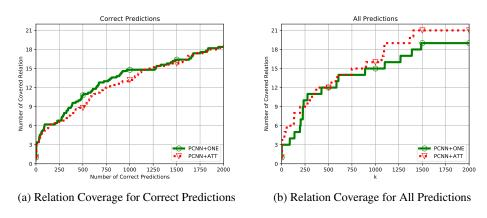


Figure 4: Relation coverage when K changes

6 Conclusion

In this paper, we present the NYT-H dataset, an enhanced distantly-supervised dataset with human annotation, where we use DS-generated training data and human-annotated test data. The NYT-H dataset can resolve the inaccurate evaluation problem caused by the assumption of distant supervision. To compare the performance of the previous systems, we design three evaluation tracks, which are Sent2Sent, Bag2Sent and Bag2Bag. We conduct experiments on the newly built NYT-H data with

widely used baseline systems for comparisons. All the evaluation scripts and data resources are available in https://github.com/Spico197/NYT-H.

7 Acknowledgement

The research work is supported by the National Natural Science Foundation of China (Grant Nos. 61525205 and 61936010). This work is partially supported by the joint research project of Alibaba and Soochow University. Corresponding author is Xiabing Zhou. We would also thank the anonymous reviewers for their detailed comments, which have helped us to improve the quality of this work.

References

- Gabor Angeli, Julie Tibshirani, Jean Wu, and Christopher D. Manning. 2014. Combining distant and partial supervision for relation extraction. In *Proceedings of the 2014 Conference on Empirical Methods in Natural Language Processing (EMNLP)*, pages 1556–1567.
- Junfan Chen, Richong Zhang, Yongyi Mao, Hongyu Guo, and Jie Xu. 2019. Uncover the ground-truth relations in distant supervision: A neural expectation-maximization framework. In *Proceedings of the 2019 Conference on Empirical Methods in Natural Language Processing and the 9th International Joint Conference on Natural Language Processing (EMNLP-IJCNLP)*, pages 326–336, Hong Kong, China, November. Association for Computational Linguistics.
- Cícero dos Santos, Bing Xiang, and Bowen Zhou. 2015. Classifying relations by ranking with convolutional neural networks. In *Proceedings of the 53rd Annual Meeting of the Association for Computational Linguistics and the 7th International Joint Conference on Natural Language Processing (Volume 1: Long Papers)*, pages 626–634, Beijing, China, July. Association for Computational Linguistics.
- Jun Feng, Minlie Huang, Li Zhao, Yang Yang, and Xiaoyan Zhu. 2018. Reinforcement learning for relation classification from noisy data. In *Thirty-Second AAAI Conference on Artificial Intelligence*.
- Xu Han, Pengfei Yu, Zhiyuan Liu, Maosong Sun, and Peng Li. 2018. Hierarchical relation extraction with coarse-to-fine grained attention. In *Proceedings of the 2018 Conference on Empirical Methods in Natural Language Processing*, pages 2236–2245, Brussels, Belgium, October-November. Association for Computational Linguistics.
- Iris Hendrickx, Su Nam Kim, Zornitsa Kozareva, Preslav Nakov, Diarmuid Ó Séaghdha, Sebastian Padó, Marco Pennacchiotti, Lorenza Romano, and Stan Szpakowicz. 2009. Semeval-2010 task 8: Multi-way classification of semantic relations between pairs of nominals. In *Proceedings of the Workshop on Semantic Evaluations: Recent Achievements and Future Directions*, pages 94–99. Association for Computational Linguistics.
- Raphael Hoffmann, Congle Zhang, Xiao Ling, Luke Zettlemoyer, and Daniel S. Weld. 2011. Knowledge-based weak supervision for information extraction of overlapping relations. In *Proceedings of the 49th Annual Meeting of the Association for Computational Linguistics: Human Language Technologies*, pages 541–550, Portland, Oregon, USA, June. Association for Computational Linguistics.
- Sharmistha Jat, Siddhesh Khandelwal, and Partha Talukdar. 2018. Improving distantly supervised relation extraction using word and entity based attention. *arXiv preprint arXiv:1804.06987*.
- Guoliang Ji, Kang Liu, Shizhu He, and Jun Zhao. 2017. Distant supervision for relation extraction with sentence-level attention and entity descriptions. In *Thirty-First AAAI Conference on Artificial Intelligence*.
- Xiaotian Jiang, Quan Wang, Peng Li, and Bin Wang. 2016. Relation extraction with multi-instance multi-label convolutional neural networks. In *COLING*, pages 1471–1480.
- Yankai Lin, Shiqi Shen, Zhiyuan Liu, Huanbo Luan, and Maosong Sun. 2016. Neural relation extraction with selective attention over instances. In *Proceedings of the 54th Annual Meeting of the Association for Computational Linguistics (Volume 1: Long Papers)*, pages 2124–2133, Berlin, Germany, August. Association for Computational Linguistics.
- Xiao Ling and Daniel S. Weld. 2012. Fine-grained entity recognition. In *AAAI'12 Proceedings of the Twenty-Sixth AAAI Conference on Artificial Intelligence*, pages 94–100.

- Tianyu Liu, Kexiang Wang, Baobao Chang, and Zhifang Sui. 2017. A soft-label method for noise-tolerant distantly supervised relation extraction. In *Proceedings of the 2017 Conference on Empirical Methods in Natural Language Processing*, pages 1790–1795, Copenhagen, Denmark, September. Association for Computational Linguistics.
- Tianyi Liu, Xinsong Zhang, Wanhao Zhou, and Weijia Jia. 2018. Neural relation extraction via inner-sentence noise reduction and transfer learning. In *Proceedings of the 2018 Conference on Empirical Methods in Natural Language Processing*, pages 2195–2204, Brussels, Belgium, October-November. Association for Computational Linguistics.
- Mike Mintz, Steven Bills, Rion Snow, and Daniel Jurafsky. 2009. Distant supervision for relation extraction without labeled data. In *Proceedings of the Joint Conference of the 47th Annual Meeting of the ACL and the 4th International Joint Conference on Natural Language Processing of the AFNLP*, pages 1003–1011, Suntec, Singapore, August. Association for Computational Linguistics.
- Pengda Qin, Weiran Xu, and William Yang Wang. 2018a. DSGAN: Generative adversarial training for distant supervision relation extraction. In *Proceedings of the 56th Annual Meeting of the Association for Computational Linguistics (Volume 1: Long Papers)*, pages 496–505, Melbourne, Australia, July. Association for Computational Linguistics.
- Pengda Qin, Weiran Xu, and William Yang Wang. 2018b. Robust distant supervision relation extraction via deep reinforcement learning. In *Proceedings of the 56th Annual Meeting of the Association for Computational Linguistics (Volume 1: Long Papers)*, pages 2137–2147, Melbourne, Australia, July. Association for Computational Linguistics.
- Sebastian Riedel, Limin Yao, and Andrew McCallum. 2010. Modeling relations and their mentions without labeled text. In *Joint European Conference on Machine Learning and Knowledge Discovery in Databases*, pages 148–163. Springer.
- Sen Su, Ningning Jia, Xiang Cheng, Shuguang Zhu, and Ruiping Li. 2018. Exploring encoder-decoder model for distant supervised relation extraction. In *Proceedings of the 27th International Joint Conference on Artificial Intelligence*, pages 4389–4395.
- Changzhi Sun, Yeyun Gong, Yuanbin Wu, Ming Gong, Daxin Jiang, Man Lan, Shiliang Sun, and Nan Duan. 2019. Joint type inference on entities and relations via graph convolutional networks. In *Proceedings of the 57th Annual Meeting of the Association for Computational Linguistics*, pages 1361–1370, Florence, Italy, July. Association for Computational Linguistics.
- Mihai Surdeanu, Julie Tibshirani, Ramesh Nallapati, and Christopher D. Manning. 2012. Multi-instance multi-label learning for relation extraction. In *Proceedings of the 2012 Joint Conference on Empirical Methods in Natural Language Processing and Computational Natural Language Learning*, pages 455–465, Jeju Island, Korea, July. Association for Computational Linguistics.
- Shikhar Vashishth, Rishabh Joshi, Sai Suman Prayaga, Chiranjib Bhattacharyya, and Partha Talukdar. 2018. RE-SIDE: Improving distantly-supervised neural relation extraction using side information. In *Proceedings of the 2018 Conference on Empirical Methods in Natural Language Processing*, pages 1257–1266, Brussels, Belgium, October-November. Association for Computational Linguistics.
- Christopher Walker, Stephanie Strassel, Julie Medero, and Kazuaki Maeda. 2006. Ace 2005 multilingual training corpus ldc2006t06. In *Philadelphia: Linguistic Data Consortium*.
- Daojian Zeng, Kang Liu, Siwei Lai, Guangyou Zhou, and Jun Zhao. 2014. Relation classification via convolutional deep neural network. In *Proceedings of COLING 2014, the 25th International Conference on Computational Linguistics: Technical Papers*, pages 2335–2344, Dublin, Ireland, August. Dublin City University and Association for Computational Linguistics.
- Daojian Zeng, Kang Liu, Yubo Chen, and Jun Zhao. 2015. Distant supervision for relation extraction via piecewise convolutional neural networks. In *Proceedings of the 2015 Conference on Empirical Methods in Natural Language Processing*, pages 1753–1762, Lisbon, Portugal, September. Association for Computational Linguistics.
- Meishan Zhang, Yue Zhang, and Guohong Fu. 2017a. End-to-end neural relation extraction with global optimization. In *Proceedings of the 2017 Conference on Empirical Methods in Natural Language Processing*, pages 1730–1740, Copenhagen, Denmark, September. Association for Computational Linguistics.

- Yuhao Zhang, Victor Zhong, Danqi Chen, Gabor Angeli, and Christopher D Manning. 2017b. Position-aware attention and supervised data improve slot filling. In *Proceedings of the 2017 Conference on Empirical Methods in Natural Language Processing*, pages 35–45.
- Xinsong Zhang, Pengshuai Li, Weijia Jia, and Hai Zhao. 2019. Multi-labeled relation extraction with attentive capsule network. In *Proceedings of the AAAI Conference on Artificial Intelligence*, volume 33, pages 7484–7491.
- Peng Zhou, Wei Shi, Jun Tian, Zhenyu Qi, Bingchen Li, Hongwei Hao, and Bo Xu. 2016. Attention-based bidirectional long short-term memory networks for relation classification. In *Proceedings of the 54th Annual Meeting of the Association for Computational Linguistics (Volume 2: Short Papers)*, pages 207–212, Berlin, Germany, August. Association for Computational Linguistics.