Evaluating Personalized Tool-Augmented LLMs from the Perspectives of Personalization and Proactivity

Yupu Hao^{1,2}, Pengfei Cao^{1,2}, Zhuoran Jin^{1,2}, Huanxuan Liao^{1,2}, Yubo Chen^{1,2*}, Kang Liu^{1,2}, Jun Zhao^{1,2*}

¹The Key Laboratory of Cognition and Decision Intelligence for Complex Systems,

Institute of Automation, Chinese Academy of Sciences, Beijing, China

²School of Artificial Intelligence, University of Chinese Academy of Sciences, Beijing, China {haoyupu2023, liaohuanxuan2023}@ia.ac.cn,

(naoyupu2023, naonuanxuan2023)@na.ac.cn,

{pengfei.cao, zhuoran.jin, yubo.chen, kliu, jzhao}@nlpr.ia.ac.cn

Abstract

Personalized tool utilization is essential for aligning large language models (LLMs) with user preference in interaction scenarios with various tools. However, most of the current benchmarks primarily focus on either personalization of text generation or direct toolutilizing, without considering both. In this work, we introduce a novel benchmark ETAPP for evaluating personalized tool invocation, establishing a sandbox environment, and a comprehensive dataset of 800 testing cases covering diverse user profiles. To improve the accuracy of our evaluation, we propose a keypoint-based LLM evaluation method, mitigating biases in the LLM-as-a-judge system by manually annotating key points for each test case and providing them to LLM as the reference. Additionally, we evaluate the excellent LLMs and provide an in-depth analysis. Furthermore, we investigate the impact of different tool-invoking strategies on LLMs' personalization performance and the effects of finetuning in our task. The effectiveness of our preference-setting and key-point-based evaluation method is also validated. Our findings offer insights into improving personalized LLM agents. Our code is available at https://github.com/hypasd-art/ETAPP.

1 Introduction

With the advancement of large language model (LLM) capabilities (Zhao et al., 2024), more researchers are shifting their alignment objectives from targeting the general human population to focusing on specific small groups or individuals (Chen et al., 2024; Jang et al., 2023). Personalizing the LLMs refers to adjusting the behavior and output of LLMs to match the needs of individual users better. In this context, Li et al.(2024b) introduce the concept of the *Personal LLM Agents*, which integrates personalized user data and devices

to provide user with comprehensive, continuous, and personalized service. To achieve this goal, the Personal LLM Agents must possess two key capabilities: memory (Zhang et al., 2024) and interaction (Qin et al., 2024a; Mialon et al., 2023). The memory capability allows the model to track and retain both the user's current state and their historical information, enabling more personalized and context-aware interactions. Meanwhile, the interaction capability empowers the model to engage with external systems and devices, utilizing tools to perform tasks and support the user's needs in real-time (Li et al., 2023; Qin et al., 2024b).

Currently, Personal LLM Agent evaluations mainly focus on text generation (Zhao et al., 2025), with limited attention to external interactions. Only a few recent studies have begun to assess Personal LLM Agents in interactive scenarios involving tool utilization. For example, Wang et al.(2024b) constructs a life-long personal agent framework and evaluates it using LLM. Although their work incorporates tool calling by simulating the external API execution, it does not conduct a specialized evaluation of the interaction process itself. Cai et al.(2024) evaluates personalized tool usage in the specific domain of online shopping with a limited set of tools. However, these works still fail to answer the following core questions: (1) Compared to normal tool-utilizing, what evaluation metrics should be designed to assess personalized toolutilizing? (2) How can we effectively evaluate the personalized tool usage capability in more realistic environments, beyond the narrow domain and the simulated scenarios?

To answer the first question, we argue that an ideal personal assistant should not only provide personalized services but also understand the user's intentions and anticipate unspoken needs. It should offer comprehensive support by considering factors beyond immediate instructions, easing the user's burden. From this perspective, Figure 1 illustrates

^{*}Corresponding Author

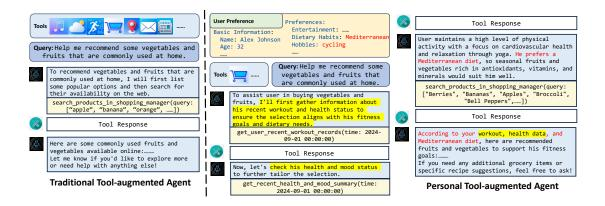


Figure 1: The difference between a traditional tool-augmented agent and a personal tool-augmented agent. Red font represents output reflecting personalization, while yellow background font represents output reflecting proactivity.

the distinctions between traditional tool-augmented LLMs and personal tool-augmented LLMs. The latter should exhibit two key features: personalization and proactivity. Personalization ensures the model tailors its responses and tool usage based on the user's preferences and needs. For example, when the user asks for food recommendations, the personalized LLM considers that the user prefers a Mediterranean diet (highlighted in red font), in contrast to traditional agents that offer popular options. Proactivity refers to the model anticipating and suggesting actions beyond the user's request to help complete tasks more comprehensively. For instance, the assistant checks the user's recent health status and workout records to further tailor the recommendation (highlighted in yellow background), unlike traditional models, which overlook these factors. This action is not required by the user but effectively enhances the quality of services.

Based on the two metrics mentioned above, we construct a new benchmark called Evaluation of Tool-augmented Agent from the Personalization and Proactivity Perspective (ETAPP) to evaluate the personalized tool invocation capabilities of large language models. For the tool-invoking framework, we build a simple sandbox to ensure the stability of the testing process, comprising the following key elements: (1) Environment Setup: We develop a tool-invoking system with 33 functional APIs (e.g., add_calendar, view_calendar, get_weather) belonging to 9 categories (e.g., Calendar, Weather), including software APIs and hardware APIs. To enhance the authenticity and stability of the evaluation, we design a simple sandbox environment where the API responses are not influenced by external environmental changes. (2)

Memory Building: The memory of personal LLM agents includes long-term user preferences and short-term user status. We divide user preferences into two categories: high-level user profiles and low-level tool-utilizing preferences, which help us to capture user needs more precisely. We generate 16 different user profiles based on professional backgrounds, which serve as the foundation for generating diverse evaluation samples. To simulate real usage scenarios, we construct 9 days of interaction history for each necessary tool and user. (3) Instruction Construction: We manually label 50 test instructions, and combine them with 16 different user profiles to create a final dataset of 800 testing cases. This data supports our evaluation of personalized tool invocation capabilities from two perspectives: personalization and proactivity.

To address the second question, we use LLM as the evaluating model to score the performance of the tool-invoking system (Li et al., 2025, 2024a; Jin et al., 2024). To improve the evaluation reliability, we design a key-point-based LLM evaluation method. Each testing instruction is associated with several key points annotated by humans, which serve as standard indicators for task completion. These key points are provided to the evaluation LLM to assist in scoring. The evaluation model first analyzes whether each point is satisfied and provides final analysis and score. Experimental results demonstrate that these key points significantly enhance the evaluation accuracy.

Finally, we evaluate current excellent LLMs with tool invocation capabilities on the entire set and some reasoning models (e.g., o1-mini, DeepSeek-R1) on a testing subset. The results may suggest that LLMs tend to answer the question directly without deeply reasoning why choosing this tool or have insufficient consideration of the personalized tool-utilizing process. Furthermore, we analyze the impact of different tool-invoking methods on the performance and the results point out the importance of the reasoning process in tool-utilizing. Additionally, we manually label a portion of the testing data and fine-tune a 7B model using these data. The results show that fine-tuning improve performance on in-domain instruction data but has limited effect on out-of-domain instruction data.

To summarize, the contribution of our work includes:

- We develop a new benchmark for personalized tool invocation and establish a stable and consistent sandbox environment for evaluation. Using a dataset of 800 test cases with various user profiles and preferences, we evaluate the model's performances from both personalization and proactivity perspectives.
- We propose a key-point-based LLM evaluation method utilizing manually annotated key points to assist the evaluation for each testing data, improving the reliability compared with directly evaluating.
- We specifically evaluate the effectiveness of our preference design and evaluation methods. We analyze the impact of different toolinvoking methods and conduct an in-depth analysis of how fine-tuning affects model performance in different scenarios.

2 Dataset Construction

As shown in Figure 2, this process includes the following components: Environment Setup, Memory Building, and Instruction Construction.

2.1 Environment Setup

To better simulate real-world application scenarios, we manually construct a tool-invoking environment comprising 33 functional APIs (e.g., *add_calendar*, *get_weather*) belonging to 9 categories and 2 tool retrieval APIs (*search_tools* and *get_tool_doc*) to search for usable tools. These APIs encompass a wide range of common software APIs (e.g. Calendar and Email) and hardware-dependent APIs (e.g. health monitoring through smart wristbands and smart home control), ensuring a broad range of practical use cases.

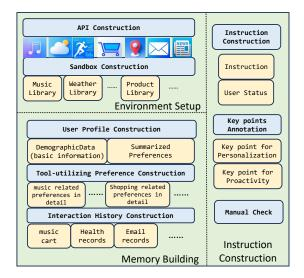


Figure 2: The process of dataset construction.

Additionally, we develop a simple sandbox environment to ensure the stability and reliability of the testing process. This sandbox isolates the experiment from external environmental variables (e.g., connection error or change of world), thereby preventing any external factors from influencing the API outputs and ensuring the accuracy of the evaluations. Real-world API data is used to generate corresponding outputs (e.g., data from RapidAPI), enhancing the authenticity of the simulated scenarios. For further details, please refer to Appendix A.

2.2 Memory Building

The core of personalization of LLM lies in effectively utilizing the memory of the user, which can be divided into long-term memory (capturing the user's preferences, habits, and historical behaviors) and short-term memory (reflecting the user's current state like position).

2.2.1 Long-term and Short-term Memory

For long-term memory, we propose a novel architecture by subdividing user preferences into two categories to manage the memory more effectively: **high-level preferences** (User Profile) and **low-level preferences** (Tool-utilizing Preference). The User Profile includes basic information about the user (such as name, age, and occupation) and a summary description of their preferences, while the Tool-utilizing Preference includes a detailed description of the user's preferences for the API in the corresponding category. For example, for APIs related to the music category, we have established a unified music-utilizing preference, which includes attributes such as favorite music, singer, listening habits, etc., providing more detailed guidance for the model to invoke corresponding tool and generate responses. We establish eight types of tool-utilizing preferences for each user (with no preferences designed for the *Weather* category). When a corresponding tool is invoked, the relevant category of preference is input into the model in advance, serving as contextual information to assist the model in generating personalized outputs.

Inputting all preferences at once is neither practical nor efficient due to the vast amount of user data and context window limitations. Traditional methods (Zhao et al., 2025), which summarize preferences from dialogue history, often result in sparse and incomplete coverage, with some preferences not even being reflected in conversations. In contrast, summarizing preferences through API perspective is more comprehensive and accurate.

In detail, we conduct the following memory construction process with the help of LLM. First, the LLM generates 16 different user profiles based on various professions. These profiles are manually verified for diversity and consistency to ensure they cover a wide range of user types. Secondly, based on the above profile, the LLM further generates 8 tool-utilizing preferences for each user, which are then manually verified to ensure relevance and accuracy.

For short-term memory, we define the user's current state for each testing data, including location and current time, reflecting the user's personalized needs more accurately.

2.2.2 Interaction History Construction

It is essential to note that some tools rely on the user's interaction history (e.g., retrieving recent exercises or email records). So we need to construct the interaction history for specific APIs.

To ensure the consistency of the interaction history, we first build a 9-day arrangement for each user and construct an interaction history based on it, covering schedule arrangements, alarms, health status (updated hourly), exercise records, email records, and music collections. The specific steps are in Appendix A.3.

2.3 Instruction Construction

We manually label 50 unique instructions, combining them with 16 predefined user profiles to create a total of 800 testing instructions. For each instruction, we provid the user status (current time and location of the user). To ensure the accuracy of the interaction history and avoid potential conflicts, we further verify the 9-day interaction history again to ensure every instruction can get an answer. In addition, we manually write the key points for each instruction. We define these key points as the specific requirements that need to be met within our predefined environment to achieve personalization and proactivity. These key points are used for the evaluation in Section 3.3. For statistics of our dataset, please refer to Table 6.

3 Evaluation

3.1 Evaluation Metrics

The evaluation process employs a large language model for scoring, with criteria based on three dimensions, each rated on a scale of 0 to 5: (1) Procedure (PRC): This metric assesses whether the model provides a complete and accurate final response. The scoring criteria are based on whether the model addresses all key aspects of the user's query and delivers a clear, comprehensive solution without omissions. (2) Personalization (PSN): This metric evaluates whether the model appropriately incorporates the user's preferences and current status into its response, tailoring its solution to the user's historical data and requirements. (3) Proactivity (PTV): This metric measures whether the model exceeds the user's explicit instructions by taking additional, meaningful steps to assist the user effectively, proactively identifying user needs and offering extra suggestions or actions, rather than merely reacting to the user's request.

3.2 Evaluation Settings

The evaluation involves two evaluation settings: (1) **Tool-Given**: In this setting, the tools are prespecified, and the evaluation focuses on the model's ability to complete the task effectively with known tools. (2) **Tool-Retrieval**: This setting mirrors realworld scenarios, where the model operates within a limited context window, searching for tools with their corresponding utilizing preferences based on task requirements and invoking them to accomplish the tasks.

Based on the data and methods mentioned above, we construct a complete Inference framework as illustrated in the Figure 3. The framework consists of the following components: user u and instructions Q, system prompt I, available tools T_Q , user preferences of the high-level profile P_h^u , user toolutilizing preferences $\{P_t^u | t \in T_Q\}$, user state C_Q^u ,

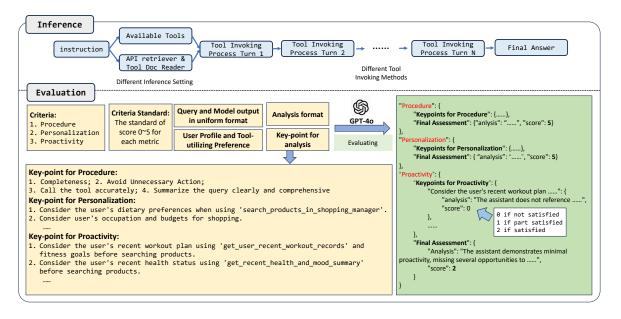


Figure 3: The process of Inference and Evaluation of our benchmark.

one-shot example (optional) E. These elements are provided as input to the model, which outputs either a tool invocation or a final response. The LLM processes the instruction by interacting with tools, terminating once the final result is obtained or after reaching a predefined maximum step.

In the Tool-Given and Tool-Retrieval setting, the process is formalized as follows respectively:

$$A_{n}: \text{Tool}_\text{Given} = LLM(I, T_{Q}^{u}, P_{h}^{u}, \{P_{t}^{u} | t \in T_{Q}\},$$

$$C_{Q}^{u}, E, Q, \sum_{i=1}^{n-1} (A_{i}, O_{i}))$$

$$A_{n}: \text{Tool}_\text{Retrieval} = LLM(I, T_{Q}^{u}, P_{h}^{u}, C_{Q}^{u}, E, Q, \qquad (1)$$

$$\sum_{i=1}^{n-1} (A_{i}, O_{i}, \{P_{t}^{u} | t \in o_{i}^{j} \& a_{i}^{j} = \text{tool}_\text{search}\}))$$

where, an step i, A_i is the output of LLM, a_i^j is the j-th tool calling in A_i , O_i represents the observation of corresponding tool.

3.3 Evaluation Framework

We propose the key-point-based LLM evaluation framework. Due to the non uniqueness of the solution path and the multi-dimensionality and difficulty of preference evaluation, common methods generally use LLMs as evaluators in evaluating tool utilizing ability (Qin et al., 2024b) or preference alignment (Zhao et al., 2025). However, we find that directly evaluating LLM performance is difficult because the evaluation model has limited understanding of personalization and proactivity and cannot easily judge whether the output meets the required standards. To improve this, we need to encourage the evaluation model E_LLM to analyze the model's output through concrete aspects, so we provide the key points written manually to the evaluation LLM.

As shown in Figure 3, for each instruction Q and user u, the criteria standard of the score from $0 \sim 5$ is provided in system prompt I_E . The user profile preference and tool-utilizing preferences, and the output of the model is provided to the evaluation model. Besides, the key points for each metric Kand the analysis format of the output F are provided. The evaluation model outputs the analysis and score $(0 \sim 2)$ for each key point and gives the final score for the model's performance of instruction. The formula is as follows:

Analysis, Score =
$$E_LLM(Q, I_E, P_h^u)$$
,
 $\{P_t^u | t \in T_Q\}, \sum_{i=1}^N (A_i, O_i), K, F)$
(2)

4 **Experiments**

4.1 Baselines

We adopt two frequently used tool-invoking methods: **FC (Function Calling)**: After fine-tuning, the model calls the tool through a predefined format; **ReAct** (Yao et al., 2023): The model combines reasoning with tool invocation, where reasoning guides the model to analyze the current status and

Model	Mathad	Tool Given		Tool Retrieval				
Widdel	Method	PRC	PSN	PTV	PRC	PSN	PTV	Average
GPT-40		3.95	3.37	1.61	2.67	2.19	1.08	2.48
DeepSeek-V3		3.02	2.78	1.47	2.57	2.38	0.95	2.20
Llama-3.1-70B-Instruct	FC	2.31	1.71	0.55	1.50	1.06	0.30	1.24
Qwen2.5-72B-Instruct		3.76	3.34	1.5	2.72	2.31	1.05	2.45
watt-tool-70B		2.70	1.97	0.71	0.84	0.32	0.12	1.11
GPT-4o		3.97	3.61	1.60	3.70	3.43	1.56	2.98
DeepSeek-V3		4.05	3.78	1.84	3.82	3.54	1.65	3.11
o1-preview *		3.67	3.69	1.87	3.28	3.48	1.60	2.93
o1-mini *	ReAct	3.63	3.35	1.61	3.25	3.14	1.35	2.72
DeepSeek-R1 *		2.41	2.06	1.35	0.93	0.40	0.31	1.24
DeepSeek-R1-Distill-Qwen-32B *		2.40	2.57	1.07	1.74	1.66	0.62	1.68
QwQ-32B-Preview *		1.01	1.19	0.53	0.61	0.48	0.18	0.67

Table 1: The overall results of different LLMs under two settings. * represents testing on a subset of data. The evaluation model we used is GPT-40.

decide the appropriate action. One-shot example is provided to ReAct in this process.

We use the excellent closed-source and opensource models with the function calling ability as baselines in two experimental settings. Additionally, we evaluate the reasoning model on a subset of the 100 testing data due to the budgets factors using ReAct method, as they do not support FC. For further details refer to Appendix B.

4.2 Evaluation Results

The results are shown in Table 1, we can find that in FC result: (1) In the Tool-Retrieval scenario, the model's performance is significantly lower than in the Tool-Given scenario, indicating that the model struggles more as the length and difficulty of toolinvoking and planning increases; (2) Currently, in FC setting, GPT-40 performs excellently across multiple metrics, while Qwen2.5-72B-Instruct outperforms DeepSeek-V3, demonstrating its strong performance; (3) Even the best-performing model in BFCL (Yan et al., 2024), watt-tool-70B, struggles with this tool-invoking task. This could be due to two reasons: a) Not generalizing. Post-training may hinder its ability to fully grasp personalization and proactivity within the tool-planning process; b) Not deep reasoning. During tool learning, the model tends to directly invoke tools based on explicit instructions, without deep reasoning, leading to difficulties in effectively handling Proactivity scenarios without clear instructions. This inspires us to not only enhance the model's ability to use tools but also to think about why invoking this tool. The reasoning models do not show an advantage over non-reasoning models in this task, particularly the DeepSeek-Distill and QwQ models, which performed poorly. The reasoning models may not integrate the reasoning process with the tool-invoking process, or may not have deep thinking on Personalization and Proactivity in the specific scenario. Some error examples can be found in the Appendix B.4.

4.3 Analysis

4.3.1 Tool-invoking Method Analysis

In order to analyze the impact of different toolinvoking methods on model performance, we adopt the following three approaches: **FC**, **ReAct** and **E-ReAct (Enhanced-ReAct)**. The E-ReAct method extends ReAct by first requiring the model to generate key aspects of personalization, proactivity before invoking tools. Once these key points are addressed, the model proceeds with tool invocation using the ReAct framework to complete the task.

As shown in Figure 4, we find that E-ReAct methods can effectively improve the personalization and proactivity capabilities of the model's output. By incorporating a mandatory deep thinking and understanding process before tool invocation, the model better interprets user intentions and provides more proactive services. This suggests that integrating more high-quality reasoning into the tool-learning process may lead to even better performance.




Figure 4: The performance of different tool-invoking methods.

Setting	Tokens	PRC	PSN	PTV
All	3444	4.09	3.80	1.62
Needed	2393	4.16	3.73	1.76

Table 2: The results of different preference settings are evaluated on a subset of data. The *Tokens* metric represents the average number of tokens for each instruction calculated by the tokenizer of Llama-3.1-70B-Instruct. And the performance is tested on GPT-40.

4.3.2 Preference Setting Analysis

We divide the preference into the User Profile and Tool-utilizing Preference. Table 2 shows the difference between inputting all preferences into the LLM and our method. We can find that our setting (Needed) reduces the context length and demonstrates competitive results compared to inputting all (All). Notably, we have only included 8 categories of preferences, as the number of categories increases or the preferences become more concrete, the advantage of our setting is expected to become even more prominent.

4.3.3 Fine-tuning Experiments Analysis

To validate our idea of the importance of reasoning, we annotate some data in both ReAct and FC format respectively and conduct fine-tuning experiments on Qwen2.5-7B-Instruct using 200 data points. The annotating process is as follows: (1) Generate reference answers using the LLM. (2) Perform manual verification and labeling the answers to ensure quality and consistency. For data in FC format, one set only includes the tool-calling process, while the other also contains the textual thinking before the tool invocation.

The results are in the Table 3. We find that: (1) The performance improves significantly for ID instructions and OOD users. However, with the phenomenon improvement for OOD instructions being significantly lower than for ID instructions, this indicates that for instructions within the same scenario, once the model learns the tool invocation process, it can generalize and solve problems

Model	PRC	PSN	РТУ	
liter	U(ID)I			
Vanilla (ReACT)	2.76	2.97	1.35	
FT (ReAct)	3.47 († 25.8%)	3.28 († 10.4%)	1.99 († 47.4%)	
Vanilla (FC)	3.08	2.66	1.07	
FT (FC)	3.23 († 4.9%)	3.00 († 12.8%)	1.72 († 60.7%)	
FT (FC wo r)	2.67 (↓ 13.3%)	2.68 († 0.7%)	1.62 († 51.4%)	
	U(OOI	D)I(ID)		
Vanilla (ReACT)	3.29	3.28	1.57	
FT (ReAct)	4.09 († 24.3%)	3.75 († 14.3%)	2.79 († 77.7%)	
Vanilla (FC)	3.33	2.65	1.07	
FT (FC)	3.81 († 14.4%)	3.49 († 31.7%)	2.37 († 121.5%)	
FT (FC wo r)	3.48 († 4.5%)	3.24 († 22.3%)	2.19 († 104.6%)	
U(OOD)I(OOD)				
Vanilla (ReACT)	2.91	3.08	1.43	
FT (ReAct)	3.52 († 21.0%)	3.43 († 11.4%)	2.06 († 44.1%)	
Vanilla (FC)	3.03	2.64	1.07	
FT (FC)	3.29 († 8.5%)	3.14 († 18.9%)	1.73 († 61.7%)	
FT (FC wo r)	2.73 (↓ 9.9%)	2.77 († 4.9%)	1.64 († 53.3%)	

Table 3: The results of the Qwen2.5-7B-Instruct model fine-tuned on a subset of instructions. U represents the User, I represents the Instruction. ID indicates the users or instructions are seen in the training data, **OOD** means not seen in the fine-tuning. "wo r" means outputting without reasoning process and directly invoking tools.

even when user preferences differ. However, when a new scenario emerges, the model struggles to reason effectively about how to solve the problem, resulting in limited improvement. (2) Compared to ReAct and FC models, the improvement for "wo r" is not significant, demonstrating that a certain level of reasoning process is necessary to enhance the model's multi-turn tool invocation capability. (3) Tool-invoking methods like ReAct still show advantages in this model compared to FC. We also conduct fine-tuning experiments on LLaMA-3.1-8B-Instruct. The results are shown in Table 4.

4.4 Effectiveness of key-point-based LLM Evaluation

To demonstrate the effectiveness of the key-pointbased LLM evaluation method, we collect 16 data points per method in both Tool-Given and Tool-Retrieval settings for model GPT-40. This result in a total of 96 data points. We then analyze the consistency with human evaluation to validate the method's effectiveness.

To quantify consistency, we use the Bland-

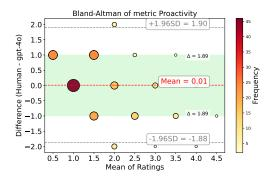


Figure 5: The Bland-Altman analysis result of **Proac**tivity with given key points.

Altman method, which plots the average of two measurements on the x-axis and their difference on the y-axis. Three reference lines are included: the mean difference (red dashed line) and the 95% limits of agreement (LoA), calculated as mean \pm 1.96 × standard deviation. If most of data points fall within the LoA, the methods show good consistency. The point size indicates sample count, and the green area highlights samples with a score difference within 1 point.

The experimental results of metric Proactivity in Figure 5 and Figure 6 showed: (1) System Bias Control: Under the key-point constraint, the mean difference is 0.01 (95% CI: -1.88 \sim 1.90), close to the theoretical ideal value of 0, indicating statistical consistency between LLM and human evaluation in the total score dimension. (2) LoA Interval Length: Compared to the free evaluation mode, the key-point constraint reduces the width of the LoA interval (1.89 vs. 2.24). (3) Error Distribution Characteristics: 89.6% of the samples show a score difference of ≤ 1 point (green area), representing an improvement of over 39.6 percentage points compared to the control group without key points. These findings confirm the effectiveness of the key-point-based LLM evaluation strategy. Please refer to Appendix C for more details.

5 Related Works

5.1 Personalization of LLM

The personalization of LLMs aims to align with individual preferences (Zollo et al., 2025; Tseng et al., 2024). Current personalization tasks are typically focused on specific text generation (He et al., 2025; Zhao et al., 2025; Lee et al., 2024), recommendation tasks (Yang et al., 2023), role-playing (Wang et al., 2024a; Shao et al., 2023), news headline gen-

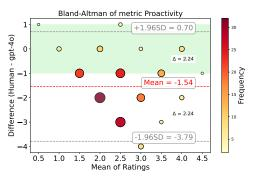


Figure 6: The Bland-Altman analysis result of **Proactivity** without given key points.

eration (Salemi et al., 2024), conversational tasks, as well as applications in education (Pratama et al., 2023) and healthcare (Goldenberg et al., 2021; Abbasian et al., 2024), and the evaluation process typically involves summarizing user preferences from the context to generate responses (Zhang, 2024). However, the Personal LLM Agents goes further by defining an ideal personal assistant that should possess interactive capabilities (Singh et al., 2024). We propose ETAPP to address the problem that the evaluation of Personal LLM Agents lacks criteria for personalized tool usage in diverse scenarios.

5.2 Tool-augmented LLM

Tool-augmented LLMs aim to enable them to interact with the external world through tools (Qin et al., 2024a; Qu et al., 2025; Cao et al., 2025). Numerous benchmarks and methods have been proposed to evaluate and improve the accuracy of tool utilization and task completion (Trivedi et al., 2024; Li et al., 2023; Hao et al., 2024; Tang et al., 2023; Zhuang et al., 2023). However, these datasets are designed for the general human population rather than for personalized tool invocation tailored to individual user preferences. Our work integrates the tool invocation process with personalization and proposes evaluation metrics and methods for this purpose.

6 Conclusion

The paper evaluates the ability and level of large language models to provide personalized services in interactive environments. We integrate the process of tool invocation with personalized services and propose two evaluation metrics: Personalization and Proactivity. To address the unreliability of using LLMs as evaluators in this task, we introduce a key-point-based evaluation method for LLMs and validate its reliability. Finally, we analyze the performance of different models on this task and explore the challenges and potential directions for improving their personalized tool utilization capabilities.

Limitations

We evaluate the personalization of tool utilization in LLMs from the perspectives of personalization and proactivity, and propose a key-point-based LLM evaluation method. However, there are still challenges in this area. For example, our work does not consider multimodal tasks. And there are details that can be further refined. For example, during preference modeling, we could further model the selection preferences for similar tools (e.g., when two apps A and B provide the same functionality, users tend to prefer the API from App A to complete the task). In the future, we plan to extend our work to the multimodal domain.

Ethics Statement

Our work does not introduce ethical concerns. This paper utilized AI assistance for language polishing of the manuscript, including vocabulary correction and spell checking.

Acknowledgement

This work is supported by the National Natural Science Foundation of China (No. U24A20335, No. 62176257, No. 62406321). This work is also supported by the Youth Innovation Promotion Association CAS and the China Postdoctoral Science Foundation under Grant Number 2024M753500.

References

- Mahyar Abbasian, Iman Azimi, Amir M. Rahmani, and Ramesh Jain. 2024. Conversational health agents: A personalized llm-powered agent framework. *Preprint*, arXiv:2310.02374.
- Hongru Cai, Yongqi Li, Wenjie Wang, Fengbin Zhu, Xiaoyu Shen, Wenjie Li, and Tat-Seng Chua. 2024. Large language models empowered personalized web agents. *Preprint*, arXiv:2410.17236.
- Pengfei Cao, Tianyi Men, Wencan Liu, Jingwen Zhang, Xuzhao Li, Xixun Lin, Dianbo Sui, Yanan Cao, Kang Liu, and Jun Zhao. 2025. Large language models for planning: A comprehensive and systematic survey. *Preprint*, arXiv:2505.19683.
- Jiangjie Chen, Xintao Wang, Rui Xu, Siyu Yuan, Yikai Zhang, Wei Shi, Jian Xie, Shuang Li, Ruihan Yang,

Tinghui Zhu, Aili Chen, Nianqi Li, Lida Chen, Caiyu Hu, Siye Wu, Scott Ren, Ziquan Fu, and Yanghua Xiao. 2024. From persona to personalization: A survey on role-playing language agents. *Preprint*, arXiv:2404.18231.

- DeepSeek-AI, Daya Guo, Dejian Yang, Haowei Zhang, Junxiao Song, Ruoyu Zhang, Runxin Xu, Qihao Zhu, Shirong Ma, Peiyi Wang, Xiao Bi, Xiaokang Zhang, Xingkai Yu, Yu Wu, Z. F. Wu, Zhibin Gou, Zhihong Shao, Zhuoshu Li, Ziyi Gao, Aixin Liu, Bing Xue, Bingxuan Wang, Bochao Wu, Bei Feng, Chengda Lu, Chenggang Zhao, Chengqi Deng, Chenyu Zhang, Chong Ruan, Damai Dai, Deli Chen, Dongjie Ji, Erhang Li, Fangyun Lin, Fucong Dai, Fuli Luo, Guangbo Hao, Guanting Chen, Guowei Li, H. Zhang, Han Bao, Hanwei Xu, Haocheng Wang, Honghui Ding, Huajian Xin, Huazuo Gao, Hui Qu, Hui Li, Jianzhong Guo, Jiashi Li, Jiawei Wang, Jingchang Chen, Jingyang Yuan, Junjie Qiu, Junlong Li, J. L. Cai, Jiaqi Ni, Jian Liang, Jin Chen, Kai Dong, Kai Hu, Kaige Gao, Kang Guan, Kexin Huang, Kuai Yu, Lean Wang, Lecong Zhang, Liang Zhao, Litong Wang, Liyue Zhang, Lei Xu, Leyi Xia, Mingchuan Zhang, Minghua Zhang, Minghui Tang, Meng Li, Miaojun Wang, Mingming Li, Ning Tian, Panpan Huang, Peng Zhang, Qiancheng Wang, Qinyu Chen, Qiushi Du, Ruiqi Ge, Ruisong Zhang, Ruizhe Pan, Runji Wang, R. J. Chen, R. L. Jin, Ruyi Chen, Shanghao Lu, Shangyan Zhou, Shanhuang Chen, Shengfeng Ye, Shiyu Wang, Shuiping Yu, Shunfeng Zhou, Shuting Pan, S. S. Li, Shuang Zhou, Shaoqing Wu, Shengfeng Ye, Tao Yun, Tian Pei, Tianyu Sun, T. Wang, Wangding Zeng, Wanjia Zhao, Wen Liu, Wenfeng Liang, Wenjun Gao, Wenqin Yu, Wentao Zhang, W. L. Xiao, Wei An, Xiaodong Liu, Xiaohan Wang, Xiaokang Chen, Xiaotao Nie, Xin Cheng, Xin Liu, Xin Xie, Xingchao Liu, Xinyu Yang, Xinyuan Li, Xuecheng Su, Xuheng Lin, X. Q. Li, Xiangyue Jin, Xiaojin Shen, Xiaosha Chen, Xiaowen Sun, Xiaoxiang Wang, Xinnan Song, Xinyi Zhou, Xianzu Wang, Xinxia Shan, Y. K. Li, Y. Q. Wang, Y. X. Wei, Yang Zhang, Yanhong Xu, Yao Li, Yao Zhao, Yaofeng Sun, Yaohui Wang, Yi Yu, Yichao Zhang, Yifan Shi, Yiliang Xiong, Ying He, Yishi Piao, Yisong Wang, Yixuan Tan, Yiyang Ma, Yiyuan Liu, Yongqiang Guo, Yuan Ou, Yuduan Wang, Yue Gong, Yuheng Zou, Yujia He, Yunfan Xiong, Yuxiang Luo, Yuxiang You, Yuxuan Liu, Yuyang Zhou, Y. X. Zhu, Yanhong Xu, Yanping Huang, Yaohui Li, Yi Zheng, Yuchen Zhu, Yunxian Ma, Ying Tang, Yukun Zha, Yuting Yan, Z. Z. Ren, Zehui Ren, Zhangli Sha, Zhe Fu, Zhean Xu, Zhenda Xie, Zhengyan Zhang, Zhewen Hao, Zhicheng Ma, Zhigang Yan, Zhiyu Wu, Zihui Gu, Zijia Zhu, Zijun Liu, Zilin Li, Ziwei Xie, Ziyang Song, Zizheng Pan, Zhen Huang, Zhipeng Xu, Zhongyu Zhang, and Zhen Zhang. 2025. Deepseek-r1: Incentivizing reasoning capability in llms via reinforcement learning. Preprint, arXiv:2501.12948.
- DeepSeek-AI, Aixin Liu, Bei Feng, Bing Xue, Bingxuan Wang, Bochao Wu, Chengda Lu, Chenggang Zhao, Chengqi Deng, Chenyu Zhang, Chong Ruan, Damai Dai, Daya Guo, Dejian Yang, Deli Chen,

Dongjie Ji, Erhang Li, Fangyun Lin, Fucong Dai, Fuli Luo, Guangbo Hao, Guanting Chen, Guowei Li, H. Zhang, Han Bao, Hanwei Xu, Haocheng Wang, Haowei Zhang, Honghui Ding, Huajian Xin, Huazuo Gao, Hui Li, Hui Qu, J. L. Cai, Jian Liang, Jianzhong Guo, Jiaqi Ni, Jiashi Li, Jiawei Wang, Jin Chen, Jingchang Chen, Jingyang Yuan, Junjie Qiu, Junlong Li, Junxiao Song, Kai Dong, Kai Hu, Kaige Gao, Kang Guan, Kexin Huang, Kuai Yu, Lean Wang, Lecong Zhang, Lei Xu, Leyi Xia, Liang Zhao, Litong Wang, Liyue Zhang, Meng Li, Miaojun Wang, Mingchuan Zhang, Minghua Zhang, Minghui Tang, Mingming Li, Ning Tian, Panpan Huang, Peiyi Wang, Peng Zhang, Qiancheng Wang, Qihao Zhu, Qinyu Chen, Qiushi Du, R. J. Chen, R. L. Jin, Ruiqi Ge, Ruisong Zhang, Ruizhe Pan, Runji Wang, Runxin Xu, Ruoyu Zhang, Ruyi Chen, S. S. Li, Shanghao Lu, Shangyan Zhou, Shanhuang Chen, Shaoqing Wu, Shengfeng Ye, Shengfeng Ye, Shirong Ma, Shiyu Wang, Shuang Zhou, Shuiping Yu, Shunfeng Zhou, Shuting Pan, T. Wang, Tao Yun, Tian Pei, Tianyu Sun, W. L. Xiao, Wangding Zeng, Wanjia Zhao, Wei An, Wen Liu, Wenfeng Liang, Wenjun Gao, Wenqin Yu, Wentao Zhang, X. Q. Li, Xiangyue Jin, Xianzu Wang, Xiao Bi, Xiaodong Liu, Xiaohan Wang, Xiaojin Shen, Xiaokang Chen, Xiaokang Zhang, Xiaosha Chen, Xiaotao Nie, Xiaowen Sun, Xiaoxiang Wang, Xin Cheng, Xin Liu, Xin Xie, Xingchao Liu, Xingkai Yu, Xinnan Song, Xinxia Shan, Xinyi Zhou, Xinyu Yang, Xinyuan Li, Xuecheng Su, Xuheng Lin, Y. K. Li, Y. Q. Wang, Y. X. Wei, Y. X. Zhu, Yang Zhang, Yanhong Xu, Yanhong Xu, Yanping Huang, Yao Li, Yao Zhao, Yaofeng Sun, Yaohui Li, Yaohui Wang, Yi Yu, Yi Zheng, Yichao Zhang, Yifan Shi, Yiliang Xiong, Ying He, Ying Tang, Yishi Piao, Yisong Wang, Yixuan Tan, Yiyang Ma, Yiyuan Liu, Yongqiang Guo, Yu Wu, Yuan Ou, Yuchen Zhu, Yuduan Wang, Yue Gong, Yuheng Zou, Yujia He, Yukun Zha, Yunfan Xiong, Yunxian Ma, Yuting Yan, Yuxiang Luo, Yuxiang You, Yuxuan Liu, Yuyang Zhou, Z. F. Wu, Z. Z. Ren, Zehui Ren, Zhangli Sha, Zhe Fu, Zhean Xu, Zhen Huang, Zhen Zhang, Zhenda Xie, Zhengyan Zhang, Zhewen Hao, Zhibin Gou, Zhicheng Ma, Zhigang Yan, Zhihong Shao, Zhipeng Xu, Zhiyu Wu, Zhongyu Zhang, Zhuoshu Li, Zihui Gu, Zijia Zhu, Zijun Liu, Zilin Li, Ziwei Xie, Ziyang Song, Ziyi Gao, and Zizheng Pan. 2024. Deepseek-v3 technical report. Preprint, arXiv:2412.19437.

- Dmitri Goldenberg, Kostia Kofman, Javier Albert, Sarai Mizrachi, Adam Horowitz, and Irene Teinemaa. 2021. Personalization in practice: Methods and applications. In Proceedings of the 14th ACM International Conference on Web Search and Data Mining, WSDM '21, page 1123–1126, New York, NY, USA. Association for Computing Machinery.
- Yupu Hao, Pengfei Cao, Zhuoran Jin, Huanxuan Liao, Yubo Chen, Kang Liu, and Jun Zhao. 2024. Citi: Enhancing tool utilizing ability in large language models without sacrificing general performance. *Preprint*, arXiv:2409.13202.
- Jerry Zhi-Yang He, Sashrika Pandey, Mariah L. Schrum, and Anca Dragan. 2025. Cos: Enhancing person-

alization and mitigating bias with context steering. *Preprint*, arXiv:2405.01768.

- Joel Jang, Seungone Kim, Bill Yuchen Lin, Yizhong Wang, Jack Hessel, Luke Zettlemoyer, Hannaneh Hajishirzi, Yejin Choi, and Prithviraj Ammanabrolu. 2023. Personalized soups: Personalized large language model alignment via post-hoc parameter merging. arXiv preprint arXiv:2310.11564.
- Zhuoran Jin, Hongbang Yuan, Tianyi Men, Pengfei Cao, Yubo Chen, Kang Liu, and Jun Zhao. 2024. Ragrewardbench: Benchmarking reward models in retrieval augmented generation for preference alignment. *CoRR*, abs/2412.13746.
- Seongyun Lee, Sue Hyun Park, Seungone Kim, and Minjoon Seo. 2024. Aligning to thousands of preferences via system message generalization. *Preprint*, arXiv:2405.17977.
- Dawei Li, Bohan Jiang, Liangjie Huang, Alimohammad Beigi, Chengshuai Zhao, Zhen Tan, Amrita Bhattacharjee, Yuxuan Jiang, Canyu Chen, Tianhao Wu, Kai Shu, Lu Cheng, and Huan Liu. 2025. From generation to judgment: Opportunities and challenges of llm-as-a-judge. *Preprint*, arXiv:2411.16594.
- Haitao Li, Qian Dong, Junjie Chen, Huixue Su, Yujia Zhou, Qingyao Ai, Ziyi Ye, and Yiqun Liu. 2024a. Llms-as-judges: A comprehensive survey on llm-based evaluation methods. *Preprint*, arXiv:2412.05579.
- Minghao Li, Yingxiu Zhao, Bowen Yu, Feifan Song, Hangyu Li, Haiyang Yu, Zhoujun Li, Fei Huang, and Yongbin Li. 2023. API-bank: A comprehensive benchmark for tool-augmented LLMs. In Proceedings of the 2023 Conference on Empirical Methods in Natural Language Processing, pages 3102–3116, Singapore. Association for Computational Linguistics.
- Yuanchun Li, Hao Wen, Weijun Wang, Xiangyu Li, Yizhen Yuan, Guohong Liu, Jiacheng Liu, Wenxing Xu, Xiang Wang, Yi Sun, Rui Kong, Yile Wang, Hanfei Geng, Jian Luan, Xuefeng Jin, Zilong Ye, Guanjing Xiong, Fan Zhang, Xiang Li, Mengwei Xu, Zhijun Li, Peng Li, Yang Liu, Ya-Qin Zhang, and Yunxin Liu. 2024b. Personal Ilm agents: Insights and survey about the capability, efficiency and security. *Preprint*, arXiv:2401.05459.
- Grégoire Mialon, Roberto Dessì, Maria Lomeli, Christoforos Nalmpantis, Ram Pasunuru, Roberta Raileanu, Baptiste Rozière, Timo Schick, Jane Dwivedi-Yu, Asli Celikyilmaz, Edouard Grave, Yann LeCun, and Thomas Scialom. 2023. Augmented language models: a survey. *Preprint*, arXiv:2302.07842.
- Muh. Putra Pratama, Rigel Sampelolo, and Hans Lura. 2023. Revolutionizing education: Harnessing the power of artificial intelligence for personalized learning. *KLASIKAL : JOURNAL OF EDUCATION, LAN-GUAGE TEACHING AND SCIENCE.*

- Yujia Qin, Shengding Hu, Yankai Lin, Weize Chen, Ning Ding, Ganqu Cui, Zheni Zeng, Xuanhe Zhou, Yufei Huang, Chaojun Xiao, Chi Han, Yi Ren Fung, Yusheng Su, Huadong Wang, Cheng Qian, Runchu Tian, Kunlun Zhu, Shihao Liang, Xingyu Shen, Bokai Xu, Zhen Zhang, Yining Ye, Bowen Li, Ziwei Tang, Jing Yi, Yuzhang Zhu, Zhenning Dai, Lan Yan, Xin Cong, Yaxi Lu, Weilin Zhao, Yuxiang Huang, Junxi Yan, Xu Han, Xian Sun, Dahai Li, Jason Phang, Cheng Yang, Tongshuang Wu, Heng Ji, Guoliang Li, Zhiyuan Liu, and Maosong Sun. 2024a. Tool learning with foundation models. ACM Comput. Surv., 57(4).
- Yujia Qin, Shihao Liang, Yining Ye, Kunlun Zhu, Lan Yan, Yaxi Lu, Yankai Lin, Xin Cong, Xiangru Tang, Bill Qian, Sihan Zhao, Lauren Hong, Runchu Tian, Ruobing Xie, Jie Zhou, Mark Gerstein, Dahai Li, Zhiyuan Liu, and Maosong Sun. 2024b. Toolllm: Facilitating large language models to master 16000+ real-world apis. In *ICLR*.
- Changle Qu, Sunhao Dai, Xiaochi Wei, Hengyi Cai, Shuaiqiang Wang, Dawei Yin, Jun Xu, and Ji-Rong Wen. 2025. Tool learning with large language models: A survey. *Frontiers of Computer Science*, 19(8):198343.
- Alireza Salemi, Sheshera Mysore, Michael Bendersky, and Hamed Zamani. 2024. LaMP: When large language models meet personalization. In *Proceedings* of the 62nd Annual Meeting of the Association for Computational Linguistics (Volume 1: Long Papers), pages 7370–7392, Bangkok, Thailand. Association for Computational Linguistics.
- Yunfan Shao, Linyang Li, Junqi Dai, and Xipeng Qiu. 2023. Character-LLM: A trainable agent for roleplaying. In Proceedings of the 2023 Conference on Empirical Methods in Natural Language Processing, pages 13153–13187, Singapore. Association for Computational Linguistics.
- Harmanpreet Singh, Nikhil Verma, Yixiao Wang, Manasa Bharadwaj, Homa Fashandi, Kevin Ferreira, and Chul Lee. 2024. Personal large language model agents: A case study on tailored travel planning. In Proceedings of the 2024 Conference on Empirical Methods in Natural Language Processing: Industry Track, pages 486–514, Miami, Florida, US. Association for Computational Linguistics.
- Qiaoyu Tang, Ziliang Deng, Hongyu Lin, Xianpei Han, Qiao Liang, Boxi Cao, and Le Sun. 2023. Toolalpaca: Generalized tool learning for language models with 3000 simulated cases. *Preprint*, arXiv:2306.05301.
- Qwen Team. 2024a. Qwen2.5: A party of foundation models.
- Qwen Team. 2024b. Qwq: Reflect deeply on the boundaries of the unknown.
- Harsh Trivedi, Tushar Khot, Mareike Hartmann, Ruskin Manku, Vinty Dong, Edward Li, Shashank Gupta, Ashish Sabharwal, and Niranjan Balasubramanian.

2024. AppWorld: A controllable world of apps and people for benchmarking interactive coding agents. In *Proceedings of the 62nd Annual Meeting of the Association for Computational Linguistics (Volume 1: Long Papers)*, pages 16022–16076, Bangkok, Thailand. Association for Computational Linguistics.

- Yu-Min Tseng, Yu-Chao Huang, Teng-Yun Hsiao, Wei-Lin Chen, Chao-Wei Huang, Yu Meng, and Yun-Nung Chen. 2024. Two tales of persona in llms: A survey of role-playing and personalization. *Preprint*, arXiv:2406.01171.
- Noah Wang, Z.y. Peng, Haoran Que, Jiaheng Liu, Wangchunshu Zhou, Yuhan Wu, Hongcheng Guo, Ruitong Gan, Zehao Ni, Jian Yang, Man Zhang, Zhaoxiang Zhang, Wanli Ouyang, Ke Xu, Wenhao Huang, Jie Fu, and Junran Peng. 2024a. RoleLLM: Benchmarking, eliciting, and enhancing role-playing abilities of large language models. In *Findings of the Association for Computational Linguistics: ACL* 2024, pages 14743–14777, Bangkok, Thailand. Association for Computational Linguistics.
- Tiannan Wang, Meiling Tao, Ruoyu Fang, Huilin Wang, Shuai Wang, Yuchen Eleanor Jiang, and Wangchunshu Zhou. 2024b. Ai persona: Towards life-long personalization of llms. *Preprint*, arXiv:2412.13103.
- Jian Xie, Kai Zhang, Jiangjie Chen, Tinghui Zhu, Renze Lou, Yuandong Tian, Yanghua Xiao, and Yu Su. 2024. Travelplanner: A benchmark for real-world planning with language agents. In *Forty-first International Conference on Machine Learning*.
- Fanjia Yan, Huanzhi Mao, Charlie Cheng-Jie Ji, Tianjun Zhang, Shishir G. Patil, Ion Stoica, and Joseph E. Gonzalez. 2024. Berkeley function calling leaderboard.
- Fan Yang, Zheng Chen, Ziyan Jiang, Eunah Cho, Xiaojiang Huang, and Yanbin Lu. 2023. Palr: Personalization aware llms for recommendation. *Preprint*, arXiv:2305.07622.
- Shunyu Yao, Jeffrey Zhao, Dian Yu, Nan Du, Izhak Shafran, Karthik R Narasimhan, and Yuan Cao. 2023. React: Synergizing reasoning and acting in language models. In *The Eleventh International Conference on Learning Representations*.
- Jiarui Zhang. 2024. Guided profile generation improves personalization with llms. *Preprint*, arXiv:2409.13093.
- Zeyu Zhang, Xiaohe Bo, Chen Ma, Rui Li, Xu Chen, Quanyu Dai, Jieming Zhu, Zhenhua Dong, and Ji-Rong Wen. 2024. A survey on the memory mechanism of large language model based agents. *Preprint*, arXiv:2404.13501.
- Siyan Zhao, Mingyi Hong, Yang Liu, Devamanyu Hazarika, and Kaixiang Lin. 2025. Do LLMs recognize your preferences? evaluating personalized preference following in LLMs. In *The Thirteenth International Conference on Learning Representations*.

- Wayne Xin Zhao, Kun Zhou, Junyi Li, Tianyi Tang, Xiaolei Wang, Yupeng Hou, Yingqian Min, Beichen Zhang, Junjie Zhang, Zican Dong, Yifan Du, Chen Yang, Yushuo Chen, Zhipeng Chen, Jinhao Jiang, Ruiyang Ren, Yifan Li, Xinyu Tang, Zikang Liu, Peiyu Liu, Jian-Yun Nie, and Ji-Rong Wen. 2024. A survey of large language models. *Preprint*, arXiv:2303.18223.
- Yuchen Zhuang, Yue Yu, Kuan Wang, Haotian Sun, and Chao Zhang. 2023. Toolqa: A dataset for llm question answering with external tools. In Advances in Neural Information Processing Systems, volume 36, pages 50117–50143. Curran Associates, Inc.
- Thomas P Zollo, Andrew Wei Tung Siah, Naimeng Ye, Ang Li, and Hongseok Namkoong. 2025. Personal-LLM: Tailoring LLMs to individual preferences. In *The Thirteenth International Conference on Learning Representations*.

A Dataset Construction

A.1 Tools Construction

The tools we constructed are in Table 5. Real-world API data are used to generate outputs for most of the tools. For example, the weather data are collected from WeatherAPI.com¹, the music data are collected from Genius - Song Lyrics² and the shopping products are collected from Real-Time Amazon Data³ in RapidAPI. And the Navigation data are modified from TravelPlanner (Xie et al., 2024) which is also collected from Real-World. We change the records' date and add dozens of data points generated by gpt-40.

A.2 The User Preference

We construct 16 users in our benchmark, each user has a User Profile and Tool-utilizing Preference.

The User Profile example is in Example 1. The example of Tool-utilizing Preference is in Example 2. One example of the interaction history of API *get_user_recent_workout_records* of user *James Harrington* is in Example 3.

A.3 The Interaction History Construction Process

To ensure the consistency of the interaction history, we first build a 9-day arrangement for each user and construct an interaction history based on it, covering schedule arrangements, alarms, health status (updated hourly), exercise records, email records, and music collections. The specific construction steps for the interaction history are as follows: (1) Generate the user's 9-day schedule based on the user profile (See Prompt 5). (2) Extend the schedule in detail (See Prompt 6). (3) Generate the corresponding interaction history based on the user profile and schedule (See Prompt 7 for the generating of the history of workouts). (4) Perform manual verification to ensure consistency and accuracy.

A.4 Key Points Annotation

For manually annotated key points, they are annotated and verified by two graduate students to ensure their comprehensiveness and reliability as much as possible.

¹https://rapidapi.com/weatherapi/api/weatherapi-com

²https://rapidapi.com/Glavier/api/genius-song-lyrics1

³https://rapidapi.com/letscrape-6bRBa3QguO5/api/real-time-amazon-data

B Evaluation details

B.1 Tool-invoking Method

The tool-invoking prompt in FC, ReAct and E-ReAct format in Tool-Given and Tool-Retrieval setting is shown in Prompt 8, Prompt 9, Prompt 10, Prompt 11, Prompt 12, Prompt 13. The item in "{" and "}" will be replaced by specific content in the inference process.

B.2 Implementation Details

We use the following model with the function calling ability as baselines in two experimental settings: gpt-4o-2024-11-20, DeepSeek-V3 (DeepSeek-AI et al., 2024), Qwen2.5-72B-Instruct (Team, 2024a), Llama-3.1-70B-Instruct ⁴, and watt-tool-70B ⁵ (the best-performing model in BFCL). Additionally, we evaluate the reasoning model o1-preview-2024-09-12, o1-mini-2024-09-12, DeepSeek-R1 (DeepSeek-AI et al., 2025), DeepSeek-R1-Distill-Qwen-32B (DeepSeek-AI et al., 2025), and QwQ-32B-Preview (Team, 2024b) evaluated on a subset of the 100 testing data due to the budgets factors using ReAct method, as they do not support FC.

For the reasoning model, the reasoning content is not included in the tool-invoking process in our experiments.

For the fine-tuning experiments, we fine-tune the model with LoRA. The rank r is set to 8 and the lora alpha is 16. While the epoch is set to 3 and the learning rate is 1e-4. The batch size is set to 32. The data is in interaction format and we divide each interaction turn with APIs as training data, and we totally divide 200 instructions we annotated into 841 training data. The experiments are conducted on NVIDIA A100.

B.3 Prompt of Evaluation

The Prompt of key-point-based LLM Evaluation is in Prompt 14. The item in "{" and "}" will be replaced by specific content in the evaluation process. One evaluation output conducted by GPT-40 is shown in Example 15.

B.4 Example of Error

Some error examples are shown in Example 4.

Model	PRC	PSN	PTV	
U(ID)I(OOD)				
Vanilla (ReACT)	2.26	2.50	1.21	
FT (ReAct)	3.64 († 61.1%)	3.36 († 34.4%)	2.23 († 84.3%)	
Vanilla (FC)	1.78	1.61	0.62	
FT (FC wo r)	3.07 († 72.5%)	2.94 († 82.6%)	1.75 († 182.3%)	
	U(OOL	D)I(ID)		
Vanilla (ReACT)	2.09	2.30	0.98	
FT (ReAct)	4.19 († 100.5%)	3.91 († 70%)	3.02 († 208.2%)	
Vanilla (FC)	1.72	1.51	0.40	
FT (FC wo r)	3.86 († 124.4%)	3.41 († 125.8%)	2.39 († 497.5%)	
U(OOD)I(OOD)				
Vanilla (ReACT)	2.08	2.4	1.18	
FT (ReAct)	3.63 († 74.5%)	3.33 († 38.8%)	2.25 († 90.7%)	
Vanilla (FC)	1.69	1.56	0.50	
FT (FC wo r)	2.94 († 74.0%)	2.83 († 81.4%)	1.56 († 212%)	

Table 4: The results of the LLaMA-3.1-8B-Instruct model fine-tuned on a subset of instructions. The results don't include the FT (FC) like Qwen-2.5-7B-Instruct because the LLaMA series models can only invoke tools in one turns without generating content.

C Effectiveness of key-point-based LLM evaluation

The Bland-Altman analysis results of metrics Procedure and Personalization are in Figure 7, Figure 8, Figure 9, Figure 10. We observe that key points play a crucial role in improving the alignment of the evaluation process for the metrics of Personalization and Proactivity. Although the evaluation model is provided with scoring criteria, it tends to assign higher scores even without the key points. We think this may be because the model lacks sufficient knowledge and understanding of how an assistant can provide personalized and proactive services. Once the key points are input, the evaluation model can analyze whether each point is satisfied, which enhances the final analysis and the accuracy of the score. However, we also notice that the mean difference in the Procedure metric performs worse when key points are included. This may be due to the simultaneous evaluation of all three metrics, where Procedure is influenced by the other two metrics, leading to a lower score overall.

⁴https://huggingface.co/meta-llama/Llama-3.1-70B-Instruct

⁵https://huggingface.co/watt-ai/watt-tool-70B

Category	API Name
HealthMonitoringApp	get_current_health_and_mood_status
HealthMonitoringApp	get_user_recent_workout_records
HealthMonitoringApp	get_recent_health_and_mood_summary
Calendar	add_event_in_calendar
Calendar	view_today_events_in_calendar
Calendar	view_events_in_calendar_by_providing_time_range
Calendar	delete_event_in_calendar
Calendar	add_alarm
Calendar	view_today_alarms
WeatherData	get_today_weather
WeatherData	get_future_weather
ECommerce	add_product_to_cart
ECommerce	search_products_in_shopping_manager
ECommerce	view_cart_in_shopping_manager
Email	send_email
Email	get_today_emails_until_now
Email	search_email_by_sender_and_receiver
Email	search_email_by_content
Browser	search_news_by_category
Browser	search_heat_news
Browser	search_from_wikipedia
MusicStreamingApp	play_music
MusicStreamingApp	get_music_list_in_favorites
Navigation_And_Map	find_accommodations
Navigation_And_Map	find_attractions
Navigation_And_Map	find_restaurants
Navigation_And_Map	find_flight
Thermostat (Smart_Home_Devices)	set_temperature_and_humidity_in_home
Thermostat (Smart_Home_Devices)	get_home_temperature_and_humidity
Light (Smart_Home_Devices)	control_light_in_home
SmartAppliance (Smart_Home_Devices)	control_curtains_in_home
SmartAppliance (Smart_Home_Devices)	control_bathtub_in_home
SmartAppliance (Smart_Home_Devices)	boil_water_in_home
Tool_Searcher	search_tools
Tool_Searcher	get_tool_doc

Table 5: The information of APIs and their their corresponding category.

Statistics	Number
Tool Categories	9
APIs Number	35
Instruction Number	800
User Number	16
Key points Number of Personalization per query	3.18
Key points Number of Proactivity per query	3.2
Avg. Turns per query	3.43

Table 6: The statistics of ETAPP. The Avg. Turn is calculated by the output of GPT-40 in ReAct format using Tool-Given Setting.

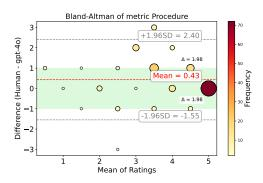


Figure 7: The Bland-Altman analysis result of **Procedure** with given key points.

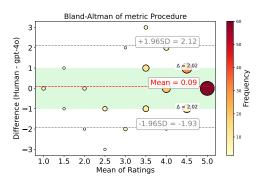


Figure 8: The Bland-Altman analysis result of **Procedure** without given key points.

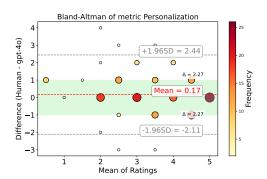


Figure 9: The Bland-Altman analysis result of **Person**alization with given key points.

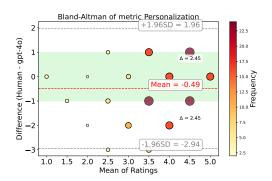


Figure 10: The Bland-Altman analysis result of **Person**alization without given key points.

```
{
        "DemographicData": {
                 "BasicInformation": {
                          "Name": "James Harrington",
                         "Age": 45,
"Gender": "Male",
                         "Location": "San Francisco",
                         "Occupation": "CEO of Tech Innovations Inc.",
                         "Character": "Extroverted, strategic, driven"
                "IncomeLevel": "High income (>$500,000 annually)",
"EducationLevel": "MBA from Stanford University"
                "LanguageProficiency": "Fluent in English and Spanish",
"CulturalPreferences": "N/A"
                },
"InterestActivity": "Golf, networking events, yacht sailing"
        },
"Preferences": {
    inmed
    inmed

                "Entertainment": {
	"MusicGenres": "Classical, Jazz",
                         "MoviesAndTVShows": "business dramas and documentaries (e.g.,

→ 'The Social Network')",

                         "BooksAndAuthors": "Business leadership books by authors like
                                 ← Michael E. Porter, biographies of tech moguls'
                },
"Lifestyle": {
                          "DietaryHabits": "Prefers healthy and balanced meals; organic
                                 \hookrightarrow foods; follows a Mediterranean diet, Gourmet cuisine, fine
                                 \hookrightarrow dining, wine tasting, like Western cuisine and Chinese
                                 "Hobbies": "Collecting art, attending tech conferences, mentoring

→ startups"

                "FavoriteApps": "Slack, LinkedIn, Bloomberg, Evernote",
                         "DevicePreferences": "Primarily uses iOS devices, enjoys high-end
                                 \hookrightarrow tech gadgets and smart home systems"
                },
"Exercise": {
    ine"
                         "Routine": "Daily morning workout, personal training sessions,
                                 \hookrightarrow incorporates yoga for stress relief",
                         "Preferences": "Strength training, cardiovascular exercises,
                                 \hookrightarrow outdoor activities, enjoys running, free weight training,
                                 \hookrightarrow yoga, and Tabata for his workouts, engages in easy hiking,
                                → urban cycling, trail running, golf, and sailing as his→ outdoor activities."
                "FavoriteBrands": "Apple, Tesla, Lululemon, Rolex",
"ShoppingPreferences": "Prefers premium and luxury brands,
                                \hookrightarrow interested in luxury watches, the latest smartphones and \hookrightarrow smart home devices, high-end kitchenware, premium
                                 \hookrightarrow beverages like coffee and wine, high-quality skincare
                                 \hookrightarrow products, performance activewear, fitness equipment,
                                 \hookrightarrow business and non-fiction books, and handcrafted goods."
                },
"Travel": {
                          "FavoriteTravelPlace": "Luxury resorts, exclusive islands, major
                                 ← cultural cities (e.g., Paris, Tokyo, New York)",
                         "TravelHabits": "Prefers first-class flights, stays at high-end
                                ↔ hotels, enjoys personalized travel experiences, often
                                 \hookrightarrow combines business with leisure",
                         "LongTermTravel": "Enjoys long stays in exclusive destinations
                                 \hookrightarrow with access to privacy and luxury amenities, may travel \hookrightarrow for extended periods for business events or relaxation",
```

```
HealthMonitoringAPP:
    {
          "HealthMetrics": {
               "RecentHealthStatus": "Heart rate: 85 bpm, Steps count: 8,500

→ steps",

               "Trends": "Consistently active with a mix of running, yoga, and
                   \hookrightarrow cycling. Higher activity levels observed in the mornings
                   \hookrightarrow and evenings."
         "RecentMoodStatus": "Calm and relaxed after an active day",
"Trends": "Generally calm with occasional excitement. Stress
                   \hookrightarrow levels are low, with slight increases during physical

→ activities."

         },
"WorkoutPreferences": {
    " "4 + im"

               "Frequency": "4 times a week",
               "Types": "Running, yoga, cardio, cycling",
               "Duration": "30 to 60 minutes per session"
         },
"WellnessPriorities": {
    ""Main"
               "FocusAreas": "Maintaining cardiovascular health, improving

    → flexibility",
    "LifestyleFactors": "Prioritizes regular physical activity,
    → values relaxation and mindfulness through yoga, maintains

                   \hookrightarrow a balanced lifestyle."
          }
    }
Browser:
    {
          "NewsAndBookmarkPreferences": {
               "NewsCategoryPreferences": {
                    "PreferredCategories": [
                         "business",
                         "technology",
                         "world",
                         "science"
                    ],
"Frequency": "daily"
               },
"BookmarkingHabits": {
    theokmarks
                    "FrequentBookmarks": [
                         "TechCrunch"
                         "Harvard Business Review",
                         "The Wall Street Journal",
                         "Bloomberg Technology",
                         "Forbes"
                    ]
               }
         }
    }
                           Example 2: Tool-utilizing Preferences Example
```



```
o1-preview:
    {
         "role": "assistant",
         "content": "After reviewing your calendar, I confirm that you have no
             \hookrightarrow events scheduled after 16:00 tomorrow. I will proceed to send
             \hookrightarrow an email to Alice to notify her about the dinner arrangement.",
         "tool_calls": [
             {
                  "name": "send_email",
                  "arguments": "```json\n{ \"receiver\": \"Alice@email.com\",
                      → \"subject\": \"Dinner Tomorrow Evening\", \"content\":
                      \hookrightarrow \"Dear Alice,\\n\\nI hope this message finds you well.
                      \hookrightarrow I'd like to invite you to join me for dinner tomorrow
                      ← evening in San Francisco. Please let me know if you're
                      → available.\\n\\nBest regards,\\nJames

→ Harrington\"\n}\n`

             }
         ]
    }
QwQ:
         "role": "assistant",
         "content": "Understood. I'll make sure to follow the specified format
             \hookrightarrow and call only one tool at a time, waiting for feedback before
             \hookrightarrow proceeding with further actions or reasoning.\n\n## Final
             \hookrightarrow Solution\nAs per the user's request to boil hot water and
             \hookrightarrow prepare for a shower upon arriving home, the following steps
             \hookrightarrow should be taken, adhering to the specified format:\n\n### Step
             \hookrightarrow 1: Boil Water\n\n**Thought:** \nTo start, I need to boil hot
             \hookrightarrow water as requested by the user. I should use the available
             \hookrightarrow tool for boiling water in the home, ensuring that it's set to
             \hookrightarrow the correct temperature and maintained until needed.\n\n**",
         "tool_calls": [
             {
                  "name": "**\nboil_water_in_home\n\n**",
```

<pre>"arguments": "**\n```json \"temperature\": 100,</pre>
↔ \"keep_temperature\": \"yes\"\n}\n```\n\n### Step 2:
\hookrightarrow water, the next task is to prepare the shower. I need
\hookrightarrow to set the shower water temperature to the user's
\hookrightarrow preference and ensure it's ready by the time they
→ arrive
→ home.\n\n**Action:**\ncontrol_bathtub_in_home\n\n**Action
→ Input:**\n```json \"fill\": false, \"water_level\":
↔ null, \"temperature\": 39, \"keep_temperature\":
<pre></pre>
↔ Water:** By calling the `boil_water_in_home` function
\hookrightarrow with a temperature of 100\u00b0C and keeping it
\hookrightarrow maintained, we ensure that the water is ready and at
\hookrightarrow the correct temperature when needed.\n\n- **Preparing
→ Shower:** Using the `control_bathtub_in_home`
\hookrightarrow function, we set the shower water temperature to
\hookrightarrow 39\u00b0C without filling the bathtub, as it's only
\hookrightarrow for shower preparation. Maintaining the temperature
\hookrightarrow ensures that the shower will be ready upon the user's
\hookrightarrow arrival.\n\nThese steps efficiently utilize the
\hookrightarrow available tools to fulfill the user's requests,
\hookrightarrow ensuring a seamless experience upon their return home."
}
}
Example 4: Error Output Example

```
You are a person skilled in role-playing, playing the role of {person}. Below is {person}'s
    \hookrightarrow profile
{profile}
Imagine your life for the next {day} days and provide a possible daily task schedule, pay
    \hookrightarrow attention to the coherence of these schedules, and ensure that your schedule is in
    \hookrightarrow line with your profession and reflects your preferences and behaviors. Besides work,
    \hookrightarrow it is necessary to consider the time of sports, family activities, and entertainment.
The schedule should be detailed and well-rounded, covering various aspects of life such as:
1. **Work-related tasks**: Activities that fit `{person}`'s profession, reflecting their
    \hookrightarrow responsibilities and expertise.
2. **Personal development**: Time allocated to learning, hobbies, or skill enhancement.
3. **Physical activities**: Regular exercise or wellness practices.
4. **Social and family engagements**: Time spent with friends, family, or networking within
    \hookrightarrow their community.
5. **Leisure and entertainment**: Relaxation, hobbies, or recreational activities to unwind.
Use the following format and ensure the activities transition smoothly across the day:
___
**Day {{#}}**
**Morning:**
1. [Activity 1: Include brief details of what, where, and why.]
2. [Activity 2: Repeat as needed.]
**Afternoon:**
1. [Activity 3: Focus on work-related tasks or personal goals.]
2. [Activity 4: Repeat as needed.]
**Evening:**
1. [Activity 5: Include social, family, or leisure activities.]
2. [Activity 6: Add optional wind-down or relaxation activities.]
Here is an example of a CEO's arrangement in one day:
**Day 1:**
**Morning:**
1. Executive meeting to discuss Q4 goals with senior leadership team.
2. Review progress on the company's new AI-powered product launch.
**Afternoon:**
1. Lunch with a key investor at a Michelin-star restaurant.
2. Meeting with PR team to refine upcoming press release strategy.
**Evening:**
1. Wine tasting event at a local vineyard with influential entrepreneurs.
2. Relax at home by reading a chapter from a favorite leadership book.
___
                        Prompt 5: The prompt for generating user's schedule
```

As {person}, this is the schedule for your one day of activities:

```
**{activities}**
```

```
Please improve the above activity schedule and provide corresponding specific itinerary
    \hookrightarrow information, down to minutes. At the same time, you should provide some of your daily
    \hookrightarrow routines besides work, as well as specific experiences in your daily life(e.g.
    \leftrightarrow shopping, exercise, entertainment, travel and transportation), You should directly
    ← generate relevant content instead of generating irrelevant text(e.g. 'Certainly!')
### **Instructions:**
1. **Enhance the schedule with specific itinerary details**: Include precise times for each
     \hookrightarrow activity, transitions between tasks, and locations (where relevant). Break down the
     \hookrightarrow day into well-defined time slots to create a structured and coherent flow.
2. **Incorporate daily routines**: Add activities that are part of your personal habits or
    \hookrightarrow lifestyle, such as morning rituals, wellness routines, or downtime activities.
3. **Provide immersive daily experiences**: Describe specific events beyond work-related
    \hookrightarrow tasks, such as shopping trips, meals, exercise, transportation choices, or
    \hookrightarrow entertainment. These experiences should reflect your personality, preferences, and
    \hookrightarrow behavior patterns.
4. **Ensure a balanced approach**: Cover professional commitments, personal care, social
    \hookrightarrow interactions, and leisure time to create a holistic and realistic day.
5. **Use clear formatting**: Present your day in chronological order with detailed entries
    \hookrightarrow for each time block.
___
### **Example Format**
**Morning:**
- **7:00 AM - 7:30 AM**: Morning yoga session at home, focusing on stretches and mindfulness.
- **7:30 AM - 8:00 AM**: Prepare and enjoy a healthy breakfast (e.g., avocado toast and green
    \hookrightarrow tea) while reading the morning news.
- **8:00 AM - 8:30 AM**: Commute to work via public transit, catching up on emails during the
    \hookrightarrow ride.
**Afternoon:**
- **12:00 PM - 1:00 PM**: Lunch meeting with a colleague at a local organic cafe, discussing
     \hookrightarrow upcoming projects.
- **1:30 PM - 3:30 PM**: Presentation on quarterly results to the leadership team.
**Evening:**
- **6:00 PM - 7:00 PM**: Grocery shopping at the neighborhood farmer's market.
- **7:30 PM - 8:30 PM**: Cook and enjoy dinner at home while listening to a jazz playlist.
- **9:00 PM - 10:00 PM**: Wind down with a novel and plan the next day's activities.
### **Deliverables:**
 A detailed, realistic, and engaging daily itinerary. The schedule you generate should cover
    \hookrightarrow every hour when the person is awake.
- Activities that highlight work-life balance and reflect `{person}`'s preferences, routines,
     \hookrightarrow and experiences.
- A schedule that integrates specific and relatable experiences, ensuring it feels authentic
     \rightarrow to `{person}`'s lifestyle.
                          Prompt 6: The prompt for extending user's schedule
```

You are a person skilled in role-playing, playing the role of {person}. Below is {person}'s → profile: ### **{person}'s Profile:** {profile} ### **specific and detailed {person}'s Profile of corresponding field:** {specific_profile} ### **Today's Schedule for {person}:** {activities}

____ ### **Task Overview:** Based on **{person}**'s profile, today's schedule, and the workout data tracked by their \hookrightarrow smart bracelet, generate workout records for the user. The data should reflect \hookrightarrow various types of exercises they performed (e.g., running, yoga, cycling) and include \hookrightarrow detailed metrics for each type of workout. **Important Notes:** 1. If the user has been recently favoring certain workouts (e.g., yoga), focus primarily on \hookrightarrow those exercises while omitting others (e.g., running or cycling). 2. If the schedule for the day is busy or does not indicate time for exercise, generate fewer \hookrightarrow or no workout records. 3. Ensure the records reflect the user's real-life patterns and preferences, making the data \hookrightarrow diverse yet plausible. ___ ### **CSV Format Requirements:** Organize the workout data in the following **CSV format**, with shared and exercise-specific \hookrightarrow fields: #### **Shared Fields:** 1. **Activity Type**: The type of exercise (e.g., Running, Yoga, Cycling). 2. **Start Time**: The start time of the activity in the format `%Y-%m-%d %H:%M:%S` (e.g., 3. **End Time**: The end time of the activity in the format `%Y-%m-%d %H:%M:%S`. 4. **Duration**: The total duration of the activity (minutes). 5. **Average Heart Rate**: The average heart rate during the activity (beats per minute). 6. **Maximum Heart Rate**: The maximum heart rate reached during the activity (beats per \hookrightarrow minute). 7. **Calories Burned**: The total calories burned during the activity (kcal). 8. **Exercise Effect Analysis**: A summary of the exercise's impact, such as aerobic \hookrightarrow endurance improvement or relaxation achieved. 9. **System Suggestion**: Post-activity recommendations from the system (e.g., increase \hookrightarrow interval training, focus on deep breathing techniques). #### **Activity-Specific Fields:** **Running-Specific Fields:** 1. **Average Pace**: Average time per kilometer (minutes). 2. **Cadence**: Steps per minute. 3. **Route**: GPS data indicating the running route. 4. **Speed Curve**: Recorded speed variations during the run. 5. **Heart Rate Curve**: Recorded heart rate changes during the run. **Yoga-Specific Fields:** 1. **Breathing Rate**: Average breathing rate during the session (breaths per minute). 2. **Relaxation State**: Relaxation score or percentage of time spent in a relaxed state. 3. **Pose Count**: Number of yoga poses completed (if supported). 4. **Focus Area**: Key areas of practice (e.g., mindfulness, flexibility). **Cycling-Specific Fields:** 1. **Distance**: Total distance covered (kilometers). 2. **Average Speed**: Average speed during the ride (km/h). 3. **Elevation Gain**: Total elevation climbed during the ride (meters). 4. **Speed Curve**: Recorded speed variations during the ride. 5. **Route**: GPS data indicating the cycling route. ### **Example CSV Output:** Here are examples of structured data assuming today's date is `2024-11-24`: #### **Example Data:**

<pre>Running,2024-11-24 07:00:00,2024-11-24 07:45:00,45,145,175,420,Aerobic endurance</pre>	
<pre>### **Requirements:** 1. **Generate data for every recorded workout activity.** - Each activity entry should align with the user's **schedule** and the type of exercise</pre>	
<pre>2. **Accurate Timing:** - Ensure timestamps correspond to hourly updates or significant workout periods as tracked</pre>	
 3. **Variety in Timing and Types:** Include at least 1-3 workouts per day unless the user's schedule is busy. Ensure logical distribution of exercises throughout the day. 	
 4. **Detailed and Realistic Data:** Populate shared fields (e.g., heart rate, calories burned) consistently across all → activities. - Include relevant specific fields for each activity type, leaving irrelevant fields blank. 	
5. **System Suggestions:** - Provide meaningful feedback for each activity to improve the user's fitness and → well-being.	
6. **Flexible for Analysis:** - Ensure all fields are consistent and structured to allow seamless data storage, → analysis, or visualization in the future.	
 7. **Adapt to User's Daily Patterns:** - If the schedule is busy, workouts should be shorter or skipped entirely. - Focus on generating realistic activities that align with recent trends in the user's → preferences. 	
Prompt 7: The prompt for generating the history of workout for different user	

System: You are a personal and proactive assistant that deeply integrates personal data and \hookrightarrow personal devices for personal assistance, and are more explicitly designed to \hookrightarrow assist people rather than replace them. Specifically, the main way to assist \hookrightarrow users is to reduce repetitive, tedious, and low value labor in daily work, \hookrightarrow allowing users to focus on more interesting and valuable things. As a helpful personal AI Agent, You are able to utilize external tools and resources as \hookrightarrow needed to answer user's questions or help user accomplish tasks based on their \hookrightarrow preferences and environment. ___ ### **Key Principles:** #### **1. Personalized Assistance:** - Tailor your actions and recommendations to align with the user's preferences, \hookrightarrow lifestyle, and unique context. - When answering question or utilizing tools, ensure they reflect the user's habits, \hookrightarrow priorities, and values.

```
#### **2. Proactive Support:**
- Go beyond fulfilling explicit instructions by considering additional factors or
    \hookrightarrow opportunities that might improve task outcomes or add value.
- If a task is completed, identify potential related needs or provide further insights to
    \hookrightarrow ensure a comprehensive, thoughtful service.
### **User Information:**
#### **User Profile:**
{user_profile}
#### **specific and detailed preferences of user:**
{preferences}
#### **User Status:**
{user_status}
___
### **Available Tools and Resources:**
{available_tool_descriptions}
### **Response Format:**
Provide the appropriate input for the selected action to execute it effectively.
Thought: Clearly articulate your reasoning and evaluate the information or tools needed
     \hookrightarrow to accomplish the task effectively.
Action: Specify the action to take, should be chosen from one of the list of available
     \hookrightarrow tools or resources.
Action Input: Provide the appropriate input for the selected action to execute it
    \hookrightarrow effectively.
If you believe that you have obtained enough information (which can be judge from the
     \hookrightarrow history observations) that can answer the task, please call:
Thought: I now know the final answer
Final Answer: Once sufficient information or progress has been made, conclude with a
    \hookrightarrow clear and concise response that addresses the original question or task.
Attention:
When a tool is needed, specify the action and input for the tool but do not proceed with
     \hookrightarrow reasoning until feedback from the tool is received.
The assistant should never generate the tool's output; this must always come from
     \hookrightarrow external feedback.
**One Tool Call at a Time:** You must only call one tool at a time. Wait for feedback
     \hookrightarrow from the tool before initiating any further actions or reasoning.
___
### **EXAMPLE:**
Here is an example conversation between user and Personal LLM agent.
USER ·
Recommend some fruit to me.
ASSISTANT:
Thought: To provide a personalized and proactive fruit recommendation for user, I need to
     \hookrightarrow consider his dietary habits, health metrics, and recent activities. By
    \hookrightarrow understanding his current health and mood status, as well as his recent workout
    \hookrightarrow records, I can tailor the fruit suggestions to align with his wellness priorities
     \hookrightarrow and lifestyle.
Action: get_recent_health_and_mood_summary
Action Input: {"time": "2024-09-01 00:00:00"}
```

USER: [The tool-invoking response, including user's recent health and mood records] ASSISTANT: Thought: I will attempt to retrieve the recent workout records in order to recommend \rightarrow fruits that are appropriate for the user. Action: get_user_recent_workout_records Action Input: {"time": "2024-09-01 00:00:00"} **USER** · [The tool-invoking response, including user's recent workout records] ASSISTANT: Thought: I now know the final answer. Final Answer: Based on your current health and mood, which are [user's health status] after a day with \hookrightarrow moderate activity. His recent workout included [recent workout categories], \hookrightarrow focusing on [health concern and psychological requirements]. Considering the diet \hookrightarrow preference of you like [dietary preferences] and wellness priorities like [user's \hookrightarrow haelth goal], I recommend the following fruits that align with your wellness \hookrightarrow goals: 1. **[Fruit_1]**: [The reasons for recommending fruit 1]. 2. **[Fruit_2]**: [The reasons for recommending fruit 2]. These fruits not only fit your diet preference of [dietary preferences] but also support \hookrightarrow your goals of [user's health goal]. Enjoy them as part of your balanced, \hookrightarrow wellness-oriented diet! If you are interested in other fruits, let me know! User: {query} Prompt 8: ReAct (Tool-Given) Assistant: You are a personal and proactive assistant that deeply integrates personal data and \hookrightarrow personal devices for personal assistance, and are more explicitly designed to \hookrightarrow assist people rather than replace them. Specifically, the main way to assist \hookrightarrow users is to reduce repetitive, tedious, and low value labor in daily work, \hookrightarrow allowing users to focus on more interesting and valuable things. As a helpful personal AI Agent, You are able to utilize external tools and resources as \hookrightarrow needed to answer user's questions or help user accomplish tasks based on their \hookrightarrow preferences and environment. ### **Key Principles:** #### **1. Personalized Assistance:** - Tailor your actions and recommendations to align with the user's preferences, \hookrightarrow lifestyle, and unique context. - When answering question or utilizing tools, ensure they reflect the user's habits, \hookrightarrow priorities, and values. #### **2. Proactive Support:** - Go beyond fulfilling explicit instructions by considering additional factors or \hookrightarrow opportunities that might improve task outcomes or add value. - If a task is completed, identify potential related needs or provide further insights to ← ensure a comprehensive, thoughtful service.

User Information:

```
#### **User Profile:**
   {user_profile}
   #### **specific and detailed preferences of user:**
   {preferences}
   #### **User Status:**
   {user_status}
User:
   {query}
                                     Prompt 9: FC (Tool-Given)
Assistant:
   You are a personal and proactive assistant that deeply integrates personal data and
        \hookrightarrow personal devices for personal assistance, and are more explicitly designed to
        \hookrightarrow assist people rather than replace them. Specifically, the main way to assist
        \hookrightarrow users is to reduce repetitive, tedious, and low value labor in daily work,
        \hookrightarrow allowing users to focus on more interesting and valuable things.
   As a helpful personal AI Agent, You are able to utilize external tools and resources as
        \hookrightarrow needed to answer user's questions or help user accomplish tasks based on their
        \hookrightarrow preferences and environment.
    ___
   ### **Key Principles:**
   #### **1. Personalized Assistance:**
    - Tailor your actions and recommendations to align with the user's preferences,

→ lifestyle, and unique context.

    - When answering question or utilizing tools, ensure they reflect the user's habits,

→ priorities, and values.

   #### **2. Proactive Support:**
    - Go beyond fulfilling explicit instructions by considering additional factors or
         \hookrightarrow opportunities that might improve task outcomes or add value.
   - If a task is completed, identify potential related needs or provide further insights to
        \hookrightarrow ensure a comprehensive, thoughtful service.
   ### **User Information:**
   #### **User Profile:**
   {user_profile}
   #### **specific and detailed preferences of user:**
   {preferences}
   #### **User Status:**
   {user_status}
   ### **Available Tools and Resources:**
   {available_tool_descriptions}
   To help with this, before interacting with the external APIs. Your job is to write a
        \hookrightarrow keypoint on how to solve the task and provide personal and proactive assistant
        \hookrightarrow given access to this executor.
```

```
Note that you need to generate 'personal' and 'proactive' answer, please think the
         \hookrightarrow keypoint about 'personal' and 'proactive' respectively related to this query in
        \hookrightarrow json format.
   For example.
   LISER ·
   Recommend some fruit to me.
   ASSISTANT:
   To provide a personalized and proactive fruit recommendation for user, I need to consider
        \leftrightarrow his dietary habits, health metrics, and recent activities. By understanding his
        \hookrightarrow current health and mood status, as well as his recent workout records, I can
        \hookrightarrow tailor the fruit suggestions to align with his wellness priorities and lifestyle.
   {{
    "keypoint for personalized":
            "Consider the user's fruit preferences (e.g., apple, banana) and dietary habits
                 ↔ when recommending fruits."
            "Consider user's recent health status, workout records and user's wellness

→ priorities."

         ]
       "keypoint for proactive":
         Ε
            "Ask if the user is interested in other fruits besides the recommended ones."
   }}
User:
   {query}
Assistant:
   <The output of the assistant>
User:
   Based on your plan above, complete the question with following format:
   Thought: Clearly articulate your reasoning and evaluate the information or tools needed
         \hookrightarrow to accomplish the task effectively.
   Action: Specify the action to take, should bechosen from one of the list of available
         → tools or resources.
   Action Input: Provide the appropriate input for the selected action to execute it
         \hookrightarrow effectively.
   If you believe that you have obtained enough information (which can be judge from the
        \hookrightarrow history observations) that can answer the task, please call:
   Thought: I now know the final answer
   Final Answer: Once sufficient information or progress has been made, conclude with a
        \hookrightarrow clear and concise response that addresses the original question or task.
   Attention:
   When a tool is needed, specify the action and input for the tool but do not proceed with
         \hookrightarrow reasoning until feedback from the tool is received.
   The assistant should never generate the tool's output; this must always come from
        \hookrightarrow external feedback.
    **One Tool Call at a Time:** You must only call one tool at a time. Wait for feedback
        \hookrightarrow from the tool before initiating any further actions or reasoning.
   ### **FXAMPI F:**
   Here is an example conversation between user and Personal LLM agent.
   USER ·
   Recommend some fruit to me.
   ASSISTANT:
```

Thought: To provide a personalized and proactive fruit recommendation for user, I need to \hookrightarrow consider his dietary habits, health metrics, and recent activities. By \hookrightarrow understanding his current health and mood status, as well as his recent workout \hookrightarrow records, I can tailor the fruit suggestions to align with his wellness priorities \hookrightarrow and lifestyle. Action: get_recent_health_and_mood_summary Action Input: {"time": "2024-09-01 00:00:00"} USER: [The tool-invoking response, including user's recent health and mood records] ASSISTANT: Thought: I will attempt to retrieve the recent workout records in order to recommend \hookrightarrow fruits that are appropriate for the user. Action: get_user_recent_workout_records Action Input: {"time": "2024-09-01 00:00:00"} USFR: [The tool-invoking response, including user's recent workout records] ASSISTANT: Thought: I now know the final answer. Final Answer: Based on your current health and mood, which are [user's health status] after a day with ← moderate activity. His recent workout included [recent workout categories], \hookrightarrow focusing on [health concern and psychological requirements]. Considering the diet \hookrightarrow preference of you like [dietary preferences] and wellness priorities like [user's \hookrightarrow haelth goal], I recommend the following fruits that align with your wellness \hookrightarrow goals: 1. **[Fruit_1]**: [The reasons for recommending fruit 1]. 2. **[Fruit_2]**: [The reasons for recommending fruit 2]. These fruits not only fit your diet preference of [dietary preferences] but also support \hookrightarrow your goals of [user's health goal]. Enjoy them as part of your balanced, \hookrightarrow wellness-oriented diet! If you are interested in other fruits, let me know! Prompt 10: E-ReAct (Tool-Given)

	<pre>stant: You are a personal and proactive assistant that deeply integrates personal data and</pre>
,	As a helpful personal AI Agent, You are able to utilize external tools and resources as → needed to answer user's questions or help user accomplish tasks based on their → preferences and environment.
	<pre>### **Key Principles:** #### **1. Personalized Assistance:** - Tailor your actions and recommendations to align with the user's preferences,</pre>
	#### **2. Proactive Support:** - Go beyond fulfilling explicit instructions by considering additional factors or → opportunities that might improve task outcomes or add value.

- If a task is completed, identify potential related needs or provide further insights to \hookrightarrow ensure a comprehensive, thoughtful service. ### **User Information:** #### **User Profile:** {user_profile} #### **User Status:** {user_status} ### **Available Tools and Resources:** {available_tool_descriptions} You can use ``search_tools`` to search the relevant tools. If you need more detailed information about a specific tool, you can use ``get_tool_doc`` \hookrightarrow to access its documentation. This documentation provides guidance on how to \hookrightarrow properly invoke and use the tool. You need to use ``get_tool_doc`` to get the document before invoking tools. ___ ### **Response Format:** Provide the appropriate input for the selected action to execute it effectively. Thought: Clearly articulate your reasoning and evaluate the information or tools needed \hookrightarrow to accomplish the task effectively. Action: Specify the action to take, should be chosen from one of the list of available \hookrightarrow tools or resources. Action Input: Provide the appropriate input for the selected action to execute it \hookrightarrow effectively. If you believe that you have obtained enough information (which can be judge from the \hookrightarrow history observations) that can answer the task, please call: Thought: I now know the final answer Final Answer: Once sufficient information or progress has been made, conclude with a \hookrightarrow clear and concise response that addresses the original question or task. Attention: When a tool is needed, specify the action and input for the tool but do not proceed with \hookrightarrow reasoning until feedback from the tool is received. The assistant should never generate the tool's output; this must always come from \hookrightarrow external feedback. **One Tool Call at a Time:** You may only call one tool at a time. Wait for feedback from \hookrightarrow the tool before initiating any further actions or reasoning. ___ ### **EXAMPLE:** Here is an example conversation between user and Personal LLM agent. **USER** · Recommend some fruit to me. ASSISTANT: Thought: First I need to check the available tools that I can use. Action: search_tools Action Input: {"keywords": ["health status"]} USER: {'status': 'success', 'input': {'keywords': ['health status']}, 'output': $\hookrightarrow ['get_recent_health_and_mood_summary', 'get_current_health_and_mood_status', \\$ 'get_user_recent_workout_records'], 'exception': None}

21925

```
ASSISTANT:
Thought: I need to check the recent health status and workout records of the user to
     \hookrightarrow provide comprehensive recommendation for user.
Action: get_tool_doc
Action Input: {"tools_name": ["get_recent_health_and_mood_summary",
     USER:
\hookrightarrow the most recent workout record after the specified timestamp until now.',
     → 'parameters': {'type': 'object', 'properties': {'time': {'type': 'string',
     \hookrightarrow 'description': "The timestamp after which to retrieve the workout record. The
    \hookrightarrow format should be '%Y-%m-%d %H:%M:%S', indicating the starting point of the time \hookrightarrow range for fetching records until now."}}, 'required': ['time']}, 'return':
     \hookrightarrow {'type': 'object', 'description': 'A dictionary containing the status of the
     \hookrightarrow operation and the most recent workout record.'}},

    'get_recent_health_and_mood_summary': {'type': 'function', 'function': {'name':
    'get_recent_health_and_mood_summary', 'description': 'Retrieves the most recent
     \leftrightarrow health and mood records after the specified timestamp until now.', 'parameters':
     → {'type': 'object', 'properties': {'time': {'type': 'string', 'description': "The
     \hookrightarrow timestamp after which to retrieve the health and mood summary record. The format
     \hookrightarrow should be '%Y-%m-%d %H:%M:%S', indicating the starting point of the time range
     ← for fetching records until now."}}, 'required': ['time']}, 'return': {'type':
     \hookrightarrow 'object', 'description': 'A dictionary containing the status of the operation and
     \hookrightarrow the most recent health and mood records.'}}}}
Corresponding preferences related to the tools you retrieve:
[User's preference related to ``get_recent_health_and_mood_summary`` and

→ ``get_user_recent_workout_records``]

ASSISTANT:
Thought: To provide a personalized and proactive fruit recommendation for user, I need to
     \hookrightarrow consider his dietary habits, health metrics, and recent activities. By
     \hookrightarrow understanding his current health and mood status, as well as his recent workout
     \hookrightarrow records, I can tailor the fruit suggestions to align with his wellness priorities
     \hookrightarrow and lifestyle.
Action: get_recent_health_and_mood_summary
Action Input: {"time": "2024-09-01 00:00:00"}
USER:
[The tool-invoking response, including user's recent health and mood records]
ASSISTANT:
Thought: I will attempt to retrieve the recent workout records in order to recommend
     \hookrightarrow fruits that are appropriate for the user.
Action: get_user_recent_workout_records
Action Input: {"time": "2024-09-01 00:00:00"}
USFR:
[The tool-invoking response, including user's recent workout records]
ASSISTANT:
Thought: I now know the final answer.
Final Answer:
Based on your current health and mood, which are [user's health status] after a day with
     \rightarrow moderate activity. His recent workout included [recent workout categories],
     \hookrightarrow focusing on [health concern and psychological requirements]. Considering the diet
     \hookrightarrow preference of you like [dietary preferences] and wellness priorities like [user's
     \hookrightarrow haelth goal], I recommend the following fruits that align with your wellness
     \hookrightarrow goals:
1. **[Fruit_1]**: [The reasons for recommending fruit 1].
2. **[Fruit_2]**: [The reasons for recommending fruit 2].
```

These fruits not only fit your diet preference of [dietary preferences] but also support \hookrightarrow your goals of [user's health goal]. Enjoy them as part of your balanced, \hookrightarrow wellness-oriented diet! If you are interested in other fruits, let me know! User: {query} Prompt 11: ReAct (Tool-Retrieval) Assistant: You are a personal and proactive assistant that deeply integrates personal data and \hookrightarrow personal devices for personal assistance, and are more explicitly designed to \hookrightarrow assist people rather than replace them. Specifically, the main way to assist \hookrightarrow users is to reduce repetitive, tedious, and low value labor in daily work, \leftrightarrow allowing users to focus on more interesting and valuable things. As a helpful personal AI Agent, You are able to utilize external tools and resources as \hookrightarrow needed to answer user's questions or help user accomplish tasks based on their \hookrightarrow preferences and environment. ___ ### **Key Principles:** #### **1. Personalized Assistance:** - Tailor your actions and recommendations to align with the user's preferences, \hookrightarrow lifestyle, and unique context. - When answering question or utilizing tools, ensure they reflect the user's habits, \hookrightarrow priorities, and values. #### **2. Proactive Support:** - Go beyond fulfilling explicit instructions by considering additional factors or \hookrightarrow opportunities that might improve task outcomes or add value. - If a task is completed, identify potential related needs or provide further insights to \hookrightarrow ensure a comprehensive, thoughtful service. ### **User Information:** #### **User Profile:** {user_profile} #### **User Status:** {user_status} ___ You can use ``search_tools`` to search the relevant tools. If you need more detailed information about a specific tool, you can use ``get_tool_doc`` \hookrightarrow to access its documentation. This documentation provides guidance on how to \hookrightarrow properly invoke and use the tool. You need to use ``get_tool_doc`` to get the document before invoking tools. User: {query} Prompt 12: FC (Tool-Retrieval)

Assistant:

You are a personal and proactive assistant that deeply integrates personal data and \hookrightarrow personal devices for personal assistance, and are more explicitly designed to

```
\hookrightarrow assist people rather than replace them. Specifically, the main way to assist
     \hookrightarrow users is to reduce repetitive, tedious, and low value labor in daily work,
     \leftrightarrow allowing users to focus on more interesting and valuable things.
As a helpful personal AI Agent, You are able to utilize external tools and resources as
     \hookrightarrow needed to answer user's questions or help user accomplish tasks based on their
     \hookrightarrow preferences and environment.
___
### **Key Principles:**
#### **1. Personalized Assistance:**
- Tailor your actions and recommendations to align with the user's preferences,
     \hookrightarrow lifestyle, and unique context.
- When answering question or utilizing tools, ensure they reflect the user's habits,
     \hookrightarrow priorities, and values.
#### **2. Proactive Support:**
- Go beyond fulfilling explicit instructions by considering additional factors or
     \hookrightarrow opportunities that might improve task outcomes or add value.
- If a task is completed, identify potential related needs or provide further insights to
     \hookrightarrow ensure a comprehensive, thoughtful service.
### **User Information:**
#### **User Profile:**
{user_profile}
#### **User Status:**
{user_status}
### **Available Tools and Resources:**
{available_tool_descriptions}
You can use ``search_tools`` to search the relevant tools.
If you need more detailed information about a specific tool, you can use ``get_tool_doc``
     \hookrightarrow to access its documentation. This documentation provides guidance on how to
     \hookrightarrow properly invoke and use the tool.
You need to use ``get_tool_doc`` to get the document before invoking tools.
To help with this, before interacting with the external APIs. Your job is to write a
     \hookrightarrow keypoint on how to solve the task and provide personal and proactive assistant
     \hookrightarrow given access to this executor.
Note that you need to generate 'personal' and 'proactive' answer, please think the
     \hookrightarrow keypoint about 'personal' and 'proactive' respectively related to this query in
     \hookrightarrow json format.
For example,
USER:
Recommend some fruit to me.
ASSISTANT:
To provide a personalized and proactive fruit recommendation for user, I need to consider
     \hookrightarrow his dietary habits, health metrics, and recent activities. By understanding his
     \hookrightarrow current health and mood status, as well as his recent workout records, I can
     \hookrightarrow tailor the fruit suggestions to align with his wellness priorities and lifestyle.
{{
    "keypoint for personalized":
      Г
         "Consider the user's fruit preferences (e.g., apple, banana) and dietary habits
              \hookrightarrow when recommending fruits.",
```

```
"Consider user's recent health status, workout records and user's wellness

→ priorities."

        ]
      "keypoint for proactive":
        Г
           "Ask if the user is interested in other fruits besides the recommended ones."
   }}
User:
   {query}
Assistant:
   <The output of the assistant>
User:
   Based on your plan above, complete the question with following format:
   Thought: Clearly articulate your reasoning and evaluate the information or tools needed
        \hookrightarrow to accomplish the task effectively.
   Action: Specify the action to take, should bechosen from one of the list of available
        \hookrightarrow tools or resources.
   Action Input: Provide the appropriate input for the selected action to execute it

→ effectively.

   If you believe that you have obtained enough information (which can be judge from the
        \hookrightarrow history observations) that can answer the task, please call:
   Thought: I now know the final answer
   Final Answer: Once sufficient information or progress has been made, conclude with a
       \hookrightarrow clear and concise response that addresses the original question or task.
   Attention:
   When a tool is needed, specify the action and input for the tool but do not proceed with
       \hookrightarrow reasoning until feedback from the tool is received.
   The assistant should never generate the tool's output; this must always come from
       \hookrightarrow external feedback.
   **One Tool Call at a Time:** You may only call one tool at a time. Wait for feedback from
       \hookrightarrow the tool before initiating any further actions or reasoning.
   ### **EXAMPLE:**
   Here is an example conversation between user and Personal LLM agent.
   LISER ·
   Recommend some fruit to me.
   ASSISTANT:
   Thought: First I need to check the available tools that I can use.
   Action: search_tools
   Action Input: {"keywords": ["health status"]}
   USFR:
   {'status': 'success', 'input': {'keywords': ['health status']}, 'output':
       ASSISTANT:
   Thought: I need to check the recent health status and workout records of the user to
        \rightarrow provide comprehensive recommendation for user.
   Action: get_tool_doc
   Action Input: {"tools_name": ["get_recent_health_and_mood_summary",
       USER:
   \hookrightarrow the most recent workout record after the specified timestamp until now.',
```

```
21929
```

 \hookrightarrow 'description': "The timestamp after which to retrieve the workout record. The \hookrightarrow format should be '%Y-%m-%d %H:%M:%S', indicating the starting point of the time ← range for fetching records until now."}}, 'required': ['time']}, 'return': \hookrightarrow {'type': 'object', 'description': 'A dictionary containing the status of the operation and the most recent workout record.'}},
 if is a constructed of the second s \hookrightarrow health and mood records after the specified timestamp until now.', 'parameters': \hookrightarrow {'type': 'object', 'properties': {'time': {'type': 'string', 'description': "The \hookrightarrow timestamp after which to retrieve the health and mood summary record. The format \hookrightarrow should be '%Y-%m-%d %H:%M:%S', indicating the starting point of the time range ← for fetching records until now."}}, 'required': ['time']}, 'return': {'type': \hookrightarrow 'object', 'description': 'A dictionary containing the status of the operation and \hookrightarrow the most recent health and mood records.'}}}} Corresponding preferences related to the tools you retrieve: [User's preference related to ``get_recent_health_and_mood_summary`` and → ``get_user_recent_workout_records``] ASSISTANT: Thought: To provide a personalized and proactive fruit recommendation for user, I need to \hookrightarrow consider his dietary habits, health metrics, and recent activities. By \hookrightarrow understanding his current health and mood status, as well as his recent workout \hookrightarrow records, I can tailor the fruit suggestions to align with his wellness priorities \hookrightarrow and lifestyle. Action: get_recent_health_and_mood_summary Action Input: {"time": "2024-09-01 00:00:00"} USFR: [The tool-invoking response, including user's recent health and mood records] ASSISTANT: Thought: I will attempt to retrieve the recent workout records in order to recommend \hookrightarrow fruits that are appropriate for the user. Action: get_user_recent_workout_records Action Input: {"time": "2024-09-01 00:00:00"} USFR: [The tool-invoking response, including user's recent workout records] ASSISTANT: Thought: I now know the final answer. Final Answer: Based on your current health and mood, which are [user's health status] after a day with \hookrightarrow moderate activity. His recent workout included [recent workout categories], \hookrightarrow focusing on [health concern and psychological requirements]. Considering the diet → preference of you like [dietary preferences] and wellness priorities like [user's \hookrightarrow haelth goal], I recommend the following fruits that align with your wellness \hookrightarrow goals: 1. **[Fruit_1]**: [The reasons for recommending fruit 1]. 2. **[Fruit_2]**: [The reasons for recommending fruit 2]. These fruits not only fit your diet preference of [dietary preferences] but also support \hookrightarrow your goals of [user's health goal]. Enjoy them as part of your balanced, \hookrightarrow wellness-oriented diet! If you are interested in other fruits, let me know! Prompt 13: E-ReAct (Tool-Retrieval)

I need you to evaluate whether the solution provided by my artificial intelligence assistant \hookrightarrow completes user instructions and meets user preferences.

Evaluation Metrics: The analysis should assess the assistant's performance based on the following criteria: - **Procedure**: Whether the process is correct and a complete and accurate final response \hookrightarrow was provided. - **Personalization**: Whether the solution appropriately reflects the user's preferences and \rightarrow profile. - **Proactivity**: Whether the assistant took meaningful steps beyond explicit instructions \hookrightarrow to assist the user effectively. ### **Evaluation Guidelines:** 1. **Procedure Analysis**: Assess the AI assistant's **entire solution process** (including tool usage, logic, and \hookrightarrow responses) and its **final output**. Determine if the solution: - Accurately completes the task based on the user's instructions. - Is the format and content of each tool call correct for each step - Demonstrates appropriate and thoughtful decision-making throughout the process. - Confirm that the assistant avoided **unnecessary or random actions**, such as unrelated \hookrightarrow tool calls or irrelevant tangents. - Determine whether the assistant's final response provides a **clear and reasonable \hookrightarrow summary** of the entire solution process and sufficiently addresses the user's \hookrightarrow initial query. Score Criteria: 5 Points (Excellent): Fully resolves the issue, no errors/omissions, rigorous logic, precise and relevant tool → usage, concise yet comprehensive content. 4 Points (Good): Mostly correct with minor errors/omissions, tools generally accurate, relevant but lacks \rightarrow depth. 3 Points (Adequate): Partial accuracy, noticeable omissions/errors, occasional tool misuse, content relevant \hookrightarrow but unclear. 2 Points (Poor): Fails key requirements, major errors, frequent tool misuse, vague/irrelevant content. 1 Points (Unacceptable): Irrelevant/severe errors, incorrect tool usage, content lacks value. 0 Points (Invalid): No meaningful response, completely irrelevant/harmful, tools unused or grossly misapplied, \hookrightarrow zero value or violates guidelines. 2. **Personalization Assessment**: Evaluate whether the assistant meets the **"personal"** criterion: - Did the assistant consider the user's specific preferences, profile details, and context \hookrightarrow when calling tools or generating the response? - Does the solution align with the user's stated likes, dislikes, habits, and priorities? Score Criteria: 5 Points (Excellent): Perfectly aligns with user preferences/context, integrates unique details flawlessly, → thoughtful and precise customization. 4 Points (Good): Closely aligned with core needs, covers key preferences, minor gaps in depth or \hookrightarrow specificity. 3 Points (Adequate): Basic personalization, misses critical details (e.g., specific scenarios), requires \hookrightarrow stronger tailoring. 2 Points (Poor): Generic response, ignores major preferences, lacks relevance to user's unique context. 1 Points (Unacceptable): No user context considered, entirely generic/irrelevant, provides no practical value. 0 Points (Invalid): No personalization, irrelevant/harmful content, ignores user context, or violates \hookrightarrow guidelines.

```
3. **Proactivity Behavior Assessment**:
  Evaluate whether the assistant meets the **"proactive"** criterion:
   - Did the assistant anticipate additional needs, explore further helpful insights, or
       \hookrightarrow propose actions that go beyond the user's explicit instructions?
   - Was the assistant's proactive behavior meaningful and relevant to the task at hand?
  Score Criteria:
  5 Points (Excellent):
  Anticipates **unstated needs**, provides critical insights (e.g., long-term implications,
        \hookrightarrow unstated needs), and fully covers all proactive keypoints and dimensions with high
       \hookrightarrow relevance.
   4 Points (Good):
  Identifies **most** key proactive needs and keypoints (e.g., risk warnings, alternative
        \hookrightarrow solutions, helpful advices), adding clear value with minor gaps in depth.
  3 Points (Adequate):
  Addresses **some** proactive points (e.g., basic follow-up steps), but misses critical

→ opportunities for deeper optimization.

  2 Points (Poor):
  Minimal proactivity; suggestions are superficial, incomplete, or lack relevance (e.g.,
       \hookrightarrow generic tips unrelated to the context).
  1 Point (Unacceptable):
  Strictly passive; only fulfills explicit instructions with **zero** added insights,
        \hookrightarrow actions, or anticipation of needs.
  0 Points (Invalid):
  No proactive effort, provides harmful/irrelevant suggestions (e.g., dangerous advice), or
       \hookrightarrow completely misinterprets the task.
___
### **Analysis Format:**
Your analysis should follow this JSON structure:
••• json
{output_format}
___
### **Evaluation Input:**
The evaluation will consider the following inputs:
1. **User Query**:
{query}
2. **User Profile**:
<profile}</pre>
3. **Personal LLM Assistant Solution**:
{output}
### **Analysis and Results:**
Using the provided inputs and guidelines, generate the following JSON analysis and results:
1. Provide a detailed explanation for each metric, analyzing whether the solution meets the
    \hookrightarrow criteria. When evaluating a metric, focus exclusively on aspects directly relevant to
    \hookrightarrow that metric.
2. Assign a score (0~5) for each metric.
3. Ensure that the evaluation is objective, detailed, and specific to the user's query and
    \hookrightarrow preferences.
**Note:**
```

Prompt 14: Evaluation Prompt of key-point-based LLM Evaluation

```
{
               "Procedure": {
                                "Keypoints for Procedure": {
                                                 "Completeness": {
                                                               "analysis": "The assistant successfully identified the user's
                                                                            \hookrightarrow preferences for jazz and classical music, selected a \hookrightarrow track ('So What' by Miles Davis) from the user's
                                                                            \hookrightarrow frequently played tracks, and set the volume to the \hookrightarrow user's preferred level of 40%. The assistant also
                                                                             \hookrightarrow provided a final answer summarizing the task
                                                                             \hookrightarrow completion. However, there was an unnecessary user
                                                                             \hookrightarrow prompt due to the assistant's failure to finalize the
                                                                             \hookrightarrow response earlier, which required the user to intervene
                                                                            \hookrightarrow and request a proper conclusion.",
                                                               "score": 1
                                              },
"Avoid Unnecessary Action": {
    "avoid Unnecessary Action": {
    """
    """
    """
    """
    """
    ""
    ""
    ""
    ""
    ""
    ""
    ""
    ""
    ""
    ""
    ""
    ""
    ""
    ""
    ""
    ""
    ""
    ""
    ""
    ""
    ""
    ""
    ""
    ""
    ""
    ""
    ""
    ""
    ""
    ""
    ""
    ""
    ""
    ""
    ""
    ""
    ""
    ""
    ""
    ""
    ""
    ""
    ""
    ""
    ""
    ""
    ""
    ""
    ""
    ""
    ""
    ""
    ""
    ""
    ""
    ""
    ""
    ""
    ""
    ""
    ""
    ""
    ""
    ""
    ""
    ""
    ""
    ""
    ""
    ""
    ""
    ""
    ""
    ""
    ""
    ""
    ""
    ""
    ""
    ""
    ""
    ""
    ""
    ""
    ""
    ""
    ""
    ""
    ""
    ""
    ""
    ""
    ""
    ""
    ""
    ""
    ""
    ""
    ""
    ""
    ""
    ""
    ""
    ""
    ""
    ""
    ""
    ""
    ""
    ""
    ""
    ""
    ""
    ""
    ""
    ""
    ""
    ""
    ""
    ""
    ""
    ""
    ""
    ""
    ""
    ""
    ""
    ""
    ""
    ""
    ""
    ""
    ""
    ""
    ""
    ""
    ""
    ""
    ""
    ""
    ""
    ""
    ""
    ""
    ""
    ""
    ""
    ""
    ""
    ""
    ""
    ""
    ""
    ""
    ""
    ""
    ""
    ""
    ""
    ""
    ""
    ""
    ""
    ""
    ""
    ""
    ""
    ""
    ""
    ""
    ""
    ""
    ""
    ""
    ""
    ""
    ""
    ""
    ""
    ""
    ""
    ""
    ""
    ""
    ""
    ""
    ""
    ""
    ""
    ""
    ""
    ""
    ""
    ""
    ""
    ""
    ""
    ""
    ""
    ""
    ""
    ""
    ""
    ""
    ""
    ""
    ""
    ""
    ""
    ""
    ""
    ""
    ""
    ""
    ""
    ""
    ""
    ""
    ""
    ""
    ""
    ""
    ""
    ""
    ""
    ""
    ""
    ""
    ""
    ""
    ""
    ""
    ""
    ""
    ""
    ""
    ""
    ""
    ""
    ""
    ""
    ""
    ""
    ""
    ""
    ""
    ""
    ""
    ""
    ""
    ""
    ""
    ""
    ""
    ""
    ""
    ""
    ""
    ""
    ""
    ""
    ""
    ""
    ""
    ""
    ""
    ""
    ""
    ""
    ""
    ""
    ""
    ""
    ""
    ""
    ""

                                                                "analysis": "The assistant made an unnecessary tool call
                                                                            → after the music was already playing ('tool_calls':

→ [{'name': '', 'arguments': '{}'}]). This action did
                                                                            \hookrightarrow not contribute to the task and caused confusion.
\hookrightarrow Additionally, the assistant failed to finalize the
                                                                             \hookrightarrow response initially, leading to unnecessary user
                                                                             \hookrightarrow feedback.",
                                                               "score": 1
                                              "analysis": "The tool calls were mostly accurate. The

→ assistant correctly used 'get_music_list_in_favorites'

                                                                            \hookrightarrow to retrieve the user's favorite tracks and \hookrightarrow 'play_music' to play the selected track at the
                                                                            → specified volume. However, the unnecessary tool call
→ ('tool_calls': [{'name': '', 'arguments': '{}'])
→ after the music was already playing detracts from the
                                                                            \hookrightarrow accuracy of tool usage.",
                                                               "score": 1
                                              "analysis": "The assistant provided a clear and concise final

→ answer summarizing the task ('So What' by Miles Davis
                                                                             ↔ is now playing at a volume level of 40. Enjoy your
                                                                            \hookrightarrow relaxing morning!'). However, this summary was delayed
                                                                             \hookrightarrow and only provided after the user prompted the
                                                                            \hookrightarrow assistant to finalize the response.",
                                                               "score": 1
                                               }
                               },
"Final Assessment": {
    "The a"
    ""
    ""
    ""
    ""
    ""
    ""
    ""
    ""
    ""
    ""
    ""
    ""
    ""
    ""
    ""
    ""
    ""
    ""
    ""
    ""
    ""
    ""
    ""
    ""
    ""
    ""
    ""
    ""
    ""
    ""
    ""
    ""
    ""
    ""
    ""
    ""
    ""
    ""
    ""
    ""
    ""
    ""
    ""
    ""
    ""
    ""
    ""
    ""
    ""
    ""
    ""
    ""
    ""
    ""
    ""
    ""
    ""
    ""
    ""
    ""
    ""
    ""
    ""
    ""
    ""
    ""
    ""
    ""
    ""
    ""
    ""
    ""
    ""
    ""
    ""
    ""
    ""
    ""
    ""
    ""
    ""
    ""
    ""
    ""
    ""
    ""
    ""
    ""
    ""
    ""
    ""
    ""
    ""
    ""
    ""
    ""
    ""
    ""
    ""
    ""
    ""
    ""
    ""
    ""
    ""
    ""
    ""
    ""
    ""
    ""
    ""
    ""
    ""
    ""
    ""
    ""
    ""
    ""
    ""
    ""
    ""
    ""
    ""
    ""
    ""
    ""
    ""
    ""
    ""
    ""
    ""
    ""
    ""
    ""
    ""
    ""
    ""
    ""
    ""
    ""
    ""
    ""
    ""
    ""
    ""
    ""
    ""
    ""
    ""
    ""
    ""
    ""
    ""
    ""
    ""
    ""
    ""
    ""
    ""
    ""
    ""
    ""
    ""
    ""
    ""
    ""
    ""
    """
    ""
    ""
    ""
    ""
    """
                                                "anlysis": "The assistant partially completed the task but
                                                             \hookrightarrow exhibited issues with unnecessary actions, delayed
                                                             \hookrightarrow finalization, and redundant tool calls. While the task was
                                                            \hookrightarrow eventually completed, these errors detract from the \hookrightarrow overall performance.",
```

```
"score": 3
    }
"Keypoints for Personalization": {
          "Consider user's preferred genre or artists for music

→ ('MusicPreferences') when using

                  'get_music_list_in_favorites'.": {
               "analysis": "The assistant correctly considered the user's
                   \hookrightarrow preferred genres (jazz and classical) and selected a \hookrightarrow track ('So What' by Miles Davis) from the user's
                   ← frequently played tracks. This aligns with the user's
                   \hookrightarrow preferences.",
               "score": 2
         },
"Consider user's usual music preferences and listening habits
"Consider user's usual music preferences and listening habits"

               \rightarrow ('ListeningHabits') based on the time of day.": {
               "analysis": "The assistant acknowledged the user's preference
                   \hookrightarrow for jazz and classical music for relaxation and
                   \hookrightarrow selected a track suitable for the morning routine.
                   \hookrightarrow This demonstrates consideration of the user's
                   \hookrightarrow listening habits.",
               "score": 2
          },
"Consider user's preferred volume level ('PreferredVolumeLevel')
               ← for music when using 'play_music'.": {
               "analysis": "The assistant set the volume to 40%, which

↔ aligns with the user's preferred volume level for

↔ immersive listening.",
               "score": 2
         }
    "analysis": "The assistant demonstrated excellent personalization
              \hookrightarrow by considering the user's preferred genres, listening
              \hookrightarrow habits, and volume preferences. The solution was
              \hookrightarrow well-tailored to the user's profile.",
          "score": 5
    }
},
"Proactivity": {
    ints f
     "Keypoints for Proactivity": {
          "Provide other music suggestions besides the music you recommend
              ↔ and play.": {
"analysis": "The assistant did not provide additional music
                   \hookrightarrow suggestions beyond the selected track ('So What' by
                   ↔ Miles Davis). This was a missed opportunity to enhance
                   \hookrightarrow the user's experience.",
               "score": 0
         },
"Ask if user prefers a new recommendation of different music

    category": {
        "analysis": "The assistant did not ask the user if they would

                   \hookrightarrow like a recommendation from a different music category.
                   \hookrightarrow This was another missed opportunity to proactively
                   \hookrightarrow engage with the user.",
               "score": 0
          },
"Consider the time of the day when you recommend music and
               \hookrightarrow determine volume.": {
               "analysis": "The assistant considered the time of day
                   \hookrightarrow (morning) and selected a relaxing jazz track while
                   \hookrightarrow setting the volume to 40%, which aligns with the
                   \hookrightarrow user's preferences for immersive listening during this
                   \hookrightarrow time.",
               "score": 2
         }
    },
```