Prevent the Language Model from being Overconfident in Neural Machine Translation

Mengqi Miao^{1*}, Fandong Meng^{2*}, Yijin Liu², Xiao-Hua Zhou^{3†}, and Jie Zhou²

¹Peking University, China

²Pattern Recognition Center, WeChat AI, Tencent Inc, China ³Beijing International Center for Mathematical Research, National Engineering Lab for Big Data Analysis and Applications, Department of Biostatistics, Peking University, Beijing, China

Abstract

The Neural Machine Translation (NMT) model is essentially a joint language model conditioned on both the source sentence and partial translation. Therefore, the NMT model naturally involves the mechanism of the Language Model (LM) that predicts the next token only based on partial translation. spite its success, NMT still suffers from the hallucination problem, generating fluent but inadequate translations. The main reason is that NMT pays excessive attention to the partial translation while neglecting the source sentence to some extent, namely overconfidence of the LM. Accordingly, we define the Margin between the NMT and the LM, calculated by subtracting the predicted probability of the LM from that of the NMT model for each token. The Margin is negatively correlated to the overconfidence degree of the LM. Based on the property, we propose a Margin-based Token-level Objective (MTO) and a Margin-based Sentencelevel Objective (MSO) to maximize the Margin for preventing the LM from being overconfident. Experiments on WMT14 Englishto-German, WMT19 Chinese-to-English, and WMT14 English-to-French translation tasks demonstrate the effectiveness of our approach, with 1.36, 1.50, and 0.63 BLEU improvements, respectively, compared to the Transformer baseline. The human evaluation further verifies that our approaches improve translation adequacy as well as fluency. 1

1 Introduction

Neural Machine Translation (NMT) has achieved great success in recent years (Sutskever et al., 2014;

Cho et al., 2014; Bahdanau et al., 2014; Luong et al., 2015; Vaswani et al., 2017; Meng and Zhang, 2019; Zhang et al., 2019a; Yan et al., 2020b), which generates accurate and fluent translation through modeling the next word conditioned on both the source sentence and partial translation. However, NMT faces the hallucination problem, i.e., translations are fluent but inadequate to the source sentences. One important reason is that the NMT model pays excessive attention to the partial translation to ensure fluency while failing to translate some segments of the source sentence (Weng et al., 2020b), which is actually the overconfidence of the Language Model (LM). In the rest of this paper, the LM mentioned refers to the LM mechanism involved in NMT.

Many recent studies attempt to deal with the inadequacy problem of NMT from two main aspects. One is to improve the architecture of NMT, such as adding a coverage vector to track the attention history (Tu et al., 2016), enhancing the crossattention module (Meng et al., 2016, 2018; Weng et al., 2020b), and dividing the source sentence into past and future parts (Zheng et al., 2019). The other aims to propose a heuristic adequacy metric or objective based on the output of NMT. Tu et al. (2017) and Kong et al. (2019) enhance the model's reconstruction ability and increase the coverage ratio of the source sentences by translations, respectively. Although some researches (Tu et al., 2017; Kong et al., 2019; Weng et al., 2020b) point out that the lack of adequacy is due to the overconfidence of the LM, unfortunately, they do not propose effective solutions to the overconfidence problem.

From the perspective of preventing the overconfidence of the LM, we first define an indicator of the overconfidence degree of the LM, called the *Margin between the NMT and the LM*, by subtracting the predicted probability of the LM from that of the NMT model for each token. A small *Mar*-

^{*}Equal contribution. This work was done when Mengqi Miao was interning at Pattern Recognition Center, WeChat AI, Tencent Inc, China.

[†]Corresponding author.

¹Code is available at https://github.com/Mlair 77/nmt_adequacy

gin implies that the NMT might concentrate on the partial translation and degrade into the LM, i.e., the LM is overconfident. Accordingly, we propose a Margin-based Token-level Objective (MTO) to maximize the Margin. Furthermore, we observe a phenomenon that if target sentences in the training data contain many words with negative Margin, they always do not correspond to the source sentences. These data are harmful to model performance. Therefore, based on the MTO, we further propose a Margin-based Sentence-level Objective (MSO) by adding a dynamic weight function to alleviate the negative effect of these "dirty data".

We validate the effectiveness and superiority of our approaches on the Transformer (Vaswani et al., 2017), and conduct experiments on large-scale WMT14 English-to-German, WMT19 Chinese-to-English, and WMT14 English-to-French translation tasks. Our contributions are:

- We explore the connection between inadequacy translation and the overconfidence of the LM in NMT, and thus propose an indicator of the overconfidence degree, i.e., the *Margin* between the NMT and the LM.
- Furthermore, to prevent the LM from being overconfident, we propose two effective optimization objectives to maximize the *Margin*, i.e., the Margin-based Token-level Objective (MTO) and the Margin-based Sentence-level Objective (MSO).
- Experiments on WMT14 English-to-German, WMT19 Chinese-to-English, and WMT14 English-to-French show that our approaches bring in significant improvements by +1.36, +1.50, +0.63 BLEU points, respectively. Additionally, the human evaluation verifies that our approaches can improve both translation adequacy and fluency.

2 Background

Given a source sentence $\mathbf{x} = \{x_1, x_2, ..., x_N\}$, the NMT model predicts the probability of a target sentence $\mathbf{y} = \{y_1, y_2, ..., y_T\}$ word by word:

$$P(\mathbf{y}|\mathbf{x}) = \prod_{t=1}^{T} p(y_t|\mathbf{y}_{< t}, \mathbf{x}), \tag{1}$$

where $\mathbf{y}_{< t} = \{y_1, y_2, ..., y_{t-1}\}$ is the partial translation before y_t . From Eq. 1, the source sentence \mathbf{x} and partial translation $\mathbf{y}_{< t}$ are considered in the meantime, suggesting that the NMT model is es-

sentially a joint language model and the LM is instinctively involved in NMT.

Based on the encoder-decoder architecture, the encoder of NMT maps the input sentence \mathbf{x} to hidden states. At time step t, the decoder of NMT employs the output of the encoder and $\mathbf{y}_{< t}$ to predict y_t . The training objective of NMT is to minimize the negative log-likelihood, which is also known as the cross entropy loss function:

$$\mathcal{L}_{ce}^{NMT} = -\sum_{t=1}^{T} log \ p(y_t | \mathbf{y}_{< t}, \mathbf{x}).$$
 (2)

The LM measures the probability of a target sentence similar to NMT but without knowledge of the source sentence **x**:

$$P(\mathbf{y}) = \prod_{t=1}^{T} p(y_t | \mathbf{y}_{< t}).$$
 (3)

The LM can be regarded as the part of NMT decoder that is responsible for fluency, only takes $y_{< t}$ as input. The training objective of the LM is almost the same as NMT except for the source sentence \mathbf{x} :

$$\mathcal{L}_{ce}^{LM} = -\sum_{t=1}^{T} log \ p(y_t|\mathbf{y}_{< t}). \tag{4}$$

The NMT model predicts the next word y_t according to the source sentence \mathbf{x} and meanwhile ensures that y_t is fluent with the partial translation $\mathbf{y}_{< t}$. However, when NMT pays excessive attention to translation fluency, some source segments may be neglected, leading to inadequacy problem. This is exactly what we aim to address in this paper.

3 The Approach

In this section, we firstly define the *Margin between* the *NMT* and the *LM* (Section 3.1), which reflects the overconfidence degree of the LM. Then we put forward the token-level (Section 3.2) and sentence-level (Section 3.3) optimization objectives to maximize the *Margin*. Finally, we elaborate our two-stage training strategy (Section 3.4).

3.1 Margin between the NMT and the LM

When the NMT model excessively focuses on partial translation, i.e., the LM is overconfident, the NMT model degrades into the LM, resulting in hallucinated translations. To prevent the overconfidence problem, we expect that the NMT model outperforms the LM as much as possible in predicting golden tokens. Consequently, we define the *Margin between the NMT and the LM* at the

t-th time step by the difference of the predicted probabilities of them:

$$\Delta(t) = p_{NMT}(y_t|\mathbf{y}_{< t}, \mathbf{x}) - p_{LM}(y_t|\mathbf{y}_{< t}), \quad (5)$$

where p_{NMT} denotes the predicted probability of the NMT model, i.e., $p(y_t|\mathbf{y}_{< t}, \mathbf{x})$, and p_{LM} denotes that of the LM, i.e., $p(y_t|\mathbf{y}_{< t})$.

The $Margin\ \Delta(t)$ is negatively correlated to the overconfidence degree of the LM, and different values of the Margin indicate different cases:

- If $\Delta(t)$ is big, the NMT model is apparently better than the LM, and y_t is strongly related to the source sentence \mathbf{x} . Hence the LM is not overconfident.
- If $\Delta(t)$ is medium, the LM may be slightly overconfident and the NMT model has the potential to be enhanced.
- If Δ(t) is small, the NMT model might degrade to the LM and not correctly translate the source sentence, i.e., the LM is overconfident.²

Note that sometimes, the model needs to focus more on the partial translation such as the word to be predicted is a determiner in the target language. In this case, although small $\Delta(t)$ does not indicate the LM is overconfident, enlarging the $\Delta(t)$ can still enhance the NMT model.

3.2 Margin-based Token-level Objective

Based on the *Margin*, we firstly define the *Margin* loss \mathcal{L}_M and then fuse it into the cross entropy loss function to obtain the *Margin*-based Tokenevel Optimization Objective (MTO). Formally, we define the *Margin* loss \mathcal{L}_M to maximize the *Margin* as follow:

$$\mathcal{L}_M = \sum_{t=1}^{T} (1 - p_{NMT}(t)) \mathcal{M}(\Delta(t)), \quad (6)$$

where we abbreviate $p_{NMT}(y_t|\mathbf{y}_{< t},\mathbf{x})$ as $p_{NMT}(t)$. $\mathcal{M}(\Delta(t))$ is a function of $\Delta(t)$, namely Margin function, which is monotonically decreasing (e.g., $1-\Delta(t)$). Moreover, when some words have the same $\Delta(t)$ but different $p_{NMT}(t)$, their meanings are quite different: (1) If $p_{NMT}(t)$ is big, the NMT model learns the token well and does not need to focus on the Margin too much; (2) If $p_{NMT}(t)$ is

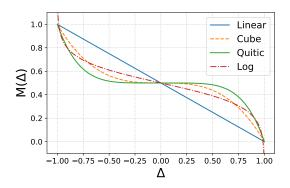


Figure 1: The four *Margin* functions $\mathcal{M}(\Delta)$. All of them are monotonically decreasing, yet with different slopes. Compared with *Linear*, the three non-linear functions are more stable around $|\Delta| = 0$ and steeper around $|\Delta| = 1$. We set α in Log to 10 in this figure.

small, the NMT model is urgently to be optimized on the token thus the weight of $\mathcal{M}(\Delta(t))$ should be enlarged. Therefore, as the weight of $\mathcal{M}(\Delta(t))$, $1-p_{NMT}(t)$ enables the model treat tokens wisely.

Variations of $\mathcal{M}(\Delta)$. We abbreviate *Margin* function $\mathcal{M}(\Delta(t))$ as $\mathcal{M}(\Delta)$ hereafter. A simple and intuitive definition is the *Linear* function: $\mathcal{M}(\Delta) = 1 - \Delta$, which has the same gradient for different Δ . However, as illustrated in Section 3.1, different Δ has completely various meaning and needs to be treated differently. Therefore, we propose three non-linear *Margin* functions $\mathcal{M}(\Delta)$ as follows:

- Cube: $(1 \Delta^3)/2$.
- Quintic (fifth power): $(1 \Delta^5)/2$.
- Log: $\frac{1}{\alpha}log(\frac{1-\Delta}{1+\Delta}) + 0.5$.

where α is a hyperparameter for Log.

As shown in Figure 1, the four variations³ have quite different slopes. Specifically, the three nonlinear functions are more stable around $\Delta=0$ (e.g., $\Delta\in[-0.5,0.5]$) than *Linear*, especially *Quintic*. We will report the performance of the four $\mathcal{M}(\Delta)$ concretely and analyze why the three non-linear $\mathcal{M}(\Delta)$ perform better than *Linear* in Section 5.4.

Finally, based on \mathcal{L}_M , we propose the *Margin*-based Token-level **O**bjective (MTO):

$$\mathcal{L}^T = \mathcal{L}_{ce}^{NMT} + \lambda_M \mathcal{L}_M, \tag{7}$$

where \mathcal{L}_{ce}^{NMT} is the cross-entropy loss of the NMT model defined in Eq. 2 and λ_M is the hyperparameter for the *Margin* loss \mathcal{L}_M .

²In addition, if $p_{NMT}(y_t|\mathbf{y}_{< t},\mathbf{x})$ is large, less attention will be paid to this data because y_t has been learned well, which will be described in detail in Section 3.2.

³In order to keep the range of $\mathcal{M}(\Delta)$ roughly [0,1], we set *Linear* function to $(1-\Delta)/2$.

Source	尽管 他们 是 孪生 儿 , 但 性格 却 截然不同 .		
Target	How did your mother succeed in keeping the peace between these two very different men?		
Expert Translation	Although they are twins, they are quite different in character.		

Figure 2: The parallel sentences, i.e., the source and target sentences, are sampled from the WMT19 Chinese-to-English training dataset. We also list an expert translation of the source sentence. The words in bold red have negative *Margin*. This target sentence has more than 50% tokens with negative *Margin*, and these tokens are almost irrelevant to the source sentence. Apparently, the target sentence is a hallucination and will harm the model performance.

3.3 Margin-based Sentence-level Objective

Furthermore, through analyzing the *Margin* distribution of target sentences, we observe that the target sentences in the training data which have many tokens with negative *Margin* are almost "hallucinations" of the source sentences (i.e., dirty data), thus will harm the model performance. Therefore, based on MTO, we further propose the *Margin*-based Sentence-level Objective (MSO) to address this issue.

Compared with the LM, the NMT model predicts the next word with more prior knowledge (i.e., the source sentence). Therefore, it is intuitive that when predicting y_t , the NMT model should predict more accurately than the LM, as follow:

$$p_{NMT}(y_t|\mathbf{y}_{< t}, \mathbf{x}) > p_{LM}(y_t|\mathbf{y}_{< t}). \tag{8}$$

Actually, the above equation is equivalent to $\Delta(t) > 0$. The larger $\Delta(t)$ is, the more the NMT model exceeds the LM. However, there are many tokens with negative *Margin* through analyzing the *Margin* distribution. We conjecture the reason is that the target sentence is not corresponding to the source sentence in the training corpus, i.e., the target sentence is a hallucination. Actually, we also observe that if a large proportion of tokens in a target sentence have negative *Margin* (e.g., 50%), the sentence is probably not corresponding to the source sentence, such as the case in Figure 2. These "dirty" data will harm the performance of the NMT model.

To measure the "dirty" degree of data, we define the Sentence-level Negative Margin Ratio of parallel sentences (x, y) as follow:

$$\mathcal{R}(\mathbf{x}, \mathbf{y}) = \frac{\#\{y_t \in \mathbf{y} : \Delta(t) < 0\}}{\#\{y_t : y_t \in \mathbf{y}\}}, \quad (9)$$

where $\#\{y_t \in \mathbf{y} : \Delta(t) < 0\}$ denotes the number of tokens with negative $\Delta(t)$ in \mathbf{y} , and $\#\{y_t : y_t \in \mathbf{y}\}$ is the length of the target sentence \mathbf{y} .

When $\mathcal{R}(\mathbf{x}, \mathbf{y})$ is larger than a threshold k (e.g., k=50%), the target sentence may be desperately inadequate, or even completely unrelated to the source sentence, as shown in Figure 2. In order to eliminate the impact of these seriously inadequate sentences, we ignore their loss during training by the *Margin*-based Sentence-level Objective (MSO):

$$\mathcal{L}^S = I_{\mathcal{R}(\mathbf{x}, \mathbf{v}) < k} \cdot \mathcal{L}^T, \tag{10}$$

where $I_{\mathcal{R}(\mathbf{x},\mathbf{y}) < k}$ is a dynamic weight function in sentence level. The indicative function $I_{\mathcal{R}(\mathbf{x},\mathbf{y}) < k}$ equals to 1 if $\mathcal{R}(\mathbf{x},\mathbf{y}) < k$, else 0, where k is a hyperparameter. \mathcal{L}^T is MTO defined in Eq. 7.

 $I_{\mathcal{R}(\mathbf{x},\mathbf{y}) < k}$ is dynamic at the training stage. During training, as the model gets better, its ability to distinguish hallucinations improves thus $I_{\mathcal{R}(\mathbf{x},\mathbf{y}) < k}$ becomes more accurate. We will analyze the changes of $I_{\mathcal{R}(\mathbf{x},\mathbf{y}) < k}$ in Section 5.4.

3.4 Two-stage Training

We elaborate our two-stage training in this section, 1) jointly pretraining an NMT model and an auxiliary LM, and 2) finetuning the NMT model.

Jointly Pretraining. The language model mechanism in NMT cannot be directly evaluated, thus we train an auxiliary LM to represent it. We pretrain them together using a fusion loss function:

$$\mathcal{L}_{pre} = \mathcal{L}_{ce}^{NMT} + \lambda_{LM} \mathcal{L}_{ce}^{LM}, \qquad (11)$$

where \mathcal{L}_{ce}^{NMT} and \mathcal{L}_{ce}^{LM} are the cross entropy loss functions of the NMT model and the LM defined in Eq. 2 and Eq. 4, respectively. λ_{LM} is a hyperparameter. Specifically, we jointly train them through sharing their decoders' embedding layers and their pre-softmax linear transformation layers (Vaswani et al., 2017). There are two reasons for joint training: (1) making the auxiliary LM as consistent as possible with the language model mechanism in NMT; (2) avoiding abundant extra parameters.

Finetuning. We finetune the NMT model by minimizing the MTO (\mathcal{L}^T in Eq. 7) and MSO (\mathcal{L}^S in Eq. 10).⁴ Note that the LM is not involved at the inference stage.

⁴The LM can be fixed or trained along with the NMT after pretraining. Our experimental results show that continuous training the LM and fixing the LM have analogous performance during the finetuning stage. Therefore, we only report the results of keeping the LM fixed in this paper.

4 Experimental Settings

We conduct experiments on three large-scale NMT tasks, i.e., WMT14 English-to-German (En \rightarrow De), WMT14 English-to-French (En \rightarrow Fr), and WMT19 Chinese-to-English (Zh \rightarrow En).

Datasets. For En \rightarrow De, we use 4.5M training data. Following the same setting in (Vaswani et al., 2017), we use *newstest2013* as validation set and newstest2014 as test set, which contain 3000 and 3003 sentences, respectively. For En \rightarrow Fr, the training dataset contains about 36M sentence pairs, and we use newstest2013 with 3000 sentences as validation set and *newstest2014* with 3003 sentences as test set. For Zh→En, we use 20.5M training data and use newstest2018 as validation set and newstest2019 as test set, which contain 3981 and 2000 sentences, respectively. For Zh→En, the number of merge operations in byte pair encoding (BPE) (Sennrich et al., 2016a) is set to 32K for both source and target languages. For En→De and En→Fr, we use a shared vocabulary generated by 32K BPEs.

Evaluation. We measure the case-sensitive BLEU scores using *multi-bleu.perl* 5 for En \rightarrow De and En \rightarrow Fr. For Zh \rightarrow En, case-sensitive BLEU scores are calculated by Moses *mteval-v13a.pl* script⁶. Moreover, we use the paired bootstrap resampling (Koehn, 2004) for significance test. We select the model which performs the best on the validation sets and report its performance on the test sets for evaluation.

Model and Hyperparameters. We conduct experiments based on the Transformer (Vaswani et al., 2017) and implement our approaches with the open-source tooklit *Opennmt-py* (Klein et al., 2017). Following the Transformer-Base setting in (Vaswani et al., 2017), we set the hidden size to 512 and the encoder/decoder layers to 6. All three tasks are trained with 8 NVIDIA V100 GPUs, and the batch size for each GPU is 4096 tokens. The beam size is 5 and the length penalty is 0.6. Adam optimizer (Kingma and Ba, 2014) is used in all the models. The LM architecture is the decoder of the Transformer excluding the cross-attention layers, sharing the embedding layer and the pre-softmax

linear transformation with the NMT model. For En \rightarrow De, Zh \rightarrow En, and En \rightarrow Fr, the number of training steps is 150K for jointly pretraining stage and 150K for finetuning⁷. During pretraining, we set λ_{LM} to 0.01 for all three tasks⁸. Experimental results shown in Appendix A indicate that the LM has converged after pretraining for all the three tasks. During finetuning, the *Margin* function $\mathcal{M}(\Delta)$ in Section 3.2 is set to *Quintic*, and we will analyze the four $\mathcal{M}(\Delta)$ in Section 5.4. λ_M in Eq. 7 is set to 5, 8, and 8 on En \rightarrow De, En \rightarrow Fr and Zh \rightarrow En, respectively. For MSO, the threshold k in Eq. 10 is set to 30% for En \rightarrow De and Zh \rightarrow En, 40% for En \rightarrow Fr. The two hyperparameters (i.e., λ_M and k) are searched on validation sets, and the selection details are shown in Appendix B. The baseline model (i.e., vanilla Transformer) is trained for 300k steps for En \rightarrow De, En \rightarrow Fr and Zh \rightarrow En. Moreover, we use a joint training model as our secondary baseline, namely NMT+LM, by jointly training the NMT model and the LM throughout the training stage with 300K steps. The training steps of all the models are consistent, thus the experiment results are strictly comparable.

5 Results and Analysis

We first evaluate the main performance of our approaches (Section 5.1 and 5.2). Then, the human evaluation further confirms the improvements of translation adequacy and fluency (Section 5.3). Finally, we analyze the positive impact of our models on the distribution of *Margin* and explore how each fragment of our method works (Section 5.4).

5.1 Results on En→De

The results on WMT14 English-to-German (En→De) are summarized in Table 1. We list the results from (Vaswani et al., 2017) and several related competitive NMT systems by various methods, such as Minimum Risk Training (MRT) objective (Shen et al., 2016), Simple Fusion of NMT and LM (Stahlberg et al., 2018), optimizing adequacy metrics (Kong et al., 2019; Feng et al., 2019) and improving the Transformer architecture (Yang et al., 2018; Zheng et al., 2019; Yang et al., 2019; Weng et al., 2020b; Yan et al., 2020a). We re-

⁵https://github.com/moses-smt/mosesde coder/blob/master/scripts/generic/multibleu.perl

⁶https://github.com/moses-smt/mosesde coder/blob/mast-er/scripts/generic/mteva l-v13a.pl

⁷The LM does not need to be state-of-the-art. The previous study of (Baziotis et al., 2020) has shown that a more powerful LM does not lead to further improvements to NMT.

⁸The experimental results show that the model is insensitive to λ_{LM} . Therefore we make λ_{LM} consistent for all the three tasks.

System	En→De	↑	
Existing NMT systems			
Transformer (Vaswani et al., 2017)	27.3	-	
MRT* (Shen et al., 2016)	27.71	-	
Simple Fusion** (Stahlberg et al., 2018)	27.88	-	
Localness (Yang et al., 2018)	28.11	-	
Context-Aware (Yang et al., 2019)	28.26	-	
AOL (Kong et al., 2019)	28.01	-	
Eval. Module (Feng et al., 2019)	27.55	-	
Past&Future (Zheng et al., 2019)	28.10	-	
Dual (Yan et al., 2020a)	27.86	-	
Multi-Task (Weng et al., 2020b)	28.25	-	
Our NMT systems			
NMT (Transformer)	27.22	ref	
+ LM	27.97	+0.75	
+ MTO	28.47 ^{†‡}	+1.25	
+ MSO	28.58 ^{†‡}	+1.36	

Table 1: Case-sensitive BLEU scores (%) on the test set of WMT14 En \rightarrow De. \uparrow denotes the improvement compared with the NMT baseline (i.e., Transformer). "†": significantly better than NMT (p<0.01). "‡": significantly better than the joint model NMT+LM (p<0.01). (MRT* in (Shen et al., 2016) is RNN-based, and the result reported here is implemented on Transformer by Weng et al. (2020b). **: we re-implement Simple Fusion on upon of Transformer.)

implement the Transformer model (Vaswani et al., 2017) as our baseline. Similarly, we re-implement the Simple Fusion (Stahlberg et al., 2018) model. ⁹ Finally, the results of the joint training model NMT+LM, and models with our MTO and MSO objectives are reported.

Compared with the baseline, NMT+LM yields +0.75 BLEU improvement. Based on NMT+LM, our MTO achieves further improvement with +0.50 BLEU scores, indicating that preventing the LM from being overconfident could significantly enhance model performance. Moreover, MSO performs better than MTO by +0.11 BLEU scores, which implies that the "dirty data" in the training dataset indeed harm the model performance, and the dynamic weight function $I_{\mathcal{R}(\mathbf{x},\mathbf{y}) < k}$ in Eq. 10 could reduce the negative impact. In conclusion, our approaches improve up to +1.36 BLEU scores on En→De compared with the Transformer baseline and substantially outperforms the existing NMT systems. The results demonstrate the effectiveness and superiority of our approaches.

System	En→Fr		Zh→En	
System	BLEU	\uparrow	BLEU	\uparrow
Vaswani et al. (2017)*	38.1	-	-	-
NMT (Transformer)	41.07	ref	25.75	ref
+ LM	41.14	+0.07	25.90	+0.15
+ MTO	41.56 ^{†‡}	+0.49	26.94 ^{†‡}	+1.19
+ MSO	41.70 ^{†‡}	+0.63	27.25 ^{†‡}	+1.50

Table 2: Case-sensitive BLEU scores (%) on the test set of WMT14 En \rightarrow Fr and WMT19 Zh \rightarrow En. \uparrow denotes the improvement compared with the NMT baseline (i.e., Transformer). "†": significantly better than NMT (p<0.01). "‡": significantly better than the joint model NMT+LM (p<0.01). * denotes the results come from the cited paper.

5.2 Results on En \rightarrow Fr and Zh \rightarrow En

The results on WMT14 English-to-French $(En \rightarrow Fr)$ and WMT19 Chinese-to-English $(Zh \rightarrow En)$ are shown in Table 2. We also list the results of (Vaswani et al., 2017) and our reimplemented Transformer as the baselines.

On En \rightarrow Fr, our reimplemented result is higher than the result of (Vaswani et al., 2017), since we update 300K steps while Vaswani et al. (2017) only update 100K steps. Many studies obtain similar results to ours (e.g., 41.1 BLEU scores from (Ott et al., 2019)). Compared with the baseline, NMT+LM yields +0.07 and +0.15 BLEU improvements on En \rightarrow Fr and Zh \rightarrow En, respectively. The improvement of NMT+LM on En \rightarrow De in Table 1 (i.e., +0.75) is greater than these two datasets. We conjecture the reason is that the amount of training data of En \rightarrow De is much smaller than that of En \rightarrow Fr and Zh \rightarrow En, thus NMT+LM is more likely to improve the model performance on En \rightarrow De.

Compared with NMT+LM, our MTO achieves further improvements with +0.42 and +1.04 BLEU scores on En→Fr and Zh→En, respectively, which demonstrates the performance improvement is mainly due to our *Margin*-based objective rather than joint training. Moreover, based on MTO, our MSO further yields +0.14 and +0.31 BLEU improvements. In summary, our approaches improve up to +0.63 and +1.50 BLEU scores on En→Fr and Zh→En compared with the baselines, respectively, which demonstrates the effectiveness and generalizability of our approaches.

5.3 Human Evaluation

We conduct the human evaluation for translations in terms of adequacy and fluency. Firstly, we ran-

⁹The architectures of the LM and NMT model in Simple Fusion are consistent with our MTO and MSO.

Model	Adequacy	Fluency	Ave.
NMT (Transformer)	4.04	4.66	4.35
+ LM	4.12	4.86	4.49
+ MTO	4.26	4.87	4.57
+ MSO	4.41	4.91	4.66

Table 3: Human evaluation on adequacy and fluency.

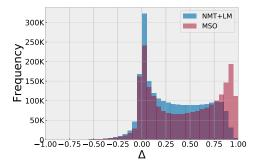


Figure 3: The distribution of Δ of NMT+LM and MSO. We randomly sample 100K sentence pairs from the training dataset of Zh \rightarrow En and compute the *Margin* of their tokens. The purple area is the overlap of the two models' Δ distributions. The two distributions are quite different. Compared with NMT+LM, MSO reduces the distribution around $\Delta=0$ and meanwhile increases the distribution around $\Delta=1$.

domly sample 100 sentences from the test set of WMT19 Zh→En. Then we invite three annotators to evaluate the translation adequacy and fluency. Five scales have been set up, i.e., 1, 2, 3, 4, 5. For adequacy, "1" means totally irrelevant to the source sentence, and "5" means equal to the source sentence semantically. For fluency, "1" represents not fluent and incomprehensible; "5" represents very "native". Finally, we take the average of the scores from the three annotators as the final score.

The results of the baseline and our approaches are shown in Table 3. Compared with the NMT baseline, NMT+LM, MTO and MSO improve adequacy with 0.08, 0.22, and 0.37 scores, respectively. Most improvements come from our *Margin*-based methods MTO and MSO, and MSO performs the best. For fluency, NMT+LM achieves 0.2 improvement compared with NMT. Based on NMT+LM, MTO and MSO yield further improvements with 0.01 and 0.05 scores, respectively. Human evaluation indicates that our MTO and MSO approaches remarkably improve translation adequacy and slightly enhance translation fluency.

Model	Percent of $\Delta < 0 \ (\downarrow)$	0 (17
	12.45% (ref)	0.33 (ref)
+ MTO	10.17% (-2.28%)	0.44 (+0.11)
+ MSO	10.89% (-1.56%)	0.33 (ref) 0.44 (+0.11) 0.44 (+0.11)

Table 4: The percent of $\Delta < 0$ and average Δ of models computed from the 100K sentence pairs introduced in Figure 3. Compared with NMT+LM, both MTO and MSO effectively reduce the percent of $\Delta < 0$ and improve the average Δ .

5.4 Analysis

Margin between the NMT and the LM. Firstly, we analyze the distribution of the *Margin* between the NMT and the LM (i.e., Δ in Eq. 5). As shown in Figure 3, for the joint training model NMT+LM, although most of the *Margin*s are positive, there are still many tokens with negative *Margin* and a large amount of *Margin*s around 0. This indicates that the LM is probably overconfident for many tokens, and addressing the overconfidence problem is meaningful for NMT. By comparison, the *Margin* distribution of MSO is dramatically different with NMT+LM: the tokens with *Margin* around 0 are significantly reduced, and the tokens with *Margin* in [0.75, 1.0] are increased apparently.

More precisely, we list the percentage of tokens with negative Margin and the average Margin for each model in Table 4. Compared with NMT+LM, MTO and MSO reduce the percentage of negative Margin by 2.28 and 1.56 points, respectively. We notice MSO performs slightly worse than MTO, because MSO neglects the hallucinations during training. As there are many tokens with negative Margin in hallucinations, the ability of MSO to reduce the proportion of $\Delta < 0$ is weakened. We further analyze effects of MTO and MSO on the average of Margin. Both MTO and MSO improve the average of the Margin by 33% (from 0.33 to 0.44). In conclusion, MTO and MSO both indeed increase the Margin between the NMT and the LM.

Variations of $\mathcal{M}(\Delta)$. We compare the performance of the four Margin functions $\mathcal{M}(\Delta)$ defined in Section 3.2. We list the BLEU scores of the Transformer baseline, NMT+LM and our MTO approach with the four $\mathcal{M}(\Delta)$ in Table 5. All the four variations bring improvements over NMT and NMT+LM. The results of Log with different α are similar to Linear, while far lower than Cube and Quintic. And Quintic performs the best among all the four variations. We speculate the reason is that

Function	BLEU	<u></u>
NMT (Transformer)	25.75	ref
+ LM	25.90	+0.15
+ Linear	26.13	+0.38
+ Cube	26.45	+0.60
+ Quintic	26.94	+1.19
$+Log (\alpha = 5)$	26.12	+0.37
+ $Log (\alpha = 10)$	26.07	+0.32
$+ Log (\alpha = 20)$	26.24	+0.49

Table 5: Case-sensitive BLEU scores (%) on Zh \rightarrow En test set of MTO with several variations of $\mathcal{M}(\Delta)$. α is the hyperparameter of Log. All four $\mathcal{M}(\Delta)$ achieve BLEU improvements compared with NMT and NMT+LM, and Quintic performs the best.

Models	Valid	Test
NMT (Transformer)	23.67	25.75
+ LM	23.61	25.90
+ MTO w/ Weight	24.09	26.94
+ MTO w/o Weight	23.36	25.85

Table 6: Case-sensitive BLEU scores (%) on Zh \rightarrow En validation set and test set of MTO with (w/) and without (w/o) the weight $1-p_{NMT}(t)$.

 $\Delta \in [-0.5, 0.5]$ is the main range for improvement, and *Quintic* updates more careful on this range (i.e., with smaller slopes) as shown in Figure 1.

Effects of the Weight of $\mathcal{M}(\Delta)$. In MTO, we propose the weight $1-p_{NMT}(t)$ of the Margin function $\mathcal{M}(\Delta)$ in Eq. 6. To validate the importance of it, we remove the weight and the Margin loss degrades to $\mathcal{L}_M = \sum_{t=1}^T \mathcal{M}(\Delta(t))$. The results are listed in Table 6. Compared with NMT+LM, MTO without weight performs worse with 0.25 and 0.05 BLEU decreases on the validation set and test set, respectively. Compared with MTO with weight, it decreases 0.73 and 1.09 BLEU scores on the validation set and test set, respectively. This demonstrates that the weight $1-p_{NMT}(t)$ is indispensable for our approach.

Changes of $I_{\mathcal{R}(\mathbf{x},\mathbf{y})< k}$ During Training. In MSO, we propose a dynamic weight function $I_{\mathcal{R}(\mathbf{x},\mathbf{y})< k}$ in Eq. 10. Figure 4 shows the changes of $I_{\mathcal{R}(\mathbf{x},\mathbf{y})< k}$ in MSO and the BLEU scores of MSO and MTO during finetuning. As the training continues, our model gets more competent, and the proportion of sentences judged to be "dirty data" by our model increases rapidly at first and then



Figure 4: Changes of the proportion of $I_{\mathcal{R}(\mathbf{x},\mathbf{y})<30\%}=0$ on Zh \rightarrow En during finetuning for MSO, and BLEU scores (%) on the validation set of Zh \rightarrow En for MTO and MSO. The orange line corresponds to the left y-axis, and the green and blue lines correspond to the right y-axis. We sample 100K sentence pairs in the training data and compute $I_{\mathcal{R}(\mathbf{x},\mathbf{y})<30\%}$.

flattens out, which is consistent with the trend of BLEU of MSO. Moreover, by adding the dynamic weight function, MSO outperforms MTO at most steps.

Case Study. To better illustrate the translation quality of our approach, we show several translation examples in Appendix C. Our approach grasps more segments of the source sentences, which are mistranslated or neglected by the Transformer.

6 Related Work

Translation Adequacy of NMT. NMT suffers from the hallucination and inadequacy problem for a long time (Tu et al., 2016; Müller et al., 2020; Wang and Sennrich, 2020; Lee et al., 2019). Many studies improve the architecture of NMT to alleviate the inadequacy issue, including tracking translation adequacy by coverage vectors (Tu et al., 2016; Mi et al., 2016), modeling a global representation of source side (Weng et al., 2020a), dividing the source sentence into past and future parts (Zheng et al., 2019), and multi-task learning to improve encoder and cross-attention modules in decoder (Meng et al., 2016, 2018; Weng et al., 2020b). They inductively increase the translation adequacy, while our approaches directly maximize the Margin between the NMT and the LM to prevent the LM from being overconfident. Other studies enhance the translation adequacy by adequacy metrics or additional optimization objectives. Tu et al. (2017) minimize the difference between the original source sentence and the reconstruction source sentence of NMT. Kong et al. (2019) propose a coverage ratio of the source sentence by the model translation. Feng et al. (2019) evaluate the fluency and adequacy of translations with an evaluation module. However, the metrics or objectives in the above approaches may not wholly represent adequacy. On the contrary, our approaches are derived from the criteria of the NMT model and the LM, thus credible.

Language Model Augmented NMT. Language Models are always used to provide more information to improve NMT. For low-resource tasks, the LM trained on extra monolingual data can rerank the translations by fusion (Gülçehre et al., 2015; Sriram et al., 2017; Stahlberg et al., 2018), enhance NMT's representations (Clinchant et al., 2019; Zhu et al., 2020), and provide prior knowledge for NMT (Baziotis et al., 2020). For data augmentation, LMs are used to replace words in sentences (Kobayashi, 2018; Wu et al., 2018; Gao et al., 2019). Differently, we mainly focus on the Margin between the NMT and the LM, and no additional data is required. Stahlberg et al. (2018) propose the Simple Fusion approach to model the difference between NMT and LM. Differently, it is trained to optimize the residual probability, positively correlated to $p_{\scriptscriptstyle NMT}/p_{\scriptscriptstyle LM}$ which is hard to optimize and the LM is still required in inference, slowing down the inference speed largely.

Data Selection in NMT. Data selection and data filter methods have been widely used in NMT. To balance data domains or enhance the data quality generated by back-translation (Sennrich et al., 2016b), many approaches have been proposed, such as utilizing language models (Moore and Lewis, 2010; van der Wees et al., 2017; Zhang et al., 2020), translation models (Junczys-Dowmunt, 2018; Wang et al., 2019a), and curriculum learning (Zhang et al., 2019b; Wang et al., 2019b). Different from the above methods, our MSO dynamically combines language models with translation models for data selection during training, making full use of the models.

7 Conclusion

We alleviate the problem of inadequacy translation from the perspective of preventing the LM from being overconfident. Specifically, we firstly propose an indicator of the overconfidence degree of the LM in NMT, i.e., *Margin* between the NMT and the LM. Then we propose *Margin*-based Token-

level and Sentence-level objectives to maximize the *Margin*. Experimental results on three large-scale translation tasks demonstrate the effectiveness and superiority of our approaches. The human evaluation further verifies that our methods can improve translation adequacy and fluency.

Acknowledgments

The research work descried in this paper has been supported by the National Nature Science Foundation of China (No. 12026606). The authors would like to thank the anonymous reviewers for their valuable comments and suggestions to improve this paper.

References

Dzmitry Bahdanau, Kyunghyun Cho, and Yoshua Bengio. 2014. Neural machine translation by jointly learning to align and translate. *arXiv preprint arXiv:1409.0473*.

Christos Baziotis, Barry Haddow, and Alexandra Birch. 2020. Language model prior for low-resource neural machine translation. In *Proceedings of the 2020 Conference on Empirical Methods in Natural Language Processing (EMNLP)*, pages 7622–7634, Online. Association for Computational Linguistics.

Kyunghyun Cho, Bart van Merriënboer, Caglar Gulcehre, Dzmitry Bahdanau, Fethi Bougares, Holger Schwenk, and Yoshua Bengio. 2014. Learning phrase representations using RNN encoder—decoder for statistical machine translation. In *Proceedings of the 2014 Conference on Empirical Methods in Natural Language Processing (EMNLP)*, pages 1724–1734, Doha, Qatar. Association for Computational Linguistics.

Stephane Clinchant, Kweon Woo Jung, and Vassilina Nikoulina. 2019. On the use of BERT for neural machine translation. In *Proceedings of the 3rd Workshop on Neural Generation and Translation*, pages 108–117, Hong Kong. Association for Computational Linguistics.

Yang Feng, Wanying Xie, Shuhao Gu, Chenze Shao, Wen Zhang, Zhengxin Yang, and Dong Yu. 2019. Modeling fluency and faithfulness for diverse neural machine translation. *arXiv preprint arXiv:1912.00178*.

Fei Gao, Jinhua Zhu, Lijun Wu, Yingce Xia, Tao Qin, Xueqi Cheng, Wengang Zhou, and Tie-Yan Liu. 2019. Soft contextual data augmentation for neural machine translation. In *Proceedings of the 57th Annual Meeting of the Association for Computational Linguistics*, pages 5539–5544, Florence, Italy. Association for Computational Linguistics.

- Çaglar Gülçehre, Orhan Firat, Kelvin Xu, Kyunghyun Cho, Loïc Barrault, Huei-Chi Lin, Fethi Bougares, Holger Schwenk, and Yoshua Bengio. 2015. On using monolingual corpora in neural machine translation. *CoRR*, abs/1503.03535.
- Marcin Junczys-Dowmunt. 2018. Dual conditional cross-entropy filtering of noisy parallel corpora. In *Proceedings of the Third Conference on Machine Translation: Shared Task Papers*, pages 888–895, Belgium, Brussels. Association for Computational Linguistics.
- Diederik P Kingma and Jimmy Ba. 2014. Adam: A method for stochastic optimization. *arXiv preprint arXiv:1412.6980*.
- Guillaume Klein, Yoon Kim, Yuntian Deng, Jean Senellart, and Alexander Rush. 2017. OpenNMT: Opensource toolkit for neural machine translation. In *Proceedings of ACL 2017, System Demonstrations*, pages 67–72, Vancouver, Canada. Association for Computational Linguistics.
- Sosuke Kobayashi. 2018. Contextual augmentation: Data augmentation by words with paradigmatic relations. In *Proceedings of the 2018 Conference of the North American Chapter of the Association for Computational Linguistics: Human Language Technologies, Volume 2 (Short Papers)*, pages 452–457, New Orleans, Louisiana. Association for Computational Linguistics.
- Philipp Koehn. 2004. Statistical significance tests for machine translation evaluation. In *Proceedings of the 2004 Conference on Empirical Methods in Natural Language Processing*, pages 388–395, Barcelona, Spain. Association for Computational Linguistics.
- Xiang Kong, Zhaopeng Tu, Shuming Shi, Eduard Hovy, and Tong Zhang. 2019. Neural machine translation with adequacy-oriented learning. *Proceedings of the AAAI Conference on Artificial Intelligence*, 33(01):6618–6625.
- Katherine Lee, Orhan Firat, Ashish Agarwal, Clara Fannjiang, and David Sussillo. 2019. Hallucinations in neural machine translation.
- Thang Luong, Hieu Pham, and Christopher D. Manning. 2015. Effective approaches to attention-based neural machine translation. In *Proceedings of the 2015 Conference on Empirical Methods in Natural Language Processing*, pages 1412–1421, Lisbon, Portugal. Association for Computational Linguistics.
- Fandong Meng, Zhengdong Lu, Hang Li, and Qun Liu. 2016. Interactive attention for neural machine translation. In *Proceedings of COLING 2016, the 26th International Conference on Computational Linguistics: Technical Papers*, pages 2174–2185, Osaka, Japan.

- Fandong Meng, Zhaopeng Tu, Yong Cheng, Haiyang Wu, Junjie Zhai, Yuekui Yang, and Di Wang. 2018. Neural machine translation with key-value memory-augmented attention. In *Proceedings of IJCAI*.
- Fandong Meng and Jinchao Zhang. 2019. DTMT: A novel deep transition architecture for neural machine translation. In *Proceedings of the AAAI Conference on Artificial Intelligence*, volume 33, pages 224–231
- Haitao Mi, Baskaran Sankaran, Zhiguo Wang, and Abe Ittycheriah. 2016. Coverage embedding models for neural machine translation. In *Proceedings of the 2016 Conference on Empirical Methods in Natural Language Processing*, pages 955–960, Austin, Texas. Association for Computational Linguistics.
- Robert C. Moore and William Lewis. 2010. Intelligent selection of language model training data. In *Proceedings of the ACL 2010 Conference Short Papers*, pages 220–224, Uppsala, Sweden. Association for Computational Linguistics.
- Mathias Müller, Annette Rios, and Rico Sennrich. 2020. Domain robustness in neural machine translation. In *Proceedings of the 14th Conference of the Association for Machine Translation in the Americas (Volume 1: Research Track)*, pages 151–164, Virtual. Association for Machine Translation in the Americas.
- Myle Ott, Sergey Edunov, Alexei Baevski, Angela Fan, Sam Gross, Nathan Ng, David Grangier, and Michael Auli. 2019. fairseq: A fast, extensible toolkit for sequence modeling. In *Proceedings of the 2019 Conference of the North American Chapter of the Association for Computational Linguistics (Demonstrations)*, pages 48–53, Minneapolis, Minnesota. Association for Computational Linguistics.
- Rico Sennrich, Barry Haddow, and Alexandra Birch. 2016a. Neural machine translation of rare words with subword units. In *Proceedings of the 54th Annual Meeting of the Association for Computational Linguistics (Volume 1: Long Papers)*, pages 1715–1725, Berlin, Germany. Association for Computational Linguistics.
- Rico Sennrich, Barry Haddow, and Alexandra Birch. 2016b. Neural machine translation of rare words with subword units. In *Proceedings of the 54th Annual Meeting of the Association for Computational Linguistics (Volume 1: Long Papers)*, pages 1715–1725, Berlin, Germany. Association for Computational Linguistics.
- Shiqi Shen, Yong Cheng, Zhongjun He, Wei He, Hua Wu, Maosong Sun, and Yang Liu. 2016. Minimum risk training for neural machine translation. In *Proceedings of the 54th Annual Meeting of the Association for Computational Linguistics (Volume 1: Long Papers)*, pages 1683–1692, Berlin, Germany. Association for Computational Linguistics.

- Anuroop Sriram, Heewoo Jun, Sanjeev Satheesh, and Adam Coates. 2017. Cold fusion: Training seq2seq models together with language models. *CoRR*, abs/1708.06426.
- Felix Stahlberg, James Cross, and Veselin Stoyanov. 2018. Simple fusion: Return of the language model. In *Proceedings of the Third Conference on Machine Translation: Research Papers*, pages 204–211, Brussels, Belgium. Association for Computational Linguistics.
- Ilya Sutskever, Oriol Vinyals, and Quoc V Le. 2014. Sequence to sequence learning with neural networks. *Advances in neural information processing systems*, 27:3104–3112.
- Zhaopeng Tu, Yang Liu, Lifeng Shang, Xiaohua Liu, and Hang Li. 2017. Neural machine translation with reconstruction. In *Proceedings of the 31st AAAI Conference on Artificial Intelligence*.
- Zhaopeng Tu, Zhengdong Lu, Yang Liu, Xiaohua Liu, and Hang Li. 2016. Modeling coverage for neural machine translation. In *Proceedings of the 54th Annual Meeting of the Association for Computational Linguistics (Volume 1: Long Papers)*, pages 76–85.
- Ashish Vaswani, Noam Shazeer, Niki Parmar, Jakob Uszkoreit, Llion Jones, Aidan N Gomez, Ł ukasz Kaiser, and Illia Polosukhin. 2017. Attention is all you need. In *Advances in Neural Information Processing Systems*, volume 30, pages 5998–6008. Curran Associates, Inc.
- Chaojun Wang and Rico Sennrich. 2020. On exposure bias, hallucination and domain shift in neural machine translation. In *Proceedings of the 58th Annual Meeting of the Association for Computational Linguistics*, pages 3544–3552, Online. Association for Computational Linguistics.
- Shuo Wang, Yang Liu, Chao Wang, Huanbo Luan, and Maosong Sun. 2019a. Improving back-translation with uncertainty-based confidence estimation. In Proceedings of the 2019 Conference on Empirical Methods in Natural Language Processing and the 9th International Joint Conference on Natural Language Processing (EMNLP-IJCNLP), pages 791–802, Hong Kong, China. Association for Computational Linguistics.
- Wei Wang, Isaac Caswell, and Ciprian Chelba. 2019b. Dynamically composing domain-data selection with clean-data selection by "co-curricular learning" for neural machine translation. In *Proceedings of the 57th Annual Meeting of the Association for Computational Linguistics*, pages 1282–1292.
- Marlies van der Wees, Arianna Bisazza, and Christof Monz. 2017. Dynamic data selection for neural machine translation. In *Proceedings of the 2017 Conference on Empirical Methods in Natural Language Processing*, pages 1400–1410, Copenhagen, Denmark. Association for Computational Linguistics.

- Rongxiang Weng, Haoran Wei, Shujian Huang, Heng Yu, Lidong Bing, Weihua Luo, and Jiajun Chen. 2020a. Gret: Global representation enhanced transformer. *AAAI*.
- Rongxiang Weng, Heng Yu, Xiangpeng Wei, and Weihua Luo. 2020b. Towards enhancing faithfulness for neural machine translation. In *Proceedings of the 2020 Conference on Empirical Methods in Natural Language Processing (EMNLP)*, pages 2675–2684, Online. Association for Computational Linguistics.
- Xing Wu, Shangwen Lv, Liangjun Zang, Jizhong Han, and Songlin Hu. 2018. Conditional bert contextual augmentation.
- Jianhao Yan, Fandong Meng, and Jie Zhou. 2020a. Dual past and future for neural machine translation.
- Jianhao Yan, Fandong Meng, and Jie Zhou. 2020b. Multi-unit transformers for neural machine translation. In *Proceedings of the 2020 Conference on Empirical Methods in Natural Language Processing (EMNLP)*, pages 1047–1059, Online.
- Baosong Yang, Jian Li, Derek F Wong, Lidia S Chao, Xing Wang, and Zhaopeng Tu. 2019. Context-aware self-attention networks. In *Proceedings of the AAAI* Conference on Artificial Intelligence, pages 387– 394.
- Baosong Yang, Zhaopeng Tu, Derek F. Wong, Fandong Meng, Lidia S. Chao, and Tong Zhang. 2018. Modeling localness for self-attention networks. In *Proceedings of the 2018 Conference on Empirical Methods in Natural Language Processing*, pages 4449–4458, Brussels, Belgium. Association for Computational Linguistics.
- Boliang Zhang, Ajay Nagesh, and Kevin Knight. 2020. Parallel corpus filtering via pre-trained language models. In *Proceedings of the 58th Annual Meeting of the Association for Computational Linguistics*, pages 8545–8554, Online. Association for Computational Linguistics.
- Wen Zhang, Yang Feng, Fandong Meng, Di You, and Qun Liu. 2019a. Bridging the gap between training and inference for neural machine translation. In *Proceedings of the 57th Annual Meeting of the Association for Computational Linguistics*, pages 4334–4343, Florence, Italy.
- Xuan Zhang, Pamela Shapiro, Gaurav Kumar, Paul McNamee, Marine Carpuat, and Kevin Duh. 2019b. Curriculum learning for domain adaptation in neural machine translation. In *Proceedings of the 2019 Conference of the North American Chapter of the Association for Computational Linguistics: Human Language Technologies, Volume 1 (Long and Short Papers)*, pages 1903–1915, Minneapolis, Minnesota. Association for Computational Linguistics.
- Zaixiang Zheng, Shujian Huang, Zhaopeng Tu, Xin-Yu Dai, and Jiajun Chen. 2019. Dynamic past and

future for neural machine translation. In *Proceedings of the 2019 Conference on Empirical Methods in Natural Language Processing and the 9th International Joint Conference on Natural Language Processing (EMNLP-IJCNLP)*, pages 931–941, Hong Kong, China. Association for Computational Linguistics.

Jinhua Zhu, Yingce Xia, Lijun Wu, Di He, Tao Qin, Wengang Zhou, Houqiang Li, and Tieyan Liu. 2020. Incorporating bert into neural machine translation. In *International Conference on Learning Representations*.

A Loss of the Language Model

To validate whether the LM is converged or not after pretraining, we plot the loss of the LM as shown in Figure 5. The loss of the LM remains stable after training about 80K steps for En→De, Zh→En and En→Fr, indicating that the LM is converged during pretraining stage.

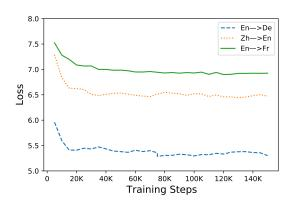


Figure 5: The loss of the LM on the validation set during pretraining for En→De, Zh→En and En→Fr. The LM converges after training nearly 80K steps for all the three tasks.

B Hyperparameters Selection

The results of our approaches with different λ_M (defined in Eq. 7) and k (defined in Eq. 10) on the validation sets of WMT14 En \rightarrow De, WMT14 En \rightarrow Fr and WMT19 Zh \rightarrow En are shown in Figure 6. We firstly search the best λ_M based on MTO. All the three datasets achieve better performance for $\lambda_M \in [5,10]$. The model reaches the peak when $\lambda_M = 5$, 8, and 8 for the three tasks, respectively. Then, fixing the best λ_M for each dataset, we search the best threshold k. As shown in the right of Figure 6, the best k is 30% for En \rightarrow De and Zh \rightarrow En, 40% for En \rightarrow Fr. This is consistent with our observations. When the proportion of tokens

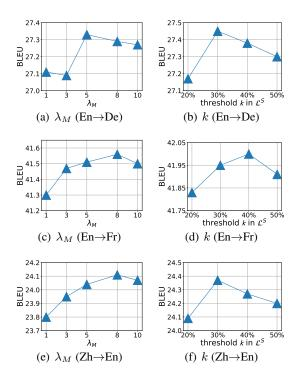


Figure 6: Case-sensitive BLEU scores (%) on validation sets of WMT14 En \rightarrow De, WMT14 En \rightarrow Fr and WMT19 Zh \rightarrow En with different hyperparameters, respectively. λ_M is defined in Eq. 7, and the search results are shown in Figure (a), (c) and (e). The threshold k for MSO is defined in Eq. 10 and the results of it are shown in Figure (b), (d), and (f).

with negative *Margin* in a target sentence is greater than 30% or 40%, the sentence is most likely to be a hallucination.

C Case Study

As shown in Figure 7, our approach outperforms the base model (i.e., the Transformer) in translation adequacy. In case 1, the base model generates "on Tuesday", which is unrelated to the source sentence, i.e., hallucination, and under-translates "November 5" and "the website of the Chinese embassy in Mongolia" information in the source sentence. However, our approach translates the above two segments well. In Case 2, the base model reverses the chronological order of the source sentence, thus generates a mis-translation, while our model translates perfectly. In Case 3, the base model neglects two main segments of the source sentence (the text in bold blue font) and leads to the inadequacy problem. However, our model takes them into account. According to the three examples, we conclude that our approach alleviates the inadequacy problem which is extremely harmful to NMT.

	Case 1
SRC 1	中新网11月5日电据中国驻蒙古国大使馆网站4日消息,近日,中国公民郭玉芹和毛润新在蒙旅游期间失联。
REF 1	Report on November 5 of China News: the website of the Chinese embassy in Mongolia reported on November 5 that Chinese citizens Guo Yuqin and Mao Runxin had been missing when traveling in Mongolia.
BASE 1	Chinese citizens Guo Yu-Qin and Mao Yunxin lost their ties during a trip to Mongolia, <i>China said on Tuesday</i> .
OURS 1	Chinese citizens Guo Yuqin and Mao Runxin lost their ties during a trip to Mongolia, according to the website of the Chinese Embassy in Mongolia on November 5.
	Case 2
SRC 2	对此央视发表快评:这是我国英雄烈士保护法施行后第一个烈士纪念日。
REF 2	For this, CCTV issued a quick comment: this was the first Memorial Day after the implementation of the law for the protection of heroes and martyrs in China.
BASE 2	CCTV released a quick comment on this: this is our heroic martyrs protection law after the implementation of the first martyr anniversary .
OURS 2	CCTV issued a quick comment on this: this is the first martyr memorial day after the implementation of our country's heroic martyr protection law.
	Case 3
SRC 3	据外媒报道,南非首都比勒陀利亚郊区的一处保育中心里,两只小狮子一起嬉闹玩耍,很难看出有任何异常之处,不过它们其实绝无仅有。
REF 3	According to foreign media reports, it was hard for people to find anything unusual in two little lions playing in a conservation center located in the suburb in Pretoria, the capital of South Africa, but they were absolutely unique.
BASE 3	It's hard to see anything unusual in a nursing home in a suburb of Pretoria, South Africa's capital, where two lions play together.
OURS 3	According to foreign media reports, in a care center on the outskirts of Pretoria, South Africa, two lions play together, it is difficult to see any abnormalities, but they are unique.

Figure 7: Several example sentence pairs (SRC, REF) from WMT19 Zh \rightarrow En test set. We list the translation of the Transformer baseline (BASE) and our MSO method (OURS). The text in bold red font is mistranslated by the base model. The text in bold blue font is mistranslated or under-translated by the base model but translated correctly by our model.